

# FY 2022 Business Income Tax (BIT) Update

Board Briefing Tuesday, November 2, 2021 10:00 a.m.



#### Government Stimulus and Economic Intervention

- Extraordinary Federal Gov't intervention increased overall income and supported aggregate demand.
- Relatively small group of large companies with large profits.
  - Cut costs while revenues flat/improved
- Firms **realizing income/gains** ahead of expecting Federal tax changes.
- Extension of filing deadline
  - June looked a lot different than May.

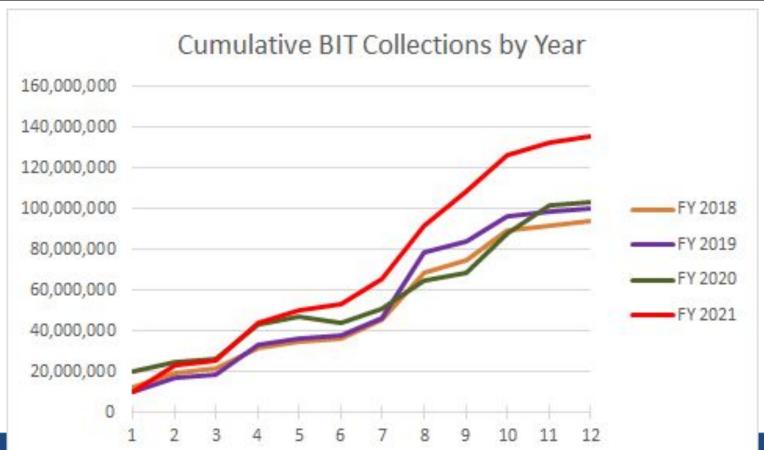


## **Corporate Earnings**



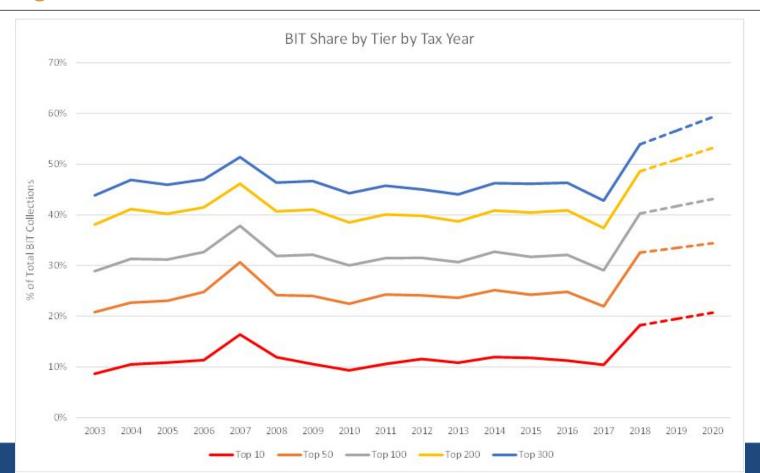


#### BIT Year-to-Date





## **Increasing Concentration**





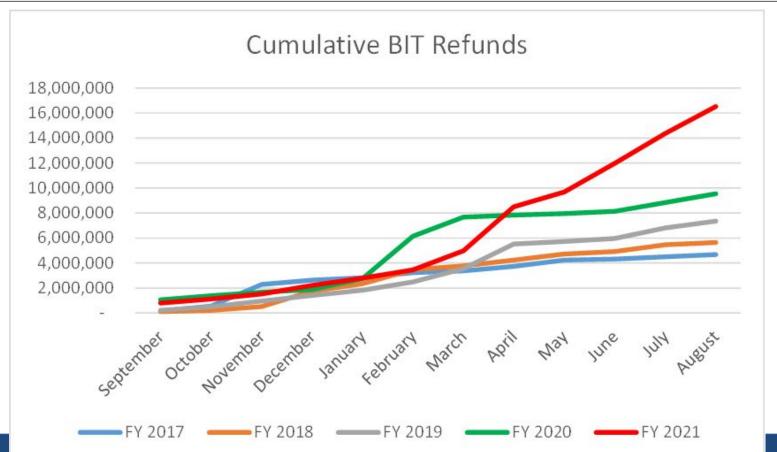
# **Increasing Concentration**

	2003 - 2017 Average Contribution	Tax Year 2020 Contribution
Top 10	11.19%	20.70%
Top 100	31.67%	43.10%
Top 300	45.90%	59.30%

Note: Data is cumulative

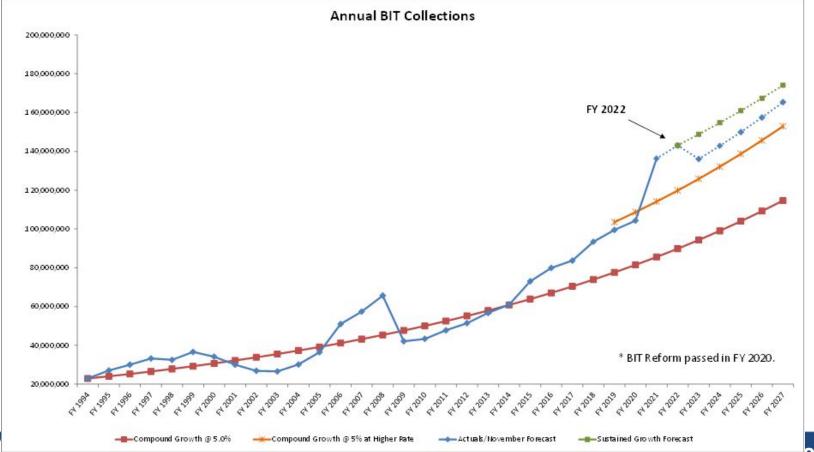


## Refunds





## **Current BIT Forecast**



### **Conclusions**

- \$30.4 million in FY 2021 BIT above forecast available to allocate for emergency purposes in FY 2022.
  - Budmod before Board November 9, 2021
- FY 2022 BIT forecast changes available for OTO allocation as part of FY 2023 budget adoption (normal practice).
- High amount of uncertainty remains in forecast
  - Full forecast update later in November. BIT forecast will continue to evolve into March.
- BIT forecast will continue to reflect latest data along with County's approach to risk management.



# FY 2022 State and Federal Rebalance // Questions





## FY 2021 East County Cities BIT Payment Summary

FY 2021 East County Cities BIT Payment Summary

	Impact of FY 2021 BIT Collections Over May Forecast	Total FY 2021 BIT Payment
Gresham	1,934,202	8,673,550
Fairview	168,598	756,045
Troutdale	310,020	1,390,225
Wood Village	69,539	311,834
Total	2,482,359	11,131,654

