# Sheriff's Office FY 2023 Proposed Budget

Presented to the Board of County Commissioners

> Multnomah County May 17, 2022

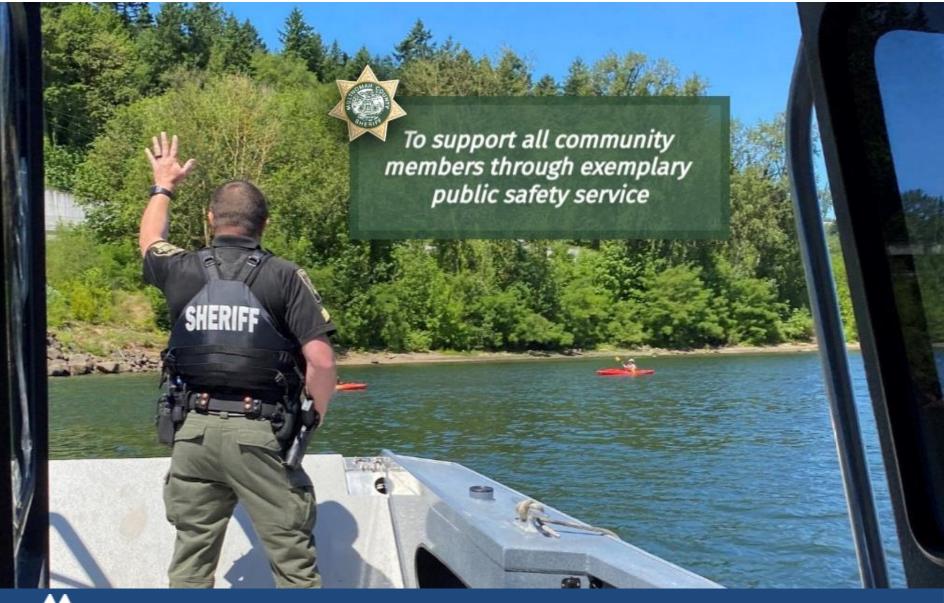
Located at: <u>www.multco.us/budget</u>

## Agenda

- Introduction: Mission & Vision
- Community Budget Advisory Committee
- Department Budget Overview Approach & Equity
- WESP Update
- Budget Overview by Division
- New, One-Time-Only, & Backfill General Fund
- Significant Program Changes
- State/Federal Impacts or Other Policy Issues
- COVID-19 and American Rescue Plan Programs
  - FY 2022 Update and FY 2023 Budget
- Questions



## Mission





## Vision

#### A safe and thriving community for everyone

OTHER DESIGNATION.

MULTNOMAH COUNTY

SERVING, FAIRVIEW, MAYWOOD PARK, TROUTDALE & WOOD VILLAGE WITH PRA



## **Community Budget Advisory Committee (CBAC)**



Erin Hubert



Patrick Pangburn



Ted Tosterud



Jenny Leis



**Michelle Myers** 



**Diane McKeel** 



Ty Schwoeffermann



#### **Dwight Holton**

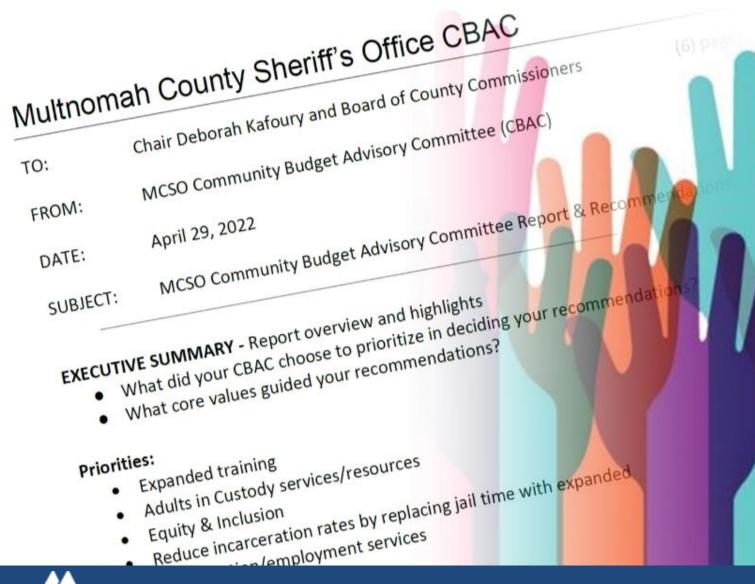


## **CBAC Budget Feedback**





#### FY 2023 Proposed Budget Presentation • 6



## **CBAC Recommendations**

TO:

## FY23 Budget Highlights



- MCSO/TriMet Briefings
- LPSCC Turn Self In Program Review
- Business Income Tax Emergency Investments
- SB 1145 Mid-Year Rebalance
- Federal Equitable Sharing Program



#### Who We Serve & What We Do





## **Commitment to Equity**



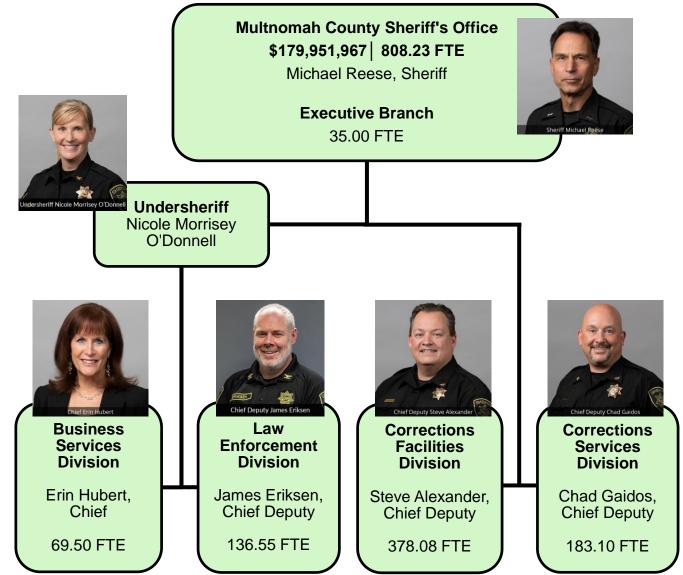


# Workforce Equity Strategic Plan (WESP) Update



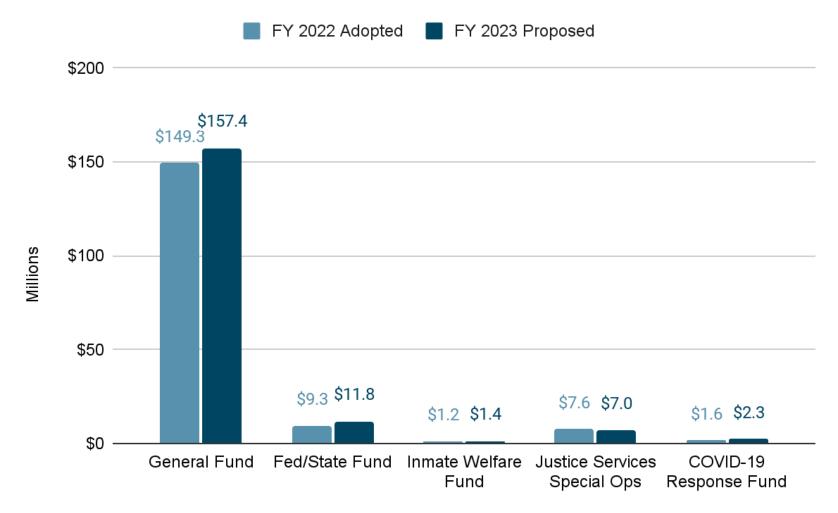


## **Organizational Chart**



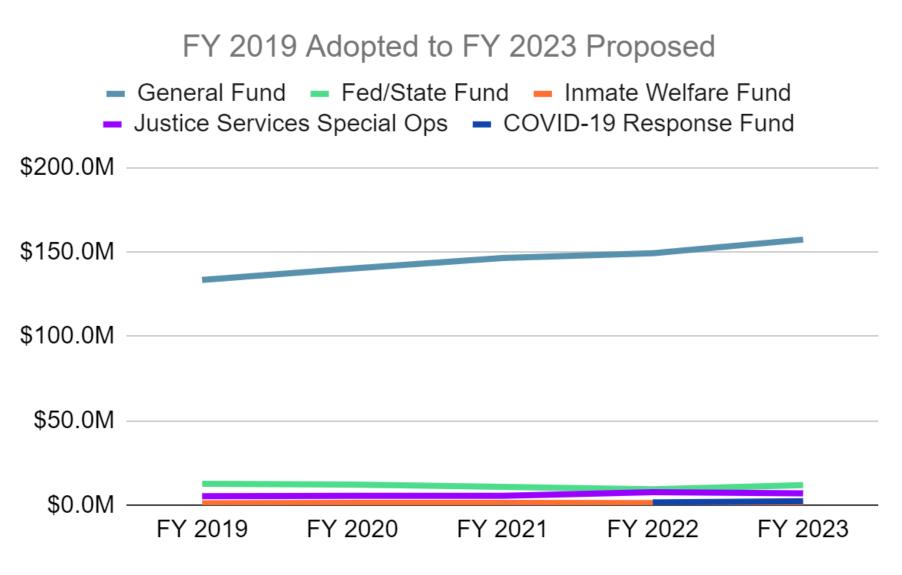


# Budget by Fund - \$179,951,967 (Expenditures)



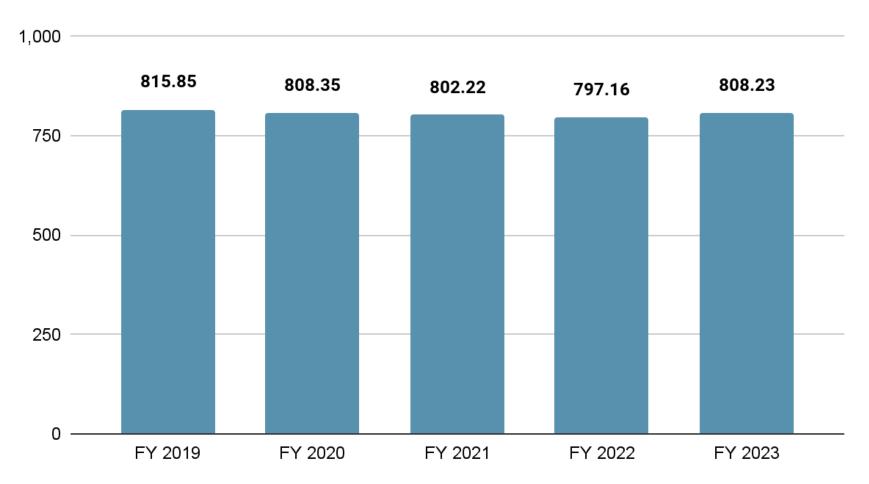


## **5 Year Trend of Significant Funds**





#### FY 2019 Adopted - FY 2023 Proposed

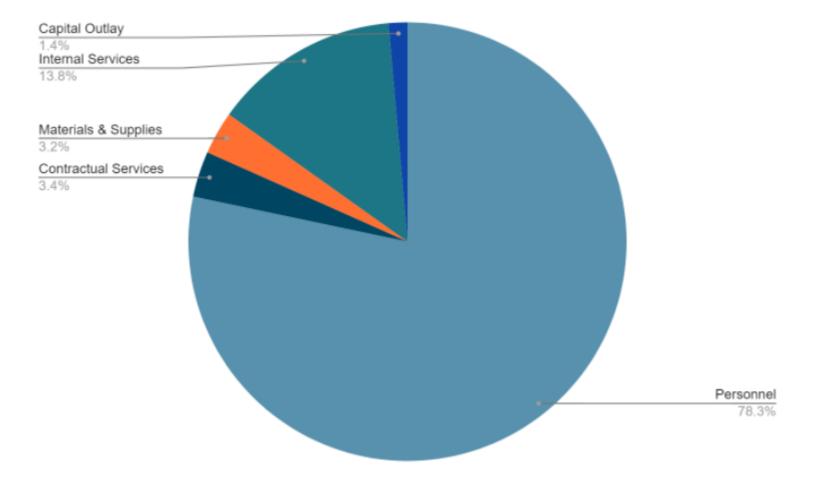


FY 2023 includes 6.00 FTE funded by ARP



# Budget by Category - \$179,951,967

#### Includes \$2,295,521 of ARP Funding



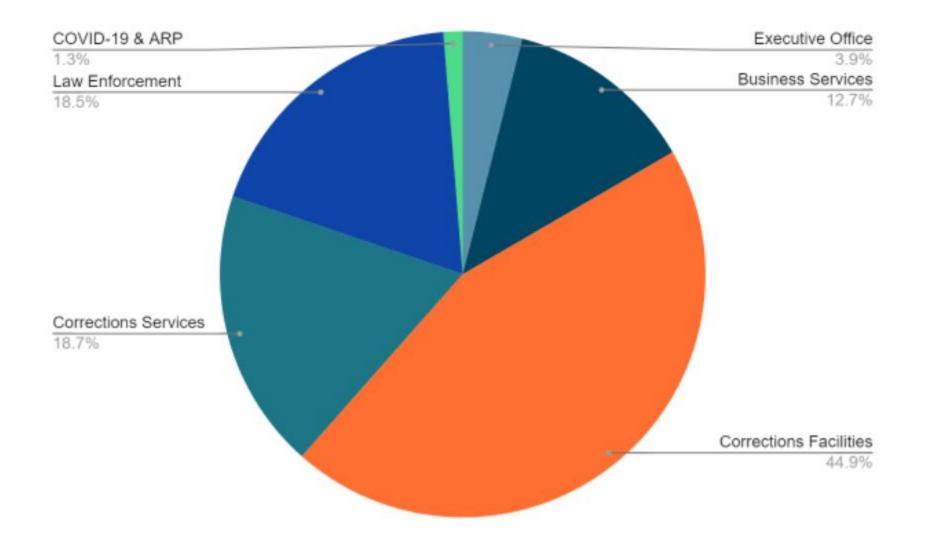




## FY 2023 Proposed Budget by Division

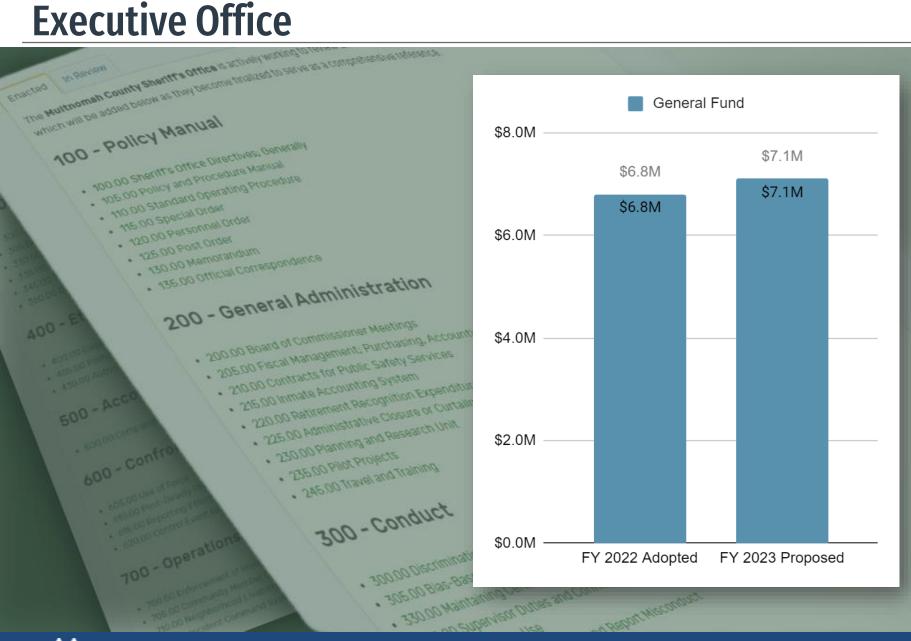
**Executive Office Business Services Corrections Facilities Corrections Services Law Enforcement** 

# Budget by Division (\$179,951,967 and 808.23 FTE)

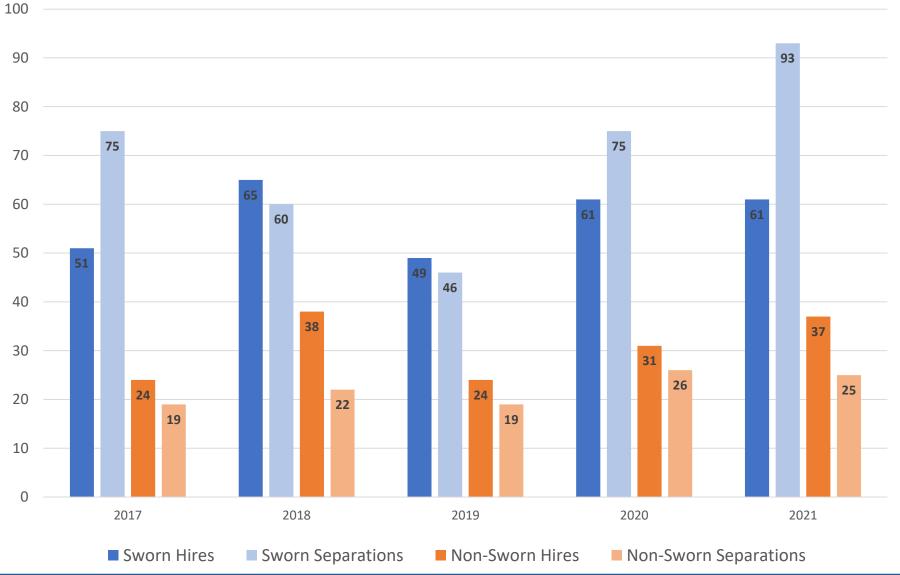








## **Executive Office: Personnel Trends 2017-2021**



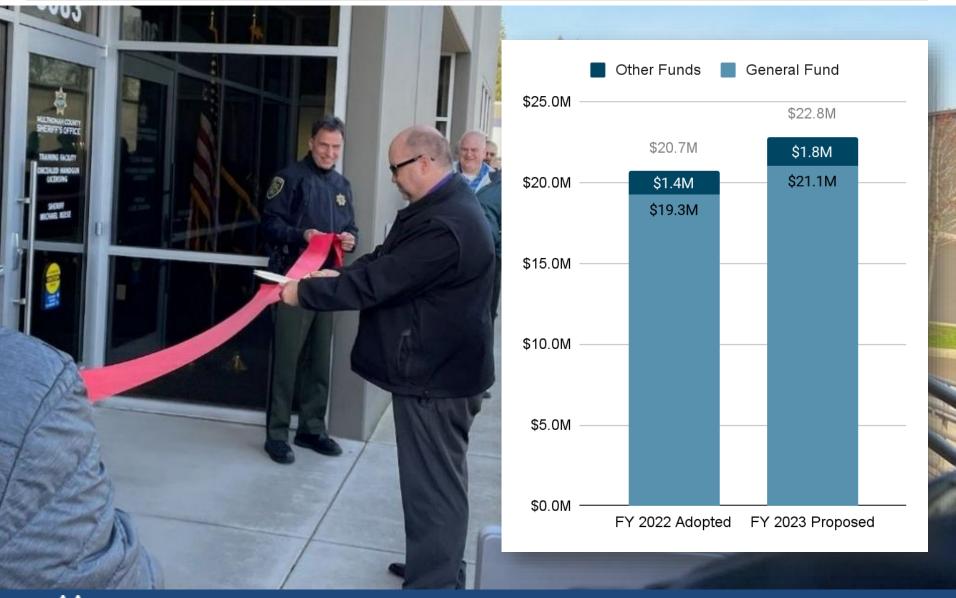


## **Executive Office: Professional Standards**





### **Business Services**





## **Business Services: Annual In-Service Training Costs**

	Students On Overtime	Instructors On Overtime	Materials & Curriculum	Total	Program Offers
Training for Non-Sworn Personnel (100% Funded)					-
Professional Development & Leadership	93,800	0	30,200	124,000	\$189,000
Diversity, Equity, & Inclusion	0	0	65,000	65,000	Program Offer 60250C
	93,800	0	95,200	189,000	
Additional Core Competencies Training for Sworn Personnel (16% Funded)					
Defensive Tactics & Conflict Management	470,163	144,449	0	614,612	
Emergency Vehicle Operations Course	64,294	124,440	12,000	200,734	
Scenario Training	81,852	44,032	0	125,884	
Enhanced Crisis Intervention & De-Escalation	141,049	28,093	0	169,142	
Duty to Intervene	94,033	18,729	0	112,761	\$2,164,645
Suicide Prevention	94,033	18,729	0	112,761	Program Offer 60250B
Trauma Informed Care	141,049	28,093	0	169,142	(Includes \$180,373 budget gap
Enhanced Diversity, Equity, & Inclusion	235,082	46,822	0	281,903	
Wellness	94,033	18,729	0	112,761	
Professional Development	70,524	14,046	0	84,571	
	1,486,112	486,160	12,000	1,984,272	
Minimum State Required Training for Sworn Personnel (100% Funded)					
Use of Force & Firearms (Range)	388,311	203,199	139,255	730,766	61 272 722
Ethics / Mental Health Basics / Crisis Intervention	152,131	7,471	0	159,602	\$1,272,732 Program Offer 60250A
First Aid / PREA / OSHA / Intro to Diversity, Equity, & Inclusion	456,392	22,413	0	478,806	Existing Program
Leadership (Sergeant and higher rank)	54,046	29,886	0	83,932	Annual In-Service Training
	1,050,880	262,970	139,255	1,453,105	(\$180,373 budget gap)
Grand Totals	2,630,791	749,130	246,455	3,626,377	

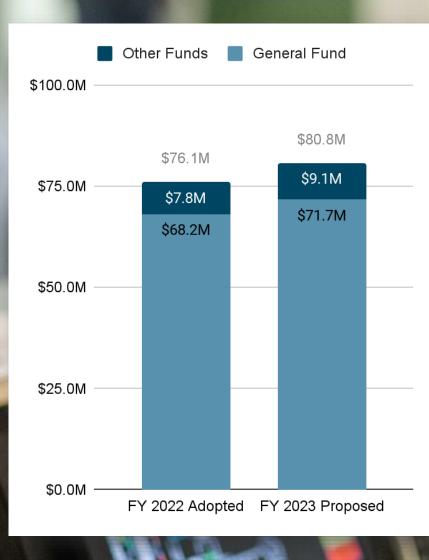


## **Business Services: Data Driven Decision Making**





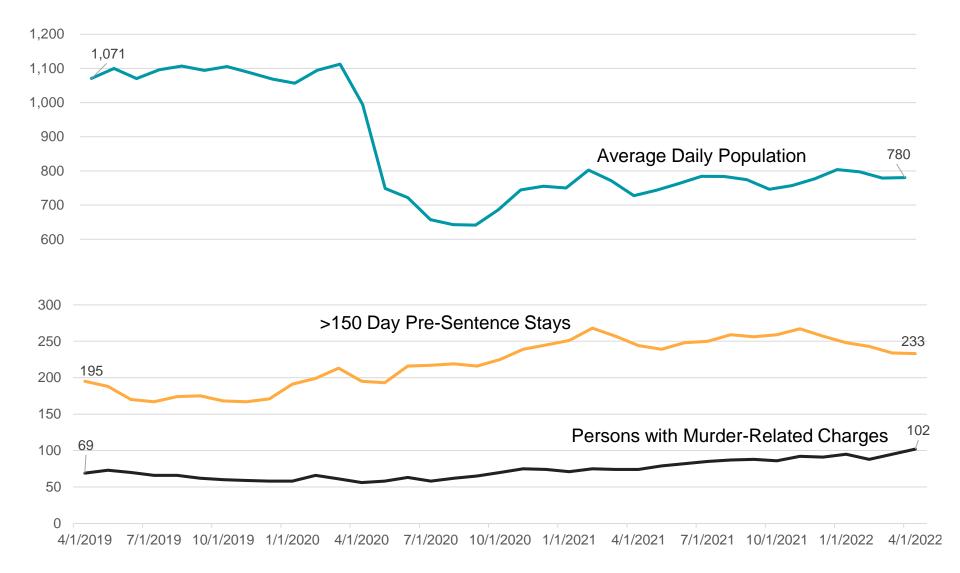
## **Corrections Facilities**







#### **Corrections Facilities: Intensification of Jail Population 2019-2022**



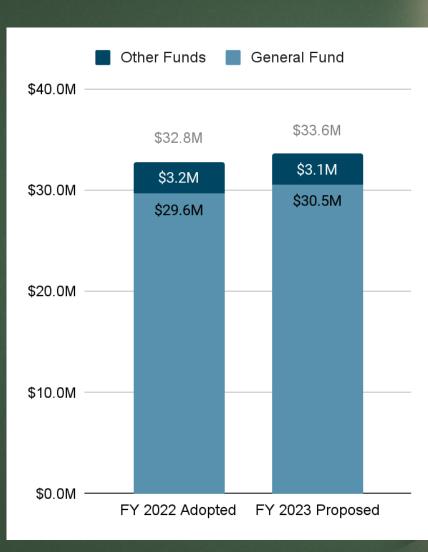


## **Corrections Facilities: Supportive Housing Models**





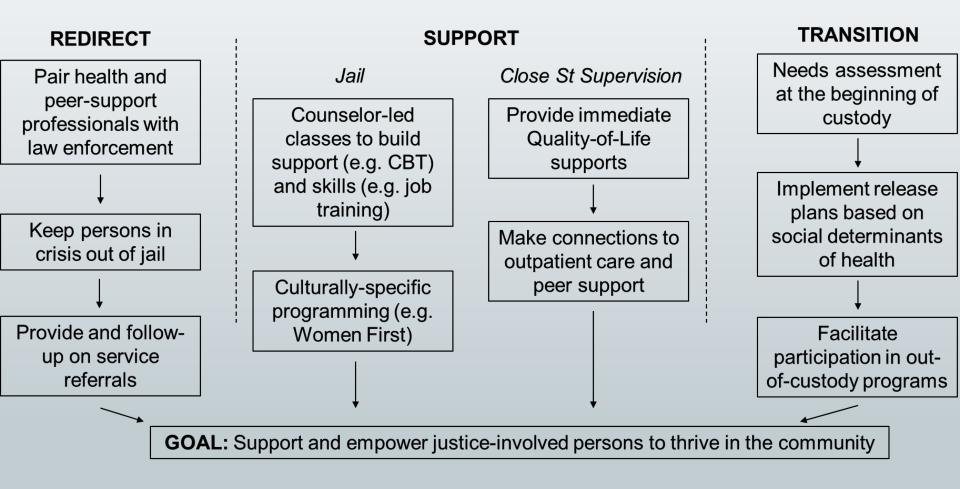
## **Corrections Services**








#### **Corrections Services: Addressing Needs of Justice-Involved Persons**





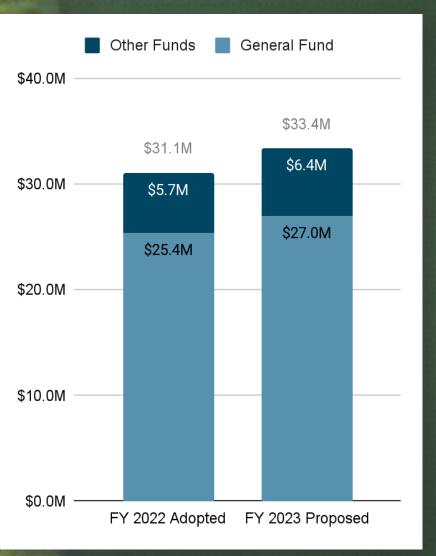
## **Corrections Services: Post COVID Court Processes**





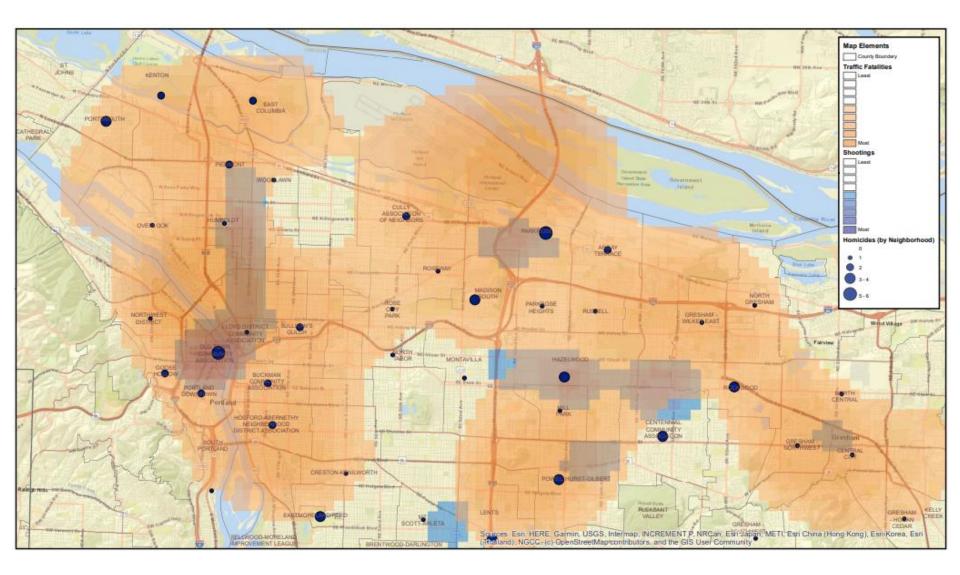
## **Law Enforcement**







#### Law Enforcement: Homicides, Shootings, and Traffic Fatalities





## Law Enforcement: Body Worn Cameras






## Law Enforcement: TriMet Transit Police







## New, OTO, Backfill & Restored Offers

Program		FY 2023 General		FY 2023 Other			
Number	Program Name	Fund	GF Backfill	Funds	Total	ото	New
60110B	Additional HR & Backgrounding Staff	220,229			220,229		x
60250B	Training - Expanded Core Competencies - Sworn	500,000			500,000		x
60250C	Training- DEI/Leadership/Professional Dev - All Staff/Emphasis on Non- Sworn	189,000			189,000		x
60305C	Booking & Release Post 3.64 FTE	526,445			526,445		Х
60330H	MCIJ East Control	251,225			251,225		Х
60400B	AIC Phone Calls	120,000			120,000		Х
60430B	Program Supervisor in AIC Programs Unit	129,265			129,265		x
60430C	Funding for SE Works Program Coordinator	100,000			100,000		X
60500B	Encryption package for MCSO Radios	352,082			352,082		X
Total		2,388,246			2,388,246		




# Significant Program Changes

Program Number	Program Name	General Fund	Other Funds	FTE Impacts
60415	Facilities Security Unit–Central Library	(318,702)	0	
				(3.00)
60535A	School Resource Deputies	(278,405)	0	
				(1.85)
	Total	(597,107)	0	(4.85)



## State/Federal Impacts or Other Policy Issues





## **COVID-19 & American Rescue Plan Update**





## COVID-19 & American Rescue Plan Funding

Program Number	Program Name	FY 2022 Adopted	FY 2023 Proposed	Variance
60990	*ARP – Civil Process – Reducing Community Violence Involving Firearms	0	-	
				314,382
60991	*ARP – Detectives Unit – Reducing Community Violence Involving Firearms	0	161,977	
				161,977
60993	ARP - Add'l Close Street Supervision Positions	0	348,461	
				348,461
60997	ARP - MCIJ Dorm 5	926,380	773,344	-153,036
60998	ARP - MCIJ Dorm 13	547,040	637,357	90,317
60999	ARP - Electronic Signage and Washing Machine	120,000	60,000	
Total				-60,000
Total		1,593,420	2,295,521	702,101

\*Program offers 60990 & 60991 began in mid-FY 22 through the Business Income Tax investments



## **Celebrating Milestones**





## Questions



