

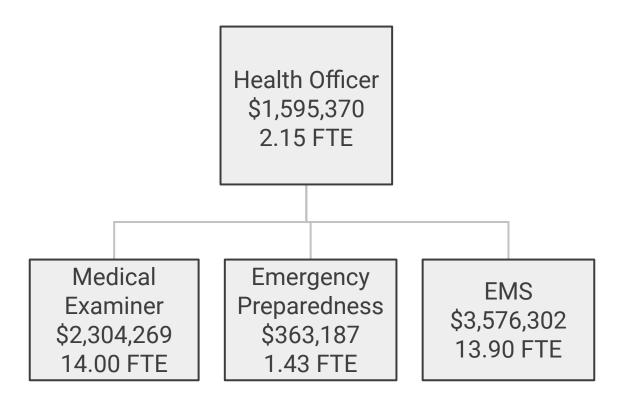
### **Budget Approach**

- Strengthen Public Health infrastructure.
- Address workforce equity, resiliency, and care.
- Ensure programs within the Health Officer
  Division are staffed and equipped to meet the communities projected needs.
- Equity approach





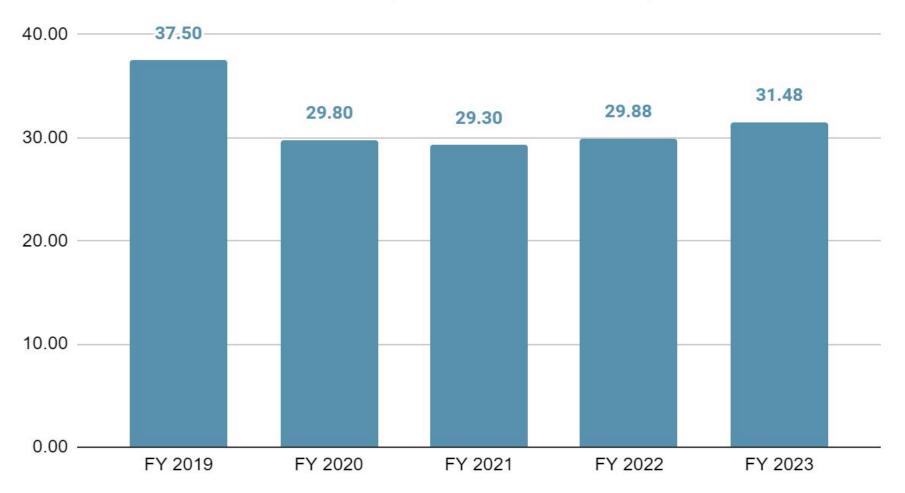
# Organizational Chart





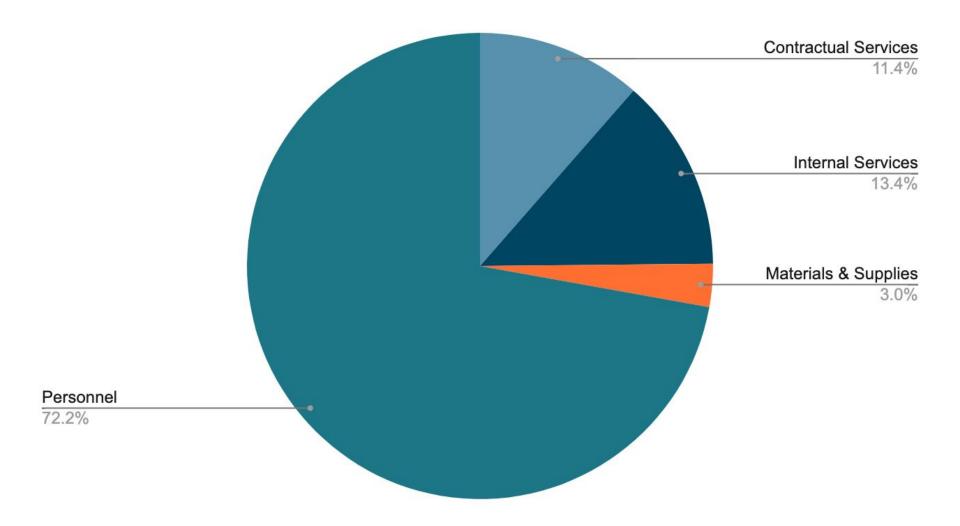
#### FTE - 5 Year Trend

#### FY 2019 Adopted - FY 2023 Proposed





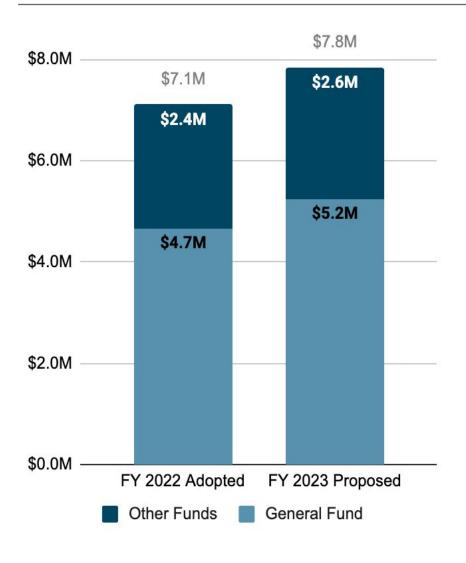
# Budget by Category - \$7,839,128







### **Health Officer Division**



#### General Fund Investments:

\$160,301 Medical Examiner &
New Vehicle (40052B&C)



# Service Trends and Program Changes

#### Medical Examiner Program cases over time

	2018 Actual	<b>2019</b> Actual	<b>2020</b> Actual	2021 Actual
# of deaths requiring investigation	2,240	2,384	2,631	3,108
In-person scene responses	668	744	1,009	1,175
All deaths at home	988	1,144	1,300	1,560
% home deaths with scene response	69%	68%	61%	62%
Deputy Medical Examiner FTE	6.0	7.0	7.25	8.0



### Service Trends and Program Changes

### Investments in the medical examiner program lead to:

- A staffing model that aligns with the minimum number of death investigators for a jurisdiction our size
- More services for families wanting answers about how their loved one died
- More capacity to produce important public health data on the leading causes of death





# New, OTO, & Backfill Offers

Program	FY 2023 General Fund	GF Backfill	FY 2023 Other Funds	Total	ото	New
40052B Additional Medical Examiner	133,301			133,301		X
40052C New Medical Examiner- Vehicle	27,000			27,000	X	X
Total	\$160,301	\$	\$	\$160,301		



# COVID-19 & American Rescue Plan Funding

	FY 2022 Adopted		FY 2023 Proposed		
Program	Multco ARP	Other ARP	Multco ARP	Other ARP	Variance
40199E ARP - COVID-19 Health Officer	191,301		205,848		14,547
401990 ARP - Health Data Exchange	400,000		400,000		0
Total	591,301		605,848		14,547



### Questions





## For reference: FTE - 5 Year Trend by Program

#### 5 Year FTE by Program

