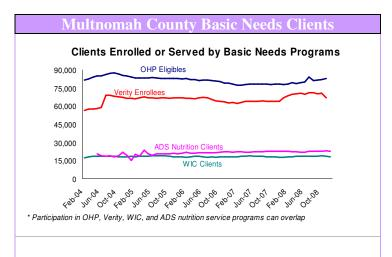
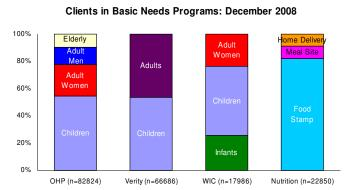
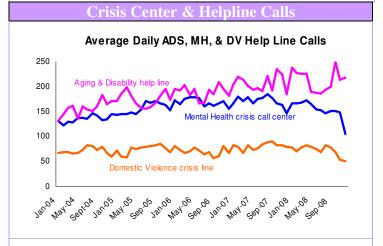
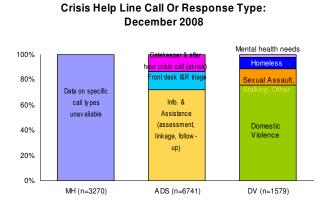
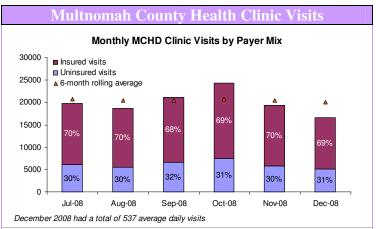
BASIC NEEDS PRIORITY BRIEF: DECEMBER 2008

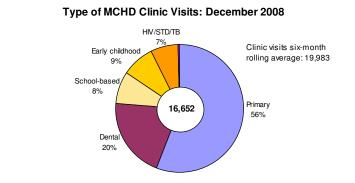




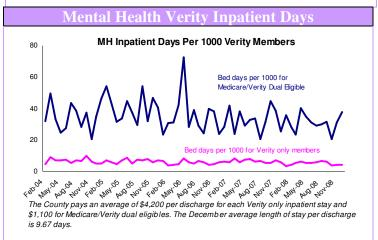


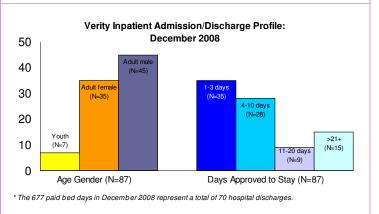







*The above data does not include pharmacy, immunization, or WIC visits. In addition, there were 4130 clinic visits and lab tests conducted at the County's correctional facilities in December 2008. The average number of daily correction health visits was 133.





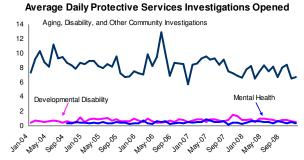
Notes: OHP data are from October: the State's Medicaid data system changed in December, so updated OHP data will not be available until the January Brief. MCHD Clinic Visits were down from November, and low compared to the six-month rolling average (noted in chart); decreases were noted in all visit categories. MH crisis line calls were down approximately 20% compared to November. Dual Eligible Verity bed days per 1000 members sharply increased again in December, and are somewhat high compared to the 12-month average (31.10); total paid bed days were also slightly increased.

Clients and Case Management Services Number of Clients Served by Program Area 9000 ADS Long-term care & CM clients 7500 6000 Mental Health OHP outpatient c 4500 3000 Developmental Disabilities clients 1500 "Odio" 711,0g.0g 28 Kg, 27 Og, 28 Kg po o ro o ro o o o o ro ro o *Mental Health data show a two month time lag as claims may be submitted up to four months after a visit. Monthly data will change slighly with each new update.

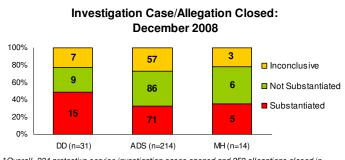


- * DD service contacts can now contain multiple services in one progress note.
- ** Mental Health expenditure data are from October 2008.

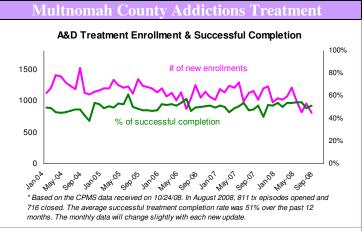
Protective Services for Vulnerable Populations

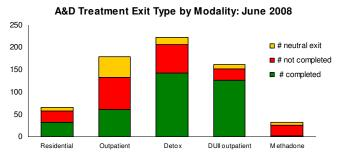


*Each program serves different populations. ADS is responsible for all protective investigations not covered by developmental disability and mental health services, so they have the largest client base.



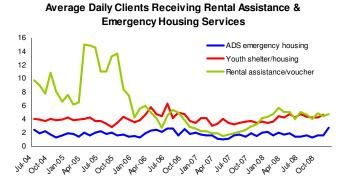
*Overall, 234 protective service investigation cases opened and 259 allegations closed in December 2008. Of those closed, 35% were substantiated (n=91). MH 'not substantiated' cases include those that didn't meet the abuse definition.



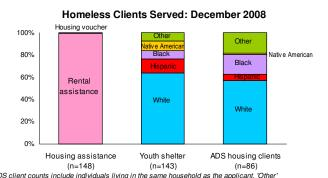


* Of 661 treatment episodes ending in June 2008, 55% (n=365) successfully completed programs, 32% (n=211) failed to complete, and 13% (n=85) had neutral terminations. All closed cases, no matter how they exited from treatments, were included in the denominator for calculating completion rates.

Shelter & Emergency Housing Assistance



* Data for this chart have a one month lag time.



*ADS client counts include individuals living in the same household as the applicant. 'Other' includes individuals whose demographics are unavailable or undocumented. For Youth Shelter data, 'Other' includes mixed races.

Notes: DD service contacts were down 20% in December, with decreases in all areas. DD protective services investigations were up nearly 100% compared to November, with 31 allegations closed (compared to 16). MH protective services also closed more than double the number of allegations in December, a total of 14 (up from 6 in November). All homeless assistance programs showed increases in clients served; ADS housing notably had 80% more clients compared to November.