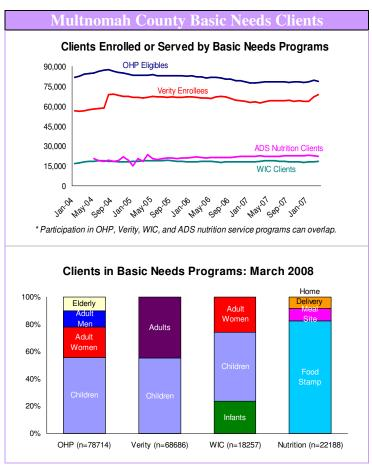
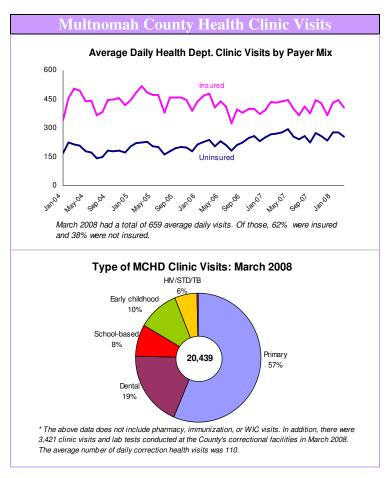
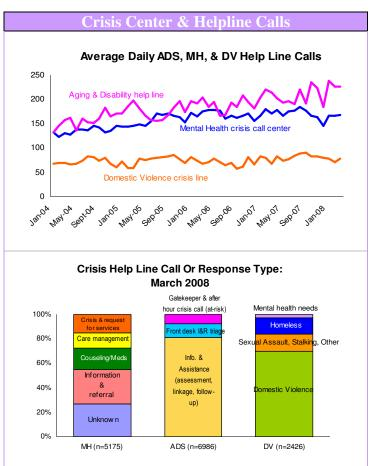
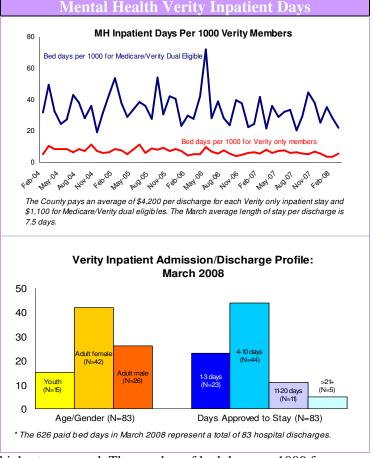
BASIC NEEDS PRIORITY BRIEF: MARCH 2008



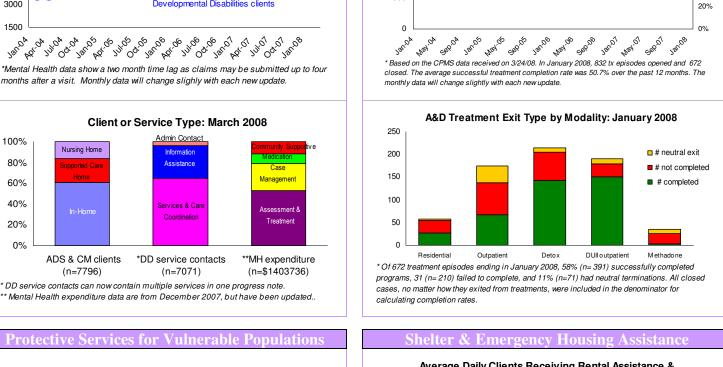






Notes: The number of Verity-enrolled children is currently the highest on record. The number of bed days per 1000 for Medicare/Verity dual-eligible clients decreased, while it increased for Verity-only patients.

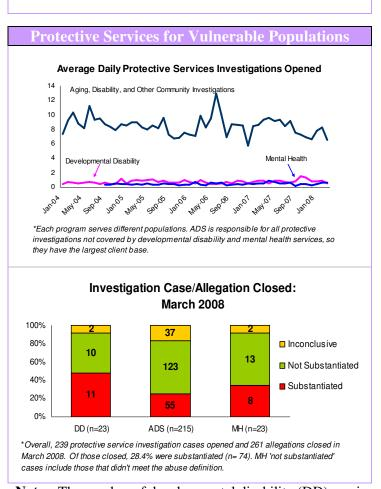
Management Number of Clients Served by Program Area 9000 ADS Long-term care & CM clients 7500 6000 Mental Health OHP outpatient clien 4500 Developmental Disabilities clients 3000 1500 Janol Janos Marios Janos , pq.06 Julios 00.00 POLOI JUHOT 711.00t.05 *Mental Health data show a two month time lag as claims may be submitted up to four months after a visit. Monthly data will change slighly with each new update. Client or Service Type: March 2008 Admin Contact 100% Nursing Home 80% Management 60% 40% Services & Care In-Home 20% ADS & CM clients *DD service contacts **MH expenditure

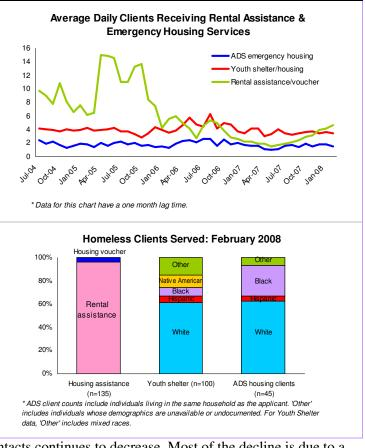


1500

1000

500





A&D Treatment Enrollment & Successful Completion

% of successful completion

of new enrollments

100%

80%

60%

40%

Notes: The number of developmental disability (DD) service contacts continues to decrease. Most of the decline is due to a drop in total targeted service notes. The number of average daily protective services investigations opened for ADS clients decreased. The number of rental assistance and voucher recipients continues to increase since May 2007.