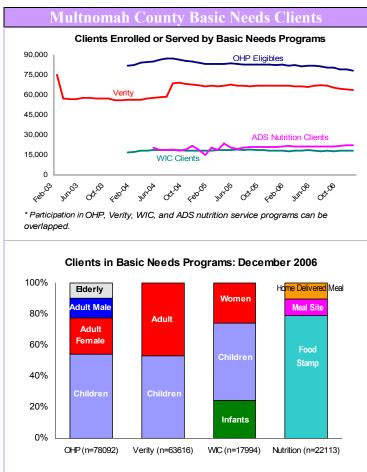
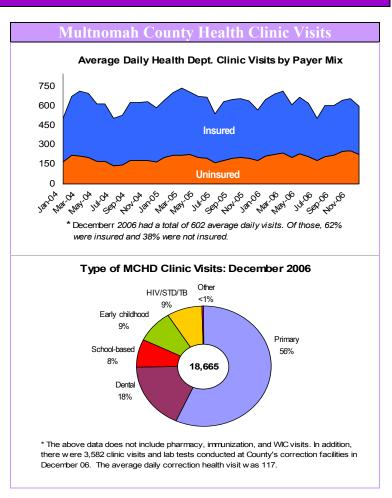
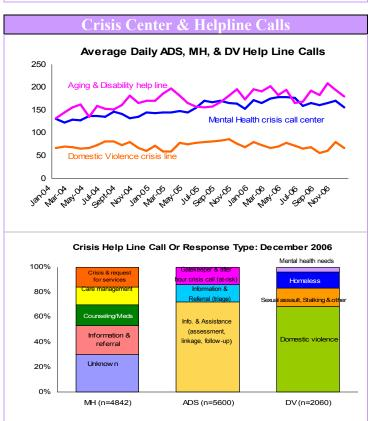
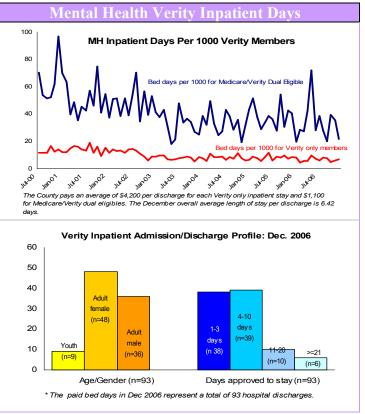
## **BASIC NEEDS PRIORITY BRIEF: DECEMBER 2006**

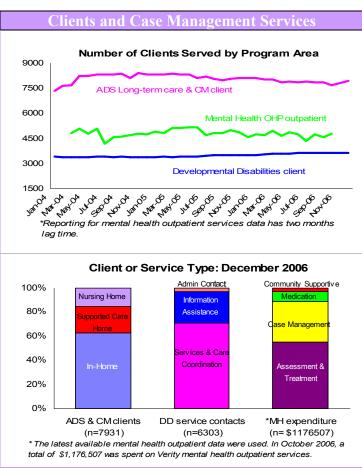


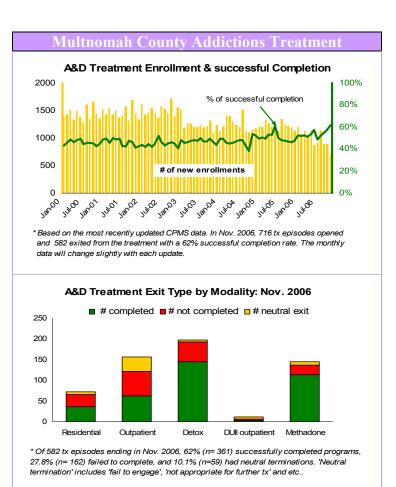


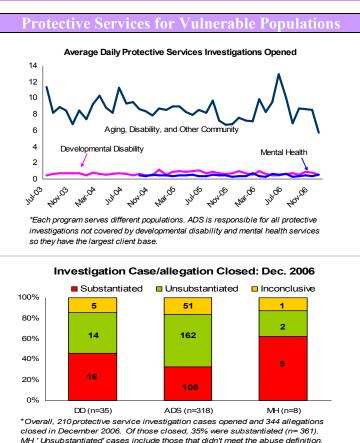


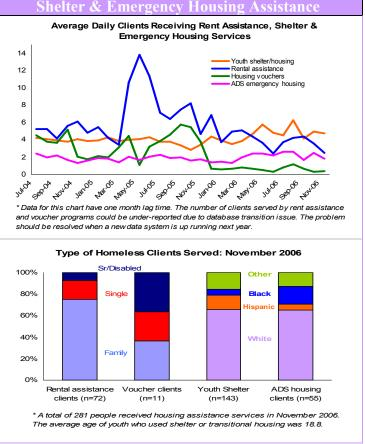


**Notes**: December showed a decrease in average daily Health Clinic Visits. The average daily Domestic Violence crisis line calls reflected a 14% decrease in December. The daily inpatient bed days per 1000 Verity members showed a slight increase to 7.01 from November's average of 6.0. Total number of bed days shows a 14.7% decrease for the month of December.









**Notes**: Spending on Verity mental health outpatient services was up in October, mainly due to the increase in Assessment & Treatment services category. Both service volume and billing cycle contributed to the monthly fluctuation in outpatient spending. A&D data was updated to include November data. New A&D treatment enrollments show decreasing for last three months. However, the monthly enrollment number will be constantly modified with each update.