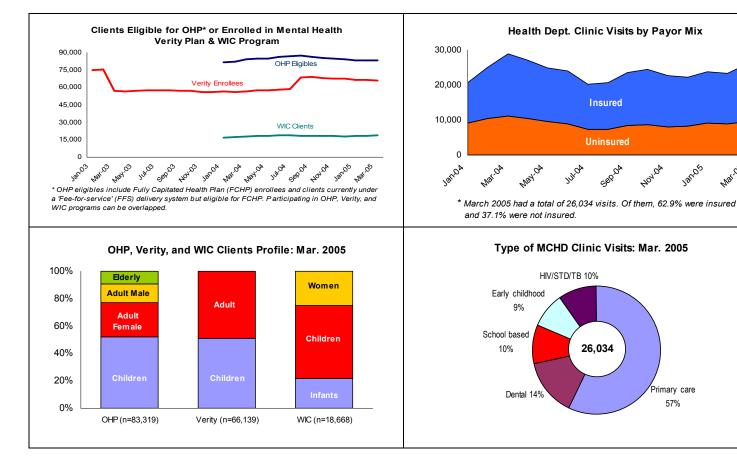
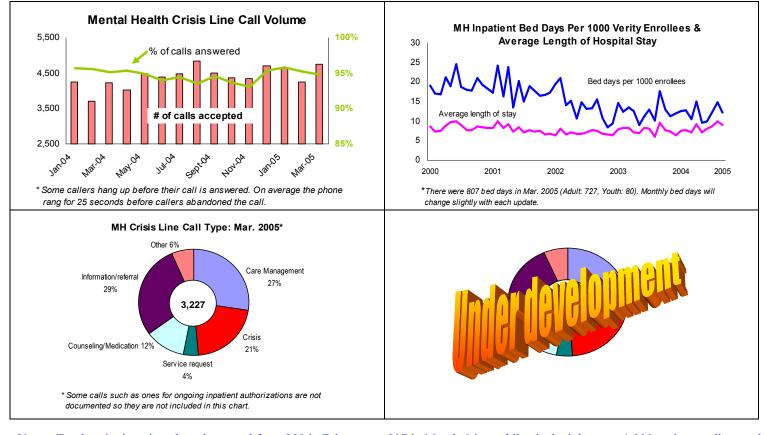
BASIC NEEDS PRIORITY BRIEF: MARCH 2005

Maros

Janos

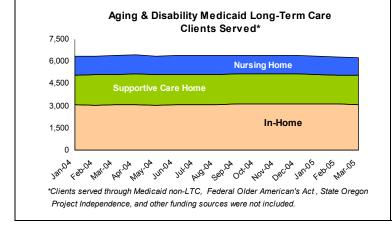


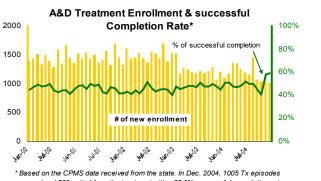


Notes: Total verity inpatient days decreased from 990 in February to 807 in March. Meanwhile, the bed days per 1,000 verity enrollees and the average length of stay fell after last month's spike. However, the mental health crisis line call volume was up slightly (from 151 calls per day in February to 153 calls per day in March). There were also increased Health Dept. clinic visits (from 831 visits per day in February to 840 visits per day in March).

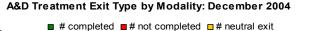


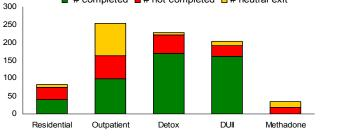
* There were 3,197 County jail bookings in Mar 2005 and 558 had psychiatric medical alerts. The psych alerts rate is 17.4%. ** The counts of emergency hold are for Multnomah County residents only. All holds will be investigated. Of 264 holds in Mar. 2005, 9.5% were committed (n=25).



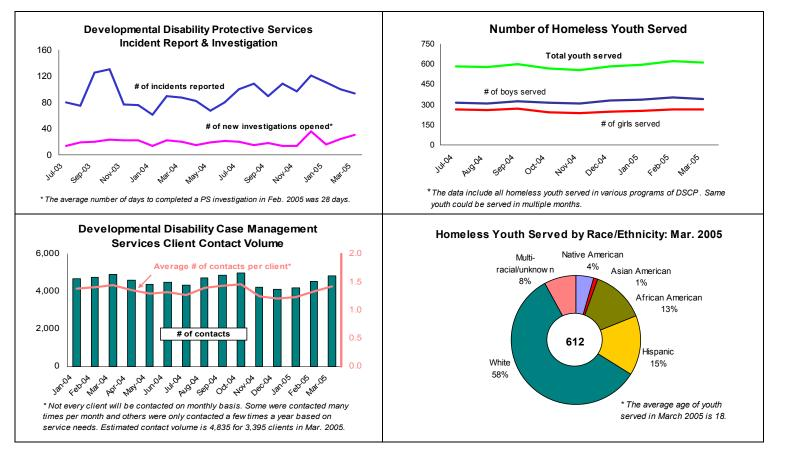


opened and 800 exited from the treatment with a 58.9% successful completion rate. The monthly data will change slightly with each update.





* Of 800 tx episodes ending in Dec. 2004, 58.9% (n= 471) successfully completed programs, 24.6% (n= 197) failed to complete, and 16.5% (n=132) had neutral terminations. 'Neutral termination' includes 'fail to engage', 'not appropriate for further tx' and etc..



Notes: The number of in-jail psych alerts was up from 14/day in February to 16/day in March. The number of new A&D treatment enrollments continues to decline for FY05. The completion rate exceeded 50% in November and December of 2004. We are working with the State to get monthly CPMS data.