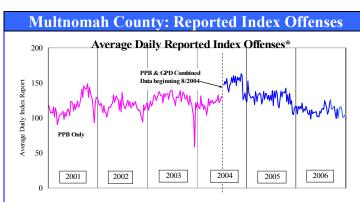
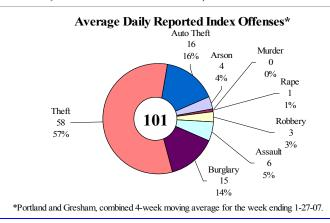
## **SAFETY PRIORITY BRIEF: JANUARY 2007**



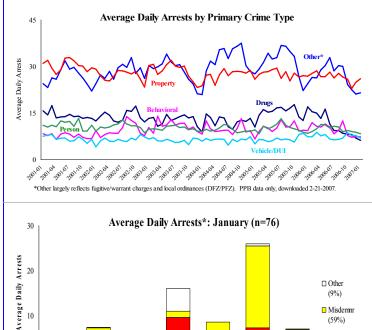
\*The graph reflects the combined weekly index offenses data from Portland Police Bureau (PPB) and Gresham Police Dept (GPD), beginning &2004 (line in blue). According to LEDS (2005) data PPB and GPD account for 95% of all offenses county-wide. Index offenses account for about half of all reported offenses.

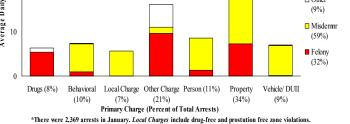


**Sheriff: Bookings** Average Daily Bookings by Type 100 80 Mean Average Daily Booking 60 40 Cite & Identify Only Turn Self In (TSI) 20 201 - 201 - 200 - 205-1204 01 204 204 204 204 1205 2001. 2005 2001 2005 2005 2000 2000 ook aget \*In-transit bookings are not reported herein and account for ~4% of all bookings. January's average length of stay (ALS) per booking was 19.39 days. Average Daily Bookings by Severity\*: January (n=97) 50 □ Other (22%)Average Daily Bookings (cou 40 Misdmnr (37%) 30 Felony (41%) 20 10 0 Alcohol & Other Propert (15%) Vehicle Behavioral Local Per (12%) Drugs (15%) (8%) Charge (2%) Charge (37%) DUII (11%) Primary Charge (Percent of Total Bookings)

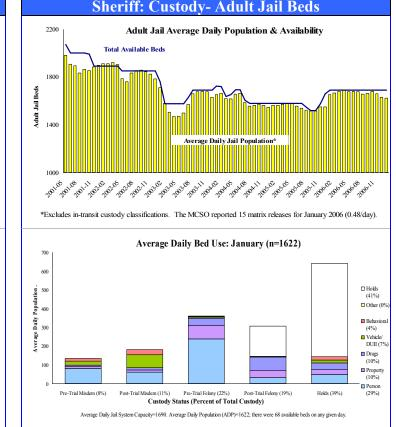
\*Excludes Cite & ID. Total of 2996 bookings (97/day) through 1/31/07 .Corrections Health reported psych-alerts (16.4/day) for

the entire month of Januar



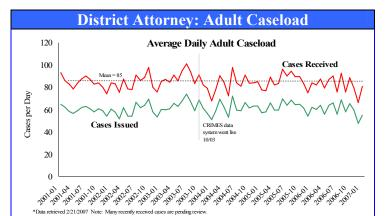


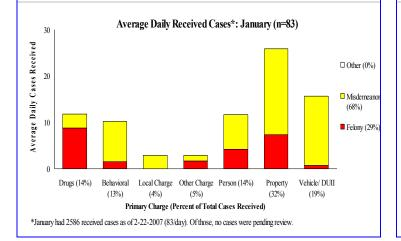


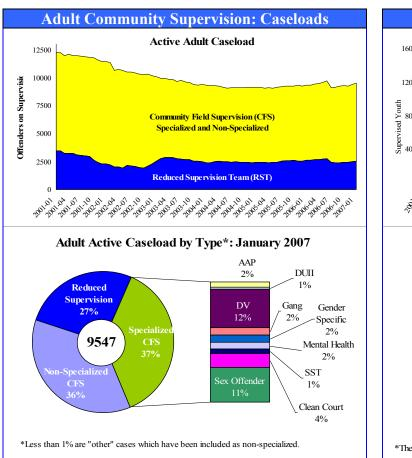


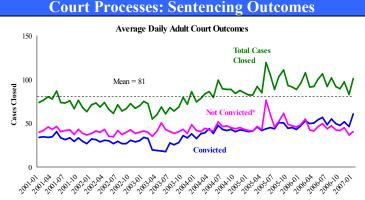
**Notes:** Average reported daily index offenses decreased 9% from last month. The decrease is driven by a reduction in property crime and arson. The average length of stay per booking (ALS) dropped to 19.39 days. The MCSO reported 15 matrix releases in January (avg. <1/day).

## Multnomah County: Portland Arrests



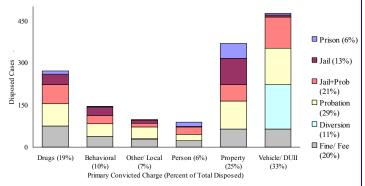




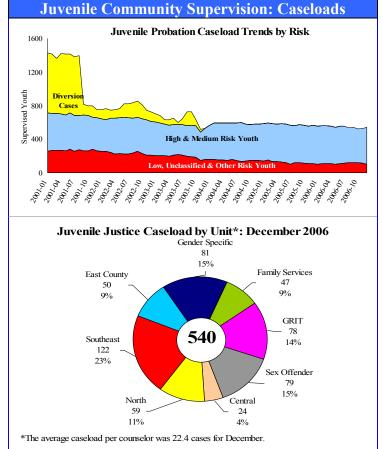


\*Includes dismissed cases (typically 'no complainant') and cases found not guilty. Adult felony and misdemeanor cases only.

Disposition Type by Primary Conviction\*: January 2007



\*Sentenced adult felony and misdemenors primary convictions only. Primary conviction charge is the most serious charge with a conviction and may differ from the orginal primary charge. January had 1,887 convictions; 27% were felonies.



Notes: The Adult community supervision caseloads continued to increase in January. The DA *Adult Caseloads* appeared within normal parameters with a 2% increase. DCJ's juvenile caseload is showing signs of increasing risk—the larger *High-Medium Risk* caseloads have increased 10% since November, and are at the highest number since May of 2006.