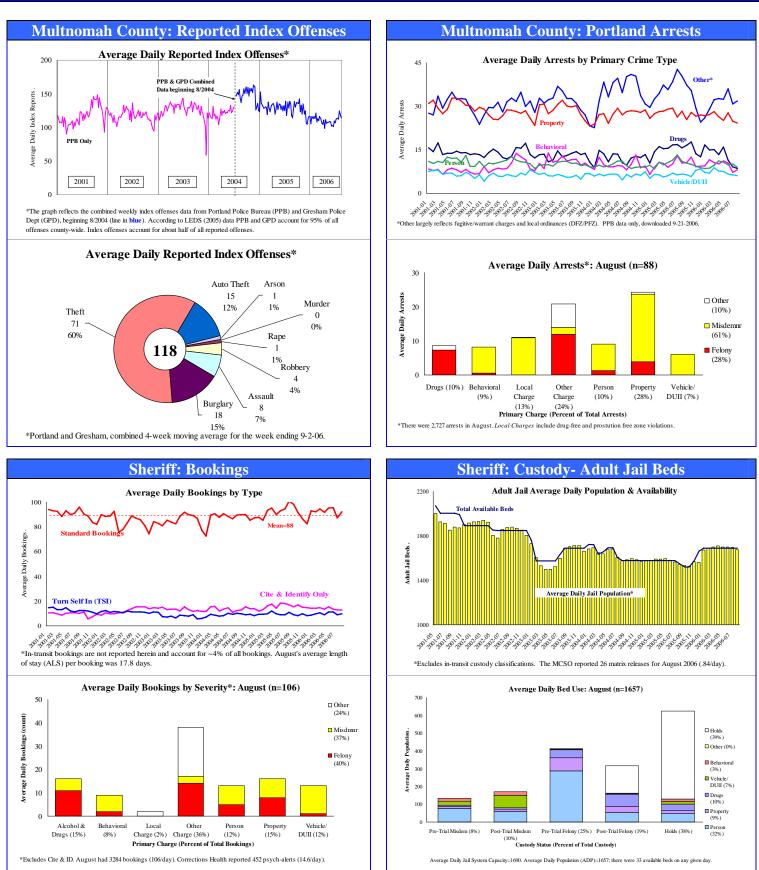
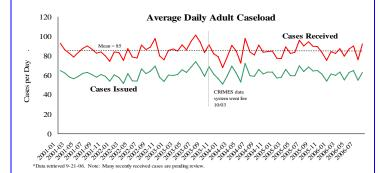
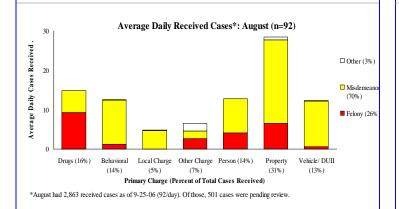
SAFETY PRIORITY BRIEF: AUGUST 2006



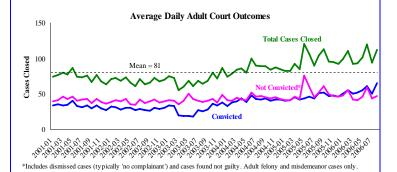
Notes: Average reported daily index offenses increased 13% from last month. The increase is driven by residential burglary. However, compared to last year at this time, reported index offenses are still down 16%. Standard bookings increased as did ALS, which increased by 1.3 days. The MCSO reported 26 matrix releases in August (avg.<1/day), which is the lowest reported matrix release since December 2003.

District Attorney: Adult Caseload





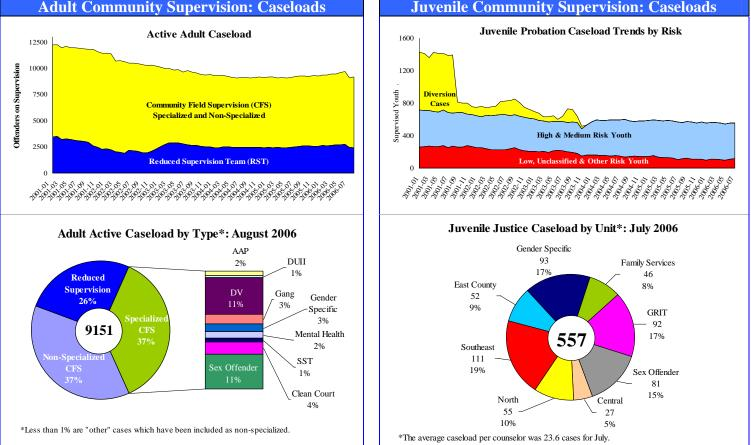
Court Processes: Sentencing Outcomes



Disposition Type by Primary Conviction*: August 2006 450 Prison (6%) 📕 Jail (19%) 300 osed Cases Jail+Prob (21%) Diso Probation (26%) Diversion (10%)Fine/ Fee 0 (18%)Drugs (20%) Behavioral Other/ Local Vehicle/ DUII Person (9%) Property (12%) (7%) (26%) (26%)

Primary Convicted Charge (Percent of Total Disposed)

Sentenced adult felony and misdemenors primary convictions only. Primary nviction charge is the most serious charge with a conviction and may differ from the orginal primary charge. August had 2,025 convictions; 23% were felonies.



Notes: The DA's average daily adult caseload received increased 22% from July. This increase was driven primarily by misdemeanor charges in *Property* and *Behavioral* categories. The active adult caseload remained relatively stable after a 6% overall decrease last month. Juvenile justice caseloads remain largely unchanged.

Adult Community Supervision: Caseloads