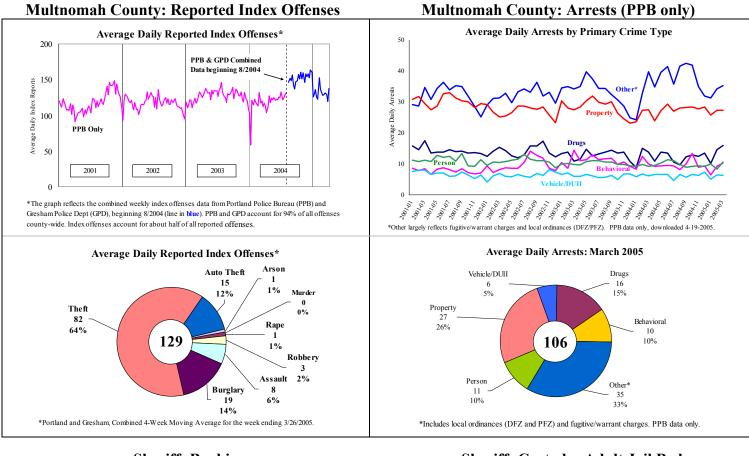
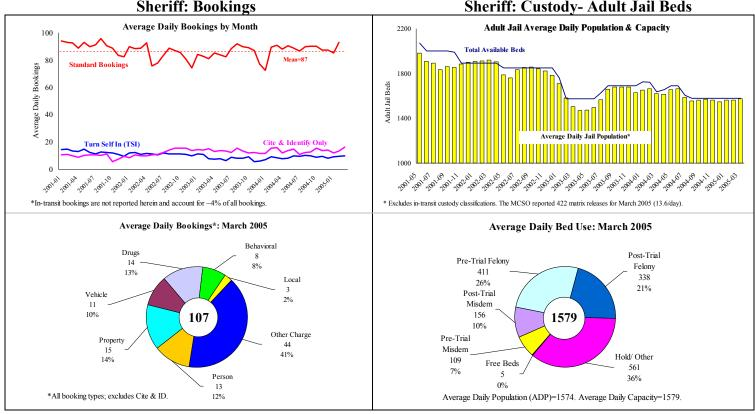
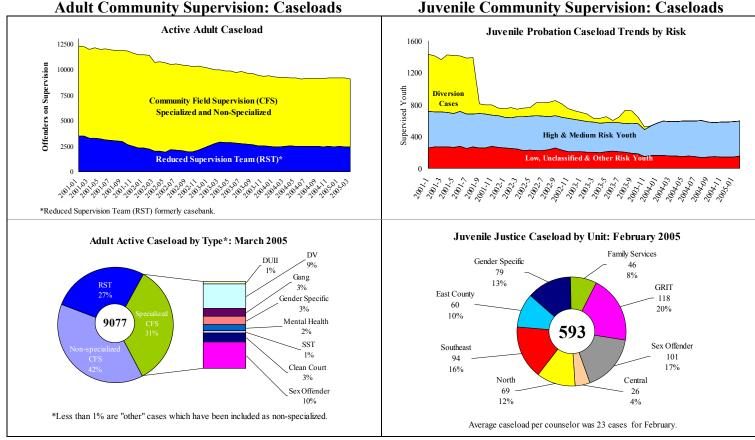
PUBLIC SAFETY BRIEF: MARCH 2005





Notes: Average Daily Reported Offenses declined slightly, due to decreases in reported auto theft in Portland. Average Daily Arrests increased over February for all categories except vehicle/ DUII. Average Daily Bookings increased due to increases in standard bookings for felony probation violations (captured under the 'Other' category). Matrix releases increased by 180, averaging 13.4 per day.

Court Processes: Sentencing Outcomes District Attorney: Adult Caseload Average Daily Adult Caseload 120 Average Daily Court Outcomes 100 Cases Received 80 Cases per Day Closed Cases 60 Cases Issued 40 CRIMES data system went live 20 ssed cases (typically no complainant) and cases found not guilty. Felony and misdemeanor cases only *Data retrievd 4-14-05. Note: Many recently received cases are pending review. Received Cases*: March 2005 Disposition Type by Primary Conviction*: Mar 2005 400 Local Behavioral 233 344 8% Other Charge 12% 300 Test Results Prison 151 5% sa Jail Alcohol & Dispositons Drugs 200 M Tail+Prob 545 Person Probation 2761 344 12% 100 □ Fine/ Fee Vehicle Property 395 749 14% 28% *Sentenced adults felony and misdemenors primary convictions only. Primary conviction charge is the most *As of 4-14-2005. March had 695 received cases which were pending review serious charge with a conviction and may differ from the orginal primary charge. Percent felonies = 23%



Notes. The DA Adult cases received increased by nearly 600 received cases—due to increases in all offense categories—becoming consistent with multi-year averages. Adult Supervision and Juvenile caseloads were relatively consistent with February. The average Juvenile Justice caseload per counselor (23) was unchanged.