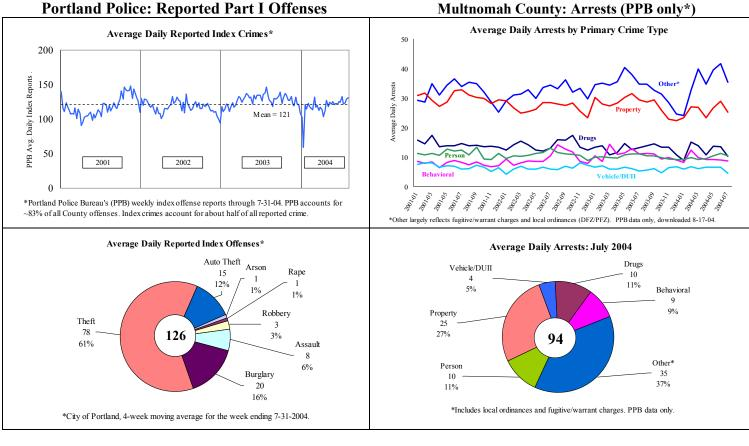
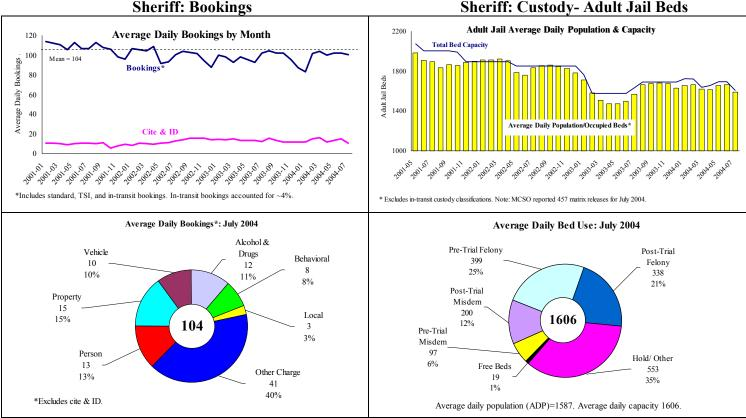
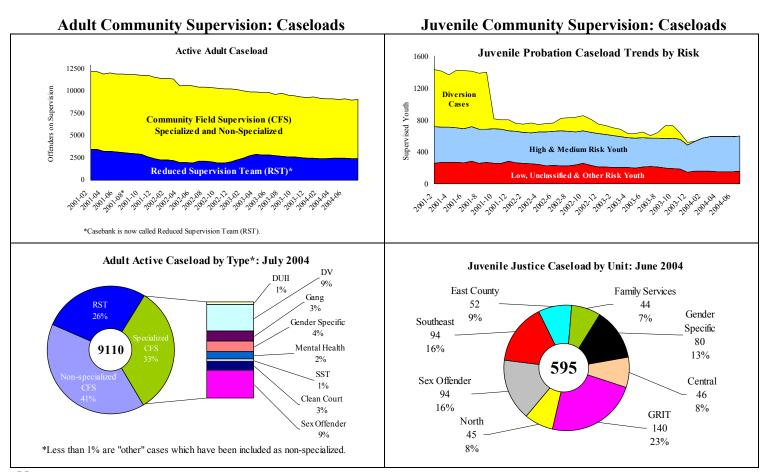
## PUBLIC SAFETY BRIEF: JULY 2004





**Notes**. Reported Part 1 Offenses slightly increased due mainly to elevated burglary levels, however overall crimes are down ~7% over last year at this time. The Average Daily Arrests decreased by 17 (June's updated figure is 111), with declines seen in all categories. Bookings are at the multiyear average and have been relatively consistent since February 2004. The Average Daily Jail population decreased by 78 as the number of beds declined an average of 87. Matrix releases nearly doubled from June to 457.

District Attorney: Adult Caseload **Court Processes: Sentencing Outcomes** 120 **DA Adult Daily Caseload Average Daily Court Outcomes** Cases Received 100 Cases per Day Cases Issued 40 CRIMES data system went live 10/03 20 \*Through 7-31-2004. Note: many cases received recently are pending review. Disposition Type by Primary Conviction\*: July 2004 DA Adult Caseload: July 2004 350 Prison 280 III III Jail+Prob Resu 2610 1809 140 Fine/Fee Cases Received Cases Issued CRIMES data through 7/31/04. Detail currently unavailable.



**Notes**. The DA Adult Caseload decreased: cases received by 334 and cases issued by 225. The active Adult Supervision Caseload saw a slight increase, while RST caseload continued to decline. The juvenile caseload remained constant overall: The number of high-risk caseload declined slightly, while the number of low-risk caseload increased over May.