LPSCC DMC Sub-Committee Report May 6, 2014


Summary of Relative Rate Index Findings (RRI)

Introduction

- Purpose of the Committee
- Stakeholders at the Table
- Use of Data to Guide Action Plan

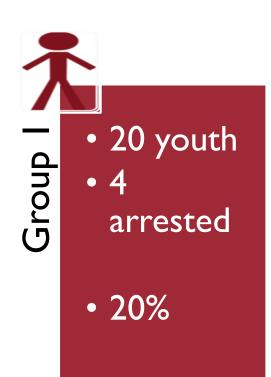
Relative Rate Index (RRI)

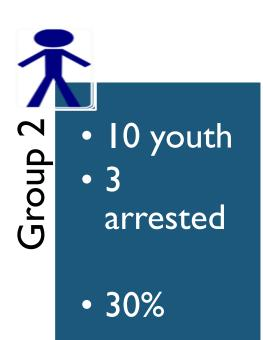
- Derived from Public Health Field
- Adapted Statewide and Nationally as a measure to examine Disproportionate Minority Contact at different decision-points





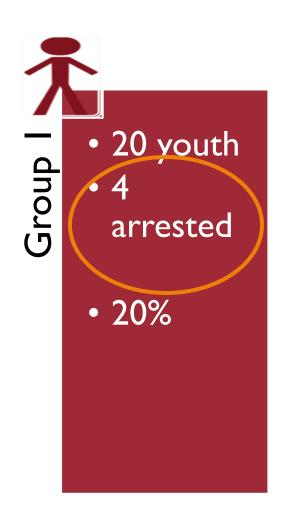
Example

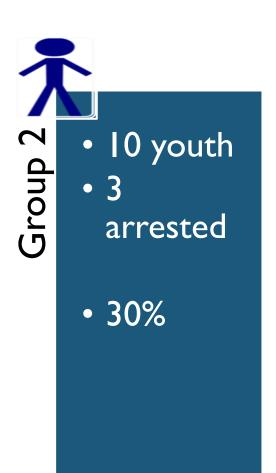






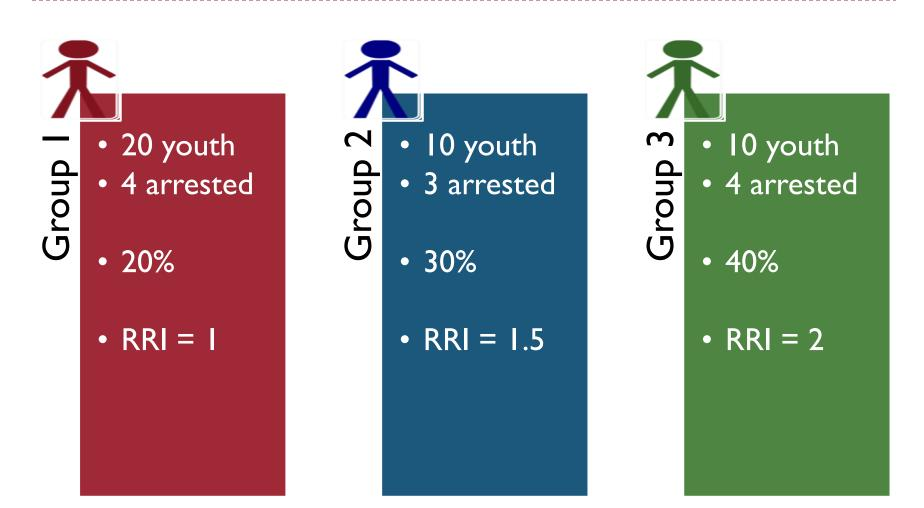
Example







Example



Blue youth are 1.5 times more likely to be arrested than red youth. Green youth are 2 times more likely to be arrested than red youth.

2013 OYA Report Highlights

Population Stats:

About half (49%) of the African American Youth and 16% of Hispanic Youth living in Oregon reside in Multnomah County.

Largest Observed Differences:

- African American youth in the State are 2.7 times more likely to be referred to Juvenile court than white youth. In Multnomah, African American youth are 4.68 times more likely than their white counterparts.
- Hispanic youth in Multnomah County are 3.12 times more likely to have a case result in Secure Correctional Facility and 2.11 times more likely to have a case transferred to Adult Court.

Fewer Observed Events:

Multnomah County African American and Hispanic Youth are **less likely** to have their case dismissed, go through a plea bargain or alternative process.