

MULTNOMAH COUNTY JUSTICE REINVESTMENT PROGRAM

HB3194 DATA WORKGROUP

QUARTERLY REPORT:

FY16 Q3

JULY 2014 - MARCH 2016

Introduction

What is Justice Reinvestment?

Justice Reinvestment seeks to improve public safety by reducing spending on incarceration in order to reinvest savings in evidence-based strategies that decrease crime.

What Does the Program Do?

Our program is a collaborative effort to improve the assessment of criminal offenders in Multnomah County and provide them a continuum of community-based services and sanctions. This combination of early assessment and intervention is provided to reduce recidivism while protecting public safety.

Who Runs the Program?

Our program is distinctive in the number of agencies that worked together to design and implement this approach to justice reinvestment. Our partners include: Portland Police Bureau, Gresham Police, Fairview Police, Troutdale Police, Sheriff's Office, Department of Community Justice, Oregon Judicial

Department, District Attorney's Office, Citizens Crime Commission, Defense Bar, CODA, and the Multnomah County Local Public Safety Coordinating Council (LPSCC).

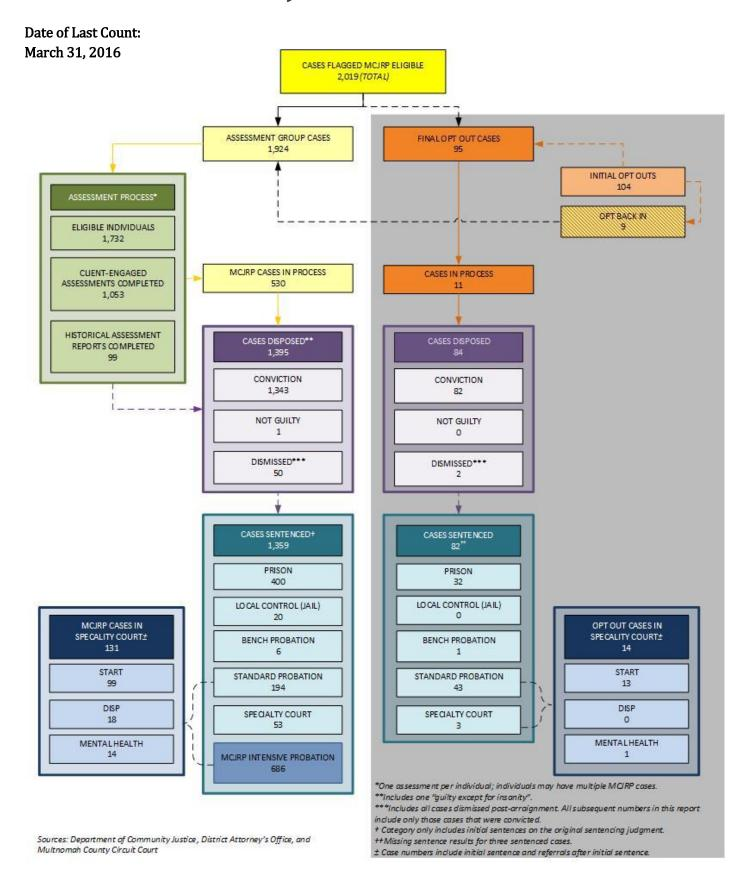
How Do I Use This Report?

This report is a quarterly compilation of process and outcome measures designed to monitor the implementation and effectiveness of our program. This offers readers a snapshot of the program as well as a cumulative summary of all activity to date. The units of analysis vary so that some information is reflected in number of court cases, custody bookings, or people. Readers are encouraged to closely pay attention to the descriptive labels that appear throughout the report.

OUR GOALS

- Safer Communities
- Smarter Spending
- Data InformedDecision-making
- Sustainable Use of Prison Beds
- Enhanced funding for Community Services

MCJRP Case Flow



MCJRP Demographics

Date of Last Count: March 31, 2016

N= 1821 Unique Defendants*	Assessment Group		Opted Out		2013 ACS**	
	#	%	#	%	#	%
Gender						
Female	378	21.82%	20	22.47%	383,196	50.60%
Male	1,354	78.18%	69	77.53%	374,175	49.40%
Race						
African American	390	22.52%	27	30.34%	41,861	5.53%
Asian	43	2.48%	1	1.12%	52,070	6.88%
Native American	26	1.50%	1	1.12%	6,482	0.86%
White	1,061	61.26%	52	58.43%	591,097	78.05%
Other	2	0.12%	0	0.00%	65,861	8.70%
Hispanic						
Not Hispanic	1,522	87.88%	81	91.01%	673,906	88.98%
Hispanic	210	12.12%	8	8.99%	83,465	11.02%
Age						
Younger than 18 yoa	40	2.31%	1	1.12%	152,034	20.07%
18 – 24 yoa	294	16.97%	19	21.35%	68,429	9.04%
25 – 34 yoa	609	35.16%	36	40.45%	140,427	18.54%
35 – 44 yoa	442	25.52%	15	16.85%	119,246	15.74%
45 – 54 yoa	261	15.07%	14	15.73%	99,689	13.16%
55 – 64 yoa	74	4.27%	2	2.25%	92,681	12.24%
Over 65 yoa	12	0.69%	2	2.25%	84,865	11.21%
RRI						
Measures Pending						
Total	1,732	95%	89	5%	757,371	100%

Source: County data compiled from District Attorney and Multnomah County Circuit Court sources.

^{*}Defendants may have multiple cases.

^{**} Multnomah County Demographics (2014 American Community Survey 5-Year Estimates)

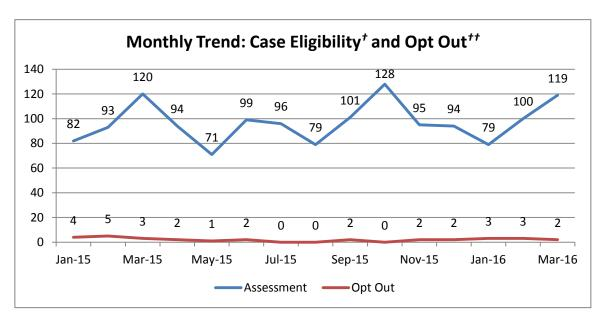
Case Eligibility and Opt Outs

All MCJRP Identified Cases by Primary Charge Category

	# to Date [*]		
Primary Charge Category	Assessment Group	Opted Out	
BM11 Cases	187	10	
BM57 – Property Cases	691	32	
Other Property Cases	304	5	
BM57 –Drug Cases	105	2	
Other Drug Cases	308	19	
Behavioral Cases	161	18	
Person Cases	72	5	
Vehicle Cases	39	3	
Grand Total	1867**	94**	

^{*} Unless otherwise noted in this report, 'to date' represents the time period of July 1 –March 31, 2015

Source: Multnomah County District Attorney's Office



[†] Cases eligibility date coincides with case arraignment on indictment date.

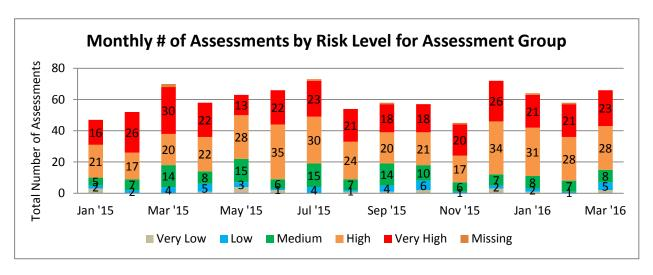
Source: Multnomah County District Attorney's Office

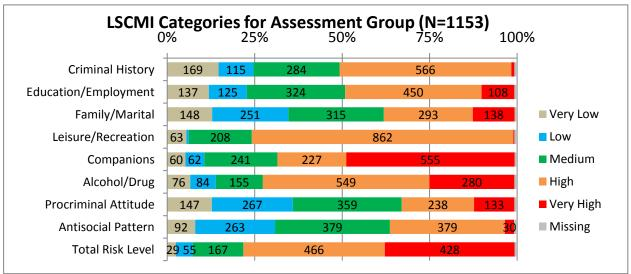
^{**}Excludes dismissed cases. Slight inconsistencies between total cases here and the Waterfall are a result of the use of multiple data sources and will be resolved in future reports.

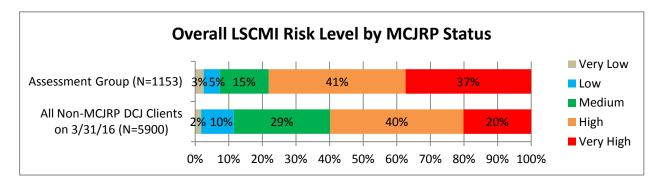
^{++ &#}x27;Opt out' cases exclude cases that have opted back in.

Assessments

	Number To Date
Historical Assessment Reports Completed	99
Client Engaged Assessment Reports Completed	1153
In-custody Interviews Facilitated by MCSO HB3194 Escort Deputies	1079
Defendants with Assessments Released to Court	1135





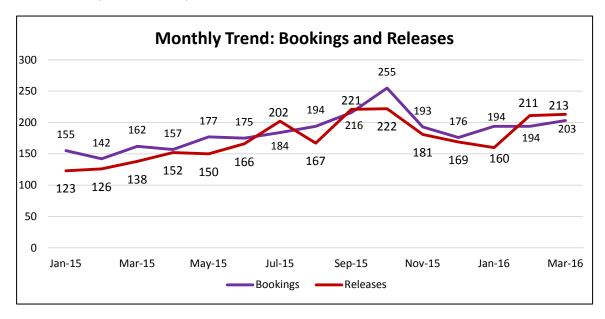


Custody

Booking and Custody Information*	# To Date		
Individuals booked	1,733		
Bookings**	3,354		
Releases	2,985		
Jail Bed Days	155,343		
Detention Center (MCDC)	41,374		
Inverness Jail (MCIJ)	113,969		

^{*} Booking and Custody Information includes both pre-trial and post-sentencing bookings and custodies for individual identified as eligible for MCJRP.

^{**} Individuals may be booked multiple times



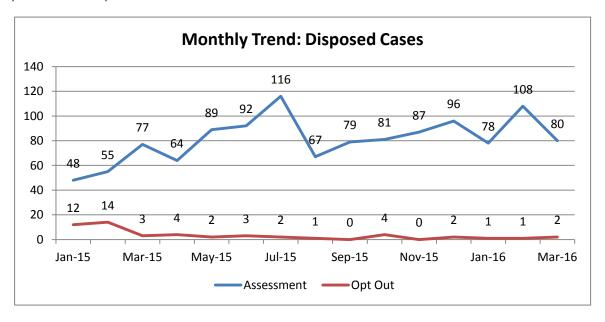
Source: Multnomah County Sheriff's Office

Case Disposition

Case Disposition*	<u>To date</u>				
	MCJRP Cases Pled	Opt Out Cases Pled			
Convictions	1343	82			
Plea	1328	79			
Trial	15	3			
Not Guilty	1	0			
Trial	1	0			
Guilty Except for Insanity	1	0			
Dismissed**	50	2			
Total Cases	1395	84			

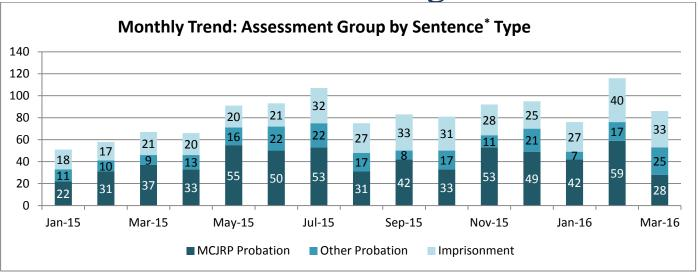
^{*}Case count of cases with a disposition date as of March 31, 2016. Cases considered "disposed" does not include cases in "diversion" or "deferred" status.

^{**}Cases presented in this chart with the disposition reason of 'Dismissed' were dismissed post-indictment. Cases dismissed prior to indictment are considered 'No Longer Eligible' for MCJRP and are not included in the analyses presented in this report.



Source: Multnomah County District Attorney

Sentencing



^{*}Sentencing information for the case is represented by the single count with highest sentence type & the longest duration.

Initial Sentence Length by Sentence Type (to date)

Initial Sentence Type	<u>A</u>	ssessment Used			Opted Out	
	# Sentenced	Average (months)	Sum (months)	# Sentenced	Average (months)	Sum (months)
Imprisonment	420	29	12,002	32	29	926
Prison (DOC)	400	30	11,822	32	29	926
Local Control (Jail)	20	9	180	-	-	-
Probation	253	34	8,507	47	34	1,602
Standard Probation	194	34	6,472	42	34	1,470
Bench Probation	6	23	138	1	24	24
DISP**	8	36	288	-	-	-
Mental Health**	4	36	144	1	36	36
START**	41	36	1,465	2	36	72
MCJRP Intensive Probation	686	36	24,894	-	-	-
Total	1,359	33	45,403	79	32	2,528

^{**} Specialty court numbers are taken from the original sentencing judgment and do not include referrals after initial sentence.

Prison Months Avoided by Initial Sentence Type †

Initial Sentence Type	Number of Cases	MCJRP Group		
		Min (Avg)	Max (Avg)	
Local Control (Jail)	20	35	35	
Standard Probation	194	26	27	
Bench Probation	6	28	30	
Specialty Court	56	31	32	
MCJRP Intensive Probation	686	31	32	
All Prison Avoided	959	30	31	

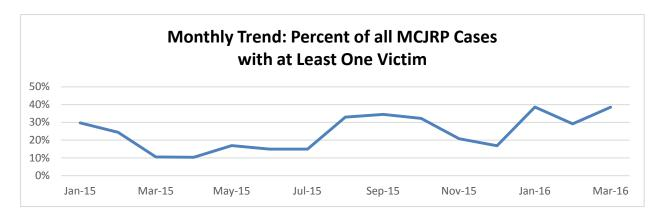
[†]Sum of Potential Prison Months Diverted by Initial Sentence is based on the top two convicted charges with the highest crime severity. Source: Multnomah County District Attorney's Office

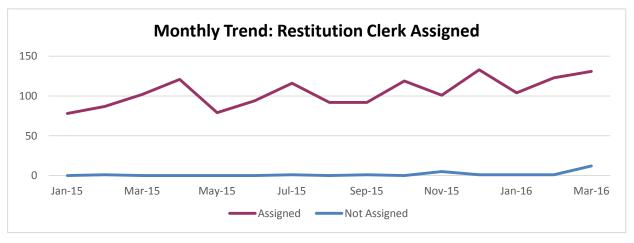
Specialty Court Census

Specialty Court Entry	Assessment Used			essment Used Opted Out		
	DISP	Mental Health	START	DISP	Mental Health	START
Recommended on UCJ	8	4	34	0	1	2
Referral after initial sentence	10	10	65	0	0	11
Total	18	14	99	0	1	13

Victim Advocacy and Offender Accountability

- By March 1, 2016, every MCJRP victim was assigned a District Attorney-based Victim Advocate.
- Since April 2015 the number of cases with a victim has been increasing at a rate of 2% per month.
- Every case with an economic loss has a restitution clerk assigned to it by the District Attorney's Office.





Restitution Ordered on Initial Sentence*

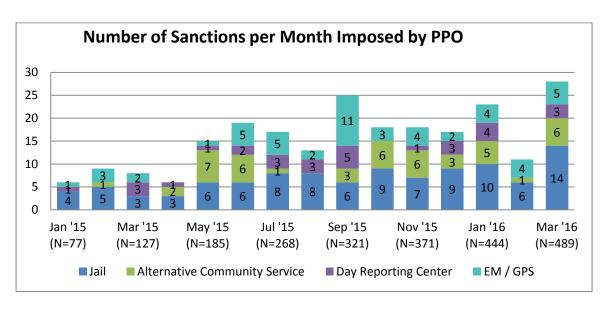
		# to Date [*]	
Primary Charge Category	Number of Cases	Total Restitution Ordered	Median** Restitution Ordered
BM11 Cases	57	\$757,196	\$825
BM57 – Property Cases	282	\$3,933,127	\$1,598
Other Property Cases	98	\$1,394,553	\$2,121
BM57 –Drug Cases	3	\$9,807	\$1,953
Other Drug Cases	5	\$2,617	\$406
Behavioral Cases	16	\$157,121	\$1,440
Person Cases	16	\$162,115	\$3,939
Vehicle Cases	14	\$210,060	\$4,202
Other	1	\$3,500	\$3,500
Grand Total/Median	492	\$6,630,095	\$1,574

^{*}Future reports will include information on restitution paid.

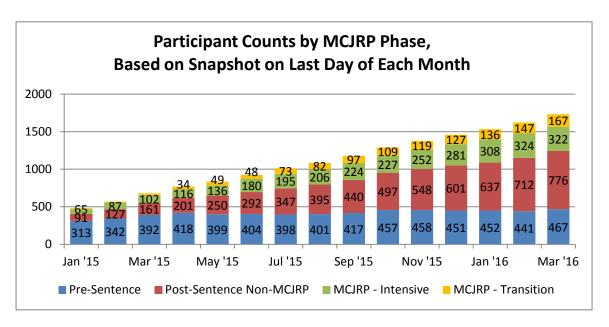
Source: Multnomah County District Attorney's Office

^{**}The median value is the middle number in a given sequence of numbers.

Intensive Probation Services: Part 1



^{*}Includes only parole/probation sanctions, not judicial sanctions (probation violations) or interventions.

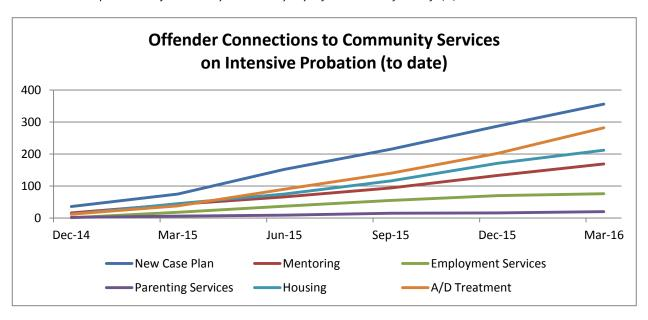


Source: Department of Community Justice

Intensive Probation Services: Part 2

Jail Usage Post Sentence Date	To Date
MCJRP Probationer Jail Bed Days	22,888
MCJRP Probationers with Post Sentence Custody	454
Count of Post Sentence Custodies	916
Average LOS* (per custody)	25
Number of offenders currently in Jail (as of March 31, 2016)	87

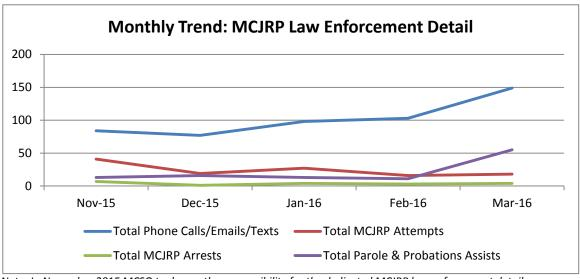
^{*}LOS is calculated post release from custody. The custody days of clients still in jail as of 4/1/2016 are not included in this calculation.



Services Provided	Dec-14	Mar-15	Jun-15	Sep-15	Dec-15	Mar-16
New Case Plan	36	75	152	215	287	356
Mentoring	16	43	66	94	133	169
Employment Services	1	18	37	55	70	76
Parenting Services	2	6	9	15	16	20
Housing	12	45	75	116	171	212
A/D Treatment	12	38	90	140	202	282

Source: Department of Community Justice

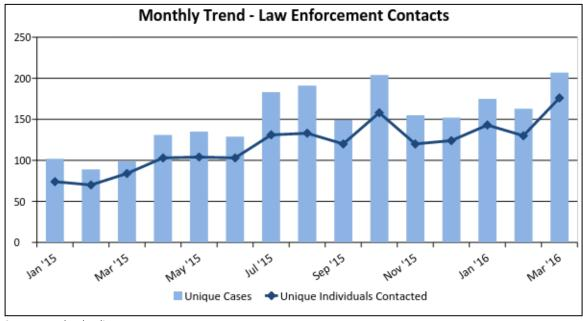
Law Enforcement



Note: In November 2015 MCSO took over the responsibility for the dedicated MCJRP law enforcement detail. Source: Multnomah County Sheriff's Office

All MCJRP Law Enforcement Contacts	# To Date
Individuals Contacted	919
Number of Cases	2,465
Contact Type†	
Arrested/Cited	1,262
Associate/Mentioned	146
Suspect/Subject/Person of Interest	905
Victim	149
Witness	37
Other	39

 † Multiple individuals may have multiple contact types for a single case.



Source: Portland Police Bureau

NOTE: The law enforcement agencies in Multnomah County recently transitioned to a new records management system. Expected delays in record processing have been experienced as agencies acclimate to the new system. The law enforcement contact statistics presented in this report may change as police reports continue to be processed.

MCJRP Outcomes

Revocations

MEASURES PENDING

Prison Bed Utilization

MEASURES PENDING

Recidivism

MEASURES PENDING

Acknowledgements

This report was developed by the Multnomah County Justice Reinvestment Data and Evaluation Sub-Committee. This committee is a collaborative effort of trained data analysts representing the agencies who helped develop and implement this justice reinvestment program.

Committee Leads:

- Kimberly Bernard, Ph.D.; Department of Community Justice
- Amanda Lamb; Local Public Safety Coordinating Council

Committee Members:

- Dave Braaksma; Multnomah County Sheriff's Office
- Lauren Brown; Portland Police Bureau
- Joel Bruhn; Multnomah County Circuit Court
- Ralph Holcomb, MSW, Ph.D.; District Attorney's Office
- Derek Reinke; Multnomah County Circuit Court
- Lily Yamamoto; Local Public Safety Coordinating Council

Committee Consultants:

- Maegan Kingston; Defense Bar
- Shea Marshman, Ph.D.
- Roger Przybylski, USDOJ Bureau of Justice Assistance/NTTAC Consultant
- Sgt. Greg Stewart; Portland Police Bureau
- Katharina Wiest, Ph.D.; CODA
- Carol Young; District Attorney's Office