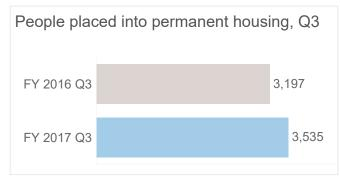
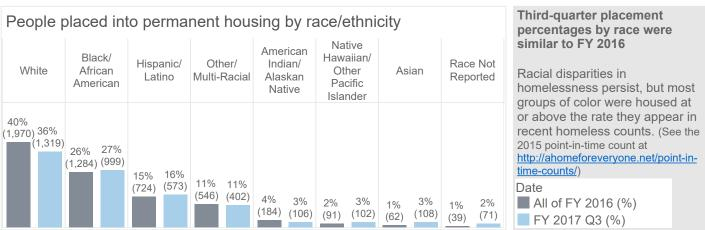
## A Home for Everyone: Quarterly Report

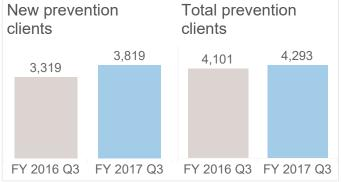
## FY 2017, Q3



Total people newly placed into permanent housing was 10% higher than the third quarter of FY 2016, resulting in 338 additional placements compared to the previous year

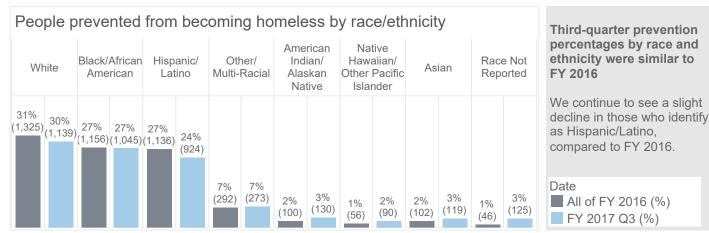
The 3,535 people placed represents more than 1,900 households. Beyond those newly placed, around 4,800 additional people received continued permanent housing support during FY 2017 Q3.



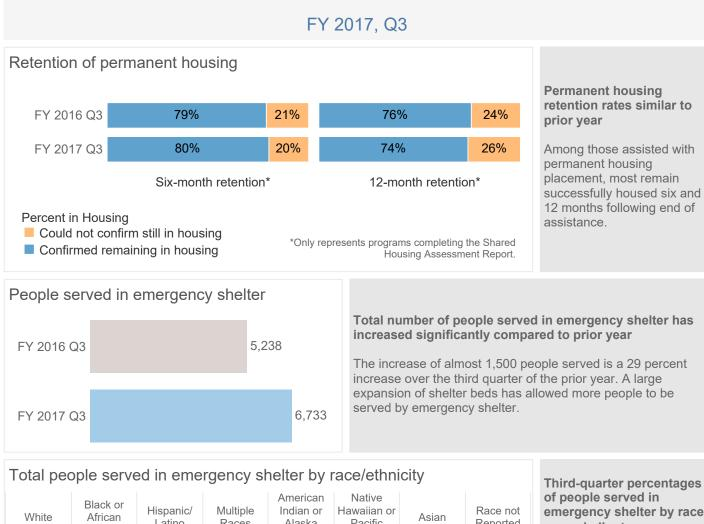


More people were newly prevented from becoming homeless during the third quarter of this year, compared to the previous year

An additional 500 new prevention clients resulted in 15 percent more new prevention clients than the third quarter of the prior year. Including those newly assisted, around 4,300 people received ongoing assistance to prevent homelessness.



## A Home for Everyone: Quarterly Report



White	Black or African American	Hispanic/ Latino	Multiple Races	American Indian or Alaska Native	Native Hawaiian or Pacific Islander	Asian	Race not Reported	or people served in emergency shelter by race were similar to
55% 55% (3,672) (3,695)	17% 16% (1,145) <sub>(1,082)</sub>	13% 13% (837) (857)	9% (570) 10% (657)	4% 4%	2% 2%	1% 1%	12% 12% (785) (824)	Percentages in FY 2016 Percentages add up to more than 100 due to duplication for the Hispanic/Latino category Date All of FY 2016 (%)
				(293) (285)	(118) (117)	(61) (73)		FY 2017 Q3 (%)

## A HOME FOR EVERYONE

All data reported through the county-wide Homeless Management Information System (HMIS), in alignment with the A Home for Everyone Systems Performance Monitoring Plan. Reports were generated by HMIS staff at the Portland Housing Bureau during April 2017, and analyzed by Multnomah County staff. Quarterly data are preliminary and subject to revision. For further information, visit: <u>http://ahomeforeveryone.net/</u>