## POLICY AND LEGAL 2020 DETAIL







#### **Deborah Kafoury**

Multnomah County Chair 501 SE Hawthorne Blvd., Suite 600 Portland, Oregon 97214 Phone: (503) 988-3308

Email: mult.chair@multco.us

## Multnomah County Executive Budget Message

The 2020 Multnomah County Executive Budget aims to invest our limited resources efficiently and equitably to support the health, strength and sustainability of our community and this organization.

At Multnomah County, we ensure that critical efforts like elections, tax collection and library services are managed with integrity and excellence. Most often, we meet people at a point of crisis or deep need. But it's not just services we provide — these contacts are turning points for community members and opportunities to shift the health, wealth and stability for entire families and generations.

Multnomah County employees are tasked with addressing some of the most urgent and complex issues of our time and they do so every day with creativity, skill and compassion.

Working with our community of nonprofit, business and jurisdictional partners, we leverage our resources to make an even bigger difference in the lives of the more than 800,000 residents.

But like many local governments across Oregon, Multnomah County is about to enter into a period of structural deficit, where the cost of doing the County's business will be greater than the revenue we have coming in. This means that every budget decision we make this year must be guided by our core values and priorities. But as importantly, it also means continuing to take actions to maintain our long-term fiscal health.

We must make some really hard decisions this year, but I am optimistic because Multnomah County, embodied by County staff, has always demonstrated that we are capable of rising to the challenge.

When I was first sworn in as a Multnomah County Commissioner in 2009, we faced the Recession, the greatest economic crisis since the Great Depression. As Chair, I have served throughout the recovery and subsequent period of economic expansion. Yet, despite falling unemployment and rising apartment towers, the people we serve have experienced continued pressure on their pocketbooks. At least 56,000 households in our region spend more than half of their income on rent, and roughly a third of our neighbors who don't make enough to meet their basic needs.

The County is experiencing pressure, as well, as the largest source of money the Board can spend — property taxes — are capped by 1990s ballot measures. The result is that the costs of providing services are outpacing the County's income. We started the budget process in November facing a \$6 million General Fund deficit. And, that gap is forecast to grow to \$34 million in the next five years.

This shortfall requires us to make strategic and effective investments in programs and services in response to current needs, while at the same time, ensuring we have the workforce and infrastructure capable of delivering those services in the future. We will also explore all options to ensure that future revenues not only provide the stability that we need, but respond to local economic growth, so that in the good times, everyone can benefit.

#### **Advancing Equity**

This budget supports the implementation of the Workforce Equity Strategic Plan and continues our efforts to use an equity lens to improve our practices and programs serving community.

#### Workforce Equity

When people come to the County for services, they expect equitable treatment, compassion and results. And the only way we can meet those expectations is through the dedication of our employees, who must also experience safety, compassion, inclusion and support at work. Over the past year, the Board of Commissioners adopted a Workforce Equity Strategic Plan to address institutional racism and inequities that have resulted in staff experiencing discrimination and disparities in promotions, terminations and support. This budget prioritizes efforts to better address discrimination complaints, improve our management structure, track our progress on addressing employee issues and support our department staff to implement equity strategies. Investments include:

- Independent Complaints Unit Creating a nondepartmental unit of experienced investigators will help ensure the County has standardized procedures, training and tracking of complaints and outcomes.
- Management Training, Accountability and Support Multiple one-time-only
  proposals within the Department of County Management will support the launch
  of a training conference for managers and supervisors, building and
  strengthening the critical skills needed to create and support a thriving
  workforce. To meet the long-term need for increased training, professional
  development and mediation, these proposals also include increased resources
  for conflict resolution, training development and implementation.
- Civil Rights Unit This unit within the Office of Diversity and Equity will help advance workforce equity by supporting best practices in recruitment, hiring, promotion and termination decisions. This unit also ensures the County meets required Affirmative Action, Equal Employment and ADA accommodation responsibilities.
- Department Equity Managers This budget supports new dedicated resources
  for equity managers in the Department of County Management, Department of
  Community Services and the Sheriff's Office. As departments implement new
  practices, professional development and organizational culture shifts, equity
  managers must play a central role in leading efforts across work units, bringing
  staff together and supporting transformation in a way that is consistent with
  countywide goals inside departments with diverse services and unique contexts.

Training & Technical Assistance: Missing and Murdered Indigenous Women Missing and Murdered Indigenous Women is a national movement that launched in response to the growing concern around American Indian and Alaskan Native (Al/AN) women and girls facing life threatening or life ending abuse. Al/AN women and girls are often misidentified when coming into contact with law enforcement and other programs and services overseen by governmental entities. This one-time offer will raise awareness and provide training to County staff working in public safety, law enforcement, community justice, mental health and human services. Training will include basic understanding of Tribal sovereignty, understanding the impact of data inequity and misidentification, and an overview of current national and local statistics.

#### Fair Pay Initiative

Over the last year, labor unions, community groups, subcontractors and day laborers have raised concerns about workers on construction sites being shorted in their pay throughout the industry. Wage theft robs workers of pay they have earned and makes it more difficult for honest contractors to compete for work. My budget funds a pilot to expand the County's existing compliance and enforcement efforts to prevent wage theft on County construction sites by providing technical assistance to contractors so they can properly classify and pay their workers, make sure workers know their rights, and train volunteers to help us verify our certified payroll.

#### **Community Health, Safety and Housing**

The executive budget maintains critical housing assistance and shelter beds for families, youth, justice-involved individuals and those facing domestic violence. We are also prioritizing services to reach those in need throughout our community from downtown Portland to East County. Most importantly, we are using ongoing dollars to improve the quality of our programs and to fill critical gaps in our services to those who are seeking shelter and permanent housing.

#### Housing Assistance for Employment Program

Housing insecurity is both a function of rising rents and stagnating, or even falling, incomes. But we have seen that, when we can combine rent assistance with job training, people can better achieve stability and take advantage of opportunities. Sixty-seven percent of participants who received rent assistance in this program were more likely to obtain career-track employment while increasing their income at double the rate of those without housing assistance. It's because of proven results like these that we dedicated an additional \$100,000 in ongoing funding to this program.

#### Gresham Community Outreach

The Gresham Community Volunteer Corps engage people who are transitioning from homelessness and addiction in volunteer opportunities. The \$50,000 ongoing investment supports the program's efforts to build marketable skills for those individuals experiencing homelessness, while also providing avenues for participants to engage with the community. Activities include 60 hours of mentored work experiences, learning new skills and improving work habits with the goal of permanent employment.

#### H.O.P.E. Team

Under the leadership of Sheriff Mike Reese, the Multnomah County Sheriff's Office created the Homeless Outreach and Programs Engagement (HOPE) Team two years

ago. Team members work to build networks with service providers and create relationships with vulnerable populations in the field, connecting them with needed services. This team has been funded with one-time-only dollars in previous budgets. This executive budget provides the HOPE team with ongoing County General Fund revenue to ensure this critical work has consistent funding.

#### Alternatives to Incarceration

This budget reflects my ongoing commitment to smart alternatives and diversion opportunities that promote public safety in ways that truly change behavior. The Law Enforcement Assisted Diversion (LEAD) program will continue to provide law enforcement with an opportunity to divert low-level drug offenders away from jail and toward opportunities for treatment and housing. I've also maintained funding for the Multnomah County Sheriff's Office Close Street Supervision program. Developing a robust continuum of jail alternatives requires investments in community supervision programs, and Close Street provides effective monitoring and oversight of people awaiting trial. Finally, I've restored funding for the Turn Self In Program, which provides a formal weekend sentencing alternative for judges to impose on offenders. This allows them to maintain their employment or other family and life obligations within the community.

#### **Prevention and Pathways to Stability**

Social and environmental factors like poverty, discrimination, a lack of housing and healthcare, food insecurity and isolation can cause lifelong issues that come at a great cost to individuals and to the safety net. This budget also focuses on preventing and taking early action on these challenges to help people from ever reaching the point of crisis. Our upstream efforts include connecting children, families and clients to trusted case managers and health providers. We must also offer options for people with a behavioral health issue to better connect with peers, so they can reach out and find support from people who know what they are going through.

#### Office of Consumer Engagement

A key part of designing and delivering successful behavioral health services is ensuring peer voice is present. That's why we created the Office of Consumer Engagement three years ago in the Mental Health and Addiction Services Division, which is the only county-level office of its kind in Oregon. The Office works with the division, department and community to lead, support, and advise on peer efforts across our organization. They also strive to increase awareness and engagement of consumers at the policy level and in our community.

The executive budget includes funding for a full-time manager of the office. This leadership will not only manage the existing staff, but also support expansion, coordination and quality of peer services in Multnomah County.

#### Reynolds Student Health Center

Funding student health centers is a smart investment — keeping kids healthy, in school and ready to learn. Reynolds School District educates more than 11,000 students — two-thirds of them from low-income families — yet lacks a student health center. So I'm pleased that, after a two-year planning process, the Health Department's Student Health Center program will be expanding to Reynolds High School next year.

#### Vaccine Outreach Program

As we saw during the recent Clark County measles outbreak, vaccine hesitancy remains a serious issue that lowers immunization rates in our community and increases the spread of preventable communicable diseases. In collaboration with HealthShare of Oregon, we are looking closely at vaccination data in Multnomah County to understand where further education and outreach efforts are needed most in our community. This \$80,000 one-time investment will deepen our prevention work and, in partnership with community leaders, will develop culturally-specific resources to expand culturally-responsive communication and outreach strategy.

#### Nurse Family Partnership

Supporting the health and well-being of mothers and their children is central to Multnomah County's dedication to helping families to break the cycle of poverty. Nurse Family Partnership is an evidence-based, community health program that partners low-income, first-time mothers, with a home-visiting Community Health Nurse. The executive budget funds this program at \$1 million, eliminating vacant positions but maintaining the current staffing and client capacity. In the coming years, we will continue to work with partners in the County and across the community to ensure that we focus our limited dollars on the children and families who are most in need.

#### Community Legal Clinic

This specialized area of service allows participants to consult and connect with legal experts so they can legally remove the fines and misdemeanors on their record that prevent them from getting housing, education, and other opportunities. By expanding this program with an additional \$100,000, this service will reach more people, supporting community members to remain in their existing homes, apply for new housing, or obtain employment.

#### **Operations and Systems Improvement**

This budget funds a number of efforts that will continue to modernize and improve operations and infrastructure to provide services as well as support and strengthen nonprofit partnerships.

#### **Quality Improvement Pilot**

This one-time investment will allow us to work with a group of nonprofit partners to assess and assist contractors in establishing best practices and policies that ensure safety, quality and efficiency. This work will also help determine what departmental capacity and approaches can best support social service contractors in meeting these goals.

#### Electronic Medical Records

Our juvenile justice health system records are still maintained on paper, an archaic and inefficient way of tracking medical documents. This budget invests in electronic medical records for the Juvenile Detention Program at the Juvenile Justice Center. Implementing electronic medical records will increase chart accuracy and support continuity of care for patients who leave the justice system.

#### Multco Align

Multco Align has modernized our systems - from payroll to purchasing. It's strengthening our human resources and finance systems. This budget continues ongoing and one-time funding to complete the project team's work and ensure we have the support needed to fully implement and use this new cloud-based system.

#### Conclusion

The development of this budget has involved difficult choices. And it has been important to me to hear from community voices throughout its development.

I want to thank the Community Budget Advisory Committee for its work overseeing this process.

I also want to thank Commissioners Sharon Meieran, Susheela Jayapal, Jessica Vega Pederson and Lori Stegmann for their leadership, partnership and steadfast commitment to the values of justice and fairness. I'm grateful to the hard work of my policy team led compassionately and tirelessly by Chief of Staff Kimberly Melton.

And as much as this document relies upon the Board to make it a reality, it wouldn't exist at all without the work of Budget Director Mike Jaspin and his staff. They have put in untold hours counting and recounting, balancing and rebalancing. This budget is a product of their diligence and commitment to excellence.

Finally, I want to acknowledge the thousands of employees at Multnomah County. For some of you, the financial impact of this budget will be very direct. While departments have tried to direct cuts toward vacant positions, that was not always possible.

I want to thank each of our employees for their dedicated service, their commitment to improving our community, and their daily contributions. They make people's lives better and I prepared this budget with gratitude and respect, to support their work.

Sincerely,

Deborah Kafoury

Sborn Kozmy

## **Table of Contents**

| Reader's Guide                                | 3  |
|---|----|
| How We BudgetLocal Budget Law                 | 4  |
| Local Budget Law                              | 4  |
| Governmental Funds                            | 6  |
| Proprietary Funds                             | 6  |
| Fiduciary Funds                               | 6  |
| Measuring Performance                         | 7  |
| Four Phases of the Budget Process             | 7  |
| Phase I - Requested Budget                    |    |
| Phase II - Proposed Budget                    |    |
| Phase III - Approved Budget                   | 8  |
| Phase IV - Adopted Budget                     | 8  |
| Public Testimony and Hearings                 | 9  |
| Budget Calendar                               | 10 |
| Modifying the Budget and Supplemental Budgets |    |
| Where to Find Other Information               |    |

## **How** Multnomah **County** Budgets

fy2020 **proposed** budget

(this page intentionally left blank)

## Reader's Guide

The budget document for Multnomah County consists of two separate volumes that have the following structure:

**Policy Document and Legal Detail - Volume 1** contains the following sections:

- Chair's Message The County Chair's budget message to the community.
- How Multnomah County Budgets A description of the budget process with information on opportunities for public input and other resources.
- Budget Director's Message An introduction and general overview to the budget and discussion of key issues that affect budget decisions.
- Summaries A set of summaries of resources and requirements, property tax information, cash transfers and debt management.
- Department Budget by Fund (Legal Detail) A listing of expenditure and position detail, grouped department and then by fund within each department.
- Financial Summary (All Funds) A listing of expenditure and revenue detail, grouped by fund and then by department within each fund.
- Capital Budget A summary of program offers that fall under the County's plan to determine long term financing for fixed assets.
- Financial and Budget Policies A summary of the Board approved policies that dictate how the County approaches financial decisions.

**Program Information by Department Volume 2** contains a section for each department. The budget is structured around the County's nine distinct operating departments, as well as, a "Nondepartmental" department grouping.

Each section contains a summary narrative portion followed by detail pages for each of the department's program offers. Programs identified as one-time-only have been designated to end by the last day of the fiscal year under consideration unless otherwise noted. The narrative portions include department and division overviews as well as three lists: (1) budget trends (2) budget by division and (3) a list of the departments programs.

## How We Budget

## Local Budget Law

Fund
Structure
and Basis of
Budgeting
and
Accounting

Multnomah County's Board of Commissioners adopts an annual budget to plan for the effective delivery of services to its citizens and to responsibly manage the public resources that support these services. Budgeting in Oregon is a collaboration between the community members who receive the services and the elected or appointed officials who are responsible for the provision of those services. Community involvement in the budget process ensures that desired services are adequately funded, while County officials ensure that the budget balances competing needs, is fiscally sustainable, and meets legal requirements.

Multnomah County's budget is developed within constraints imposed by Oregon's Local Budget Law, Chapter 294 of the Oregon Revised Statutes. The law has four major objectives:

- 1. To provide standard procedures for preparing, presenting, and administering local budgets;
- 2. To ensure involvement in the preparation of the budget;
- 3. To provide for a method of estimating revenues, expenditures, and proposed taxes; and
- 4. To offer a way of outlining the programs and services provided by local governments and the fiscal policy used to carry them out.

Local Budget Law requires that appropriations be established by department for each fund. Expenditures may not legally exceed appropriations at the fund level for each department. Local Budget Law also establishes the Tax Supervising and Conservation Commission (TSCC) to review the budgets of jurisdictions within Multnomah County (including the County) for compliance with the law.

Funds are legally established accounting entities with a self-balancing set of accounts that are established to track specific revenues or services. Multnomah County has 37 funds. These funds include General Fund, Special Revenue Funds, Debt Service Funds, Capital Projects Funds, Internal Services Funds, and one Enterprise Fund:

#### **Modified Accrual Basis of Budgeting**

The budget is prepared on a modified accrual basis, the same accounting basis as that of the General Fund, Special Revenue Funds, and Debt Service and Capital Project Funds (the Internal Services and Enterprise Funds are accounted for using accrual accounting). The basis defines the timing of when revenues and expenditure transactions are recognized for recording purposes. The budget estimates revenues based on whether they are measurable and available within the current period and expenditures on when they will likely occur. Governmental accounting focuses on disclosing how public money is spent during a discrete period.

One exception is the acknowledgement of revenues. Property Tax and Business Income Tax (BIT) revenues are acknowledged in the budget for 60 days after close of the fiscal year. All annual appropriations lapse at fiscal year end. Items not fully expended must be re-budgeted in the following fiscal year.

#### **Accrual and Modified Accrual Basis of Accounting**

Governmental accounting, governed by state statute and Generally Accepted Accounting Principles (GAAP), differs substantially from private sector accounting. Private sector financial reports measure economic profits, whereas governmental accounting focuses on how public money is spent.

The government-wide financial statements are reported using the *economic resources measurement focus* and the *accrual basis of accounting*, as are the proprietary fund and fiduciary fund financial statements. Revenues are recorded when earned and expenses are recorded when a liability is incurred, regardless of the timing of related cash flows. Property taxes are recognized as revenues in the year for which they are levied. Grants and similar items are recognized as revenue as soon as all the provider requirements are met.

Governmental fund financial statements are reported using the current financial resources measurement focus and the modified accrual basis of accounting. Revenues are recognized as soon as they are both measurable and available. Revenues are considered to be available when they are collectible within the current period or soon enough thereafter to pay liabilities of the current period. The government considers revenues to be available if they are collected within 60 days of the end of the current fiscal period. Expenditures generally are recorded when a liability is incurred, as under accrual accounting. However, debt service expenditures, as well as expenditures related to compensated absences and claims and judgments, are recorded only when payment is due.

| Type of Fund           | Type of Resources or<br>Expenditures        | Example                                | Basis of<br>Budgeting | Basis of Accounting |
|------------------------|---|--|-----------------------|---------------------|
| General Fund           | Discretionary                               | General Fund                           | Modified Accrual      | Modified Accrual    |
| Special Revenue Fund   | Restricted to a specific purpose            | Road Fund                              | Modified Accrual      | Modified Accrual    |
| Debt Service Fund      | Pay debt service                            | General Obligation<br>Bond Fund        | Modified Accrual      | Modified Accrual    |
| Capital Projects Fund  | Capital Improvements and Asset Preservation | Capital Improvement<br>Fund            | Modified Accrual      | Modified Accrual    |
| Internal Services Fund | Internal business functions                 | Fleet Services                         | Modified Accrual      | Full Accrual        |
| Enterprise Fund        | External business functions                 | Behavioral Health<br>Managed Care Fund | Modified Accrual      | Full Accrual        |

## Fund Accounting Structure

Governmental Funds

Proprietary Funds

Fiduciary Funds

According to local budget law and the Governmental Accounting Standards Boards (GASB), the County is required to establish and maintain various funds. Each year the Chief Financial Officer is responsible for preparing and presenting a resolution to the Board defining the various County funds. The County will adhere to Generally Accepted Accounting Principles and GASB when creating a fund and determining if it is to be a dedicated fund. The following types of funds should be used by state/local governments:

- **General Fund** to account for all financial resources not accounted for and reported in another fund.
- Special Revenue Funds Restricted or committed specific revenue sources
  will comprise a substantial portion of the fund's resources, but the special
  revenue fund may also include other restricted, committed and assigned
  resources. The County will establish a Special Revenue Fund when 30% or
  more of the resources in the fund are restricted.
- Capital Projects Funds to account for and report financial resources that
  are restricted, committed or assigned to expenditures for capital outlays,
  including the acquisition or construction of capital facilities and other
  capital assets. Capital projects funds exclude those types of capital-related
  outflows financed by proprietary funds or for assets that will be held in
  trust for individuals, private organizations or other governments.
- Debt Service Funds to account for and report financial resources that are restricted, committed or assigned to expenditure for principal and interest. Debt service funds should be used to report resources if legally mandated. Financial resources that are being accumulated for principal and interest maturing in future years also will be reported in debt service funds.
- Enterprise Funds to account for operations (a) that are financed and operated in a manner similar to private businesses, where the intent of the governing body is that the costs of providing goods or services to the public on a continuing basis be financed or recovered through user charges; or (b) where the governing body has decided that periodic determination of revenue earned, expenses incurred, and/or net income is appropriate for capital maintenance, public policy, management control, or accountability.
- Internal Service Funds to account for the financing of goods or services provided by one department or agency to other sections of the governmental unit, or to other governmental units, on a costreimbursement basis.
- Trust and Agency Funds to account for assets held in a trustee capacity
  or as an agent for individuals, private organizations, governmental
  units, and/or other funds. These include: (a) Expendable Trust Funds;
  (b) Nonexpendable Trust Funds; (c) Pension Trust Funds; and (d) Agency
  Funds.

## Measuring Performance

## Four Phases of the Budget Process

Phase I -Requested Budget

Phase II -Proposed Budget Performance measurement is an integral part of the budgeting process in Multnomah County. Performance measurement is a management tool to improve operations and services and communicate program results to the community. Performance measures are integrated into each program offer and the department narratives to ensure accountability and to establish a link between resources and results. A more detailed discussion of performance measurement can be found in the Introduction section of Volume 2.

Multnomah County uses an incremental budgeting process in which departments are given expenditures targets that they cannot exceed. The budget process consists of four distinct phases:

Phase I - The departments provide their submitted budgets

Phase II - The Chair develops the Proposed Budget

Phase III - The Board approves the Proposed Budget

Phase IV - The Board adopts the final budget

#### Phase I - Departments Submit their Requested Budgets

Multnomah County's budget process begins in early fall with a review by the Budget Director and department directors of the most recent budget development cycle. Survey comments are collected from department budget staff and feedback is incorporated into the process where appropriate. In midto-late fall the Budget Office presents the General Fund Five-Year Forecast to the Board of Commissioners informing them of the fiscal health of the County for the foreseeable future. The forecast is typically updated in February, when the budget process is further along.

In conjunction with the County Chair's Office, the Budget Office issues guidelines to set broad limits and direction for the County's budget cycle. Based on the General Fund forecast, departments are directed to constrain, maintain or expand their operating costs by a targeted amount. From January through February, department heads, the Chair's Office, and the Budget Office meet to discuss proposed budget changes in order to provide policy direction to the departments prior to submitting their budget requests.

#### Phase II - The Chair Prepares the Proposed Budget

Beginning in February and ending in March, meetings occur between the Chair, the Chief Operating Officer, Budget Office staff, elected officials and department directors to review and discuss the department's submitted budgets. The sessions are designed to provide two-way communication concerning budget needs and assessments, and also to provide information that would assist the Chair in developing a responsible and balanced budget. During this time, the Chair's Office focuses on short and long term goals and objectives to provide the basis of the budget plan for the fiscal year.

## Phase III -Approved Budget



## Phase IV - Adopted Budget

#### Phase III - The Board Approves the Budget and TSCC Reviews

The Chair's Proposed Budget is submitted to the Board of Commissioners for discussion. The Proposed Budget must be approved by the Board no later than May 15th and submitted to the Tax Supervising and Conservation Commission (TSCC), a five-member citizen board appointed by the Governor that helps determine whether the County's budget complies with Local Budget Law. The TSCC holds a public hearing and returns the budget to the County, no later than June 28th. Accompanying the budget is a letter of certification with instructions for corrections, recommendations, and objections. The Board is required to respond to these recommendations and objections. Approval and forwarding the budget meets the legal requirements of Oregon Budget Law and allows the Board to begin public deliberation of the budget.

After the budget has been submitted to the TSCC, no fund may be increased by more than 10% in total revenue, and no property tax greater than the amounts included in the Proposed Budget may be levied. Voting to forward the budget without extensive public review and comment might produce adverse comment, if it were not clearly understood that the process meets a technical requirement of the law, or if the Board were not to hold extensive public review before adopting the budget.

#### Phase IV – The Board Adopts the Budget

The adoption process begins after the budget is approved. Five weeks of work sessions and public hearings are scheduled prior to adopting the budget in May. During the work sessions, the Board may propose amendments to the Approved Budget. The amendments get voted on as part of the budget adoption.

An important part of this final phase is community input -- the Community Involvement Committee (CIC), the departments' Citizen Budget Advisory Committees (CBAC's), and public hearings held during the evening all provide an opportunity for direct feedback from the community and facilitate a participatory budget process. In May, the Board adopts the budget, makes appropriations, and declares tax levies in a public meeting.

## Public Testimony and Hearings

Community input is an important part of Multnomah County budget development. Community input comes from the Citizen Involvement Committee, the departments' Citizen Budget Advisory Committees, and public hearings and forums that together provide an opportunity for direct feedback from the community and facilitate a participatory budget process.

Community members have several opportunities to testify on the budget in person and written testimony can be hand delivered, mailed, faxed or submitted via e-mail.

#### **Annual Budget Hearings**

The Board, sitting as the Budget Committee, will hold public hearings after the approval of the Chair's budget and before the final budget adoption. Hearings are scheduled from 6:00 p.m. - 8:00 p.m. in the following locations:

- April 29, 2019 Immigrant and Refugee Community Organization (IRCO) Gymnasium, 10301 NE Glisan, Portland, Oregon (hosted by the Communities of Color)
- May 8, 2019 Multnomah Building, Board Room 100, 501 SE Hawthorne Blvd., Portland, Oregon
- May 14, 2019 East County Building, Sharron Kelley Room, 600 NE 8th St., Gresham, Oregon
- May 22, 2019 Roosevelt High School, 6941 N Central St., Portland, Oregon

#### The Tax Supervising and Conservation Commission Hearing

On May 22, 2019 at 9:30 a.m. TSCC will convene a public hearing on the budget at the Multnomah Building (501 SE Hawthorne Blvd.)

#### The Budget Hearing

Testimony will also be taken at the Board session for final adoption of the budget on May 30, 2019.

## Budget Calendar

The budget calendar can be found on the County's website at: http://multco.us/budget/calendar.

Major budget milestone dates include:

| • | Nov. 2018-Mar. 2019 | Chair's Office meetings with departments to discuss strategic directions |
|---|---------------------|--|
| • | November 30, 2019   | Release of budget instructions to departments                            |
| • | Feb. 15, 2019       | Due date for department's submitted budgets                              |
| • | April 25, 2019      | Chair Executive Budget proposal  |
| • | April-May 2019      | Budget work sessions and hearings  |
| • | May 22, 2019        | TSCC public hearing  |
| • | May 30, 2019        | Board budget adoption  |

Modifying the Budget and Supplemental Budgets

The adopted budget is the County's financial and operational plan for the fiscal year. However, during the year, events occur which require the plan to be modified. State law gives the Board of County Commissioners wide latitude to change the budget during the year. County departments request changes, and then the Board must review them, before passing any resolution to approve them. The appropriation of new, unanticipated revenue requires that the Board adopt a supplemental budget through a resolution.

During the year, the Board has the authority to:

- alter appropriations to reflect changed priorities during the year;
- incorporate new grant revenue into the expenditure plan;
- change approved staffing levels; and
- transfer appropriations from contingency accounts.

## Where to Find Other Information

#### **Comprehensive Annual Financial Report (CAFR)**

https://web.multco.us/finance/financial-reports

The CAFR reports actual revenues and expenditures for the last completed fiscal year, discusses financial policies, and provides demographic and economic information about the region. The CAFR, required by state statute, is prepared in accordance with Generally Accepted Accounting Principles (GAAP). It reconciles differences between the budgetary basis – as presented in the annual Adopted Budget – and the modified accrual method used for the CAFR.

#### **Tax Supervising and Conservation Commission Annual Report**

www.tsccmultco.com

This report discusses the property tax system and taxing levels and summarizes budgeted and actual revenues and expenditures for all governments in Multnomah County.

#### **County Auditor's Financial Condition Report**

https://web.multco.us/auditor

This report discusses the performance of the County and the region according to guidelines recommended by the International City Managers' Association.

#### **Community Budget Advisory Committees (CBACs)**

https://web.multco.us/oci/community-budget-advisory-committees-cbacs

CBACs are appointed by the Community Involvement Committee and partner with Commissioners, departments, and the public during the budget cycle. CBACs monitor department budgets and operations and identify issues for the Commissioners' consideration. All County departments have a CBAC and each committee presents reports during the Budget work sessions.

#### **Budget Website**

www.multco.us/budget

The County's Central Budget Office home page contains budget information by year, the budget calendar, current and upcoming year budget documents, economic forecasts and revenue information and other tools, forms, and resources.

## **Table of Contents**

| Introduction  | 3  |
|---|----|
| Planning for FY 2020  | 6  |
| Economic Climate  |    |
| Forecasting the General Fund  | 7  |
| Local Revenues  |    |
| Cost Drivers  | 8  |
| Policy Direction from the Chair & Board and Balancing the General FundFund                      | 10 |
| Overview of Additions, Reductions, & Reallocations  | 12 |
| Human Services Additions  |    |
| Human Services Reductions   | 13 |
| Human Services Reallocations  | 14 |
| Health Department Additions   | 15 |
| Health Department Fund Shifts from the General Fund to Other Funds                              | 15 |
| Health Deparment Accepted Reductions & Reductions for Reallocation Within the Health Department |    |
| Health Department Additions from Reallocations and Funding ShiftsShifts                         | 17 |
| Public Safety Additions   | 18 |
| Public Safety Reductions  | 18 |
| General Government Additions  | 20 |
| General Government Reductions   | 21 |
| General Government Reallocations  | 22 |
| Budget Overview - All Funds   | 23 |
| Fund Comparison: Year over Year   | 24 |
| Department Expenditures All Funds   | 25 |
| Department Revenues All Funds   | 26 |
| The General Fund  | 27 |
| General Fund Expenditures and Reserves  |    |
| General Fund Revenues   |    |
| Use of One-Time-Only (OTO) Funds  |    |
| One-Time-Only Resources Spent on One-Time-Only Programs   | 29 |
| General Fund Reserves   | 31 |
| Policy Issues and Opportunities   | 31 |
| Organization-wide Issues  |    |
| Personnel Costs   |    |
| Investing in Infrastructure   |    |
| Investing in Information Technology   |    |
| Future Budget Pressure  |    |
| Multnomah County Organization Chart   |    |
| Annreciation  | 41 |

| <b>Budget</b> Director's <b>Messag</b> | е |
|--|---|
|--|---|

(this page intentionally left blank)

## Introduction

Multnomah County's \$2.0 billion FY 2020 Proposed budget reflects a disciplined approach to addressing the County's structural deficit while providing for the community's needs today and investing in the future. It addresses difficult, but necessary choices head-on. And in doing so, it provides for financial resiliency and flexibility for the County to address its budget challenges.

More importantly, the budget reflects the County's commitment to provide services ranging from elections and health care to animal services and road maintenance. It provides for civic infrastructure such as bridges, courthouses, and medical facilities. Beyond the numbers, it reflects Multnomah County's core goal to provide our residents and employees with a sense of belonging, safety, and trust.

The FY 2020 budget addresses our community's and employee needs today. Several examples include:

- Continuing to fund the Joint Office of Homeless Services, providing shelter capacity for 1,700 people and rent assistance for another 10,900, as well as providing ongoing funding of \$265,000 for the Sheriff's HOPE Team.
- Maintaining the County's current 1,192 jail beds.
- Adding 4.00 FTE for Adult Protective Services in the Mental Health & Addictions Services Division of the Health Department, as well as a leadership position for a person with lived experience in the Office of Consumer Engagement (OCE) program.
- Providing primary health care for 40,600 people and dental care for 27,000 people.
- Providing \$250,000 of funding to the District Attorney's Office for costs related to Gresham Police Department body-worn cameras.
- Providing additional funds to address vaccine hesitancy.
- Adding \$1.5 million for medical care associated with jails.
- Establishing Continuous Quality Improvement Pilot for County Contractors.
- Maintaining current SUN Schools.
- Ensuring every department has an Equity and Inclusion manager.
- Establishing a Complaints Investigation Unit (\$1.3 million and 6.00 FTE).
- Providing funding for the Environmental Review phase and Environmental Impact Statement (EIS) of the Earthquake Ready Burnside Bridge Project.
- Maintaining prior year's investments in Elections for improved voter access, including ballot tracking, translation of materials into more languages, and the Voting Express Center in Gresham.

## **Budget** Director's Message

### fy2020 proposed budget

The budget devotes an additional \$21.6 million of one-time-only General Fund resources to capital infrastructure. Adding the \$13.3 million from the sale of the old courthouse that is to be used for construction of the new courthouse brings the total to \$34.9 million. This not only addresses the County's capital needs, but it also reduces future borrowing needs. These include:

- \$13.3 million for the new Downtown Central Courthouse, in addition to the \$80.0 million provided in the prior four years.
- \$6.0 million set aside for the Southeast Health Clinic.
- \$11.0 million for the Mental Health Resource Center downtown.
- \$2.0 million for corporate broadband.
- \$1.0 million for electronic medical records for Corrections Health in Juvenile Detention.
- \$814,000 for Department of Community Justice radio replacement.
- \$500,000 for ADA projects (Video Lottery).

The Proposed budget addresses the County's structural deficit and recognizes that the strong Portland economy is not recession-proof. Even without a recession, the County's revenue growth is slowing while labor costs are growing at a faster rate. Oregon's constitutional limits on property tax growth, paired with higher wage growth due to the strong labor market, increased local inflation, and increasing PERS costs, mean the County will need to continue making reductions or raise revenue in the coming years. The proposed budget provides for financial resiliency and flexibility by:

- Closing the General Fund's \$3.6 million FY 2020 deficit per the March forecast.
- Spreading \$3.2 million of one-time-only funds over five years to cover ongoing operating costs of \$630,000.
- Contributing a fourth, \$25 million installment to a PERS side account to address the County's unfunded liability and reduce future rates.
- Fully funding General Fund Reserves per the Board's policy.
- Funding our General Fund Contingency at last year's increased level of \$1.5 million.
- Funding a 10% Business Income Tax (BIT) reserve.
- Increasing the Inclement Weather contingency in the Facilities Fund.
- Spending one-time-only resources on one-time-only expenditures.
- Using one-time-only funds to address capital needs to reduce future borrowing requirements.

A strong economy and sound management cannot fully compensate for our long-term structural deficit caused by Oregon's constitutionally enshrined property tax system and PERS costs.

In November 2017, both S&P and Moody's awarded Multnomah County the highest possible rating (AAA and Aaa, respectively) for long-term debt associated with the new County Courthouse.

The S&P rating reflects an upgrade from AA+ to AAA on the County's full faith and credit obligations. S&P noted the County's "strong management, with good financial policies and practices" and the County's strong budgetary performance and flexibility.

The FY 2020 budget also includes a number of General Fund reductions and reallocations. Several of significant note are:

- Reducing \$303,682 of ongoing funding for the reception portion of the Runaway Youth program. One-time-only funding is provided while the reception center program is redesigned.
- Eliminating eight, underutilized Department of Community Justice juvenile detention beds, saving \$524,578.
- Eliminating the Department of Community Justice forensics lab, saving \$308,174.
- Reducing Nurse Family Partnerships to current capacity levels, saving \$342,897.
- Shifting General Fund expenditures to Other Funds in the Health Department, saving \$1.5 million.
- Reducing staffing in the Sheriff's Facility Security program, saving \$212,572 (2.00 FTE) and civil process program, saving \$342,339 (3.00 FTE).
- Reducing a land use planning code compliance position, saving \$114,979.

Besides the General Fund reductions, a number of programs were impacted by State funding and operational decisions, or by financial considerations independent of the County General Fund. These include:

- The State of Oregon no longer funding the District Attorney's Office for the Termination of Parental Rights and juvenile dependency cases and instead having the State Department of Justice provide counsel.
- Due to growing personnel costs and flat to declining revenues, the Health Department's Integrated Clinical Services will reduce clinical staffing by roughly 35.00 FTE.
- State funding levels for the Department of Human Services' Intellectual and Developmental Disabilities Division have not increased. Combined with caseloads, this results in being underfunded by roughly 12.00 FTE or \$1.5 million.

While the focus of budget discussions tends to naturally fall on the "adds and cuts," the vast majority of the County's programs are unchanged from FY 2019, with more than 5,000 County employees continuing to provide services ranging from law enforcement and health care to bridge maintenance and elections in FY 2020.

The following pages of the FY 2020 budget contain much more information on the County's financial picture and operational and investment plans for FY 2020.

The County's budget information for FY 2020, as well as past years, can be found at: www.multco.us/budget.

## Planning for FY 2020

#### Economic Climate

The Portland metropolitan economy continues to grow, but the rate has started slowing relative to the post- Great Recession expansion. As of February 2019, the 3.9% unemployment rate in Multnomah County remains at a historically low level, but is higher than last year. At the state level, Oregon's unemployment rate of 4.4% in February was higher than the national rate of 3.8%.

At the national level, Gross Domestic Product (GDP) – the output of goods and services produced in the U.S. – increased at an annual rate of 2.6% in the final quarter of 2018, and 3.4% and 4.2% in the preceding two quarters. According to the Federal Reserve, the 2019 annual growth rate is expected to be near 2%.

Locally, the residential real estate market slowed considerably, matching activity across large, Western cities. As measured by the S&P Case- Shiller Home Price Index for the Portland metropolitan area, home prices increased 3.9% during 2018. Similarly, multi-family housing rents have declined slightly after years of increases.

The Federal Reserve raised rates in 2018, but has signaled that going forward, it will halt rate increases until the economy shows more consistent strength.

The slowdown in housing price increases, combined with widespread wage growth caused by the low unemployment rate, have improved affordability issues. But many neighborhoods in the County continue to struggle with affordability issues. Going forward, a large number of new studio and one-bedroom units are close to entering the market, but permit applications for new housing projects have slowed significantly which could limit supply, and cause price increases, if strong population growth continues. During calendar year 2018, real market values of multifamily housing grew by only 3.4%, following 33.7% the year before.

Unemployment rates at the local, state, and national levels are still well below the double digits seen in 2009 and 2010. As of February 2019, the U.S. unemployment rate stood at 3.8% vs. 4.1% a year earlier. For Oregon, the February 2019 rate was 4.4% vs. 4.1% a year earlier. In Multnomah County, the similar figures are 3.9% vs. 3.5% a year earlier. With nonfarm employment in Multnomah County at 518,700, employment levels are roughly 6,500 or 1.3% higher than the previous year. While employment growth has slowed considerably, the persistently low unemployment rate and tight labor market have caused real wages to grow at all income levels and across demographic groups.

The Oregon Office of Economic Analysis forecasts employment growth of 2.1% and 1.7% in 2019 and 2020, respectively, and personal income growth of 5.4% in 2019 and 5.3% in 2020.

## Forecasting the General Fund

Multnomah County uses ongoing financial forecasting and monitoring to estimate revenues and expenditures in the General Fund, the County's largest source of discretionary revenues. Forecasts are made for a five-year time horizon and updated on a quarterly basis. The forecast helps form the basis on which Multnomah County builds its annual budget.

The Budget Office's March 2019 Five-Year Forecast projected ongoing expenditures exceeding ongoing revenues by \$3.6 million for FY 2020. As the table below shows, the gap grows to a \$15.3 million deficit in FY 2021. In year five of the forecast, the deficit grows to \$34.1 million or 5.5% of expenditures.

| Forecasted Ongoing General Fund Expenditures, Revenues, and Operating Balance (In Millions) |  |              |              |              |              |  |
|---|--|--------------|--------------|--------------|--------------|--|
|   | FY 2020 FY 2021 FY 2022 FY 2023 FY 202 |              |              |              |              |  |
| Revenues  | \$528.4                                | \$540.9      | 554.5        | 572.4        | 591.3        |  |
| Expenditures  | <u>532.1</u>                           | <u>556.2</u> | <u>581.4</u> | <u>603.3</u> | <u>625.4</u> |  |
| (Deficit)   | (3.6)                                  | (15.3)       | (28.9)       | (30.9)       | (34.1)       |  |
| Change in Deficit<br>from Prior Year  |  | (11.7)       | (11.5)       | (4.0)        | (3.2)        |  |
| Deficit is this % of<br>Expenditures  | -0.67%                                 | -2.27%       | -4.62%       | -5.13%       | -5.46%       |  |

Note: Revenues/Expenditures include video lottery, but exclude reserves, FQHC wraparound and prospective health payments

There are fewer open contracts than there were at the same point last year. The Juvenile Custody Services Specialists (JCSS) (56.00 FTE) and Dentists (24.17 FTE) labor unions are currently in contract negotiations. Any increase in personnel costs associated with these negotiations above the status quo is not currently included in the forecast.

Based on this forecast and assuming a five-year planning horizon, the County cannot support any additional ongoing spending without reallocating from existing programs, increasing revenues, or increasing operational or programmatic efficiencies.

More information regarding the forecast can be found at www.multco.us/budget.

## **Budget** Director's Message

### fy2020 proposed budget

#### Local Revenues

Property taxes are the single largest discretionary source of revenue in the General Fund, accounting for 59% of ongoing revenues. General Fund growth, therefore, is particularly sensitive to taxable value growth and compression. The FY 2020 budget assumes the following rates of growth (as measured from the FY 2019 Adopted budget) for each revenue source:

- Property Tax An increase of 2.8%
- Business Income Tax An increase of 6.5%
- Motor Vehicle Rental Tax An increase of 2.0%
- Recording Fees/CAFFA Grant A decrease of 8.7%
- US Marshal jail bed rental An increase of 20.0%

The US Marshal jail bed rental increase is driven by a higher number of beds used (93 per day rather than 85) and a higher rate of \$140 per bed, per day.

As measured from the FY 2019 Adopted budget, ongoing General Fund resources for FY 2020 are projected to increase by nearly 3.6%. However, as measured from currently forecasted FY 2019 revenues, General Fund resources will increase by a more modest 2.5%.

The County's General Fund expenditures are forecast to grow at roughly 3.6% to 4.5% annually through FY 2024, a rate of growth that takes into account inflation, employee compensation, and long-term fixed costs. For FY 2020, the cost of providing current service levels is expected to grow at 5.6%. This relatively strong rate vs. prior years is driven by personnel costs, which are forecast to grow at 6.5%. Specifically, the personnel cost increase is driven by:

- Cost of Living Adjustment: 4.0% (of base pay)
- Step/Merit Increases/Contract Adjustments: 1.9% (of base pay)
- Medical/Dental: 2.0%
- PERS: 2.22% (of base pay)

For the second year in a row, inflation is high following a prolonged period of low inflation after the Great Recession. The increase has been driven in part by the strong rise in both housing prices and rents in the Portland area and West Coast in general, as well as increasing energy costs. Starting in November 2018, year-over-year changes in the West Size-A CPI-W (the index used to calculate County COLAs) have moderated or declined, and the forecast assumes that inflation will return to more normal levels.

The strong job market is also pushing base wage growth above inflation levels. Combined, these two factors are driving significant wage growth.

#### Cost Drivers

The County's pension costs via the Public Employees Retirement System (PERS) are also expected to rise significantly over the foreseeable future. This is due to a number of factors, which are discussed in more detail later, but are driven by five basic factors:

- 1. In April 2015, the Oregon Supreme Court in the Moro case invalidated the majority of the 2013 reforms passed by the Oregon Legislature.
- 2. The PERS Board has steadily reduced the assumed earnings rate from 8.0% to 7.2%.
- 3. The impact of using collared rates.
- 4. The PERS Board updating its mortality assumptions.
- 5. The PERS system earning inconsistent returns in recent years.

The impact of these decisions and events has increased the County's unfunded liability (UAL) from \$89.2 million as of December 2013 to \$553 million as of the December 31, 2017 valuation.

The County's PERS rates are set biennially and FY 2020 is the beginning of a new biennium. By the beginning of the FY 2022 biennium, the County expects its PERS rates to increase by another 4.5% to 5%. In light of this, past rate increases, and volatility, the County has historically "smoothed" the internal rates it charges to departments to provide predictability, stability, and mitigate risk.

For FY 2020, the rates charged to departments are increased by 2.22% of base pay to address the significant future increases in the County's rates, our unfunded liability, and to smooth the increases. This internal rate increase, combined with the establishment of PERS side accounts, should address just less than half of the anticipated FY 2022 rate increase. In FY 2020, the County anticipates funding a fourth PERS side account, which would further offset future rate increases.

For FY 2020, internal service rates charged to departments for items such as information technology and facilities services are assumed to increase 5.07%. As the County's internal services are heavily labor dependent, the increase in personnel cost growth has put upward pressure on internal costs.

## **Budget** Director's Message

### fy2020 proposed budget

Policy Direction from the Chair & Balancing the General Fund

Based on the County's initial November forecast of a \$5.9 million General Fund deficit, the Chair directed all departments to submit General Fund budgets that reflected a 3% reduction from current service level budgets as a starting point for the FY 2020 budget. These reductions would generate approximately \$13.1 million of savings if all were accepted. Departments could also propose service expansions, restoration of reductions, backfill of grants, and new programs. Departments were also able to request one-time-only funds.

During 2018, and in consultation with Department Directors and Business Managers, the Chair also directed the Department of County Assets, which provides internal services, to prepare 2% reductions to variable internal service allocations (costs associated with debt service, contracts, and other commitments outside of DCA's control were excluded). This resulted in a net savings of approximately \$814,000 that was passed on to departments. About half of these savings were in the County General Fund.

The Chair's Proposed General Fund was balanced by:

- 1. Restoring or not accepting \$5.1 million of the proposed reductions, leaving \$8.0 million of proposed reductions.
- 2. Accepting \$3.6 million of the reductions to cover the FY 2020 deficit, resulting in \$4.4 million of reductions or resources to allocate.
- Converting \$3.2 million of OTO to ongoing over five years, generating \$600,000 of ongoing resources per year. This increases resources to allocate to \$5.0 million.
- 4. Recognizing \$1.1 million in higher revenue, such as a higher US Marshal bed rate, and savings based on Department's submitted budgets.
- 5. These actions resulted in \$6.1 million to allocate to various programs, such as the MCSO's HOPE Team, medical care in jails, the Complaints Investigations Unit, and to cover the expected cost of labor agreements.

Departments were also allowed to reallocate within existing resources to address critical needs and shift General Fund expenses to Other Funds as appropriate.

The Proposed budget allocates the \$35.1 million of discretionary one-time-only (OTO) General Fund as follows:

- Allocating \$21.6 million to major capital projects.
- Allocating the remaining \$13.5 million to a PERS side account, and a variety
  of costs, such as rent assistance, equity and inclusion initiatives, and various
  studies and ramp-down, or transition costs.

## Budget Director's Message

## fy2020 proposed budget

The Proposed budget includes \$4.0 million of Tax Title resources in the Joint Office of Homeless Services.

Per past practice, the Business Income Tax reserve is funded at 10% of BIT revenues for FY 2020. This is on top of the County's 10% General Fund revenue reserve. The FY 2020 budget conservatively assumes that departments will fully spend their FY 2019 General Fund appropriations.

The Chair's budget message provides additional information on her policy initiatives. The following sections of the Budget Director's Message provide more detail on the County's one-time-only resources and spending.

# Overview of Additions, Reductions and Reallocations

Human Services
Additions

The FY 2020 budget includes a number of General Fund additions, reductions, and reallocations. The following tables summarize these by broad service area. Investments in infrastructure have been included by the most relevant service area.

The tables include both ongoing and OTO funds and do not reflect cuts that were proposed by departments but restored in the Chair's Proposed budget. They do not include Tax Title funds restricted by Oregon law.

Several tables also show how allocated General Fund resources were reallocated to higher priorities.

| Prog. #    | Program Offer Name  | General Fund<br>Adds | FTE<br>Adds |  |  |  |
|------------|---|----------------------|-------------|--|--|--|
| Countyw    | Countywide  |                      |             |  |  |  |
|            | SE Health Clinic (Contingency)                                      | \$6,000,000          | 0.00        |  |  |  |
|            | Mental Health Resource Center (Contingency)                         | 10,950,000           | 0.00        |  |  |  |
| Joint Offi | ice of Homeless Services  |                      |             |  |  |  |
| 10050B     | Joint Office of Homeless Services - Data Staff Capacity             | 52,500               | 0.50        |  |  |  |
| 10052E     | Safety off the Streets - Expanded Adult Shelter Operations          | 250,000              | 0.00        |  |  |  |
| 10056C     | Employment Programs - Expanded Housing Assistance                   | 100,000              | 0.00        |  |  |  |
| County F   | luman Services  |                      |             |  |  |  |
| 25023B     | ADVSD LTSS Match  | 166,011              | 0.00        |  |  |  |
| 25038B     | ADVSD Advocacy & Community Area Plan<br>Development                 | 100,000              | 1.00        |  |  |  |
| 25139B     | YFS - Multnomah Stability Initiative - Community Legal<br>Clinic    | 100,000              | 0.00        |  |  |  |
| 25143      | YFS - Renter Relations (Ramp down with OTO)                         | 65,870               | 0.50        |  |  |  |
| 25162      | Family of Friends Mentoring Project                                 | 25,000               | 0.00        |  |  |  |
| 25153      | Universal Pre-School Study - Phase 2                                | 100,000              | 0.00        |  |  |  |
| 25051      | Building Awareness: Violence Against Indigenous Women               | 50,000               | 0.00        |  |  |  |
| County A   | assets  |                      |             |  |  |  |
| 78203B     | Facilities Dedicated Specialist for Shelter Transitions             | 135,000              | 0.00        |  |  |  |
| 78232      | Health Syringe Boxes  | 50,000               | 0.00        |  |  |  |
| 78322      | Electronic Medical Records Corrections Health<br>Juvenile Detention | 1,000,000            | 0.00        |  |  |  |
|            | Total   | \$19,144,381         | 2.00        |  |  |  |

## Human Services Reductions

The Human Services reductions are spread throughout the Department of County Human Services. The single largest reduction is the reception portion of the Runaway Youth Services Program. One-time-only funding is provided while the program is reviewed and redesigned.

| Prog. #    | Program Offer Name  | General Fund<br>Reductions | FTE<br>Reductions |
|------------|---|----------------------------|-------------------|
| Joint Offi | ce of Homeless Services   |                            |                   |
| 10056B     | Employment Programs - Youth Employment (Capacity absorbed by SummerWorks) | (\$165,180)                | 0.00              |
| 10059      | Adult Shelter and Housing Services Restoration                            | (154,770)                  | 0.00              |
| County H   | uman Services   |                            |                   |
| 25027      | ADVSD Administration  | (13,538)                   | 0.00              |
| 25118      | YFS Youth & Family Services Administration                                | (76,669)                   | 0.00              |
| 25026      | ADVSD Public Guardian/Conservator   | (52,000)                   | 0.00              |
| 25032      | ADVSD Outreach, Information & Referral                                    | (174,955)                  | 0.00              |
| Various    | Multiple ADVSD Program Offers   | (95,079)                   | 0.00              |
| 25145      | YFS SUN Community Schools   | (33,447)                   | 0.00              |
| 25010      | IDDSD Administration and Support  | (128,919)                  | (0.72)            |
| 25160      | YFS Data & Evaluation Services  | (112,836)                  | (1.00)            |
| 25145      | YFS SUN Community Schools   | (18,500)                   | 0.00              |
| 25133      | YFS Housing Stabilization for Vulnerable Populations                      | (11,987)                   | 0.00              |
| 25138      | YFS Runaway Youth Services (was ongoing, OTO for FY 2020)                 | (303,682)                  | 0.00              |
| 25133      | YFS Housing Stabilization for Vulnerable Populations                      | (114,706)                  | 0.00              |
| 25137      | YFS Promise Neighborhoods COLA  | (86,018)                   | 0.00              |
| 25032      | ADVSD Outreach, Information & Referral                                    | (59,182)                   | (0.50)            |
| 25143      | YFS - Renter Relations (was ongoing, ramp down program as OTO)            | (131,740)                  | (1.00)            |
| Various    | Department Administration   | (31,582)                   | 0.00              |
| Various    | Multiple YFS Program Offers   | (60,000)                   | (0.50)            |
|            | Total   | (\$1,824,790)              | (3.72)            |

### Human Services Reallocations

The Joint Office of Homeless Services reallocated \$300,000 from contracted services to direct staffing to support ongoing system-wide programming. The significant expansion of the system and growing complexity require additional staffing for the Office to efficiently provide positive outcomes. The additional staffing includes a program specialist in the Homeless Families area, a program technician in the System Support program, and a Program Supervisor Administration & Operations.

Half the reallocation is in the County General Fund, which is shown in the table below.

| Prog. #      | Program Offer Name                                       | General<br>Fund<br>Reallocated | FTE<br>Reallocated |
|--------------|--|--------------------------------|--------------------|
| Joint Office | e of Homeless Services                                   |                                |                    |
| Made th      | nis reduction  |                                |                    |
| 10053A       | Housing Placement & Retention - Adult & Women Households | (\$150,000)                    | 0.00               |
| To fund t    | these programs   |                                |                    |
|              | Housing Placement & Retention - Homeless Families        | 101,324                        | 0.55               |
|              | System Support   | 48,676                         | 0.55               |
|              | Total  | \$0.00                         | 1.00               |

## Budget Director's Message

## fy2020 proposed budget

Health Department Additions, Reductions, & Reallocations

**Additions** 

Fund Shifts from the General Fund to Other Funds The Health Department is one of the County's largest and most complex departments. Its FY 2020 budget reflects a substantial amount of reallocations within the General Fund and funding shifts from the General Fund to Other Funds. It also reflects significant reductions in Other Funds, such as reductions in the clinical system, that aren't captured in these summary tables.

| Prog. #   | Program Offer Name   | General<br>Fund Adds | FTE Adds |
|-----------|--|----------------------|----------|
| Health De | epartment  |                      |          |
| 40004C    | Ambulance Services (EMS) - Medical First Response                                      | \$95,000             | 0.00     |
| 40004B    | Ambulance Services (EMS) - Clinical Services Specialist (was ongoing, OTO for FY 2020) | 17,222               | 0.00     |
| 40010C    | Communicable Disease Services - Vaccine Hesitancy                                      | 80,000               | 0.00     |
| 40024B    | Student Health Centers Transition Planning   | 185,354              | 2.64     |
| 40050D    | Corrections Health MCDC Outsourced Medical   | 750,000              | 0.00     |
| 40051D    | Corrections Health MCIJ Outsourced Medical   | 750,000              | 0.00     |
| 40065B    | Office of Consumer Engagement (OCE)  | 105,839              | 1.00     |
|           | Total  | \$1,983,415          | 3.64     |

The table below shows instances where the Health Department was able to shift funding from the General Fund to Other Funds, avoiding reductions in services, and saving the General Fund roughly \$1.5 million.

| Prog. #  | Program Offer Name                                      | General Fund<br>Shifted | FTE<br>Shifted |
|----------|---|-------------------------|----------------|
| Health D | epartment   |                         |                |
| 40041    | Budget & Finance  | (\$125,924)             | (1.00)         |
| 40044    | Health Department Operations                            | (128,393)               | (1.00)         |
| 40069    | Behavioral Health Crisis Services                       | (104,687)               | 0.00           |
| 40072    | Mental Health Commitment Services                       | (21,528)                | 0.00           |
| 40074    | Mental Health Residential Services                      | (276,990)               | 0.00           |
| 40077    | Mental Health Treatment & Medication for the Uninsured  | (135,726)               | 0.00           |
| 40082    | School Based Mental Health Services                     | (353,381)               | (3.20)         |
| 40088    | Coordinated Diversion for Justice Involved Individuals  | (109,753)               | 0.00           |
| 40089    | Addictions Detoxification & Post Detoxification Housing | (257,210)               | 0.00           |
| 40090    | Family & Youth Addictions Treatment Continuum           | (15,163)                | 0.00           |
|          | Total   | (\$1,528,755)           | (5.20)         |

## Budget Director's Message

## fy2020 proposed budget

Accepted Reductions & Reductions for Reallocation Within the Health Department The following table shows reductions in the Health Department that were accepted, as well as reductions made by the Health Department to fund other programs within the Health Department.

| Prog. #    | Program Offer Name  | General Fund<br>Reductions | FTE<br>Reductions |
|------------|---|----------------------------|-------------------|
| Health Dep | artment   |                            |                   |
| 40001      | Public Health Administration & Quality Management                 | (263,284)                  | (1.00)            |
| 40002      | Tri-County Health Officer   | (79,043)                   | (0.80)            |
| 40004A/B   | Ambulance Services (Emergency Medical Services)                   | (17,776)                   | (0.20)            |
| 40005      | Public Health & Regional Health Systems<br>Emergency Preparedness | (73,707)                   | 0.00              |
| 40010      | Communicable Disease Services                                     | (452,010)                  | (2.70)            |
| 40010B     | STD/HIV/Hep C Community Preveniton Program - STD                  | (150,890)                  | (2.60)            |
| 40024A     | Student Health Centers  | (186,301)                  | (1.00)            |
| 40034      | ICS Administration and Operations                                 | (444,150)                  | (3.00)            |
| 40040      | Budget & Finance  | (213,103)                  | (2.00)            |
| 40041      | Medical Accounts Receivable                                       | (98,006)                   | (1.00)            |
| 40043      | Health Department Operations                                      | (232,190)                  | (2.00)            |
| 40044      | Health Clinical Data and Reporting                                | (172,901)                  | (1.00)            |
| 40048      | Community Epidemiology  | (138,826)                  | (1.00)            |
| 40054      | Nurse Family Partnership  | (342,897)                  | (1.10)            |
| 40060      | Chronic Disease & Illness Prevention                              | (671,951)                  | (2.05)            |
| 40061      | Harm Reduction  | (293,955)                  | (2.60)            |
| 40068      | Mental Health Quality Management & Protective Services            | (48,922)                   | (0.40)            |
| 40069      | Behavioral Health Crisis Services                                 | (146,296)                  | (1.00)            |
| 40080      | Community Based MH Services for Children & Families               | (66,976)                   | (0.50)            |
|            | Total   | (\$4,093,148)              | (26.00)           |

# Budget Director's Message

# fy2020 proposed budget

Additions from Reallocations & Funding Shifts

The following table shows where the Health Department used the funds from shifting costs to Other Funds and making reductions above and beyond the requested amounts.

| Prog. #  | Program Offer Name   | General Fund<br>Adds | FTE Adds |
|----------|--|----------------------|----------|
| Health D | epartment  |                      |          |
| 40000    | Health Department Director's Office (Office of Equity and Inclusion) | 179,243              | 0.00     |
| 40003    | Health Department Leadership Team Support                            | 76,105               | 1.00     |
| 40006    | Tobacco Prevention and Control                                       | 50,344               | 1.00     |
| 40007    | Health Inspections and Education                                     | 74,362               | 1.00     |
| 40037    | Environmental Health Community Programs                              | 100,854              | 1.00     |
| 40039    | Human Resources and Training   | 281,590              | 0.00     |
| 40044    | Health Department Operations   | 149,752              | 1.50     |
| 40050A   | Corrections Health Multnomah County<br>Detention Center (MCDC)       | 398,870              | 3.00     |
| 40058    | Healthy Birth Initiative   | 260,000              | 0.00     |
| 40059    | Corrections Health Mental Health Services                            | 172,807              | 1.00     |
| 40071    | MHASD Adult Protective Services                                      | 430,934              | 4.00     |
| Various  | Primary Care Clinics - Nursing Practice & Revenue Cycle Analyst      | 290,917              | 2.00     |
|          | Total  | 2,465,778            | 16.00    |

# Public Safety Additions

The additions in the public safety area are focused on infrastructure. The most notable of these is additional Courthouse funding. These investments will help to reduce future capital and debt requirements, allowing more funds for operations. Not captured on these tables are significant labor costs increases that impact the majority of the programs.

| Prog. #     | Program Offer Name                                    | General<br>Fund Adds | FTE<br>Adds |
|-------------|---|----------------------|-------------|
| County A    | ssets   |                      |             |
| 78212       | Downtown Central Courthouse                           | \$13,318,170         | 0.00        |
| District A  | ttorney's Office                                      |                      |             |
| 15012       | Body Worn Cameras - Gresham                           | 250,354              | 2.00        |
| 15013       | MCDA Research & Planning Unit                         | 130,000              | 1.00        |
| 15101A/E    | 3 Juvenile Dependency and Delinquency                 | 427,944              | 1.21        |
| Commun      | ity Justice   |                      |             |
| 50013       | Replacement Radios                                    | 814,000              | 0.00        |
| 50039       | Mead Center Support                                   | 143,838              | 2.00        |
| 50050B      | Training for Juvenile Custody Services Specialists    | 50,000               | 0.00        |
| 50051B      | Juvenile Counseling Assistant - Backfill              | 108,267              | 1.00        |
| 50054B      | Juvenile Detention Services                           | 266,205              | 3.00        |
| Sheriff's ( | Office  |                      |             |
| 60112       | Workforce Equity Program Manager                      | 167,778              | 1.00        |
| 60540       | Homeless Outreach and Programs Engagement (HOPE) Team | 264,793              | 2.00        |
|             | Total   | \$15,941,349         | 13.00       |

Public Safety Reductions The public safety reductions are sprinkled throughout the system, but do not impact the number of jail beds. Jail operation costs constitute the majority of the General Fund spending on public safety, so not reducing jail beds requires reductions elsewhere.

| Prog. #    | Program Offer Name                     | General<br>Fund<br>Reductions | FTE<br>Reductions |
|------------|--|-------------------------------|-------------------|
| District A | Attorney's Office                      |                               |                   |
| 15101      | Juvenile Court Trial Unit              | (\$220,215)                   | (2.79)            |
| 15401      | Victim Assistance Program              | (183,314)                     | (2.00)            |
| Various    | Office Supplies, Professional Services | (174,500)                     | 0.00              |
| Various    | DDA Demotions                          | (158,362)                     | 0.00              |
| 15301      | Unit A/B                               | (91,657)                      | (1.00)            |

# Budget Director's Message

# fy2020 **proposed** budget

Public Safety Reductions (Continued)

| Prog. #   | Program Offer Name                                      | General Fund<br>Reductions | FTE<br>Reductions |
|-----------|---|----------------------------|-------------------|
| Commun    | ity Justice   |                            |                   |
| 50000     | DCJ Director's Office                                   | (120,079)                  | (1.00)            |
| 50005     | DCJ Human Resources                                     | (7,000)                    | 0.00              |
| 50001     | DCJ Business Services                                   | (98,201)                   | (1.00)            |
| 50004     | DCJ Research & Planning Unit                            | (101,882)                  | (1.00)            |
| 50002     | DCJ Business Applications & Technology                  | (40,226)                   | (0.25)            |
| 50003     | DCJ Crime Victim Services Unit                          | (\$84,382)                 | (1.00)            |
| 50025     | Adult Sex Offense Supervision & Treatment               | (30,000)                   | 0.00              |
| 50024     | Adult Mental Health Unit - Supervision and<br>Treatment | (313,296)                  | 0.00              |
| 50000     | DCJ Director's Office                                   | (158,544)                  | (1.00)            |
| 50011     | Recovery System of Care                                 | (5,000)                    | 0.00              |
| 50012     | Adult Residential Treatment Services                    | (90,095)                   | 0.00              |
| 50016     | Adult Services Management                               | (108,935)                  | (0.68)            |
| 50006     | Forensics Unit  | (308,174)                  | (2.00)            |
| 50054A    | Juvenile Detention Services - 48 Beds                   | (524,578)                  | (5.00)            |
| 50066     | Juvenile East Multnomah Gang Enforcement Team (EMGET)   | (56,251)                   | (0.50)            |
| 50052     | Family Court Services                                   | (37,290)                   | (0.50)            |
| Sheriff's | Office  |                            |                   |
| 60111B    | Time & Attendance Unit                                  | (81,076)                   | (1.00)            |
| 60415F    | FSU Courts Restoration                                  | (212,572)                  | (2.00)            |
| 60510B    | Civil Process Restoration                               | (342,339)                  | (3.00)            |
| 60520C    | Intercept Detective                                     | (150,680)                  | (1.00)            |
| 60555     | Gun Dispossession/VRO Detail                            | (206,993)                  | (1.00)            |
| Various   | Professional Services                                   | (150,000)                  | 0.00              |
|           | Total   | (\$4,055,641)              | (27.72)           |

# General Government Additions

The General Government additions respond to two primary priorities and needs. The first of these is the Workforce Equity and Strategic Plan. For example, \$1.3 million is added for the Complaints Investigation Unit. Secondarily, additional funding is provided for County infrastructure, whether that be resources for the County's broadband network, ADA compliance (sidewalk access), or Workday (ERP) support.

| Prog. #   | Program Offer Name   | General<br>& Video<br>Lottery<br>Fund Adds | FTE<br>Adds |
|-----------|--|--|-------------|
| Nondepar  | tmental  |  |             |
| 10017D    | Office of Diversity and Equity - Civil Rights Administration         | \$357,356                                  | 2.00        |
| 10040     | Complaints Investigation Unit  | 1,336,564                                  | 6.00        |
| 10035     | Complete Count Census 2020   | 100,000                                    | 0.00        |
| County Ma | anagement  |  |             |
| 72000B    | Continuous Quality Improvement Pilot/County<br>Contractors           | 161,888                                    | 0.00        |
| 72000C    | Strategic Capital Planning Ramp Down & Economic Development          | 246,857                                    | 1.00        |
| 72005B    | Labor Compliance   | 199,877                                    | 0.50        |
| 72008B    | FRM Motor Vehicle Tax  | 150,258                                    | 0.00        |
| 72017B    | Leadership Development and Accountability                            | 327,006                                    | 0.00        |
| 72017C    | WESP - Conflict Mediation & Resolution                               | 168,471                                    | 0.00        |
| 72022     | Workday Support - Central Human Resources                            | 1,626,475                                  | 8.00        |
| 72046     | Workday Support - Finance  | 873,525                                    | 4.00        |
| County As | sets   |  |             |
| 78210B    | Vance Property Master Plan   | 300,000                                    | 0.00        |
| 78321     | Corporate Broadband Network Infrastructure Replacement               | 1,000,000                                  | 0.00        |
| 78321     | Corporate Broadband Network Infrastructure Replacement (Contingency) | 1,000,000                                  | 0.00        |
| Communi   | ty Services  |  |             |
| 91000B    | DCS Equity and Organizational Culture Manager                        | 165,924                                    | 1.00        |
| 91006B    | Animal Services Field Services Animal Control<br>Officer             | 88,325                                     | 1.00        |
| 91014     | Levee Ready Columbia   | 50,000                                     | 0.00        |
| 91018B    | ADA Tier One Project Development                                     | 500,000                                    | 0.00        |
|           | Total  | \$8,652,526                                | 23.50       |

# General Government Reductions

The reductions in the General Government area are spread broadly. The most significant is the elimination of the Capital Asset Strategic planning program, although OTO funding is provided to ramp this program down. Additionally, 60 slots are cut from the SummerWorks program.

| Prog. #          | Program Offer Name                        | General Fund<br>Reductions | FTE<br>Reductions |
|------------------|---|----------------------------|-------------------|
| Nondepa          | rtmental                                  |                            |                   |
| 10000            | Chair's Office                            | \$(55,749)                 | 0.00              |
| 10001            | BCC District 1                            | (22,113)                   | 0.00              |
| 10002            | BCC District 2                            | (22,113)                   | 0.00              |
| 10003            | BCC District 3                            | (22,113)                   | 0.00              |
| 10004            | BCC District 4                            | (22,113)                   | 0.00              |
| 10007            | Communications Office                     | (30,000)                   | 0.00              |
| 10009A           | Local Public Safety Coordinating Council  | (23,007)                   | 0.00              |
| 10011            | Office of the Board Clerk                 | (32,929)                   | 0.00              |
| 10016            | Government Relations Office               | (34,246)                   | 0.00              |
| 10018            | Office of Sustainability                  | (23,429)                   | 0.00              |
| 10029            | SummerWorks (60 Permanent Slots)          | (214,978)                  | 0.00              |
| County N         | lanagement                                |                            |                   |
| 72011            | FRM Economic Development                  | (188,777)                  | (1.00)            |
| 72013            | Capital Asset Strategic Planning          | (246,857)                  | (1.00)            |
| 72033 &<br>72034 | DART Commercial and Residential Appraisal | (20,000)                   | 0.00              |
| 72031            | DART Personal Property Assessment         | (15,000)                   | 0.00              |
| 72037            | DART Application Support                  | (64,000)                   | 0.00              |
| Various          | DART Appraisal Programs                   | (13,000)                   | 0.00              |
| Commun           | ity Services                              |                            |                   |
| 91005A           | Animal Services Client Services           | (80,454)                   | (1.00)            |
| 91021A           | Land Use Planning                         | (114,979)                  | (1.00)            |
| Various          | Miscellaneous Reductions                  | (104,715)                  | 0.00              |
|                  | Total                                     | \$(1,350,572)              | (4.00)            |

# General Government Reallocations

The Department of County Management made a number of internal reallocations to fund higher priority needs. For example, reallocations allowed the department to add four new Appraisers and an Equity Manager. Some of these actions began in FY 2019 and were approved by the Board.

| Prog. #          | Program Offer Name   | General<br>Fund<br>Reallocated | FTE<br>Reallocated |
|------------------|--|--------------------------------|--------------------|
| The Deparm       | nent of County Management                                  |                                |                    |
| Made the         | ese reductions   |                                |                    |
| 72007            | FRM Payroll/Retirement Services                            | (94,577)                       | (1.00)             |
| Various          | All DCM Program Offers                                     | (112,076)                      | 0.00               |
| To fund th       | nese programs  |                                |                    |
| 72000A           | DCM Director's Office - Equity Manager                     | 147,094                        | 1.00               |
| 72005A           | FRM Purchasing   | 59,559                         | 0.00               |
| Made the         | ese reductions  DART Administration                        | (110 612)                      | (1.00)             |
|                  |  | (110,612)                      | (1.00)             |
| 72031<br>Various | DART Personal Property Assessment  DART Appraisal Programs | (50,000)<br>(75,451)           | 0.00               |
| Various          | DART Division Programs                                     | (142,207)                      | 0.00               |
|                  | nis program  | (212)2077                      | 0.00               |
| 72034            | DART Residential Appraisal - 4 New Appraisers              | 378,270                        | 4.00               |
| Made the         | se reductions  |                                |                    |
| 72016            | Central HR Administration                                  | (358,898)                      | (2.00)             |
| 72018            | Labor Relations  | (209,131)                      | (1.00)             |
| Various HR       | Central HR Programs  | (22,912)                       | 0.00               |
| To fund th       | nis program  |                                |                    |
| 72017A           | Central HR Services  | 590,941                        | 2.80               |
|                  | Total  | \$0.00                         | 2.80               |

# Budget Overview All Funds

Local budget law requires that Multnomah County report the "total" budget. The total budget reflects the actual resources needed by the County, plus internal charges, transfers, loans, and accounting entities. The total budget for FY 2020 is \$2.0 billion. When adopted, the budget sets the legal appropriation.

Because the total budget overstates what is actually spent, the County often refers to the net budget. The FY 2020 net budget of \$1.6 billion is a more accurate statement of the money the County actually plans to spend on operations during the year. The net budget (shown in the table below) subtracts all internal charges, transfers, and loans from one fund to another. Internal transactions between funds are typically the result of one department providing a service to another, such as information technology or facilities services. It also removes all reserves for future years to more accurately reflect the ongoing operating budget.

The table on the following page compares the FY 2019 Adopted budget to the FY 2020 Proposed budget at the fund level. Year-over-year, the budget (including internal charges, transfers, and loans) has decreased by 3.3%. While most operating funds have increased, spending out funds allocated for major projects, such as the new Courthouse, reduces the overall budget.

| FY 2020 Budget                 |                      |
|--------------------------------|----------------------|
| Direct Department Expenditures | \$1,602,506,711      |
| Contingency                    | <u>\$42,204,350</u>  |
| Total Net Budge                | t \$1,644,711,061    |
| Service Reimbursements         | \$207,056,202        |
| Internal Cash Transfers        | \$16,731,736         |
| Reserves                       | <u>\$129,661,079</u> |
| Total Budge                    | t \$1,998,160,078    |

# Fund Comparison: Year over Year

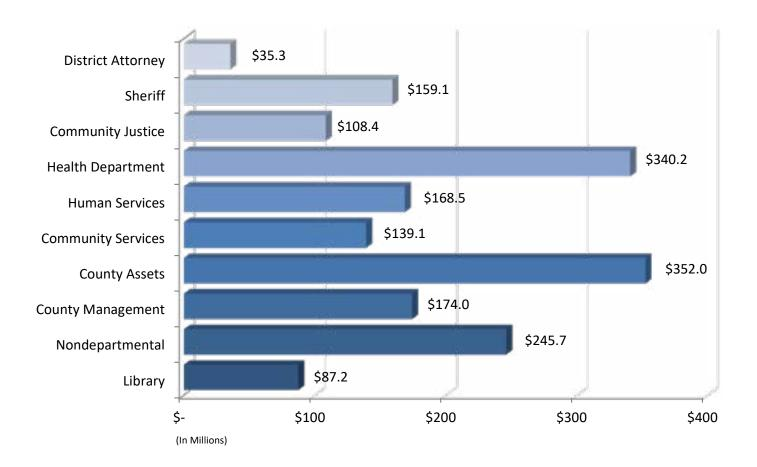
| Fund | Fund Name                           | FY 2019<br>Adopted | FY 2020<br>Proposed | Change         | % Change |
|------|-------------------------------------|--------------------|---------------------|----------------|----------|
| 1000 | General Fund                        | \$641,514,291      | \$668,654,600       | \$27,140,309   | 4.2%     |
| 1501 | Road Fund                           | 79,090,135         | 69,272,503          | (9,817,632)    | -12.4%   |
| 1503 | Bicycle Path Construction Fund      | 356,400            | 475,735             | 119,335        | 33.5%    |
| 1504 | Recreation Fund                     | 51,400             | 51,400              | 0              | 0.0%     |
| 1505 | Federal/State Program Fund          | 342,110,781        | 356,204,384         | 14,093,603     | 4.1%     |
| 1506 | County School Fund                  | 80,300             | 80,300              | 0              | 0.0%     |
| 1508 | Animal Control Fund                 | 2,890,417          | 3,055,051           | 164,634        | 5.7%     |
| 1509 | Willamette River Bridge Fund        | 15,733,515         | 12,147,590          | (3,585,925)    | -22.8%   |
| 1510 | Library Fund                        | 84,100,359         | 88,957,557          | 4,857,198      | 5.8%     |
| 1511 | Special Excise Taxes Fund           | 48,228,593         | 44,094,044          | (4,134,549)    | -8.6%    |
| 1512 | Land Corner Preservation Fund       | 3,975,000          | 3,456,206           | (518,794)      | -13.1%   |
| 1513 | Inmate Welfare Fund                 | 1,050,072          | 1,290,660           | 240,588        | 22.9%    |
| 1516 | Justice Services Special Ops Fund   | 7,530,498          | 7,528,126           | (2,372)        | 0.0%     |
| 1518 | Oregon Historical Society Levy Fund | 3,240,821          | 3,460,788           | 219,967        | 6.8%     |
| 1519 | Video Lottery Fund                  | 6,104,483          | 6,205,234           | 100,751        | 1.7%     |
| 1521 | Supportive Housing Fund             | 5,750,000          | 750,000             | (5,000,000)    | -87.0%   |
| 2002 | Capital Debt Retirement Fund        | 35,131,249         | 37,180,692          | 2,049,443      | 5.8%     |
| 2004 | PERS Bond Sinking Fund              | 74,892,493         | 63,525,637          | (11,366,856)   | -15.2%   |
| 2500 | Downtown Courthouse Capital Fund    | 213,217,626        | 111,742,337         | (101,475,289)  | -47.6%   |
| 2503 | Asset Replacement Revolving Fund    | 120,139            | 127,671             | 7,532          | 6.3%     |
| 2504 | Financed Projects Fund              | 2,043,268          | 1,386,360           | (656,908)      | -32.1%   |
| 2506 | Library Capital Construction Fund   | 4,037,437          | 5,332,881           | 1,295,444      | 32.1%    |
| 2507 | Capital Improvement Fund            | 26,589,218         | 30,030,262          | 3,441,044      | 12.9%    |
| 2508 | Information Technology Capital Fund | 2,737,021          | 5,841,785           | 3,104,764      | 113.4%   |
| 2509 | Asset Preservation Fund             | 13,253,747         | 17,643,700          | 4,389,953      | 33.1%    |
| 2510 | Health Headquarters Capital Fund    | 31,803,676         | 7,500,000           | (24,303,676)   | -76.4%   |
| 2511 | Sellwood Bridge Replacement Fund    | 22,212,821         | 21,002,562          | (1,210,259)    | -5.4%    |
| 2512 | Hansen Building Replacement Fund    | 4,166,405          | 4,255,896           | 89,491         | 2.1%     |
| 2513 | ERP Project Fund                    | 19,849,934         | 6,500,000           | (13,349,934)   | -67.3%   |
| 2515 | Burnside Bridge Fund                | 6,000,000          | 16,747,679          | 10,747,679     | 179.1%   |
| 3002 | Behavioral Health Managed Care Fund | 48,644,194         | 41,649,542          | (6,994,652)    | -14.4%   |
| 3500 | Risk Management Fund                | 187,935,878        | 204,662,556         | 16,726,678     | 8.9%     |
| 3501 | Fleet Management Fund               | 6,159,382          | 6,893,876           | 734,494        | 11.9%    |
| 3502 | Fleet Asset Replacement Fund        | 7,334,503          | 9,018,925           | 1,684,422      | 23.0%    |
| 3503 | Information Technology Fund         | 58,803,780         | 68,688,195          | 9,884,415      | 16.8%    |
| 3504 | Mail Distribution Fund              | 3,601,275          | 4,455,552           | 854,277        | 23.7%    |
| 3505 | Facilities Management Fund          | 56,616,813         | 68,289,792          | 11,672,979     | 20.6%    |
|      | Total                               | \$2,066,957,924    | \$1,998,160,078     | (\$68,797,846) | -3.3%    |

Department
Expenditures
All Funds (\$1.8
billion)

Department expenditures for all funds, excluding cash transfers, contingencies, and unappropriated balances, total \$1.81 billion in FY 2020 vs. \$1.88 billion in FY 2019.

The bar chart below shows appropriations by department in millions of dollars across all funds. This figure includes internal service payments, and thus represents some double-counting.

The construction of the Downtown Central Courthouse, and the ERP project are budgeted in the Department of County Assets. Taken together, these projects account for nearly \$118 million or 34% of County Assets spending, greatly distorting the size of its budget.



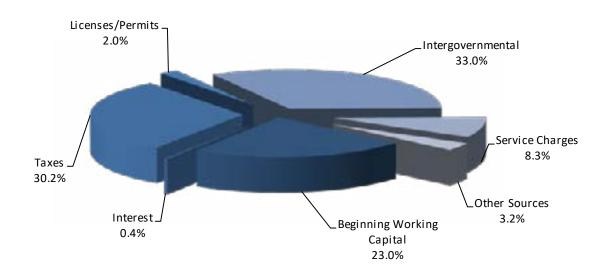
# Department Revenues All Funds (\$1.62 billion)

Total direct resources, or "revenues," for FY 2020 are \$1.62 billion vs. \$1.70 billion in FY 2019 (excluding service reimbursements and cash transfers between funds). Intergovernmental revenues are the County's single largest revenue category at \$536.1 million or 33.0%. This reflects a \$66.4 million or 11.0% decrease from FY 2019.

Taxes constitute the next largest revenue source at 30.2% and include property tax, business income tax, motor vehicle rental tax, transient lodging tax, and county gas tax. For FY 2020, tax collections are anticipated to increase 2.3% from \$478.9 million in FY 2019 to \$489.7 million.

Beginning working capital (BWC) is the County's third largest resource for FY 2020, at \$372.9 million or 23.0%. In dollar terms, BWC decreased from \$401.0 million in FY 2019 to \$372.9 million in FY 2020. Several significant changes include:

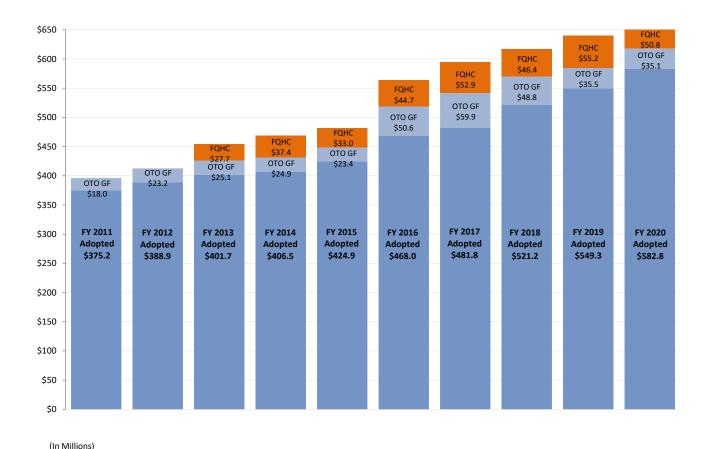
- A \$19.0 million decrease in the PERS Bond Sinking Fund.
- A \$13.7 million increase in the General Fund.
- A \$22.9 million decrease in the Downtown Courthouse Capital Fund.
- A \$14.8 million decrease in the Health Headquarters Capital Fund.
- A \$12.1 million increase in the Risk Management Fund.



# The General Fund

General Fund Expenditures and Reserves (\$668.7 million) The \$668.7 million General Fund comprises one-third of the County's budget. It is the largest pool of discretionary funds that the Board of County Commissioners can allocate. Resources include property taxes, business income taxes, motor vehicle rental taxes, interest earnings, state shared revenues, and beginning working capital. The General Fund also includes Federally Qualified Health Center (FQHC)/Alternative Payment Method (APM) Medicaid reimbursement funds.

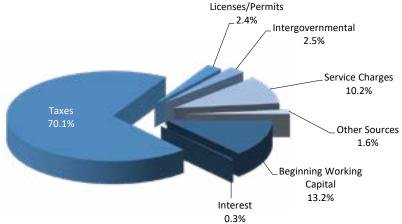
The following graph shows total General Fund "spending," including cash transfers, service reimbursements, contingencies, and unappropriated balances (reserves), from FY 2011 through FY 2020. The graph also shows how much one-time-only (OTO) and ongoing funding was spent in the General Fund from FY 2011 to FY 2020. Combining each segment provides the total General Fund.



## General Fund Revenues

General Fund resources for FY 2020 (excluding service reimbursements and cash transfers) have increased from FY 2019. Direct resources are budgeted at \$630.0 million – a \$26.0 million or 4.3% increase over FY 2019. Ongoing taxes are budgeted to increase by \$14.7 million or 3.5%, while one-time-only BWC is projected to be \$13.7 million or 16.9% higher.

As the graph below shows, taxes make up the majority of General Fund revenues. If one excludes BWC, service reimbursements, and the \$50.8 million of budgeted FQHC and prospective health payments, taxes account for nearly all of the Board's discretionary ongoing funds. Property taxes, accounting for \$312.7 million, are budgeted to increase by \$13.0 million or 2.8%. Business income taxes, accounting for \$90.5 million, are budgeted to be down \$1.0 million or 1.1%. Motor vehicle rental taxes, accounting for \$31.5 million, are budgeted to increase by \$600,000 or 2.0%.



Use of One-Time-Only Funds

The FY 2020 budget contains approximately \$35.1 million of one-time-only General Fund resources and spending after fully funding the General Fund reserve and the BIT reserve. These funds include:

- \$18.0 million of additional BWC in FY 2019 (from departmental underspending and higher revenues in FY 2018) and higher FY 2019 revenues (mainly from higher than-budgeted business income taxes) less reserve adjustments.
- \$11.0 million of the remaining Courthouse and McCoy sale proceeds received in FY 2019 (after using \$13.3 million for the new Courthouse and other board approved uses.)
- \$0.8 million of funds carried over (unspent) from FY 2019, excluding restricted Tax Title Funds.
- \$8.3 million from a Comcast tax settlement.
- Less \$3.2 million that is 'spread out' over five years and treated as ongoing funding.

The tables on the following pages show how the County plans to use one-time-only resources in FY 2020. The table lists one-time-only resources supporting one-time-only expenditures, or programs not expected to continue beyond FY 2020.

www.multco.us/budget • Director's Message 28

# One-Time-Only Resources Spent on One-Time-Only Programs

| Prog # | Program Name  | Dept. | FY 2020<br>TOTAL<br>General<br>Fund | Other<br>Funds | OTO<br>General<br>Funds |
|--------|---|-------|-------------------------------------|----------------|-------------------------|
| 10035  | Complete Count Census 2020  | NOND  | 100,000                             | 0              | 100,000                 |
| 10053L | Housing Placement & Retention - Family System OTO Rent Assistance Restoration | JOHS  | 420,000                             | 0              | 420,000                 |
| 25038B | ADVSD Advocacy & Community Area Plan Development                              | DCHS  | 100,000                             | 0              | 100,000                 |
| 25138B | Runaway Youth Services (RYS)  | DCHS  | 303,682                             | 0              | 303,682                 |
| 25139B | YFS - Multnomah Stability Initiative - Community Legal Clinic                 | DCHS  | 100,000                             | 0              | 100,000                 |
| 25143  | YFS - Renter Relations  | DCHS  | 65,870                              | 0              | 65,870                  |
| 25162  | Family of Friends Mentoring Project   | DCHS  | 25,000                              | 0              | 25,000                  |
| 25153  | Universal Pre-School Study - Phase 2  | DCHS  | 100,000                             | 0              | 100,000                 |
| 25051  | Building Awareness: Violence Against Indigenous Women                         | DCHS  | 50,000                              | 0              | 50,000                  |
| 40004B | Ambulance Services (EMS) - Clinical Services Specialist                       | HD    | 17,722                              | 0              | 17,722                  |
| 40010C | Communicable Disease Services - Vaccine Hesitancy                             | HD    | 80,000                              | 0              | 80,000                  |
| 40024B | Student Health Centers Transition Planning                                    | HD    | 243,627                             | 148,962        | 185,354                 |
| 50013  | Replacement Radios  | DCJ   | 814,000                             | 0              | 814,000                 |
| 50050B | Training for Juvenile Custody Services Specialist                             | DCJ   | 50,000                              | 0              | 50,000                  |
| 60315  | MCDC Dentention Electronics   | MCSO  | 424,826                             | 0              | 424,826                 |
| 72000B | Continuous Quality Improvement Pilot/County Contractors                       | DCM   | 161,888                             | 0              | 161,888                 |
| 72000C | Strategic Capital Planning Ramp Down & Economic Development                   | DCM   | 246,857                             | 0              | 246,857                 |
| 72005B | Labor Compliance  | DCM   | 199,877                             | 0              | 199,877                 |
| 72008B | FRM Motor Vehicle Tax   | DCM   | 150,258                             | 0              | 150,258                 |
| 72017B | Leadership Development and Accountability                                     | DCM   | 527,006                             | 0              | 527,006                 |
| 72017C | WESP - Conflict Mediation & Resolution  | DCM   | 168,471                             | 0              | 168,471                 |
| 72022  | Workday Support - Central Human Resources                                     | DCM   | 1,626,475                           | 0              | 1,001,475               |
| 72025B | DART County Clerk Carryover   | DCM   | 112,000                             | 0              | 112,000                 |
| 72042  | Mental Health System Analysis Follow-up                                       | DCM   | 90,000                              | 0              | 90,000                  |
| 72046  | Workday Support - Finance   | DCM   | 873,525                             | 0              | 248,525                 |
| 78210B | Vance Property Master Plan1/  | DCA   | 300,000                             | 0              | 300,000                 |
| 91014  | Levee Ready Columbia1/  | DCS   | 50,000                              | 0              | 50,000                  |
| 91018B | ADA Tier One Project Development1/  | DCS   | 500,000                             | 0              | 500,000                 |
| 91000B | DCS Equity and Organizational Culture Manager                                 | DCS   | 165,924                             | 0              | 82,962                  |

# One-Time-Only Resources Spent on One-Time-Only Programs (cont.)

| Prog # | Program Name  | Dept.      | FY 2020 TOTAL<br>General Fund | Other<br>Funds | OTO<br>General<br>Funds |
|--------|---|------------|-------------------------------|----------------|-------------------------|
| 95000  | Cash Transfers  | Countywide |                               |                |                         |
|        | ~Comcast Settlement Transfer to PERS Bond Sinking Fund (95000)            |            | 8,325,664                     |                | 8,325,664               |
|        | ~Facilities Specialist for Shelter Transitions (78203)                    |            | 135,000                       |                | 135,000                 |
|        | ~Health Syringe Boxes (78232)   |            | 50,000                        |                | 50,000                  |
|        | ~Corporate Broadband Network Infrastructure Replacement (78321)           |            | 1,000,000                     |                | 1,000,000               |
|        | ~Electronic Medical Records Corrections Health Juvenile Detention (78322) |            | 1,000,000                     |                | 1,000,000               |
| 95000  | General Fund Contingency  | Countywide |                               |                |                         |
|        | ~SE Health Clinic   |            | 6,000,000                     |                | 6,000,000               |
|        | ~Mental Health Resource Center  |            | 10,950,000                    |                | 10,950,000              |
|        | ~Corporate Broadband Network Infrastructure Replacement                   |            | 1,000,000                     |                | 1,000,000               |
| 95000  | BIT Reserve at 10%  | Countywide | 9,053,750                     |                | 9,053,750               |
|        |   |            |                               |                |                         |
|        | Total One-Time-Only   |            | \$45,581,422                  | \$148,962      | \$44,190,187            |

<sup>1/</sup> The OTO funds for these programs are budgeted in Video Lottery Fund (1519)

# General Fund Reserves

The County maintains General Fund reserves as outlined in the County's Financial and Budget Policies. In FY 2020, reserves are maintained in the General Fund equal to 10% of ongoing "corporate" General Fund revenues – resources that the Board has wide discretion over, such as property taxes. The FY 2020 budget fully funds the General Fund reserves at \$45.1 million and is in compliance with the Financial and Budget Policies. The level of General Fund reserves is considered a fundamental measure of financial health.

The FY 2020 budget continues to maintain a 10% BIT Stabilization Reserve of \$9.1 million. This stabilization reserve is in addition to the General Fund reserve and is specifically intended to mitigate the risk of an unexpected downturn in the regional economy as the BIT is a volatile revenue source.

# Policy Issues and Opportunities

Organization-wide Issues

#### **Homelessness and Housing Affordability**

Like other communities, Multnomah County has experienced a significant increase in homelessness and reduced housing affordability. The February 2017 point-in-time count found 4,177 people living on the streets, in shelter, or in transitional housing. Since the creation of the Joint Office of Homeless Services in 2016 to more effectively address the homeless crisis, Multnomah County and the City of Portland have served record numbers of families and individuals. Last year, over 35,000 individuals received services ranging from emergency shelter to permanent supportive housing.

Even with significant investments by both jurisdictions, there remains unmet housing, service, and support needs. The 2019 point-in-time Count was recently conducted and that information, when available, along with U. S. Department of Housing and Urban Development (HUD) system performance measures, will be used to guide future needs and services levels.

Rents at the lower end of the housing market continue to climb more rapidly than increases in wages and entitlement benefits. Households in the lowest income ranges continue to struggle to have access to affordable housing. A recent report from EcoNorthwest documented this trend and the fact that affordability places tens of thousands of households at risk of homelessness every night.

The FY 2020 budget includes total Joint Office of Homeless Services funding of \$66.6 million, with \$26.5 million of discretionary County Funds. Significant challenges remain, including:

- Finding suitable shelter locations and operating shelter facilities.
- Establishing and maintaining funding for permanent supportive housing as the Federal Government reduces funding and rents continue to climb.
- Reducing the racial disparities within the homeless population.
- Addressing the chronically homeless who may have mental health or addictions struggles.

# **Budget** Director's Message

# fy2020 proposed budget

#### **Workforce Strategic Equity Plan**

During FY 2018, the County adopted a Workforce Equity Strategic Plan; a set of goals, standards, and performance measures meant to eliminate employment barriers and create safety, trust, and belonging for all county employees, with a focus on people of color and other marginalized groups. During FY 2019, this plan was updated to include a suite of recommendations from the Jemmott Rollins Consulting group that are intended to strengthen the strategies and performances measures in the original plan.

The FY 2020 budget includes substantial investments to begin the work of implementing this plan. Investments include funding a Workforce Equity Program Manager to oversee countywide implementation of the plan, placing Equity Managers in multiple departments, creating a centralized Complaints Investigation Unit to process Protected Class complaints, developing a Leadership Development and Accountability model, and expanding the county's capacity to provide diversity and equity training.

Workforce equity requires that the County identify and address structural and policy barriers to equal employment opportunity faced by our employees and communities because of their race, ethnicity, national origin, disability, gender and gender identity, sexual orientation and other protected classes. County employees across the organization have stepped forward to develop a strategic plan and help create a workplace where everyone can reach their full potential, and the FY 2020 budget reflects the priority this organization has placed upon creating an environment of Safety, Trust, and Belonging for all employees. More information about this work is available at https://multco.us/safety-trust-and-belonging-workforce-equity-initiative.

## Personnel Costs

#### Merit, Step, and COLA Wage Increases

The backbone of the County has been, and continues to be, its workforce, which absorbed increased workloads and achieved increased efficiencies during the last economic downturn. The budget provides for COLAs of 3.9% and merit or step increases for all labor groups as outlined in the County's labor contracts.

#### **Public Employees Retirement System**

The County participates in PERS, a cost-sharing, multi-employer, defined benefit pension plan administered by the State of Oregon. PERS rates are established biennially, with the most recent set of rates taking effect July 1, 2019 based on the December 31, 2017 valuation.

As noted in the cost-driver section, the reforms made by the Oregon Legislature in 2013 were largely invalidated by the Oregon Supreme Court on April 30, 2015. As of the December 31, 2017 valuation, the County's unfunded actuarial liability was \$553 million due to these reforms not being upheld, the PERS Board reducing the assumed earnings to 7.20% and updating its mortality assumptions, and below assumed earnings.

The County expects its rates to increase 4.5% to 5.0% of base pay in FY 2022 biennium. The County will continue its practice of proactively smoothing its internal rates. The County has also established three \$25 million PERS side accounts in FY 2017, FY 2018, and FY 2019. The FY 2020 budget includes funds to make a fourth \$25 million contribution to our PERS side accounts. Regardless of these measures, the County will face rising PERS costs for the foreseeable future.

More information on PERS can be found at www.oregon.gov/PERS, in the County's Comprehensive Annual Financial Report, and in staff's PERS Briefing to the Board, which is located at www.multco.us/file/42452/download.

#### **Pay Equity**

The County is currently undertaking a countywide pay equity analysis, which is estimated to be completed in the fall of 2019. This survey is driven both by the County's desire to ensure equitable pay for the County workforce and by new legal requirements. The new law prohibits employers from seeking past salary information, expands the protected classes covered by the pay equity law in Oregon, and confirms that each instance of unequal pay is a continuing violation. While Multnomah County has reviewed pay equity in the past, the law requires an updated analysis to help ensure that people who do similar jobs and have similar levels of education, experience, seniority, merit, training, and working conditions are paid similarly. The financial impact of the analysis is currently unknown.

# Investing In Infrastructure

#### **Burnside Bridge**

The bridge was built in 1926 and has been designated as an official emergency transportation route by Metro. The bridge is not up to current seismic standards and is in need of rehabilitation or replacement in order to ensure it can meet its obligation to serve as a lifeline corridor in an emergency.

The County Board approved resolution 2015-116 on November 5, 2015 authorizing a \$3.0 million internal loan to fund a feasibility study for the seismic rehabilitation or replacement of the Burnside Bridge. The feasibility study occurred over a three-year period and was completed in November 2018.

The County has been talking with community members and a team of experts to better understand what should be considered. The project has considered over 100 Burnside crossing options. After two rounds of screening, the list has been narrowed to two groups that represent over 20 remaining options for further evaluation: Enhanced Seismic Retrofit and Replacement. The feasibility study was presented to the Board on November 1, 2018. The Board also approved resolution 2018-114 to create a seismically resilient Burnside Bridge project.

The FY 2020 budget assumes the County will issue new 10-year Full Faith and Credit bonds for \$16.0 million to complete the National Environmental Policy Act (NEPA) project phase and to repay the internal loan for the feasibility study. Debt service will be covered from County vehicle registration fees. Passage of HB 4064 during the 2018 Legislative Session allowed this to happen.

More project information can be found at https://multco.us/earthquake-ready-burnside-bridge

#### **Earthquake Ready Burnside Bridge Project Timeline**



Investing in Infrastructure (Continued)

#### **New Central Downtown Courthouse**

The existing Multnomah County Courthouse was built between 1909 and 1914 and is functionally and structurally obsolete. In-custody defendants use the same public hallways as court personnel, crime victims, and the general public and the unreinforced masonry walls do not meet current seismic codes. The Courthouse is also at capacity with no room for additional growth.

The County has partnered with the State of Oregon, as well as other stakeholders, to plan and design a new 17-floor, 44-courtroom courthouse at the corner of SW First Ave and SW Madison street, near the west end of the Hawthorne Bridge.

The new Courthouse is estimated to cost \$324.5 million and will be paid for jointly by Multnomah County and the State of Oregon. Legislation passed by the State of Oregon allows it to provide 50% of the construction cost for State court-related functions, subject to appropriation of funds from the State Legislature. The project assumes a total of \$125 million from the State.

The County is funding its share of the project with \$86.1 million of mostly one-time- only General Fund resources contributed in prior fiscal years plus another \$13.3 million in FY 2020 from the sale of the existing Courthouse (which closed in FY 2019). This additional amount fully funds the project and eliminates the need for a second bond sale. The first \$90 million of bonds were sold in December 2017. The Board also allocated \$10 million from the sale of the Morrison Bridgehead property to the project.

Debt payments will be covered by \$3.6 million of ongoing County General Fund resources set aside in the FY 2020 budget, as well a \$5 surcharge on Circuit Court parking and traffic violations legislatively authorized by HB 4093.

The new Multnomah County Central Courthouse is scheduled to open late Spring of 2020.

More information on the Courthouse can be found at: www.multco.us/central-courthouse

Investing in Infrastructure (Continued)

Investing in Information Technology

#### **Downtown Mental Health Resource Center**

On April 8, 2019, the County purchased the Bushong & Co Building at 333 SW Park Ave. The County also has the adjoining parking lot under contract to purchase. Together, these properties will provide a location for a Downtown Portland Mental Health Resource Center. Programing for the facility is currently under design, but it is anticipated to include peer support services, transitional housing for homeless people with behavioral health issues, as well as day center to assist people with finding housing and treatment services. Various construction options are also under consideration with opening of the facility not expected before the end of 2020.

#### **Enterprise Resource Planning (ERP) Replacement**

On January 1, 2019, the County went live with a new suite of ERP tools for business operations in human resources, finance and budget, procurement and contracting, and facilities management. This suite replaces the County's SAP ERP system, which was implemented in 1999. It also brings new, cloud-based functionality. This project first started with the County completing a review of its information systems, technology, and business needs in March 2015. An RFP was then released in November 2015, with the County selecting Workday as the system with Deloitte Consulting as the system integrator. Jaggaer was selected to support the County's source to settle needs, while IBM Tririga was selected to support Facilities asset management operations. The County's current Questica software was selected to continue to support budget operations.

The \$42.8 million implementation cost is financed over seven years with debt service covered by allocating costs to departments on a per FTE basis of \$1,323.

FY 2020 will be a transition year. On the project side, implementation of additional features, stabilization of systems, decommissioning of legacy systems, and archival of data will occur. On the operations side, business process owners will continue to take responsibility for day-to-day operations and support. The County will also be reviewing how the suite is functioning to determine ongoing resource needs and whether resources should be reallocated to reflect shifting functions and workloads across the County.

Investing in Information Technology (Continued)

#### Cybersecurity

In FY 2016, the County initiated a multi-year cyber security program to upgrade outdated technology, increase cyber security awareness, and implement tools for managing cloud-based data systems. In FY 2020, Cyber Security 2.0 is funded with \$468,000 to continue focusing on gaps and deficiencies as they are identified to protect the data the County holds and our IT systems that are critical to our day to operations. These actions include:

- Second Layer Authentication.
- Network Access Control for items such doors or heating or cooling systems which are attached to our networks.
- Implementing a Privileged Access and Identity Management solution to better manage and secure privileged accounts to meet the needs access control requirements for regulatory compliance.

#### **Corporate Broadband**

The County relies on a high-speed, broadband fiber network, the bulk of which is provided by the City of Portland on leased equipment and Comcast infrastructure. The 15-year old franchise agreement supporting this infrastructure and access expires in 2021. The County is exploring options for its corporate broadband infrastructure once the agreement expires. In FY 2019, the County commissioned an independent evaluation of the business case and to obtain recommendations. Currently the County is exploring forming a consortium with the City of Portland and potentially other jurisdictions. The FY 2020 budget sets aside \$2.0 million to begin this effort.

#### Juvenile Justice Center Health EMR

Health care provided by the County at its Juvenile Justice Center currently uses a paper-based medical record system and medication delivery is documented via paper. This is inefficient and the use of a non-electronic medical record poses potential challenges for legibility, accuracy, and continuity of care. The budget sets aside \$1.0 million to document the requirements for an Electronic Medical Record (EMR) system, conduct a procurement, and implement the selected solution. The County currently uses EPIC as its EMR within its other primary care locations. Unfortunately, the module of EPIC designed for an inpatient care setting does not scale well to the setting at the Juvenile Justice Center, thus the County anticipates selecting an alternate solution and integrating it with its EPIC solution.

# Budget Director's Message

# fy2020 proposed budget

Investing in Information Technology (Continued)

#### **Capital Project Management Software**

The County's Facilities group is currently managing its large Capital Improvement Program with an aging data and project management system that needs to be replaced to allow more efficient and effective management the county's infrastructure investments. Funding of \$1.0 million has been set aside to evaluate business requirements, procure a new system, and implement the selected system. The new system is expected to provide these capabilities:

- Develop program management plans to manage and allocate funds to projects for capital initiatives.
- Manage schedules by tracking and managing project activities.
- Manage resources assigned to project activities across various phases of the project lifecycle.
- Manage vendor engagement.
- Integrate data across the ERP software solutions for a consistent view of project details.
- Prepare, track & report on actuals vs planned costs.

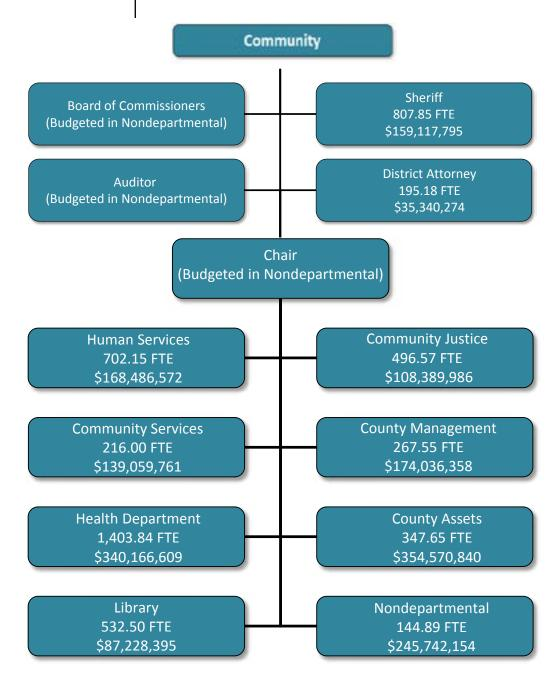
## Future Budget Pressure

While the County is experiencing sound economic growth, it is not immune to broader economic issues and will continue to face internal and external budget pressures in years to come. For example, today's budget decisions, such as the opening of a new facility, have an impact on future budgets. The following list is a brief outline of the budget pressures the County will monitor for impacts beyond FY 2020.

- Revenue The Business Income Tax is inherently volatile and will invariably
  decline during the next recession. Property tax, while relatively stable, is
  constitutionally limited in its growth rate. As inflation increases, costs are
  expected to grow faster than the County's core property tax revenue stream
  as the County is experiencing in FY 2020.
- Capital Investment and Debt The County is undertaking several major capital projects, such as replacement of the downtown Courthouse, with others in the future, such as the downtown Mental Health Resource Center or the Earthquake Ready Burnside Bridge. Board policy directs 50% of one-time-only funds (after contingencies and reserves are fully funded) for capital needs, which will cover a significant amount of the funding for these buildings. However, debt will still be required, and servicing that debt will put pressure on future budgets and reduce flexibility.
- Healthcare Costs While the rate of growth in County healthcare costs has been relatively modest in recent years, a return to previous rates of growth would put significant pressure on County costs.
- Pension and Post-Employment Benefit Costs While the County's pension and post-employment benefit funds are among the best funded in the country, the overturning of the 2013 PERS reforms added cost pressures.
   The PERS system is structurally dependent on stock market returns to fund a significant portion of its cost, so poor market returns may create additional budget pressures.
- Technology As technology becomes more prevalent in day-to-day County operations, the associated infrastructure and support costs also increase.
   The most problematic issue tends to be semi-routine replacements of IT applications. There is currently no ongoing funding stream to pay for these replacements or new technological investments.

# Multnomah County Organization Chart

Multnomah County delivers its services through 10 departments, including three managed by independently elected officials: Sheriff Mike Reese, District Attorney Rod Underhill, and County Auditor Jennifer McGurik. There are 5,114.18 full time equivalent (FTE) positions in this budget.



# Appreciation

This document is the outcome of many hours of hard work and analysis by County agencies and their staff, and I would like to thank these people for their contributions. Particularly, I want to thank the leadership in the Chair's Office: County Chair Deborah Kafoury; Chief of Staff Kim Melton; and Chief Operating Officer Marissa Madrigal. I also want to extend my appreciation to the department heads and constitutional officers, along with their budget teams and staff, for their hard work, cooperation and assistance.

Finally, I want to acknowledge the remarkable teamwork by the people in the Central Budget Office who were instrumental in putting this budget together: Shannon Gutierrez, Ching Hay, Dianna Kaady, Ashlye Manning, Wendy Polzin, Jeff Renfro, Chris Yager, and Trista Zugel-Bensel, and to the Evaluation and Research Unit: Jillian Girard, Anna Plumb, and Allison Sachet.

It is a privilege to work with the dedicated people who serve our County.

Mike Jaspin

# Financial Summaries

# fy2020 **proposed** budget

# **Table of Contents**

| Summary of Resources                           | 3-4  |
|--|------|
| Summary of Departmental Expenditures           | 5-6  |
| Summary of Departmental Requirements           |      |
| Fund Level Transactions                        |      |
| Property Tax Information                       | 9-10 |
| Property Tax Computation                       |      |
| Detail of Service Reimbursements Between Funds |      |
| Detail of Cash Transfers Between Funds         |      |
| Debt Amortization Schedule                     |      |

# Financial Summaries

fy2020 **proposed** budget

(this page intentionally left blank)

# **Summary** of **Resources**

# fy2020 proposed budget

| Fund                                |      | Beginning<br>Working<br>Capital | Taxes         | Intergovern-<br>mental | Licenses &<br>Permits | Service<br>Charges | Interest    | Other<br>Sources | Direct<br>Resources | Service<br>Reimburse-<br>ment | Cash<br>Transfers | Total<br>Resources |
|-------------------------------------|------|---------------------------------|---------------|------------------------|-----------------------|--------------------|-------------|------------------|---------------------|-------------------------------|-------------------|--------------------|
| General Fund                        | 1000 | \$94,944,472                    | \$435,119,766 | \$14,736,933           | \$14,375,443          | \$56,917,182       | \$3,621,600 | \$10,291,811     | \$630,007,207       | \$36,640,093                  | \$2,007,300       | \$668,654,600      |
| Road Fund                           | 1501 | 2,490,152                       | 7,050,000     | 58,867,161             | 70,000                | 157,550            | 250,000     | 21,500           | 68,906,363          | 366,140                       |                   | 69,272,503         |
| Bicycle Path Construction Fund      | 1503 | 362,133                         |               | 108,602                |                       |                    | 5,000       |                  | 475,735             |                               |                   | 475,735            |
| Recreation Fund                     | 1504 |                                 | 51,400        |                        |                       |                    |             |                  | 51,400              |                               |                   | 51,400             |
| Federal/State Program Fund          | 1505 | 3,755,806                       |               | 279,175,207            | 1,248,898             | 66,221,766         |             | 5,802,707        | 356,204,384         |                               |                   | 356,204,384        |
| County School Fund                  | 1506 | 200                             |               | 80,000                 |                       |                    | 100         |                  | 80,300              |                               |                   | 80,300             |
| Animal Control Fund                 | 1508 | 891,551                         |               |                        | 1,996,500             | 17,000             |             | 150,000          | 3,055,051           |                               |                   | 3,055,051          |
| Willamette River Bridge Fund        | 1509 | 2,731,821                       |               | 8,425,039              | 350,000               |                    |             |                  | 11,506,860          | 640,730                       |                   | 12,147,590         |
| Library Fund                        | 1510 |                                 |               | 88,922,557             |                       |                    |             |                  | 88,922,557          | 35,000                        |                   | 88,957,557         |
| Special Excise Taxes Fund           | 1511 | 37,381                          | 44,053,663    |                        |                       |                    | 3,000       |                  | 44,094,044          |                               |                   | 44,094,044         |
| Land Corner Preservation Fund       | 1512 | 2,319,206                       |               |                        |                       | 225,000            | 60,000      | 792,000          | 3,396,206           | 60,000                        |                   | 3,456,206          |
| Inmate Welfare Fund                 | 1513 | 100,988                         |               |                        |                       | 17,500             |             | 1,172,172        | 1,290,660           |                               |                   | 1,290,660          |
| Justice Services Special Ops Fund   | 1516 | 857,123                         |               | 20,000                 | 2,526,231             | 2,889,682          |             | 930,445          | 7,223,481           | 304,645                       |                   | 7,528,126          |
| Oregon Historical Society Levy Fund | 1518 | 75,000                          | 3,382,788     |                        |                       |                    | 3,000       |                  | 3,460,788           |                               |                   | 3,460,788          |
| Video Lottery Fund                  | 1519 | 952,109                         |               | 5,253,125              |                       |                    |             |                  | 6,205,234           |                               |                   | 6,205,234          |
| Supportive Housing Fund             | 1521 |                                 |               | 750,000                |                       |                    |             |                  | 750,000             |                               |                   | 750,000            |
| Capital Debt Retirement Fund        | 2002 | 6,005,326                       |               | 298,895                |                       |                    | 20,000      | 1,230,100        | 7,554,321           | 29,626,371                    |                   | 37,180,692         |
| PERS Bond Sinking Fund              | 2004 | 27,660,530                      |               |                        |                       |                    | 553,211     |                  | 28,213,741          | 25,257,070                    | 10,054,826        | 63,525,637         |
| Downtown Courthouse Capital Fund    | 2500 | 68,000,000                      |               | 37,842,337             |                       | 5,125,000          |             | 775,000          | 111,742,337         |                               |                   | 111,742,337        |
| Asset Replacement Revolving Fund    | 2503 | 120,471                         |               |                        |                       |                    | 7,200       |                  | 127,671             |                               |                   | 127,671            |
| Financed Projects Fund              | 2504 | 1,386,360                       |               |                        |                       |                    |             |                  | 1,386,360           |                               |                   | 1,386,360          |
| Library Capital Construction Fund   | 2506 | 2,700,000                       |               |                        |                       |                    |             |                  | 2,700,000           | 2,632,881                     |                   | 5,332,881          |
| Capital Improvement Fund            | 2507 | 24,583,521                      |               |                        |                       | 233,799            |             |                  | 24,817,320          | 4,898,969                     | 313,973           | 30,030,262         |
| Information Technology Capital Fund | 2508 | 2,373,765                       |               |                        |                       |                    |             |                  | 2,373,765           |                               | 3,468,020         | 5,841,785          |
| Asset Preservation Fund             | 2509 | 11,800,000                      |               |                        |                       | 170                |             |                  | 11,800,170          | 5,649,692                     | 193,838           | 17,643,700         |
| Health Headquarters Capital Fund    | 2510 | 7,500,000                       |               |                        |                       |                    |             |                  | 7,500,000           |                               |                   | 7,500,000          |
| Sellwood Bridge Replacement Fund    | 2511 | 9,277,562                       |               |                        | 11,650,000            |                    | 75,000      |                  | 21,002,562          |                               |                   | 21,002,562         |
| Hansen Building Replacement Fund    | 2512 | 4,255,896                       |               |                        |                       |                    |             |                  | 4,255,896           |                               |                   | 4,255,896          |

Summary of Resources continued on next page

# **Summary** of **Resources**

| Fund                                |      | Beginning<br>Working<br>Capital | Taxes         | Intergovern-<br>mental | Licenses &<br>Permits | Service<br>Charges | Interest    | Other<br>Sources | Direct<br>Resources | Service<br>Reimburse-<br>ment | Cash<br>Transfers | Total<br>Resources |
|-------------------------------------|------|---------------------------------|---------------|------------------------|-----------------------|--------------------|-------------|------------------|---------------------|-------------------------------|-------------------|--------------------|
| ERP Project Fund                    | 2513 | 6,500,000                       |               |                        |                       |                    |             |                  | 6,500,000           |                               |                   | 6,500,000          |
| Burnside Bridge Fund                | 2515 | 238,900                         |               |                        |                       |                    |             | 16,000,000       | 16,238,900          |                               | 508,779           | 16,747,679         |
| Behavioral Health Managed Care Fund | 3002 |                                 |               | 41,649,542             |                       |                    |             |                  | 41,649,542          |                               |                   | 41,649,542         |
| Risk Management Fund                | 3500 | 71,433,000                      |               |                        |                       | 20,400             | 1,574,200   | 14,615,680       | 87,643,280          | 117,019,276                   |                   | 204,662,556        |
| Fleet Management Fund               | 3501 | 1,084,932                       |               |                        |                       |                    | 16,000      |                  | 1,100,932           | 5,792,944                     |                   | 6,893,876          |
| Fleet Asset Replacement Fund        | 3502 | 6,279,480                       |               |                        |                       |                    | 85,000      |                  | 6,364,480           | 2,654,445                     |                   | 9,018,925          |
| Information Technology Fund         | 3503 | 7,500,360                       |               |                        |                       | 216,465            |             |                  | 7,716,825           | 60,971,370                    |                   | 68,688,195         |
| Mail Distribution Fund              | 3504 | 1,087,116                       |               |                        |                       |                    | 6,500       | 1,000            | 1,094,616           | 3,360,936                     |                   | 4,455,552          |
| Facilities Management Fund          | 3505 | 3,600,000                       |               |                        |                       | 2,156,986          |             | 50,000           | 5,806,986           | 62,297,806                    | 185,000           | 68,289,792         |
| Total All Funds                     |      | 372,905,161                     | \$489,657,617 | \$536,129,398          | \$32,217,072          | \$134,198,500      | \$6,279,811 | \$51,832,415     | \$1,623,219,974     | \$358,208,368                 | \$16,731,736      | \$1,998,160,078    |

# **Summary** of **Departmental** Expenditures

# fy2020 proposed budget

| Fund                                |      | Nond         | District<br>Attorney | Human<br>Services | Health        | Community<br>Justice | Sheriff       | County<br>Management | County<br>Assets | Library    | Community<br>Services | Total<br>Department<br>Expenditure |
|-------------------------------------|------|--------------|----------------------|-------------------|---------------|----------------------|---------------|----------------------|------------------|------------|-----------------------|------------------------------------|
| General Fund                        | 1000 | \$60,718,618 | \$28,393,441         | \$54,726,596      | \$150,741,502 | \$73,758,866         | \$140,084,854 | \$45,812,331         | \$8,338,627      |            | \$17,865,812          | \$580,440,647                      |
| Road Fund                           | 1501 |              |                      |                   |               |                      |               |                      |                  |            | 69,272,503            | 69,272,503                         |
| Bicycle Path Construction Fund      | 1503 |              |                      |                   |               |                      |               |                      |                  |            | 475,735               | 475,735                            |
| Recreation Fund                     | 1504 |              |                      |                   |               |                      |               | 51,400               |                  |            |                       | 51,400                             |
| Federal/State Program Fund          | 1505 | 42,341,735   | 6,939,710            | 113,759,976       | 147,775,565   | 32,634,239           | 12,218,159    |                      |                  |            | 535,000               | 356,204,384                        |
| County School Fund                  | 1506 | 80,300       |                      |                   |               |                      |               |                      |                  |            |                       | 80,300                             |
| Animal Control Fund                 | 1508 |              |                      |                   |               |                      |               |                      |                  |            | 816,880               | 816,880                            |
| Willamette River Bridge Fund        | 1509 |              |                      |                   |               |                      |               |                      |                  |            | 11,638,811            | 11,638,811                         |
| Library Fund                        | 1510 |              |                      |                   |               |                      |               |                      |                  | 87,228,395 |                       | 87,228,395                         |
| Special Excise Taxes Fund           | 1511 | 44,094,044   |                      |                   |               |                      |               |                      |                  |            |                       | 44,094,044                         |
| Land Corner Preservation Fund       | 1512 |              |                      |                   |               |                      |               |                      |                  |            | 1,998,284             | 1,998,284                          |
| Inmate Welfare Fund                 | 1513 |              |                      |                   |               |                      | 1,290,660     |                      |                  |            |                       | 1,290,660                          |
| Justice Services Special Ops Fund   | 1516 |              | 7,123                |                   |               | 1,996,881            | 5,524,122     |                      |                  |            |                       | 7,528,126                          |
| Oregon Historical Society Levy Fund | 1518 | 3,460,788    |                      |                   |               |                      |               |                      |                  |            |                       | 3,460,788                          |
| Video Lottery Fund                  | 1519 | 4,829,923    |                      |                   |               |                      |               |                      | 300,000          |            | 550,000               | 5,679,923                          |
| Supportive Housing Fund             | 1521 | 750,000      |                      |                   |               |                      |               |                      |                  |            |                       | 750,000                            |
| Capital Debt Retirement Fund        | 2002 | 32,307,766   |                      |                   |               |                      |               |                      |                  |            |                       | 32,307,766                         |
| PERS Bond Sinking Fund              | 2004 | 50,656,450   |                      |                   |               |                      |               |                      |                  |            |                       | 50,656,450                         |
| Downtown Courthouse Capital Fund    | 2500 |              |                      |                   |               |                      |               | 59,241               | 111,683,096      |            |                       | 111,742,337                        |
| Asset Replacement Revolving Fund    | 2503 |              |                      |                   |               |                      |               |                      | 127,671          |            |                       | 127,671                            |
| Financed Projects Fund              | 2504 |              |                      |                   |               |                      |               | 1,386,360            |                  |            |                       | 1,386,360                          |
| Library Capital Construction Fund   | 2506 |              |                      |                   |               |                      |               |                      | 5,332,881        |            |                       | 5,332,881                          |
| Capital Improvement Fund            | 2507 |              |                      |                   |               |                      |               |                      | 30,030,262       |            |                       | 30,030,262                         |
| Information Technology Capital Fund | 2508 |              |                      |                   |               |                      |               |                      | 5,841,785        |            |                       | 5,841,785                          |
| Asset Preservation Fund             | 2509 |              |                      |                   |               |                      |               |                      | 17,643,700       |            |                       | 17,643,700                         |
| Health Headquarters Capital Fund    | 2510 |              |                      |                   |               |                      |               |                      | 7,500,000        |            |                       | 7,500,000                          |
| Sellwood Bridge Replacement Fund    | 2511 |              |                      |                   |               |                      |               |                      |                  |            | 21,002,562            | 21,002,562                         |
| Hansen Building Replacement Fund    | 2512 |              |                      |                   |               |                      |               |                      | 4,255,896        |            |                       | 4,255,896                          |

Summary of Departmental Expenditures continued on next page

# **Summary** of **Departmental** Expenditures

| Fund                                   | Nond       | District<br>Attorney | Human<br>Services | Health        | Community<br>Justice | Sheriff       | County<br>Management | County<br>Assets | Library      | Community<br>Services | Total<br>Department<br>Expenditure |
|--|------------|----------------------|-------------------|---------------|----------------------|---------------|----------------------|------------------|--------------|-----------------------|------------------------------------|
| ERP Project Fund 25                    | 13         |                      |                   |               |                      |               |                      | 6,500,000        |              |                       | 6,500,000                          |
| Burnside Bridge Fund 25                | 15         |                      |                   |               |                      |               |                      |                  |              | 14,904,174            | 14,904,174                         |
| Behavioral Health Managed Care Fund 30 | 02         |                      |                   | 41,649,542    |                      |               |                      |                  |              |                       | 41,649,542                         |
| Risk Management Fund 35                | 00 6,502,  | 30                   |                   |               |                      |               | 126,727,026          |                  |              |                       | 133,229,556                        |
| Fleet Management Fund 35               | 01         |                      |                   |               |                      |               |                      | 6,493,876        |              |                       | 6,493,876                          |
| Fleet Asset Replacement Fund 35        | 02         |                      |                   |               |                      |               |                      | 9,018,925        |              |                       | 9,018,925                          |
| Information Technology Fund 35         | 03         |                      |                   |               |                      |               |                      | 67,220,175       |              |                       | 67,220,175                         |
| Mail Distribution Fund 35              | 04         |                      |                   |               |                      |               |                      | 4,255,552        |              |                       | 4,255,552                          |
| Facilities Management Fund 35          | 05         |                      |                   |               |                      |               |                      | 67,452,563       |              |                       | 67,452,563                         |
| Total All Funds                        | \$245,742, | 54 \$35,340,274      | \$168,486,572     | \$340,166,609 | \$108,389,986        | \$159,117,795 | \$174,036,358        | \$351,995,009    | \$87,228,395 | \$139,059,761         | \$1,809,562,913                    |

# **Summary** of **Departmental** Requirements

| Department               | Personnel<br>Services | Contractual<br>Services | Materials &<br>Services | Principal &<br>Interest | Capital<br>Outlay | Total Direct<br>Expenditure | Service<br>Reimbursements* | Total<br>Spending | FTE      |
|--------------------------|-----------------------|-------------------------|-------------------------|-------------------------|-------------------|-----------------------------|----------------------------|-------------------|----------|
| Nondepartmental          | \$22,993,329          | \$148,995,440           | \$1,739,396             | \$57,499,766            | \$0               | \$231,227,931               | \$14,514,223               | \$245,742,154     | 144.89   |
| District Attorney        | 29,063,285            | 1,126,764               | 1,002,150               | 0                       | 45,000            | 31,237,199                  | 4,103,075                  | 35,340,274        | 195.18   |
| County Human<br>Services | 77,532,082            | 64,643,690              | 2,024,278               | 0                       | 0                 | 144,200,050                 | 24,286,522                 | 168,486,572       | 702.15   |
| Health                   | 187,998,797           | 80,383,190              | 24,803,719              | 0                       | 780,000           | 293,965,706                 | 46,200,903                 | 340,166,609       | 1,403.84 |
| Community Justice        | 65,158,128            | 21,736,934              | 2,186,826               | 0                       | 825,000           | 89,906,888                  | 18,483,098                 | 108,389,986       | 496.57   |
| Sheriff                  | 126,599,474           | 992,246                 | 8,781,903               | 0                       | 998,970           | 137,372,593                 | 21,745,202                 | 159,117,795       | 807.85   |
| County<br>Management     | 38,488,763            | 7,632,255               | 121,259,814             | 0                       | 0                 | 167,380,832                 | 6,655,526                  | 174,036,358       | 267.55   |
| County Assets            | 58,537,456            | 197,488,655             | 49,674,458              | 0                       | 15,687,474        | 321,388,043                 | 30,606,966                 | 351,995,009       | 347.65   |
| Library                  | 55,987,446            | 1,586,709               | 11,350,771              | 0                       | 20,000            | 68,944,926                  | 18,283,469                 | 87,228,395        | 532.50   |
| Community<br>Services    | 27,922,434            | 61,205,825              | 3,685,677               | 3,016,200               | 21,052,407        | 116,882,543                 | 22,177,218                 | 139,059,761       | 216.00   |
| Total                    | \$690,281,194         | \$585,791,708           | \$226,508,992           | \$60,515,966            | \$39,408,851      | \$1,602,506,711             | \$207,056,202              | \$1,809,562,913   | 5,114.18 |

<sup>\*</sup>Excludes personnel related service reimbursements

# Fund Level Transactions

| Fund                                   |      | Total<br>Department<br>Expenditure | Cash<br>Transfers | Contingency  | Unappropriated<br>Balance | Total<br>Requirements |
|--|------|------------------------------------|-------------------|--------------|---------------------------|-----------------------|
| General Fund                           | 1000 | \$580,440,647                      | \$10,510,664      | \$29,803,750 | \$47,899,539              | \$668,654,600         |
| Road Fund                              | 1501 | 69,272,503                         | 0                 | 0            | 0                         | 69,272,503            |
| Bicycle Path Construction Fund         | 1503 | 475,735                            |                   |              |                           | 475,735               |
| Recreation Fund                        | 1504 | 51,400                             |                   |              |                           | 51,400                |
| Federal/State Program Fund             | 1505 | 356,204,384                        |                   |              |                           | 356,204,384           |
| County School Fund                     | 1506 | 80,300                             |                   |              |                           | 80,300                |
| Animal Control Fund                    | 1508 | 816,880                            | 2,007,300         | 230,871      | 0                         | 3,055,051             |
| Willamette River Bridge Fund           | 1509 | 11,638,811                         | 508,779           | 0            | 0                         | 12,147,590            |
| Library Fund                           | 1510 | 87,228,395                         | 1,729,162         | 0            | 0                         | 88,957,557            |
| Special Excise Taxes Fund              | 1511 | 44,094,044                         |                   |              |                           | 44,094,044            |
| Land Corner Preservation Fund          | 1512 | 1,998,284                          |                   | 0            | 1,457,922                 | 3,456,206             |
| Inmate Welfare Fund                    | 1513 | 1,290,660                          |                   |              |                           | 1,290,660             |
| Justice Services Special Ops Fund      | 1516 | 7,528,126                          |                   |              |                           | 7,528,126             |
| Oregon Historical Society Levy Fund    | 1518 | 3,460,788                          |                   |              |                           | 3,460,788             |
| Video Lottery Fund                     | 1519 | 5,679,923                          |                   | 525,311      | 0                         | 6,205,234             |
| Supportive Housing Fund                | 1521 | 750,000                            |                   |              |                           | 750,000               |
| Capital Debt Retirement Fund           | 2002 | 32,307,766                         | 0                 | 0            | 4,872,926                 | 37,180,692            |
| PERS Bond Sinking Fund                 | 2004 | 50,656,450                         |                   | 0            | 12,869,187                | 63,525,637            |
| Downtown Courthouse Capital Fund       | 2500 | 111,742,337                        |                   |              |                           | 111,742,337           |
| Asset Replacement Revolving Fund       | 2503 | 127,671                            |                   |              |                           | 127,671               |
| Financed Projects Fund                 | 2504 | 1,386,360                          |                   |              |                           | 1,386,360             |
| Library Capital Construction Fund      | 2506 | 5,332,881                          |                   |              |                           | 5,332,881             |
| Capital Improvement Fund               | 2507 | 30,030,262                         |                   |              |                           | 30,030,262            |
| Information Technology Capital Fund    | 2508 | 5,841,785                          |                   |              |                           | 5,841,785             |
| Asset Preservation Fund                | 2509 | 17,643,700                         |                   |              |                           | 17,643,700            |
| Health Headquarters Capital Fund       | 2510 | 7,500,000                          |                   |              |                           | 7,500,000             |
| Sellwood Bridge Replacement Fund       | 2511 | 21,002,562                         |                   |              |                           | 21,002,562            |
| Hansen Building Replacement Fund       | 2512 | 4,255,896                          |                   |              |                           | 4,255,896             |
| ERP Project Fund                       | 2513 | 6,500,000                          |                   |              |                           | 6,500,000             |
| Burnside Bridge Fund                   | 2515 | 14,904,174                         | 0                 | 0            | 1,843,505                 | 16,747,679            |
| Behavioral Health Managed Care<br>Fund | 3002 | 41,649,542                         |                   |              |                           | 41,649,542            |
| Risk Management Fund                   | 3500 | 133,229,556                        | 0                 | 10,715,000   | 60,718,000                | 204,662,556           |
| Fleet Management Fund                  | 3501 | 6,493,876                          | 0                 | 400,000      | 0                         | 6,893,876             |
| Fleet Asset Replacement Fund           | 3502 | 9,018,925                          |                   |              |                           | 9,018,925             |
| Information Technology Fund            | 3503 | 67,220,175                         | 1,468,020         | 0            | 0                         | 68,688,195            |
| Mail Distribution Fund                 | 3504 | 4,255,552                          | 0                 | 200,000      | 0                         | 4,455,552             |
| Facilities Management Fund             | 3505 | 67,452,563                         | 507,811           | 329,418      | 0                         | 68,289,792            |
| Total All Funds                        |      | \$1,809,562,913                    | \$16,731,736      | \$42,204,350 | \$129,661,079             | \$1,998,160,078       |

# Tax Information

Permanent Tax Rate

Exemptions

Local Property
Tax Option

Property tax administration, governed by the Oregon Constitution, State tax laws, and regulations of the Department of Revenue, includes the assessment, equalization, levy, and collection of taxes. A tax limitation measure ("Measure 50") affecting property tax collections was approved by the voters in the May 1997 special election. This legislation changed the property tax administration system substantially, with changes to levy rates, assessments and equalization.

Each local taxing district which imposed operating ad valorem taxes in FY 1998 received a permanent tax rate. The rate was calculated by dividing the total operating ad valorem taxes imposed by the County in FY 1998 (reduced by an average of approximately 17% statewide) by the property's AV. Measure 50 prohibits increases in permanent tax rates. Permanent tax rates are subject to the Measure 5 limitations. The County's permanent tax rate is \$4.3434 per \$1,000 Assessed Value.

Measure 50 exempted from its limitations taxes levied to pay voter-approved general obligation bonds. Levies to pay general obligation bonds are also exempt from the Measure 5 limitations. Measure 50 also exempted the following levies, which are subject to Measure 5 limitations:

- Levies to pay bonds and other borrowings, if they were made before December 5, 1996, and were secured by a pledge or explicit commitment of ad valorem property taxes or a covenant to levy or collect ad valorem property taxes.
- 2. Certain local government pension levies.

The County has no levies of the types described in paragraphs 1 and 2, above.

Local governments are able to override Measure 50 for limited-term local option levies subject to voter approval under the participation requirements discussed below. Local option levies may last up to five years for any purpose or ten years for capital projects.

Local option levies are subject to "special compression" under Measure 5. If operating taxes for non-school purposes exceed Measure 5's \$10/\$1,000 limit, local option levies are reduced first to bring operating taxes into compliance with this limit. This means that local option levies can be entirely displaced by future approval of permanent rate levies for new governments, or by urban renewal and the City of Portland's pension levy.

Measure 50, which passed in 1997, requires that local option levies be approved by a majority of the voters at a general election in an even-numbered year or at any other election in which not less than 50% of the registered voters cast a ballot. For example, voters approved an extension of the Library Levy in the May, 2002 election but less than 50% of the registered voters cast a ballot. Therefore, the Library Levy failed. Subsequently the County resubmitted the Library Local Option to voters in November 2002 and the measure passed.

Voter Participation

General
Obligation
Bonded
Indebtedness

Tax Collection

In November 2008, voters passed Measure 56 which eliminated the voter turnout requirement for property tax elections held in May and November but keeps the voter turnout requirement for elections at any other time (50% of qualified voters must vote and a majority of those voters have to approve the property tax measure). As a result, for May and November elections, local property tax measures become law when approved by a majority of voters.

Levies to pay the following general obligation bonds are exempt from the limitations of Measure 50 and Measure 5:

- 1. General obligation bonds authorized by the Oregon Constitution;
- 2. General obligation bonds issued on/before November 6, 1990; or
- 3. General obligation bonds for capital construction/improvements; and
  - if issued after November 6, 1990, and approved prior to December 5, 1996, by a majority of voters; or
  - if approved after December 5, 1996, in accordance with Measure 50's voter participation requirements, or bonds issued to refund the preceding bonds.

The County Tax Collector extends authorized levies, computes tax rates, bills and collects all taxes, and makes periodic remittances of collections to levying units. Tax collectors calculate public school and local government taxes separately, calculating any tax rate reductions to comply with tax limitation law, and developing percentage distribution schedules. The tax collector then reports to each taxing district within five days the amount of taxes imposed.

Tax collections are segregated into two pools, (1) public schools and (2) local governments. Each taxing body shares in its pool on the basis of its tax rate (adjusted to tax limitation rate caps), regardless of the actual collection within each taxing body. Therefore the amount for each taxing body becomes a pro rata share of the total tax collection record of all taxing bodies within the County. Thus, an overall collection rate of 90% of the countywide levy indicates a 90 percent tax levy collection for each taxing body.

The tax year (fiscal year) for all property starts July 1 and ends June 30 of the following year. The assessment date for the tax year starting July 1 is January 1 of the same calendar year. Tax payments are due November 15. Under the partial payment schedule a one third payment is due November 15, February 15, and May 15. If full by November 15, a 3% discount is allowed; if two-thirds are paid by November 15, a 2% discount is allowed. For late payments, interest accrues at a rate of 1.33% per month. Property is subject to foreclosure proceedings three years after the tax due date.

A Senior Citizen Property Tax Deferral Program allows homeowners to defer taxes until death or the sale of the home. Qualifications include a minimum age of 62 and household income less than \$43,500. Certain other requirements apply. Taxes are paid by the State, which obtains a lien on the property and accrues interest at 6% compounded annually. More information can be found at www.oregon.gov/dor/deferral.

4,074,696

329,818,626

(13,278,661)

(15,050,665)

\$301,489,300

4,227,497

338,601,636

(12,977,905)

(15,304,315)

\$310,319,416

3,933,105

317,191,265

(12,899,478)

(14,196,340)

\$290,095,447

| GENERAL FUND (1000)                         |  |                         |                 |               |  |  |  |  |
|---|--|-------------------------|-----------------|---------------|--|--|--|--|
| Т   | Taxes From Permanent Rate - Fiscal Year Ending June 30, 2019 |                         |                 |               |  |  |  |  |
|   | Plu  | us Estimated Assesse    | d Value Growth  | 11,258,327    |  |  |  |  |
|   | TOTAL  | . GENERAL FUND P        | ROPERTY TAX     | \$334,374,139 |  |  |  |  |
|   |  |                         |                 |               |  |  |  |  |
| Ta  | axes From Permanent Ra                                       | te - Fiscal Year Ending | g June 30, 2020 | \$334,374,139 |  |  |  |  |
|   | Less amount exceeding  | shared 1% Constituti    | onal Limitation | (12,238,093)  |  |  |  |  |
|   | Less delinquen   | cies and discounts or   | n amount billed | (15,140,394)  |  |  |  |  |
|   | TOTAL A  | AVAILABLE FOR AP        | PROPRIATION     | \$306,995,652 |  |  |  |  |
|   |  |                         |                 |               |  |  |  |  |
| OREGON HISTORICAL SOCIETY                   | LEVY (1518)  |                         |                 |               |  |  |  |  |
|   | 5-year Local Option Levy - Fiscal Year ending June 30, 2020  |                         |                 |               |  |  |  |  |
|   | Less amount exceeding  | shared 1% Constituti    | onal Limitation | (739,812)     |  |  |  |  |
|   | Less delinquen   | cies and discounts or   | n amount billed | (163,921)     |  |  |  |  |
|   | TOTAL A  | AVAILABLE FOR AP        | PROPRIATION     | \$3,323,764   |  |  |  |  |
|   |  |                         |                 |               |  |  |  |  |
| TAX LEVY ANALYSIS                           |  |                         |                 |               |  |  |  |  |
|   | ACTUAL   | ACTUAL                  | BUDGET          | BUDGET        |  |  |  |  |
|   | 2016-17  | 2017-18                 | 2018-19         | 2019-20       |  |  |  |  |
| Permanent Rate Levy - Subject to \$10 Limit | \$299,019,204  | \$313,258,160           | \$325,743,930   | \$334,374,139 |  |  |  |  |

3,781,902

302,801,105

(12,190,883)

(6,658,742)

\$283,951,480

Total Proposed Levy

Loss due to 1% limitation

Loss in appropriation due to

discounts and delinquencies

OHS Local Option Levy - Subject to \$10 Limit

| Average property tax discount                                   | 2.35% |
|---|-------|
| Property tax delinquency rate                                   | 2.35% |
| Average valuation change (Based on July - January Value Growth) | 3.50% |

### PERS Bond Salary Related Expense (60130)

Paid to the PERS Bond Sinking Fund (2004) to retire debt issued to pre-fund the County's unfunded liability and to support ongoing costs associated with PERS.

|  | Subtotal (Depts) | Total Fund   |
|--|------------------|--------------|
| General Fund                                 |                  | \$13,540,483 |
| NONDEPARTMENTAL                              | 572,134          |              |
| DISTRICT ATTORNEY                            | 926,342          |              |
| COUNTY HUMAN SERVICES                        | 677,933          |              |
| HEALTH DEPARTMENT                            | 3,830,419        |              |
| COMMUNITY JUSTICE                            | 1,554,472        |              |
| SHERIFF'S OFFICE                             | 4,038,152        |              |
| COUNTY MANAGEMENT                            | 1,250,211        |              |
| COUNTY ASSETS                                | 272,055          |              |
| COMMUNITY SERVICES                           | 418,766          |              |
| Road Fund                                    |                  | 345,918      |
| Federal/State Program Fund                   |                  | 6,146,515    |
| NONDEPARTMENTAL                              | 96,000           |              |
| DISTRICT ATTORNEY                            | 188,746          |              |
| COUNTY HUMAN SERVICES                        | 2,186,598        |              |
| HEALTH DEPARTMENT                            | 2,555,498        |              |
| COMMUNITY JUSTICE                            | 727,077          |              |
| SHERIFF'S OFFICE                             | 392,596          |              |
| Animal Control Fund                          |                  | 159          |
| Willamette River Bridge Fund                 |                  | 191,495      |
| Library Fund                                 |                  | 1,966,890    |
| Land Corner Preservation Fund                |                  | 56,186       |
| Inmate Welfare Fund                          |                  | 16,073       |
| Justice Services Special Ops Fund            |                  | 204,487      |
| COMMUNITY JUSTICE                            | 55,244           |              |
| SHERIFF'S OFFICE                             | 149,243          |              |
| Video Lottery Fund                           |                  | 4,777        |
| Downtown Courthouse Capital Fund             |                  | 8,986        |
| COUNTY MANAGEMENT                            | 2,107            |              |
| COUNTY ASSETS                                | 6,878            |              |
| Capital Improvement Fund                     |                  | 17,211       |
| Information Technology Capital Fund          |                  | 7,927        |
| Asset Preservation Fund                      |                  | 21,515       |
| ERP Project Fund                             |                  | 17,123       |
| Burnside Bridge Fund                         |                  | 1,519        |
| Behavioral Health Managed Care Fund          |                  | 557,592      |
| Risk Management Fund                         |                  | 348,972      |
| NONDEPARTMENTAL                              | 216,049          |              |
| COUNTY MANAGEMENT                            | 132,922          |              |
| Fleet Management Fund                        |                  | 55,870       |
| Information Technology Fund                  |                  | 1,149,590    |
| Mail Distribution Fund                       |                  | 43,552       |
| Facilities Management Fund                   |                  | 554,230      |
| Total Payments to the PERS Bond Sinking Fund |                  | \$25,257,070 |

## Insurance Benefits (60140/60145)

Paid to the Risk Management Fund (3500) to cover worker's compensation, active and retiree healthcare, life, unemployment, liability, and long-term disability insurance.

|  | Subtotal (Depts) | Total Fund    |
|--|------------------|---------------|
| General Fund                               |                  | \$59,245,981  |
| NONDEPARTMENTAL                            | 2,207,658        |               |
| DISTRICT ATTORNEY                          | 3,613,489        |               |
| COUNTY HUMAN SERVICES                      | 3,147,934        |               |
| HEALTH DEPARTMENT                          | 16,585,969       |               |
| COMMUNITY JUSTICE                          | 7,299,965        |               |
| SHERIFF'S OFFICE                           | 17,512,069       |               |
| COUNTY MANAGEMENT                          | 5,648,060        |               |
| COUNTY ASSETS                              | 1,130,761        |               |
| COMMUNITY SERVICES                         | 2,100,076        |               |
| Road Fund                                  |                  | 1,609,709     |
| Federal/State Program Fund                 |                  | 31,318,930    |
| NONDEPARTMENTAL                            | 483,574          |               |
| DISTRICT ATTORNEY                          | 925,072          |               |
| COUNTY HUMAN SERVICES                      | 11,831,443       |               |
| HEALTH DEPARTMENT                          | 12,865,789       |               |
| COMMUNITY JUSTICE                          | 3,558,722        |               |
| SHERIFF'S OFFICE                           | 1,654,330        |               |
| Willamette River Bridge Fund               |                  | 870,673       |
| Library Fund                               |                  | 11,213,621    |
| Land Corner Preservation Fund              |                  | 249,041       |
| Inmate Welfare Fund                        |                  | 93,692        |
| Justice Services Special Ops Fund          |                  | 960,244       |
| COMMUNITY JUSTICE                          | 259,507          |               |
| SHERIFF'S OFFICE                           | 700,737          |               |
| Video Lottery Fund                         |                  | 21,707        |
| Downtown Courthouse Capital Fund           |                  | 41,859        |
| COUNTY MANAGEMENT                          | 10,739           |               |
| COUNTY ASSETS                              | 31,120           |               |
| Capital Improvement Fund                   |                  | 95,659        |
| Information Technology Capital Fund        |                  | 25,470        |
| Asset Preservation Fund                    |                  | 113,355       |
| ERP Project Fund                           |                  | 52,304        |
| Burnside Bridge Fund                       |                  | 5,750         |
| Behavioral Health Managed Care Fund        |                  | 2,629,305     |
| Risk Management Fund                       |                  | 1,176,631     |
| NONDEPARTMENTAL                            | 655,954          |               |
| COUNTY MANAGEMENT                          | 520,677          |               |
| Fleet Management Fund                      |                  | 285,040       |
| Information Technology Fund                |                  | 4,372,320     |
| Mail Distribution Fund                     |                  | 275,905       |
| Facilities Management Fund                 |                  | 2,374,447     |
| Total Payments to the Risk Management Fund |                  | \$117,031,643 |

**Behavioral Health Managed Care Fund** 

**Total Payments to the General Fund for Indirect Costs** 

1,730,901

\$30,676,874

| Indirect Costs (60350)  |           |             |
|---|-----------|-------------|
| Paid to the General Fund (1000) to cover the admit<br>costs billed to grants and other dedicated revenues |           |             |
|   | Subtotal  | Total Fund  |
|   | (Depts)   |             |
| General Fund (FQHC)   |           | \$4,737,938 |
| HEALTH DEPARTMENT   | 4,726,959 |             |
| COMMUNITY JUSTICE   | 10,979    |             |
| Road Fund   |           | 996,285     |
| Recreation Fund   |           | 1,400       |
| Federal/State Program Fund  |           | 20,156,974  |
| NONDEPARTMENTAL   | 29,620    |             |
| DISTRICT ATTORNEY   | 692,334   |             |
| COUNTY HUMAN SERVICES   | 8,284,618 |             |
| HEALTH DEPARTMENT   | 6,773,274 |             |
| COMMUNITY JUSTICE   | 3,186,996 |             |
| SHERIFF'S OFFICE  | 1,190,132 |             |
| Willamette River Bridge Fund  |           | 552,186     |
| Library Fund  |           | 1,494,865   |
| Land Corner Preservation Fund   |           | 183,560     |
| Inmate Welfare Fund   |           | 55,263      |
| Justice Services Special Ops Fund   |           | 760,002     |
| COMMUNITY JUSTICE   | 262,548   | ,           |
| SHERIFF'S OFFICE  | 497,454   |             |
| Oregon Historical Society Levy Fund   | ,         | 7.500       |

### **Telecommunication Costs (60370)**

Paid to the Information Technology Fund (3503) to cover the costs of services provided by the County-owned telecommunications system.

|   | 6 1 1 1 1 1 2 1 1 |             |
|---|-------------------|-------------|
|   | Subtotal (Depts)  | Total Fund  |
| General Fund                                      |                   | \$2,255,011 |
| NONDEPARTMENTAL                                   | 124,420           |             |
| DISTRICT ATTORNEY                                 | 128,427           |             |
| COUNTY HUMAN SERVICES                             | 163,642           |             |
| HEALTH DEPARTMENT                                 | 707,270           |             |
| COMMUNITY JUSTICE                                 | 606,150           |             |
| SHERIFF'S OFFICE                                  | 243,678           |             |
| COUNTY MANAGEMENT                                 | 154,160           |             |
| COUNTY ASSETS                                     | 40,406            |             |
| COMMUNITY SERVICES                                | 86,858            |             |
| Road Fund   |                   | 53,009      |
| Federal/State Program Fund                        |                   | 1,275,988   |
| NONDEPARTMENTAL                                   | 5,030             |             |
| DISTRICT ATTORNEY                                 | 16,326            |             |
| COUNTY HUMAN SERVICES                             | 590,856           |             |
| HEALTH DEPARTMENT                                 | 663,776           |             |
| Willamette River Bridge Fund                      |                   | 31,401      |
| Library Fund                                      |                   | 241,825     |
| Land Corner Preservation Fund                     |                   | 6,170       |
| Inmate Welfare Fund                               |                   | 11,928      |
| Justice Services Special Ops Fund                 |                   | 3,408       |
| Video Lottery Fund                                |                   | 495         |
| Downtown Courthouse Capital Fund                  |                   | 3,225       |
| Capital Improvement Fund                          |                   | 4,958       |
| Asset Preservation Fund                           |                   | 4,958       |
| Behavioral Health Managed Care Fund               |                   | 116,877     |
| Risk Management Fund                              |                   | 35,705      |
| NONDEPARTMENTAL                                   | 16,935            |             |
| COUNTY MANAGEMENT                                 | 18,770            |             |
| Fleet Management Fund                             |                   | 7,534       |
| Mail Distribution Fund                            |                   | 8,888       |
| Facilities Management Fund                        |                   | 112,308     |
| Total Payments to the Information Technology Fund |                   | \$4,173,688 |

## **Data Processing Costs (60380)**

Paid to the Information Technology Fund (3503) to cover the costs of developing, maintaining, and operating computer systems.

|   | Subtotal (Depts) | Total Fund   |
|---|------------------|--------------|
| General Fund                                      |                  | \$30,048,731 |
| NONDEPARTMENTAL                                   | 2,009,722        |              |
| DISTRICT ATTORNEY                                 | 1,270,381        |              |
| COUNTY HUMAN SERVICES                             | 1,808,991        |              |
| HEALTH DEPARTMENT                                 | 7,388,333        |              |
| COMMUNITY JUSTICE                                 | 7,128,833        |              |
| SHERIFF'S OFFICE                                  | 5,045,613        |              |
| COUNTY MANAGEMENT                                 | 3,321,800        |              |
| COUNTY ASSETS                                     | 654,072          |              |
| COMMUNITY SERVICES                                | 1,420,986        |              |
| Road Fund   |                  | 718,810      |
| Federal/State Program Fund                        |                  | 14,678,159   |
| NONDEPARTMENTAL                                   | 44,709           |              |
| DISTRICT ATTORNEY                                 | 83,970           |              |
| COUNTY HUMAN SERVICES                             | 6,201,674        |              |
| HEALTH DEPARTMENT                                 | 8,347,806        |              |
| Willamette River Bridge Fund                      |                  | 510,508      |
| Library Fund                                      |                  | 7,199,657    |
| Land Corner Preservation Fund                     |                  | 130,165      |
| Capital Improvement Fund                          |                  | 52,560       |
| Asset Preservation Fund                           |                  | 52,560       |
| ERP Project Fund                                  |                  | 11,680       |
| Behavioral Health Managed Care Fund               |                  | 1,187,359    |
| Risk Management Fund                              |                  | 490,197      |
| NONDEPARTMENTAL                                   | 240,845          |              |
| COUNTY MANAGEMENT                                 | 249,352          |              |
| Fleet Management Fund                             |                  | 187,069      |
| Mail Distribution Fund                            |                  | 163,685      |
| Facilities Management Fund                        |                  | 1,366,542    |
| Total Payments to the Information Technology Fund |                  | \$56,797,682 |

### Motor Pool (60410)

Paid to the Fleet Management Fund (3501) and the Fleet Asset Replacement Fund (3502) to cover the use and maintenance of County-owned vehicles, including both cars and vans for transportation and heavy equipment used in road construction.

|   | Subtotal (Depts) | Total Fund  |
|---|------------------|-------------|
| General Fund                                | ountotal (Depto) | \$4,575,231 |
| NONDEPARTMENTAL                             | 42,885           | Ţ 1,010,E0  |
| DISTRICT ATTORNEY                           | 76,272           |             |
| COUNTY HUMAN SERVICES                       | 140,925          |             |
| HEALTH DEPARTMENT                           | 296,004          |             |
| COMMUNITY JUSTICE                           | 641,381          |             |
| SHERIFF'S OFFICE                            | 3,039,227        |             |
| COUNTY MANAGEMENT                           | 24,199           |             |
| COUNTY ASSETS                               | 308              |             |
| COMMUNITY SERVICES                          | 314,030          |             |
| Road Fund                                   |                  | 1,462,189   |
| Federal/State Program Fund                  |                  | 919,142     |
| NONDEPARTMENTAL                             | 600              |             |
| DISTRICT ATTORNEY                           | 38,868           |             |
| COUNTY HUMAN SERVICES                       | 658,982          |             |
| HEALTH DEPARTMENT                           | 213,783          |             |
| COMMUNITY JUSTICE                           | 6,743            |             |
| COMMUNITY SERVICES                          | 166              |             |
| Willamette River Bridge Fund                |                  | 242,919     |
| Library Fund                                |                  | 133,715     |
| Land Corner Preservation Fund               |                  | 13,258      |
| Capital Improvement Fund                    |                  | 15,355      |
| Asset Preservation Fund                     |                  | 15,355      |
| Behavioral Health Managed Care Fund         |                  | 86,294      |
| Risk Management Fund                        |                  | 9,297       |
| NONDEPARTMENTAL                             | 2,400            |             |
| COUNTY MANAGEMENT                           | 6,897            |             |
| Fleet Management Fund                       |                  | 113,129     |
| Fleet Asset Replacement Fund                |                  | 6,576       |
| Information Technology Fund                 |                  | 59,144      |
| Mail Distribution Fund                      |                  | 112,800     |
| Facilities Management Fund                  |                  | 682,985     |
| Total Payments to the Fleet Management Fund |                  | \$8,447,389 |

**Building Management (60430/60432)** Paid to the Facilities Management Fund (3505), Capital Improvement (2507) and Asset Preservation (2509) funds to cover the cost of office space and building management.

|  | Cubtotal (Danta) | Total Found  |
|--|------------------|--------------|
|  | Subtotal (Depts) | Total Fund   |
| General Fund                                 |                  | \$40,745,784 |
| NONDEPARTMENTAL                              | 9,828,584        |              |
| DISTRICT ATTORNEY                            | 1,213,925        |              |
| COUNTY HUMAN SERVICES                        | 1,427,073        |              |
| HEALTH DEPARTMENT                            | 8,179,591        |              |
| COMMUNITY JUSTICE                            | 5,773,039        |              |
| SHERIFF'S OFFICE                             | 10,826,369       |              |
| COUNTY MANAGEMENT                            | 1,921,600        |              |
| COUNTY ASSETS                                | 262,425          |              |
| COMMUNITY SERVICES                           | 1,313,178        |              |
| Road Fund                                    |                  | 636,853      |
| Federal/State Program Fund                   |                  | 8,033,397    |
| NONDEPARTMENTAL                              | 679,802          |              |
| DISTRICT ATTORNEY                            | 236,492          |              |
| COUNTY HUMAN SERVICES                        | 3,975,040        |              |
| HEALTH DEPARTMENT                            | 3,142,063        |              |
| Willamette River Bridge Fund                 |                  | 318,904      |
| Library Fund                                 |                  | 8,369,828    |
| Land Corner Preservation Fund                |                  | 80,435       |
| Justice Services Special Ops Fund            |                  | 88,019       |
| COMMUNITY JUSTICE                            | 57,799           |              |
| SHERIFF'S OFFICE                             | 30,220           |              |
| Video Lottery Fund                           |                  | 161,000      |
| Supportive Housing Fund                      |                  | 210,000      |
| Downtown Courthouse Capital Fund             |                  | 4,249        |
| Capital Improvement Fund                     |                  | 27,500       |
| Asset Preservation Fund                      |                  | 27,500       |
| ERP Project Fund                             |                  | 123,905      |
| Behavioral Health Managed Care Fund          |                  | 1,178,171    |
| Risk Management Fund                         |                  | 731,765      |
| NONDEPARTMENTAL                              | 360,521          |              |
| COUNTY MANAGEMENT                            | 371,244          |              |
| Fleet Management Fund                        |                  | 636,826      |
| Information Technology Fund                  |                  | 1,267,121    |
| Mail Distribution Fund                       |                  | 538,093      |
| Total Payments to Facilities Management Fund |                  | \$63,179,350 |

# **Capital Debt Retirement Fund (60450)** Reimbursements made to the Capital Lease Retirement Fund (2002) to repay non-voter approved debt.

|  | Total Fund   |
|--|--------------|
| Road Fund  | \$291,832    |
| Video Lottery Fund                                 | 414,993      |
| Sellwood Bridge Replacement Fund                   | 9,471,650    |
| Burnside Bridge Fund                               | 1,972,665    |
| Information Technology Fund                        | 6,783,750    |
| Facilities Management Fund                         | 10,691,481   |
| Total Payments to the Capital Debt Retirement Fund | \$29,626,371 |

## Mail Distribution Fund (60460)

Paid to the Mail Distribution Fund (3504) for mail distribution and delivery, and records management.

|  | Subtotal (Depts) | Total Fund  |
|--|------------------|-------------|
| General Fund                                 |                  | \$2,091,686 |
| NONDEPARTMENTAL                              | 35,895           |             |
| DISTRICT ATTORNEY                            | 304,634          |             |
| COUNTY HUMAN SERVICES                        | 94,879           |             |
| HEALTH DEPARTMENT                            | 570,556          |             |
| COMMUNITY JUSTICE                            | 369,302          |             |
| SHERIFF'S OFFICE                             | 253,501          |             |
| COUNTY MANAGEMENT                            | 342,190          |             |
| COUNTY ASSETS                                | 6,958            |             |
| COMMUNITY SERVICES                           | 113,771          |             |
| Road Fund                                    |                  | 35,813      |
| Federal/State Program Fund                   |                  | 962,140     |
| NONDEPARTMENTAL                              | 249              |             |
| DISTRICT ATTORNEY                            | 41,446           |             |
| COUNTY HUMAN SERVICES                        | 471,832          |             |
| HEALTH DEPARTMENT                            | 448,613          |             |
| Willamette River Bridge Fund                 |                  | 13,644      |
| Library Fund                                 |                  | 33,268      |
| Land Corner Preservation Fund                |                  | 1,250       |
| Inmate Welfare Fund                          |                  | 1,470       |
| Justice Services Special Ops Fund            |                  | 15,238      |
| COMMUNITY JUSTICE                            | 3,299            |             |
| SHERIFF'S OFFICE                             | 11,939           |             |
| Behavioral Health Managed Care Fund          |                  | 35,750      |
| Risk Management Fund                         |                  | 89,432      |
| NONDEPARTMENTAL                              | 46,338           |             |
| COUNTY MANAGEMENT                            | 43,094           |             |
| Fleet Management Fund                        |                  | 14,066      |
| Information Technology Fund                  |                  | 37,181      |
| Mail Distribution Fund                       |                  | 10,872      |
| Facilities Management Fund                   |                  | 19,126      |
| Total Payments to the Mail Distribution Fund |                  | \$3,360,936 |

## **Detail** of **Cash** Transfers **Between** Funds

## fy2020 proposed budget

| From (Fund)                  | To (Fund)                           | To (Dept.)         | Amount      | Description  |
|------------------------------|-------------------------------------|--------------------|-------------|--|
| General Fund                 | PERS Bond Sinking Fund              | Nondepartmental    | \$8,325,664 | County Comcast Settlement for PERS Side<br>Account                                     |
| General Fund                 | IT Capital Fund                     | County Assets      | \$1,000,000 | Corporate Broadband  |
| General Fund                 | IT Capital Fund                     | County Assets      | \$1,000,000 | Electronic Medical Records Corrections Health Juvenile Detention                       |
| General Fund                 | Facilities Fund                     | County Assets      | \$135,000   | Facilities Specialist for Shelter Transitions  |
| General Fund                 | Facilities Fund                     | County Assets      | \$50,000    | Health Syringe Boxes   |
| Library Fund                 | PERS Bond Sinking Fund              | Nondepartmental    | \$1,729,162 | Library District Comcast Settlement for PERS Side Account                              |
| Animal Control Fund          | General Fund                        | Community Services | \$2,007,300 | Animal License Fees/Other Revenue to Partially Offset Animal Control Program Costs     |
| Willamette River Bridge Fund | Burnside Bridge Fund                | Community Services | \$508,779   | Transfer remaining proceeds from Earthquake<br>Ready Burnside Bridge Feasibility Study |
| Facilities Management Fund   | Capital Improvement Fund            | County Assets      | \$313,973   | External Tenant Capital Fees and Prior Under-<br>Contribution                          |
| Facilities Management Fund   | Asset Preservation Fund             | County Assets      | \$193,838   | External Tenant Capital Fees and Prior Under-<br>Contribution                          |
| Information Technology Fund  | Information Technology Capital Fund | DCA                | \$468,020   | IT Cyber Security  |
| Information Technology Fund  | Information Technology Capital Fund | DCA                | \$1,000,000 | Capital Project Management Software  |

# **Debt** Amortization **Schedule**

## fy2020 **proposed** budget

|   |          |          |            |           | Principal   | Principal   |          |           |
|---|----------|----------|------------|-----------|-------------|-------------|----------|-----------|
|   |          | Maturity | Avg Annual | Amount    | Outstanding | Outstanding | 2019-20  | 2019-20   |
| Debt Description                                | Dated    | Date     | Interest   | Issued    | 6/30/2019   | 6/30/2020   | Interest | Principal |
| PERS Pension Revenue Bonds:                     |          |          |            |           |             |             |          |           |
| Limited Tax Pension Obligation<br>Revenue Bonds | 12/01/99 | 06/01/30 | 7.67%      | \$184,548 | \$52,593    | \$47,274    | \$19,876 | \$5,319   |
| Full Faith and Credit Obligations:              |          |          |            |           |             |             |          |           |
| Series 2010B - Full Faith and Credit            | 12/14/10 | 06/01/30 | 2.74%      | 15,000    | 15,000      | 15,000      | 713      | -         |
| Series 2012 - Full Faith and Credit             | 12/13/12 | 06/01/33 | 2.50%      | 128,000   | 101,120     | 95,495      | 4,206    | 5,625     |
| Series 2014- Full Faith and Credit              | 06/18/14 | 08/01/19 | 0.90%      | 22,530    | 4,780       | -           | 120      | 4,780     |
| Series 2017 - Full Faith and Credit             | 12/14/17 | 06/01/47 | 3.09%      | 164,110   | 152,540     | 144,195     | 6,612    | 8,345     |
|   |          |          |            | \$329,640 | \$273,440   | \$254,690   | \$11,651 | \$18,750  |
| Loans   |          |          |            |           |             |             |          |           |
| Oregon Transportation Infrastructure Bank       | 09/01/08 | 09/01/25 | 3.98%      | \$3,200   | \$1,966     | \$1,744     | \$70     | \$222     |
|   |          |          |            |           |             |             |          |           |

## **Table of Contents**

| Community Jus        | stice                               |    |
|----------------------|-------------------------------------|----|
| Fund 1000            | General Fund                        | 1  |
| Fund 1505            | Federal/State Program Fund          | 5  |
| Fund 1516            | Justice Services Special Ops Fund   | 7  |
| Fund 1519            | Video Lottery Fund                  | 9  |
| Community Ser        | rvices                              |    |
| Fund 1000            | General Fund                        | 11 |
| Fund 1501            | Road Fund                           | 15 |
| Fund 1503            | Bicycle Path Construction Fund      | 19 |
| Fund 1505            | Federal/State Program Fund          | 20 |
| Fund 1508            | Animal Control Fund                 | 21 |
| Fund 1509            | Willamette River Bridge Fund        | 23 |
| Fund 1512            | Land Corner Preservation Fund       | 26 |
|                      | Video Lottery Fund                  |    |
| Fund 2511            | Sellwood Bridge Replacement Fund    | 31 |
| Fund 2515            | Burnside Bridge Fund                | 33 |
| <b>County Assets</b> |                                     |    |
| Fund 1000            | General Fund                        | 35 |
| Fund 1519            | Video Lottery Fund                  | 37 |
| Fund 2500            | Downtown Courthouse Capital Fund    | 38 |
| Fund 2503            | Asset Replacement Revolving Fund    | 41 |
| Fund 2506            | Library Capital Construction Fund   | 42 |
| Fund 2507            | Capital Improvement Fund            | 43 |
| Fund 2508            | Information Technology Capital Fund | 46 |
| Fund 2509            | Asset Preservation Fund             | 48 |
| Fund 2510            | Health Headquarters Capital Fund    | 50 |
| Fund 2512            | Hansen Building Replacement Fund    | 52 |
| Fund 2513            | ERP Project Fund                    | 53 |
| Fund 3501            | Fleet Management Fund               | 55 |
| Fund 3502            | Fleet Asset Replacement Fund        | 58 |
| Fund 3503            | Information Technology Fund         | 59 |
| Fund 3504            | Mail Distribution Fund              | 62 |
| Fund 3505            | Facilities Management Fund          | 65 |
| County Human         | Services                            |    |
| Fund 1000            | General Fund                        | 69 |
| Fund 1505            | Federal/State Program Fund          | 73 |
| County Manage        | ement                               |    |
|                      | General Fund                        | 77 |
| Fund 1504            | Recreation Fund                     | 82 |
| Fund 1519            | Video Lottery Fund                  | 83 |
|                      | Downtown Courthouse Capital Fund    |    |

# **Legal Detail by Department by Fund**

# fy2020 **proposed** budget

| Fund 2504 Financed Projects Fund                      | 87  |
|---|-----|
| Fund 2510 Health Department Headquarters Capital Fund | 88  |
| Fund 2513 ERP Project Fund                            | 90  |
| Fund 3500 Risk Management Fund                        | 92  |
| District Attorney                                     |     |
| Fund 1000 General Fund                                | 95  |
| Fund 1505 Federal/State Program Fund                  | 99  |
| Fund 1516 Justice Services Special Ops Fund           | 102 |
| Health Department                                     |     |
| Fund 1000 General Fund                                | 103 |
| Fund 1505 Federal/State Program Fund                  | 109 |
| Fund 3002 Behavioral Health Managed Care Fund         | 114 |
| Library   |     |
| Fund 1510 Library Fund                                | 117 |
| NonDepartmental                                       |     |
| Fund 1000 General Fund                                |     |
| Fund 1505 Federal/State Program Fund                  | 125 |
| Fund 1506 County School Fund                          | 128 |
| Fund 1511 Special Excise Taxes Fund                   | 129 |
| Fund 1518 Oregon Historical Society Levy Fund         | 130 |
| Fund 1519 Video Lottery Fund                          | 131 |
| Fund 1521 Supportive Housing Fund                     | 133 |
| Fund 2002 Capital Debt Retirement Fund                | 134 |
| Fund 2003 General Obligation Bond Sinking Fund        |     |
| Fund 2004 PERS Bond Sinking Fund                      | 136 |
| Fund 3500 Risk Management Fund                        | 137 |
| Overall County  |     |
| Fund 1000 General Fund                                |     |
| Fund 1512 Land Corner Preservation Fund               | 140 |
| Fund 3500 Risk Management Fund                        | 141 |
| Sheriff   |     |
| Fund 1000 General Fund                                |     |
| Fund 1505 Federal/State Program Fund                  |     |
| Fund 1513 Inmate Welfare Fund                         | 149 |
| Fund 1516 Justice Services Special Ons Fund           | 151 |

Community Justice FUND 1000: General Fund

| 14.470   | FY17 ACTUAL                           | FY18 ACTUAL | FY19 ADOPTED | FY19 REVISED                          | EXPENDITURE DETAIL                                   | FY20 PROPOSED | FY20 APPROVED | FY20 ADOPTED |
|--|---------------------------------------|-------------|--------------|---------------------------------------|--|---------------|---------------|--------------|
| 77.250 117.584 177.013 177.013 0150 - County Match & Sharing 218.737 0 239.879 401.116 403.710 60155 - Direct Client Assistance 488.349 0 1.059.834 990.044 970.881 995.205 60170 - Professional Services 1.024.409 0 0 - 6.645 0 0 505.605 - Self-PasshTursupp T 11.147.087 0 0 0 - 6.645 0 0 0 505.605 - Self-PasshTursupp D 0 0 0 0 0 0 0 0 0 0 0 0 0 0 0 0 0 0   | 14,470                                | 0           | 11,000       | 11,000                                | 60550 - Capital Equipment - Expenditure              | 825,000       | 0             | o            |
| 235,451   239,879   401,116   40,3710   60155 - Direct Client Assistance   498,348   0   8,866,251   9,797,867   11,433,838   11,489,244   61060 - Pass-Through & Program Support   11,147,087   0   0   0   0   0   0   0   0   0   | 14,470                                | 0           | 11,000       | 11,000                                | TOTAL Capital Outlay                                 | 825,000       | 0             | 0            |
| 235.451   229.879   401.116   403.710   60155 - Direct Client Assistance   498.348   0   8.866.251   9.797.867   11,433.838   11,488.244   6106 - Pass-Through & Program Support   11,147.087   0   0   0   0   0   0   0   0   0  | 77.250                                | 117.584     | 177.013      | 177.013                               | 60150 - County Match & Sharing                       | 218.737       | 0             | 0            |
| 8,606,251   9,797,867  | · · · · · · · · · · · · · · · · · · · | ·           | ,            | ,                                     | ı  | 1             | 0             | 0            |
| 1,099,834   990,044   970,881   995,205 60170 - Professional Services   1,024,409   0   0   5,5645   0   0   5106 - Settle PasathurSupp   0   0   0   0   0   0   0   0   0  |                                       | · '         | · ·          | ,                                     |  |               |               | 0            |
| 0   5.645   0   0   0   0   0   0   0   0   0  |                                       |             |              |                                       |  | 1,024,409     | 0             | 0            |
| 1,230  |                                       |             |              | 0                                     | 95106 - Settle Passthru/Supp                         | 0             | 0             | 0            |
| 547,153         560,985         567,561         657,561         60370 - Internal Service Telecommunications         606,150         0           5,322,164         6,152,553         6,903,869         603,869         60380 - Internal Service Data Processing         7,128,833         0           4,300,339         4,799,162         5,095,058         4,788,874         60430 - Internal Service Facilities & Property         5,398,701         0           0         0         0         0         163,000         60440 - Internal Service Facilities & Property         5,398,701         0           0         0         0         0         161,000         60445 - Internal Service Enhanced Building Services         384,338         0           33,722         40,174         0         0         60460 - Internal Service Other         0         0         0           5,758         7,260         9,012         0         60355 - Dept Indirect         0                    | 9,978,786                             | 11,139,728  | 12,982,848   | 13,064,172                            | TOTAL Contractual Services                           | 12,888,582    | 0             | 0            |
| 547,153         560,985         567,561         657,561         60370 - Internal Service Telecommunications         606,150         0           5,322,164         6,152,553         6,903,869         603,869         60380 - Internal Service Data Processing         7,128,833         0           4,300,339         4,799,162         5,095,058         4,788,874         60430 - Internal Service Facilities & Property         5,398,701         0           0         0         0         0         163,000         60440 - Internal Service Facilities & Property         5,398,701         0           0         0         0         0         161,000         60445 - Internal Service Enhanced Building Services         384,338         0           33,722         40,174         0         0         60460 - Internal Service Other         0         0         0           5,758         7,260         9,012         0         60355 - Dept Indirect         0                    | 1.230                                 | 1.638       | 1.849        | 10.861                                | 60350 - Indirect Expense                             | 10.979        | 0             | 0            |
| 5.322,164  |                                       |             | · ·          | · · · · · · · · · · · · · · · · · · · | · · · · · · · · · · · · · · · · · · ·                |               |               | 0            |
| S97.452  |                                       |             |              |                                       |  |               |               | 0            |
| 4,300,339  |                                       |             | <i>' '</i>   |                                       | l s  | 1 ' '         |               | 0            |
| Management   |                                       |             | · ·          | ,                                     |  | 1             | 0             | 0            |
| 0  |                                       |             |              |                                       |  |               |               |              |
| 33,722   | 0                                     | 0           | 0            | 306,184                               | 60432 - Internal Service Enhanced Building Services  | 384,338       | 0             | 0            |
| 217,809  | 0                                     | 0           | 0            | 163,000                               | 60435 - Internal Service Facilities Service Requests | 416,000       | 0             | 0            |
| 5,758         7,260         9,012         0         60355 - Dept Indirect         0         0         0           11,611,061         13,126,982         13,500,565         13,670,747         TOTAL Internal Services         14,945,684         0           181,086         178,758         190,682         0         60180 - Printing         0         0           83,655         140,022         98,487         98,487         60200 - Communications         32,393         0           24,120         35,202         12,500         189,093         60210 - Rentals         188,937         0           597         768         3,953         0         60230 - Postage         0         0           597,7777         614,489         591,411         579,381         60240 - Supplies         593,424         0           15,624         16,804         26,879         26,879         60226 - Rode Medical & Dental Supplies         26,879         0           161,482         149,308         196,627         196,627         60250 - Food         196,627         0           248,981         312,320         239,830         60260 - Taining & Non-Local Travel         236,276         0           100,887         104,344         128,8                                  | 33,722                                | 40,174      | 0            | 0                                     | 60440 - Internal Service Other                       | 0             | 0             | 0            |
| 11,611,061   13,126,982   13,500,565   13,670,747   TOTAL Internal Services   14,945,684   0   | · •                                   | · '         | 317,747      | 324,929                               | 60460 - Internal Service Distribution & Records      | 369,302       | 0             | 0            |
| 11,611,061   13,126,982   13,500,565   13,670,747   TOTAL Internal Services   14,945,684   0   181,086   178,758   190,682   0   60180 - Printing   0   0   0   0   0   0   0   0   0  | · · · · · · · · · · · · · · · · · · · | · '         | 9,012        |                                       |  | 0             | I             | 0            |
| 181,086       178,758       190,682       0 60180 - Printing       0       0         83,655       140,022       98,487       98,487       60200 - Communications       32,393       0         24,120       35,202       12,500       189,093       60210 - Rentals       198,937       0         54,667       32,040       453,758       290,758       60220 - Repairs & Maintenance       290,758       0         597       768       3,953       0 60230 - Postage       0       0         727,777       614,489       591,411       579,381       60240 - Supplies       593,424       0         15,624       16,804       26,879       26,879       60246 - Medical & Dental Supplies       26,879       0         161,482       149,308       196,627       196,627       60250 - Food       196,627       0         100,887       104,344       128,858       128,858       60250 - Food       176,627       108,627       0         255,716       146,684       99,043       99,043       60280 - Insurance       5,550       0         255,716       146,684       99,043       99,043       60290 - Software, Subscription Computing, Maintenance       0       0       0 <tr< td=""><td></td><td>786,978</td><td>0</td><td></td><td></td><td>0</td><td></td><td>0</td></tr<> |                                       | 786,978     | 0            |                                       |  | 0             |               | 0            |
| 83,655       140,022       98,487       98,487       60200 - Communications       32,393       0         24,120       35,202       12,500       189,093       60210 - Rentals       198,937       0         54,667       32,040       453,758       290,758       60220 - Repairs & Maintenance       290,758       0         597       768       3,953       0       60230 - Postage       0       0         727,777       614,489       591,411       579,381       60240 - Supplies       593,424       0         15,624       16,804       26,879       26,879       60246 - Medical & Dental Supplies       26,879       0         161,482       149,308       196,627       196,627       60250 - Food       196,627       0         100,887       104,344       128,858       128,858       60270 - Local Travel       236,276       0         100,887       104,344       128,858       128,858       60270 - Local Travel       108,544       0         9,713       9,225       5,550       5,550       60280 - Insurance       5,550       0         255,716       146,684       99,043       99,043       99,043       99,043       0         664       539   | 11,611,061                            | 13,126,982  | 13,500,565   | 13,670,747                            | TOTAL Internal Services                              | 14,945,684    | 0             | 0            |
| 24,120       35,202       12,500       189,093       60210 - Rentals       198,937       0         54,667       32,040       453,758       290,758       60220 - Repairs & Maintenance       290,758       0         597       768       3,953       0       60220 - Postage       0       0         727,777       614,489       591,411       579,381       60240 - Supplies       593,424       0         15,624       16,804       26,879       26,879       60246 - Medical & Dental Supplies       26,879       0         161,482       149,308       196,627       196,627       60250 - Food       196,627       0         248,981       312,320       239,830       60280 - Training & Non-Local Travel       236,276       0         100,887       104,344       128,858       128,858       60270 - Local Travel       108,544       0         9,713       9,225       5,550       5,550       60280 - Insurance       5,550       0         255,716       146,684       99,043       99,043       99,043       99,043       99,043       99,043       99,043       99,043       99,043       99,043       0       0       0       0       0       0       0   | 181,086                               | 178,758     | 190,682      | 0                                     | 60180 - Printing                                     | 0             | 0             | 0            |
| 54,667         32,040         453,758         290,758         60220 - Repairs & Maintenance         290,758         0           597         768         3,953         0         60230 - Postage         0         0           727,777         614,489         591,411         579,381         60240 - Supplies         593,424         0           15,624         16,804         26,879         26,879         26,879         26,879         0           161,482         149,308         196,627         196,627         60250 - Food         196,627         0           248,981         312,320         239,830         239,830         60260 - Training & Non-Local Travel         236,276         0           100,887         104,344         128,858         60270 - Local Travel         108,544         0           9,713         9,225         5,550         5,550         60280 - Insurance         5,550         0           255,716         146,684         99,043         99,043         99,043         99,043         99,043         99,043         99,043         99,043         0         0         0         0         0         0         0         0         0         0         0         0         0   | 83,655                                | 140,022     | 98,487       | 98,487                                | 60200 - Communications                               | 32,393        | 0             | 0            |
| 597         768         3,953         0         60230 - Postage         0         0           727,777         614,489         591,411         579,381         60240 - Supplies         593,424         0           15,624         16,804         26,879         26,879         60246 - Medical & Dental Supplies         26,879         0           161,482         149,308         196,627         196,627         Food         196,627         0           248,981         312,320         239,830         239,830         60260 - Training & Non-Local Travel         236,276         0           100,887         104,344         128,858         128,858         60270 - Local Travel         108,544         0           9,713         9,225         5,550         5,550         60280 - Insurance         5,550         0           255,716         146,684         99,043         99,043         60290 - Software, Subscription Computing, Maintenance         98,043         0           664         539         0         0         60310 - Pharmaceuticals         0         0           45,282         40,057         45,502         45,372         60340 - Dues & Subscriptions         45,472         0           81         0         0                                  | 24,120                                | 35,202      | 12,500       |                                       |  | 198,937       | 0             | 0            |
| 727,777         614,489         591,411         579,381         60240 - Supplies         593,424         0           15,624         16,804         26,879         26,879         60246 - Medical & Dental Supplies         26,879         0           161,482         149,308         196,627         196,627         60250 - Food         196,627         0           248,981         312,320         239,830         239,830         60260 - Training & Non-Local Travel         236,276         0           100,887         104,344         128,858         60270 - Local Travel         108,544         0           9,713         9,225         5,550         5,550         60280 - Insurance         5,550         0           255,716         146,684         99,043         99,043         99,043         99,043         99,043         99,043         99,043         99,043         99,043         0   | 54,667                                | 32,040      | 453,758      | 290,758                               | 60220 - Repairs & Maintenance                        | 290,758       | 0             | 0            |
| 15,624       16,804       26,879       26,879       60246 - Medical & Dental Supplies       26,879       0         161,482       149,308       196,627       196,627       0         248,981       312,320       239,830       239,830       60260 - Training & Non-Local Travel       236,276       0         100,887       104,344       128,858       128,858       60270 - Local Travel       108,544       0         9,713       9,225       5,550       5,550       60280 - Insurance       5,550       0         255,716       146,684       99,043       99,043       99,043       99,043       99,043       98,043       0         664       539       0       0       60310 - Pharmaceuticals       0       0       0         45,282       40,057       45,502       45,372       60340 - Dues & Subscriptions       45,472       0         81       0       0       0       60660 - Goods Issue       0       0         6       0       0       0       93001 - Assess Matrl & Svcs       0       0         0       22,552       0       0       95101 - Settle Matrl & Svcs       0       0  | 597                                   | 768         | 3,953        | 0                                     | 60230 - Postage                                      | 0             | 0             | 0            |
| 161,482       149,308       196,627       196,627 60250 - Food       196,627       0         248,981       312,320       239,830       239,830 60260 - Training & Non-Local Travel       236,276       0         100,887       104,344       128,858 128,858 60270 - Local Travel       108,544       0         9,713       9,225       5,550 550 5,550 60280 - Insurance       5,550 550 0         255,716       146,684       99,043 99,043 99,043 60290 - Software, Subscription Computing, Maintenance       98,043 0         664       539 0 0 0 60310 - Pharmaceuticals       0 0 0         0 0 0 0 0 60330 - Claims Paid       0 0         45,282 40,057 45,502 45,502 45,372 60340 - Dues & Subscriptions       45,472 0         81 0 0 0 0 60660 - Goods Issue       0 0         6 0 0 0 0 92002 - Equipment Use       0 0         43 0 0 0 0 83001 - Assess Matrl & Svcs       0 0         0 22,552 0 0 95101 - Settle Matrl & Svcs       0 0  | 727,777                               | 614,489     | 591,411      | 579,381                               | 60240 - Supplies                                     | 593,424       | 0             | 0            |
| 248,981       312,320       239,830       239,830       60260 - Training & Non-Local Travel       236,276       0         100,887       104,344       128,858       128,858       60270 - Local Travel       108,544       0         9,713       9,225       5,550       5,550       60280 - Insurance       5,550       0         255,716       146,684       99,043       99,043       60290 - Software, Subscription Computing, Maintenance       98,043       0         664       539       0       0       60310 - Pharmaceuticals       0       0         0       0       0       0       60330 - Claims Paid       0       0         45,282       40,057       45,502       45,372       60340 - Dues & Subscriptions       45,472       0         81       0       0       0       60660 - Goods Issue       0       0         6       0       0       0       92002 - Equipment Use       0       0         43       0       0       93001 - Assess Matrl & Svcs       0       0         0       22,552       0       0       95101 - Settle Matrl & Svcs       0       0   | 15,624                                | 16,804      | 26,879       | 26,879                                | 60246 - Medical & Dental Supplies                    | 26,879        | 0             | 0            |
| 100,887         104,344         128,858         60270 - Local Travel         108,544         0           9,713         9,225         5,550         5,550         60280 - Insurance         5,550         0           255,716         146,684         99,043         99,043         60290 - Software, Subscription Computing, Maintenance         98,043         0           664         539         0         0         60310 - Pharmaceuticals         0         0           0         0         0         0         60330 - Claims Paid         0         0           45,282         40,057         45,502         45,372         60340 - Dues & Subscriptions         45,472         0           81         0         0         0         6660 - Goods Issue         0         0           6         0         0         0         92002 - Equipment Use         0         0           43         0         0         0         93001 - Assess Matrl & Svcs         0         0           0         22,552         0         0         95101 - Settle Matrl & Svcs         0         0  | 161,482                               | 149,308     |              |                                       |  | 196,627       | 0             | 0            |
| 9,713         9,225         5,550         5,550         60280 - Insurance         5,550         0           255,716         146,684         99,043         99,043         60290 - Software, Subscription Computing, Maintenance         98,043         0           664         539         0         0 60310 - Pharmaceuticals         0         0           0         0         0         60330 - Claims Paid         0         0           45,282         40,057         45,502         45,372         60340 - Dues & Subscriptions         45,472         0           81         0         0         0 60660 - Goods Issue         0         0           6         0         0         0 92002 - Equipment Use         0         0           43         0         0         0 93001 - Assess Matrl & Svcs         0         0           0         22,552         0         0 95101 - Settle Matrl & Svcs         0         0  | ' I                                   |             |              |                                       | <u> </u>   |               | ı vı          | 0            |
| 255,716         146,684         99,043         99,043         60290 - Software, Subscription Computing, Maintenance         98,043         0           664         539         0         0         60310 - Pharmaceuticals         0         0           0         0         0         0         60330 - Claims Paid         0         0           45,282         40,057         45,502         45,372         60340 - Dues & Subscriptions         45,472         0           81         0         0         0         60660 - Goods Issue         0         0           6         0         0         0         92002 - Equipment Use         0         0           43         0         0         0         93001 - Assess Matrl & Svcs         0         0           0         22,552         0         0         95101 - Settle Matrl & Svcs         0         0  |                                       |             |              | ,                                     |  |               |               | 0            |
| Maintenance       Maintenance  | · •                                   |             | · ·          | · · · · · · · · · · · · · · · · · · · |  |               |               | 0            |
| 0       0       0       0       60330 - Claims Paid       0       0         45,282       40,057       45,502       45,372       60340 - Dues & Subscriptions       45,472       0         81       0       0       0       60660 - Goods Issue       0       0         6       0       0       0       92002 - Equipment Use       0       0         43       0       0       0       93001 - Assess Matrl & Svcs       0       0         0       22,552       0       0       95101 - Settle Matrl & Svcs       0       0   | 255,716                               | 146,684     | 99,043       | 99,043                                |  | 98,043        | 0             | 0            |
| 0       0       0       0       60330 - Claims Paid       0       0         45,282       40,057       45,502       45,372       60340 - Dues & Subscriptions       45,472       0         81       0       0       0       60660 - Goods Issue       0       0         6       0       0       0       92002 - Equipment Use       0       0         43       0       0       0       93001 - Assess Matrl & Svcs       0       0         0       22,552       0       0       95101 - Settle Matrl & Svcs       0       0   | 664                                   | 539         | 0            | 0                                     | 60310 - Pharmaceuticals                              | 0             | 0             | 0            |
| 81       0       0       0       60660 - Goods Issue       0       0         6       0       0       0       92002 - Equipment Use       0       0         43       0       0       0       93001 - Assess Matrl & Svcs       0       0         0       22,552       0       0       95101 - Settle Matrl & Svcs       0       0   | 0                                     | 0           | 0            | 0                                     | 60330 - Claims Paid                                  | 0             | 0             | 0            |
| 6       0       0       0       92002 - Equipment Use       0       0         43       0       0       0       93001 - Assess Matrl & Svcs       0       0         0       22,552       0       0       95101 - Settle Matrl & Svcs       0       0  | 45,282                                | 40,057      | 45,502       | 45,372                                | 60340 - Dues & Subscriptions                         | 45,472        | 0             | 0            |
| 43       0       0       0       93001 - Assess Matrl & Svcs       0 <td< td=""><td>81</td><td>0</td><td>0</td><td>0</td><td>60660 - Goods Issue</td><td>0</td><td>0</td><td>0</td></td<>  | 81                                    | 0           | 0            | 0                                     | 60660 - Goods Issue                                  | 0             | 0             | 0            |
| 0 22,552 0 0 95101 - Settle Matrl & Svcs 0 0   | 6                                     | 0           | 0            | 0                                     | 92002 - Equipment Use                                | 0             | 0             | 0            |
|  | 43                                    | 0           | 0            | 0                                     | 93001 - Assess Matrl & Svcs                          | 0             | 0             | 0            |
| 1 910 380  | 0                                     | 22,552      | 0            | 0                                     | 95101 - Settle Matrl & Svcs                          | 0             | 0             | 0            |
| 1,010,000  1,000,111  2,000,000  1,000,010 101AL materials & Supplies   1,002,000  0   | 1,910,380                             | 1,803,111   | 2,093,080    | 1,899,878                             | TOTAL Materials & Supplies                           | 1,832,903     | 0             | 0            |

Community Justice FUND 1000: General Fund

| FY17 ACTUAL | FY18 ACTUAL | FY19 ADOPTED | FY19 REVISED | EXPENDITURE DETAIL            | FY20 PROPOSED | FY20 APPROVED | FY20 ADOPTED |
|-------------|-------------|--------------|--------------|-------------------------------|---------------|---------------|--------------|
| 20,477,613  | 21,266,170  | 22,451,637   | 22,442,728   | 60000 - Permanent             | 24,019,154    | 0             | 0            |
| 2,101,486   | 1,985,917   | 917,486      | 934,156      | 60100 - Temporary             | 818,752       | 0             | 0            |
| 473,673     | 394,297     | 364,162      | 364,162      | 60110 - Overtime              | 382,577       | 0             | 0            |
| 497,078     | 561,271     | 484,211      | 471,024      | 60120 - Premium               | 560,855       | 0             | 0            |
| 7,567,576   | 8,260,554   | 8,992,068    | 8,992,398    | 60130 - Salary Related        | 10,101,586    | 0             | 0            |
| 429,391     | 460,986     | 91,143       | 96,611       | 60135 - Non Base Fringe       | 83,808        | 0             | 0            |
| 6,258,128   | 6,490,198   | 7,011,684    | 7,005,186    | 60140 - Insurance Benefits    | 7,286,366     | 0             | 0            |
| 72,705      | 64,008      | 15,167       | 21,293       | 60145 - Non Base Insurance    | 13,599        | 0             | 0            |
| -21,641     | -83         | 0            | 0            | 90001 - ATYP Posting (CATS)   | 0             | 0             | 0            |
| 728         | -62         | 0            | 0            | 90002 - ATYP On Call (CATS)   | 0             | 0             | 0            |
| -1,238,494  | -135,030    | 0            | 0            | 95102 - Settle Labor          | 0             | 0             | 0            |
| 0           | 0           | 0            | 0            | 95200 - ATYP Clean Up (Cent)  | 0             | 0             | 0            |
| 36,618,243  | 39,348,224  | 40,327,558   | 40,327,558   | TOTAL Personnel               | 43,266,697    | 0             | 0            |
| 60,132,939  | 65,418,047  | 68,915,051   | 68,973,355   | TOTAL FUND 1000: General Fund | 73,758,866    | 0             | 0            |

| COIVIIVI | DINITY JUSTI | CE    |           |       |           |   |       |       |        |           |      | 1        | 000: G | eneral Fund |
|----------|--------------|-------|-----------|-------|-----------|---|-------|-------|--------|-----------|------|----------|--------|-------------|
| FY17     | ADOPTED      | FY18  | ADOPTED   | FY19  | ADOPTED   |   | Sa    | lary  | FY20 I | PROPOSED  | FY20 | APPROVED | FY20   | ADOPTED     |
| FTE      | BASE AMT     | FTE   | BASE AMT  | FTE   | BASE AMT  | POSITION DETAIL                         | MIN   | MAX   | FTE    | BASE AMT  | FTE  | BASE AMT | FTE    | BASE AMT    |
| 13.52    | 495,605      | 11.76 | 467,543   | 14.80 | 590,927   | 6001-Office Assistant 2                 | 18.47 | 22.57 | 15.49  | 659,386   | 0.00 | 0        | 0.00   | 0           |
| 8.10     | 358,203      | 10.30 | 480,621   | 11.80 | 576,633   | 6002-Office Assistant/Sr                | 21.30 | 26.08 | 10.80  | 559,639   | 0.00 | 0        | 0.00   | 0           |
| 3.00     | 165,988      | 4.00  | 220,776   | 4.00  | 222,413   | 6003-Clerical Unit Coordinator          | 23.94 | 29.26 | 2.00   | 122,658   | 0.00 | 0        | 0.00   | 0           |
| 3.00     | 148,521      | 2.00  | 84,077    | 0.00  | 0         | 6005-Administrative Specialist          | 24.62 | 30.16 | 0.00   | 0         | 0.00 | 0        | 0.00   | 0           |
| 0.00     | 0            | 0.00  | 0         | 2.00  | 99,332    | 6005-Executive Specialist               | 24.62 | 30.16 | 1.00   | 55,763    | 0.00 | 0        | 0.00   | 0           |
| 1.00     | 45,572       | 1.00  | 47,472    | 1.00  | 50,599    | 6011-Contract Technician                | 21.30 | 26.08 | 1.00   | 54,664    | 0.00 | 0        | 0.00   | 0           |
| 1.30     | 61,775       | 2.80  | 127,059   | 1.60  | 80,889    | 6020-Program Technician                 | 21.30 | 26.08 | 1.45   | 78,506    | 0.00 | 0        | 0.00   | 0           |
| 4.75     | 270,213      | 3.00  | 173,972   | 3.00  | 183,691   | 6021-Program Specialist                 | 28.45 | 34.90 | 3.50   | 243,880   | 0.00 | 0        | 0.00   | 0           |
| 1.00     | 58,838       | 0.00  | 0         | 1.50  | 85,054    | 6022-Program Coordinator                | 28.45 | 34.90 | 1.00   | 65,675    | 0.00 | 0        | 0.00   | 0           |
| 2.00     | 145,422      | 2.00  | 147,256   | 2.00  | 159,466   | 6026-Budget Analyst                     | 33.84 | 41.65 | 2.00   | 172,291   | 0.00 | 0        | 0.00   | 0           |
| 2.00     | 103,726      | 2.00  | 106,507   | 2.00  | 114,464   | 6029-Finance Specialist 1               | 25.34 | 31.03 | 2.00   | 122,931   | 0.00 | 0        | 0.00   | 0           |
| 3.00     | 181,469      | 3.00  | 189,239   | 3.00  | 201,712   | 6030-Finance Specialist 2               | 29.26 | 35.90 | 3.00   | 217,881   | 0.00 | 0        | 0.00   | 0           |
| 3.00     | 205,598      | 3.00  | 214,754   | 3.00  | 228,860   | 6031-Contract Specialist/Sr             | 33.84 | 41.65 | 3.00   | 238,001   | 0.00 | 0        | 0.00   | 0           |
| 1.00     | 61,042       | 1.00  | 63,649    | 1.00  | 71,902    | 6032-Finance Specialist/Sr              | 34.90 | 42.90 | 1.00   | 77,691    | 0.00 | 0        | 0.00   | 0           |
| 3.80     | 240,113      | 4.80  | 306,258   | 4.80  | 322,400   | 6033-Administrative Analyst             | 29.26 | 35.90 | 4.80   | 344,211   | 0.00 | 0        | 0.00   | 0           |
| 3.00     | 241,388      | 2.00  | 170,572   | 2.00  | 179,063   | 6063-Project Manager                    | 36.97 | 45.51 | 1.00   | 95,160    | 0.00 | 0        | 0.00   | 0           |
| 1.00     | 60,150       | 0.00  | 0         | 1.00  | 58,304    | 6073-Data Analyst                       | 29.26 | 35.90 | 1.00   | 63,058    | 0.00 | 0        | 0.00   | 0           |
| 0.00     | 0            | 0.90  | 40,097    | 0.30  | 16,670    | 6074-Data Technician                    | 23.25 | 28.45 | 0.00   | 0         | 0.00 | 0        | 0.00   | 0           |
| 1.00     | 86,807       | 1.00  | 87,902    | 0.00  | 0         | 6087-Research/Evaluation Analyst/Sr     | 36.97 | 45.51 | 0.00   | 0         | 0.00 | 0        | 0.00   | 0           |
| 5.00     | 369,314      | 6.00  | 457,693   | 4.00  | 320,013   | 6088-Program Specialist/Sr              | 33.84 | 41.65 | 4.00   | 325,005   | 0.00 | 0        | 0.00   | 0           |
| 0.00     | 0            | 0.00  | 0         | 1.00  | 48,996    | 6108-Logistics Evidence Tech            | 23.94 | 29.26 | 1.00   | 54,798    | 0.00 | 0        | 0.00   | 0           |
| 15.00    | 729,207      | 13.35 | 644,823   | 9.00  | 470,268   | 6157-Records Technician                 | 21.92 | 26.85 | 9.00   | 500,297   | 0.00 | 0        | 0.00   | 0           |
| 0.50     | 33,284       | 0.75  | 58,306    | 0.75  | 62,124    | 6200-Program Communications Coordinator | 34.90 | 42.90 | 0.00   | 0         | 0.00 | 0        | 0.00   | 0           |
| 1.00     | 46,432       | 1.00  | 48,420    | 2.00  | 103,500   | 6247-Victim Advocate                    | 25.34 | 31.03 | 2.00   | 113,632   | 0.00 | 0        | 0.00   | 0           |
| 4.80     | 197,333      | 4.80  | 201,328   | 5.00  | 207,576   | 6260-Cook                               | 19.53 | 23.94 | 5.00   | 234,327   | 0.00 | 0        | 0.00   | 0           |
| 4.00     | 129,186      | 4.00  | 134,402   | 4.00  | 134,392   | 6261-Food Service Worker                | 15.60 | 17.96 | 4.00   | 135,343   | 0.00 | 0        | 0.00   | 0           |
| 37.16    | 1,938,198    | 35.53 | 1,876,702 | 35.66 | 1,952,618 | 6266-Corrections Technician             | 23.25 | 28.45 | 32.96  | 1,910,975 | 0.00 | 0        | 0.00   | 0           |
| 9.28     | 483,125      | 9.72  | 514,218   | 9.00  | 517,116   | 6267-Community Works Leader             | 23.94 | 29.26 | 9.00   | 527,350   | 0.00 | 0        | 0.00   | 0           |
| 5.00     | 315,281      | 0.00  | 0         | 2.00  | 136,312   | 6268-Corrections Counselor              | 29.26 | 35.90 | 11.00  | 770,822   | 0.00 | 0        | 0.00   | 0           |
| 17.88    | 1,171,040    | 18.39 | 1,238,105 | 17.50 | 1,281,415 | 6272-Juvenile Counselor                 | 30.16 | 36.97 | 18.70  | 1,422,271 | 0.00 | 0        | 0.00   | 0           |
| 50.00    | 2,941,396    | 52.13 | 3,085,784 | 50.00 | 3,114,650 | 6273-Juvenile Custody Services Spec     | 24.12 | 32.12 | 48.43  | 3,125,850 | 0.00 | 0        | 0.00   | 0           |
| 54.72    | 4,065,122    | 56.56 | 4,115,070 | 54.43 | 4,152,184 | 6276-Probation/Parole Officer           | 31.76 | 40.52 | 55.53  | 4,479,423 | 0.00 | 0        | 0.00   | 0           |
|          | '            | •     |           |       |           | •                                       | •     | •     | •      |           | •    | '        |        |             |

| •••••  |            | -      |            |        |            |                                      |       |       |        |            |        | _        | .000. G | eneral runu |
|--------|------------|--------|------------|--------|------------|--------------------------------------|-------|-------|--------|------------|--------|----------|---------|-------------|
| FY17   | ADOPTED    | FY18   | ADOPTED    | FY19   | ADOPTED    |                                      | Sal   | ary   | FY20 F | ROPOSED    | FY20 / | APPROVED | FY20    | ADOPTED     |
| FTE    | BASE AMT   | FTE    | BASE AMT   | FTE    | BASE AMT   | POSITION DETAIL                      | MIN   | MAX   | FTE    | BASE AMT   | FTE    | BASE AMT | FTE     | BASE AMT    |
| 0.00   | 0          | 1.00   | 59,862     | 1.00   | 68,147     | 6278-Digital Forensics Examiner      | 31.03 | 38.11 | 0.00   | 0          | 0.00   | 0        | 0.00    | 0           |
| 0.20   | 9,003      | 0.20   | 9,731      | 0.20   | 12,510     | 6285-Juvenile Counseling Assistant   | 26.08 | 31.94 | 1.00   | 64,127     | 0.00   | 0        | 0.00    | 0           |
| 1.00   | 48,051     | 0.00   | 0          | 0.00   | 0          | 6297-Case Manager 2                  | 25.34 | 31.03 | 0.00   | 0          | 0.00   | 0        | 0.00    | 0           |
| 0.00   | 0          | 0.00   | 0          | 0.90   | 64,553     | 6309-M & F Counselor Associate       | 29.26 | 35.90 | 0.35   | 26,411     | 0.00   | 0        | 0.00    | 0           |
| 1.56   | 51,063     | 1.80   | 61,177     | 1.80   | 63,470     | 6341-Program Aide                    | 16.53 | 20.10 | 0.00   | 0          | 0.00   | 0        | 0.00    | 0           |
| 1.40   | 87,783     | 1.95   | 116,841    | 0.00   | 0          | 6344-Basic Skills Educator           | 26.85 | 32.88 | 1.00   | 68,916     | 0.00   | 0        | 0.00    | 0           |
| 1.36   | 94,496     | 2.13   | 147,209    | 0.00   | 0          | 6365-Mental Health Consultant        | 31.03 | 38.11 | 0.37   | 28,101     | 0.00   | 0        | 0.00    | 0           |
| 0.00   | 0          | 0.00   | 0          | 0.00   | 0          | 6369-Marriage And Family Counselor   | 32.88 | 40.45 | 1.00   | 84,783     | 0.00   | 0        | 0.00    | 0           |
| 2.00   | 148,405    | 3.00   | 221,774    | 2.60   | 202,990    | 6456-Data Analyst/Sr                 | 34.90 | 42.90 | 2.63   | 215,923    | 0.00   | 0        | 0.00    | 0           |
| 0.00   | 0          | 0.00   | 0          | 0.00   | 0          | 6500-Operations Process Specialist   | 29.26 | 35.90 | 0.00   | 0          | 0.00   | 0        | 0.00    | 0           |
| 4.00   | 281,364    | 4.75   | 351,761    | 4.75   | 382,294    | 6501-Business Process Consultant     | 35.90 | 44.20 | 5.25   | 452,448    | 0.00   | 0        | 0.00    | 0           |
| 3.00   | 176,553    | 2.90   | 171,561    | 2.85   | 187,376    | 9006-Administrative Analyst          | 26.48 | 39.71 | 2.87   | 202,451    | 0.00   | 0        | 0.00    | 0           |
| 1.00   | 66,031     | 1.00   | 69,131     | 1.00   | 73,661     | 9020-Nutrition Services Manager      | 28.36 | 39.71 | 1.00   | 78,982     | 0.00   | 0        | 0.00    | 0           |
| 0.00   | 0          | 0.00   | 0          | 0.80   | 55,685     | 9041-Research Scientist              | 37.13 | 55.70 | 0.80   | 83,266     | 0.00   | 0        | 0.00    | 0           |
| 2.80   | 172,546    | 3.00   | 182,033    | 2.80   | 186,127    | 9080-Human Resources Analyst 1       | 25.77 | 36.08 | 2.80   | 197,311    | 0.00   | 0        | 0.00    | 0           |
| 1.00   | 92,794     | 1.00   | 94,325     | 1.00   | 97,579     | 9335-Finance Supervisor              | 32.43 | 48.65 | 1.00   | 101,580    | 0.00   | 0        | 0.00    | 0           |
| 1.00   | 113,677    | 1.00   | 115,553    | 1.00   | 119,539    | 9336-Finance Manager                 | 39.73 | 59.60 | 1.00   | 112,476    | 0.00   | 0        | 0.00    | 0           |
| 1.00   | 64,882     | 2.00   | 150,885    | 4.00   | 279,499    | 9361-Program Supervisor              | 29.77 | 45.94 | 3.00   | 253,980    | 0.00   | 0        | 0.00    | 0           |
| 1.90   | 184,920    | 1.90   | 194,106    | 1.39   | 146,560    | 9364-Manager 2                       | 37.13 | 55.70 | 1.59   | 134,051    | 0.00   | 0        | 0.00    | 0           |
| 7.00   | 780,434    | 7.00   | 802,773    | 8.00   | 944,496    | 9365-Manager, Sr                     | 39.73 | 59.60 | 7.00   | 869,792    | 0.00   | 0        | 0.00    | 0           |
| 1.00   | 113,677    | 1.00   | 115,553    | 0.68   | 81,287     | 9366-Quality Manager                 | 39.73 | 59.60 | 0.85   | 105,774    | 0.00   | 0        | 0.00    | 0           |
| 2.00   | 255,539    | 1.93   | 250,644    | 1.81   | 249,903    | 9602-Division Director 2             | 46.34 | 69.51 | 1.88   | 269,219    | 0.00   | 0        | 0.00    | 0           |
| 1.00   | 171,311    | 1.00   | 174,138    | 1.00   | 180,146    | 9610-Department Director 1           | 56.13 | 89.81 | 1.00   | 179,158    | 0.00   | 0        | 0.00    | 0           |
| 1.00   | 146,871    | 1.00   | 149,040    | 1.00   | 154,445    | 9619-Deputy Director                 | 48.13 | 77.00 | 1.00   | 151,711    | 0.00   | 0        | 0.00    | 0           |
| 20.22  | 1,897,404  | 21.38  | 2,038,692  | 20.54  | 2,038,968  | 9620-Community Justice Manager       | 34.70 | 52.05 | 24.55  | 2,526,765  | 0.00   | 0        | 0.00    | 0           |
| 1.00   | 115,393    | 1.00   | 120,812    | 1.00   | 125,794    | 9621-Human Resources Manager 2       | 42.91 | 64.37 | 1.00   | 134,394    | 0.00   | 0        | 0.00    | 0           |
| 2.80   | 171,253    | 3.00   | 214,804    | 3.00   | 224,969    | 9670-Human Resources Analyst 2       | 28.33 | 42.49 | 3.00   | 240,391    | 0.00   | 0        | 0.00    | 0           |
| 0.00   | 0          | 1.00   | 66,801     | 1.00   | 96,312     | 9710-Management Assistant            | 34.45 | 48.24 | 0.00   | 0          | 0.00   | 0        | 0.00    | 0           |
| 4.90   | 393,090    | 5.00   | 428,842    | 6.00   | 526,533    | 9748-Human Resources Analyst, Senior | 32.43 | 48.65 | 6.00   | 557,044    | 0.00   | 0        | 0.00    | 0           |
| 1.00   | 90,802     | 1.00   | 95,066     | 1.00   | 101,295    | 9790-Public Relations Coordinator    | 37.99 | 53.19 | 1.00   | 108,612    | 0.00   | 0        | 0.00    | 0           |
| 0.00   | 23,047     | 0.00   | 10,175     | 0.00   | 43,956     | SALARY/ACTG ADJUSTMENTS              | N/A   | N/A   | 0.00   | 0          | 0.00   | 0        | 0.00    | 0           |
| 324.95 | 21,099,737 | 328.73 | 21,715,894 | 324.26 | 22,451,637 | TOTAL BUDGET                         |       |       | 327.60 | 24,019,154 | 0.00   | 0        | 0.00    | 0           |

#### **Community Justice**

| FY17 ACTUAL | FY18 ACTUAL | FY19 ADOPTED | FY19 REVISED | EXPENDITURE DETAIL                              | FY20 PROPOSED | FY20 APPROVED | FY20 ADOPTED |
|-------------|-------------|--------------|--------------|---|---------------|---------------|--------------|
| 0           | 0           | 0            | 0            | 60150 - County Match & Sharing                  | 0             | 0             | 0            |
| 85,060      | 108,604     | 197,921      |              | 60155 - Direct Client Assistance                | 150,042       | 0             | 0            |
| 8,111,594   | 7,149,772   | 7,843,040    | 7,880,677    | 60160 - Pass-Through & Program Support          | 8,057,720     | 0             | 0            |
| 400,254     | 295,111     | 502,723      | 533,298      | 60170 - Professional Services                   | 544,514       | 0             | 0            |
| 8,596,908   | 7,553,487   | 8,543,684    | 8,611,896    | TOTAL Contractual Services                      | 8,752,276     | 0             | 0            |
| 497,509     | 500,725     | 552,458      | 3,194,324    | 60350 - Indirect Expense                        | 3,186,996     | 0             | 0            |
| 0           | 0           | 0            | 20,000       | 60380 - Internal Service Data Processing        | 0             | 0             | 0            |
| 12,284      | 6,750       | 7,238        | 7,238        | 60410 - Internal Service Fleet Services         | 6,743         | 0             | 0            |
| 1,430       | 1,405       | 0            | 0            | 60440 - Internal Service Other                  | 0             | 0             | 0            |
| 2,035       | 1,818       | 2,609        | 215          | 60460 - Internal Service Distribution & Records | 0             | 0             | 0            |
| 2,180,154   | 2,078,288   | 2,631,859    | 0            | 6O355 - Dept Indirect                           | 0             | 0             | 0            |
| 1,243       | 470         | 0            |              | 95430 - Settle Bldg Mgmt Svc                    | 0             | 0             | 0            |
| 2,694,654   | 2,589,455   | 3,194,164    | 3,221,777    | TOTAL Internal Services                         | 3,193,739     | 0             | 0            |
| 24,987      | 18,469      | 17,866       | 0            | 60180 - Printing                                | 0             | 0             | 0            |
| 533         | 1,011       | 0            | 0            | 60200 - Communications                          | 0             | 0             | 0            |
| 0           | 0           | 0            | 0            | 60210 - Rentals                                 | 0             | 0             | 0            |
| 0           | 13          | 50           | 0            | 60230 - Postage                                 | 0             | 0             | 0            |
| 24,192      | 29,311      | 88,758       | 112,158      | 60240 - Supplies                                | 93,906        | 0             | 0            |
| 19,790      | 7,650       | 41,089       | 41,089       | 60246 - Medical & Dental Supplies               | 34,089        | 0             | 0            |
| 163,344     | 173,772     | 185,488      | 185,488      | 60250 - Food                                    | 171,495       | 0             | 0            |
| 17,541      | 34,032      | 32,877       | 40,527       | 60260 - Training & Non-Local Travel             | 28,082        | 0             | 0            |
| 812         | 138         | 3,127        | 3,127        | 60270 - Local Travel                            | 505           | 0             | 0            |
| 1,000       | 1,999       | 4,800        | 5,800        | 60340 - Dues & Subscriptions                    | 2,300         | 0             | 0            |
| 0           | 0           | 0            | 0            | 95101 - Settle Matrl & Svcs                     | 0             | 0             | 0            |
| 252,199     | 266,394     | 374,055      | 388,189      | TOTAL Materials & Supplies                      | 330,377       | 0             | 0            |
| 10,673,298  | 10,641,452  | 11,860,779   |              | 60000 - Permanent                               | 11,380,603    |               | 0            |
| 12,896      | 188,359     | 250,612      | ,            | 60100 - Temporary                               | 225,940       | 0             | 0            |
| 82,419      | 64,666      | 32,880       | ,            | 60110 - Overtime                                | 32,880        | 0             | 0            |
| 232,215     | 265,441     | 265,895      | •            | 60120 - Premium                                 | 243,285       | 0             | 0            |
| 3,919,229   | 4,114,300   | 4,780,783    | 4,782,094    | 60130 - Salary Related                          | 4,839,779     | 0             | 0            |
| 1,824       | 49,212      | 75,673       | 80,419       | 60135 - Non Base Fringe                         | 76,638        | 0             | 0            |
| 3,209,050   | 3,224,195   | 3,705,768    | -, ,         | 60140 - Insurance Benefits                      | 3,463,062     | 0             | 0            |
| 280         | 9,739       | 86,498       | 93,100       | 60145 - Non Base Insurance                      | 95,660        | 0             | 0            |
| 822,267     | 119,142     | 0            | 0            | 95102 - Settle Labor                            | 0             | 0             | 0            |
| 18,953,478  | 18,676,506  | 21,058,888   | 21,119,725   | TOTAL Personnel                                 | 20,357,847    | 0             | 0            |
| 30,497,239  | 29,085,842  | 33,170,791   | 33,341,587   | TOTAL FUND 1505: Federal/State Program Fund     | 32,634,239    | 0             | 0            |

1505: Federal/State Program Fund

| FY17   | ADOPTED    | FY18   | ADOPTED    | FY19   | ADOPTED    |                                     | Sal   | ary   | FY20 F | PROPOSED   | FY20 / | APPROVED | FY20 | ADOPTED  |
|--------|------------|--------|------------|--------|------------|-------------------------------------|-------|-------|--------|------------|--------|----------|------|----------|
| FTE    | BASE AMT   | FTE    | BASE AMT   | FTE    | BASE AMT   | POSITION DETAIL                     | MIN   | MAX   | FTE    | BASE AMT   | FTE    | BASE AMT | FTE  | BASE AMT |
| 1.00   | 48,051     | 0.00   | 0          | 0.00   | 0          | 6002-Office Assistant/Sr            | 21.30 | 26.08 | 0.00   | 0          | 0.00   | 0        | 0.00 | 0        |
| 1.00   | 55,675     | 0.00   | 0          | 0.00   | 0          | 6003-Clerical Unit Coordinator      | 23.94 | 29.26 | 0.00   | 0          | 0.00   | 0        | 0.00 | 0        |
| 0.00   | 0          | 0.00   | 0          | 0.00   | 0          | 6020-Program Technician             | 21.30 | 26.08 | 0.15   | 8,025      | 0.00   | 0        | 0.00 | 0        |
| 0.00   | 0          | 0.00   | 0          | 0.00   | 0          | 6021-Program Specialist             | 28.45 | 34.90 | 0.50   | 36,575     | 0.00   | 0        | 0.00 | 0        |
| 1.00   | 57,834     | 2.00   | 121,230    | 1.00   | 64,271     | 6033-Administrative Analyst         | 29.26 | 35.90 | 1.00   | 69,420     | 0.00   | 0        | 0.00 | 0        |
| 0.00   | 0          | 0.00   | 0          | 2.00   | 86,818     | 6047-Community Health Specialist 2  | 21.92 | 26.85 | 2.00   | 94,380     | 0.00   | 0        | 0.00 | 0        |
| 0.00   | 0          | 0.00   | 0          | 1.00   | 58,304     | 6073-Data Analyst                   | 29.26 | 35.90 | 2.00   | 132,411    | 0.00   | 0        | 0.00 | 0        |
| 0.75   | 32,998     | 0.85   | 43,569     | 1.70   | 95,600     | 6074-Data Technician                | 23.25 | 28.45 | 0.00   | 0          | 0.00   | 0        | 0.00 | 0        |
| 0.00   | 0          | 0.00   | 0          | 1.00   | 53,420     | 6151-Mcso Records Coordinator       | 26.08 | 31.94 | 1.00   | 59,341     | 0.00   | 0        | 0.00 | 0        |
| 25.00  | 1,202,615  | 26.65  | 1,295,800  | 26.00  | 1,319,278  | 6157-Records Technician             | 21.92 | 26.85 | 26.00  | 1,411,221  | 0.00   | 0        | 0.00 | 0        |
| 11.73  | 576,292    | 14.63  | 741,630    | 16.83  | 888,071    | 6266-Corrections Technician         | 23.25 | 28.45 | 15.67  | 881,106    | 0.00   | 0        | 0.00 | 0        |
| 1.72   | 94,069     | 1.07   | 60,206     | 0.00   | 0          | 6267-Community Works Leader         | 23.94 | 29.26 | 0.00   | 0          | 0.00   | 0        | 0.00 | 0        |
| 9.00   | 562,797    | 7.00   | 451,564    | 7.00   | 484,897    | 6268-Corrections Counselor          | 29.26 | 35.90 | 6.00   | 446,823    | 0.00   | 0        | 0.00 | 0        |
| 12.12  | 799,396    | 11.61  | 758,269    | 11.50  | 786,777    | 6272-Juvenile Counselor             | 30.16 | 36.97 | 9.30   | 676,115    | 0.00   | 0        | 0.00 | 0        |
| 10.00  | 500,434    | 8.87   | 456,831    | 11.00  | 586,463    | 6273-Juvenile Custody Services Spec | 24.12 | 32.12 | 10.57  | 594,276    | 0.00   | 0        | 0.00 | 0        |
| 71.12  | 5,226,024  | 68.07  | 5,010,260  | 70.94  | 5,462,336  | 6276-Probation/Parole Officer       | 31.76 | 40.52 | 65.40  | 5,389,487  | 0.00   | 0        | 0.00 | 0        |
| 0.80   | 36,014     | 0.80   | 38,926     | 0.80   | 50,040     | 6285-Juvenile Counseling Assistant  | 26.08 | 31.94 | 0.00   | 0          | 0.00   | 0        | 0.00 | 0        |
| 0.00   | 0          | 1.00   | 57,981     | 1.00   | 61,796     | 6297-Case Manager 2                 | 25.34 | 31.03 | 1.00   | 65,039     | 0.00   | 0        | 0.00 | 0        |
| 0.60   | 33,405     | 0.00   | 0          | 0.00   | 0          | 6309-M & F Counselor Associate      | 29.26 | 35.90 | 0.55   | 41,310     | 0.00   | 0        | 0.00 | 0        |
| 0.24   | 7,682      | 0.00   | 0          | 0.00   | 0          | 6341-Program Aide                   | 16.53 | 20.10 | 0.00   | 0          | 0.00   | 0        | 0.00 | 0        |
| 0.00   | 0          | 0.19   | 12,064     | 0.00   | 0          | 6344-Basic Skills Educator          | 26.85 | 32.88 | 0.00   | 0          | 0.00   | 0        | 0.00 | 0        |
| 6.64   | 444,851    | 4.87   | 320,438    | 6.00   | 415,127    | 6365-Mental Health Consultant       | 31.03 | 38.11 | 5.63   | 414,399    | 0.00   | 0        | 0.00 | 0        |
| 0.00   | 0          | 0.54   | 40,655     | 0.51   | 40,521     | 6369-Marriage And Family Counselor  | 32.88 | 40.45 | 0.00   | 0          | 0.00   | 0        | 0.00 | 0        |
| 0.00   | 0          | 1.00   | 67,407     | 1.40   | 111,248    | 6456-Data Analyst/Sr                | 34.90 | 42.90 | 1.37   | 115,239    | 0.00   | 0        | 0.00 | 0        |
| 2.00   | 152,490    | 2.00   | 134,417    | 2.00   | 173,754    | 9361-Program Supervisor             | 29.77 | 45.94 | 2.00   | 181,001    | 0.00   | 0        | 0.00 | 0        |
| 0.00   | 0          | 0.00   | 0          | 0.32   | 38,253     | 9366-Quality Manager                | 39.73 | 59.60 | 0.15   | 18,666     | 0.00   | 0        | 0.00 | 0        |
| 12.98  | 1,231,191  | 12.82  | 1,259,077  | 10.79  | 1,048,845  | 9620-Community Justice Manager      | 34.70 | 52.05 | 7.08   | 745,769    | 0.00   | 0        | 0.00 | 0        |
| 0.00   | 27,346     | 0.00   | 1,022      | 0.00   | 34,960     | SALARY/ACTG ADJUSTMENTS             | N/A   | N/A   | 0.00   | 0          | 0.00   | 0        | 0.00 | 0        |
| 167.70 | 11,089,164 | 163.97 | 10,871,346 | 172.79 | 11,860,779 | TOTAL BUDGET                        |       |       | 157.37 | 11,380,603 | 0.00   | 0        | 0.00 | 0        |

#### **Community Justice**

| FY17 ACTUAL | FY18 ACTUAL | FY19 ADOPTED | FY19 REVISED | EXPENDITURE DETAIL  | FY20 PROPOSED | FY20 APPROVED | FY20 ADOPTED |
|-------------|-------------|--------------|--------------|---|---------------|---------------|--------------|
| 2,399       | 2,114       | 500          | 500          | 60155 - Direct Client Assistance                          | 500           | 0             | 0            |
| 50          | 175         | 10,500       | 10,500       | 60160 - Pass-Through & Program Support                    | 0             | 0             | 0            |
| 124,149     | 120,064     | 145,487      | 147,276      | 60170 - Professional Services                             | 95,576        | 0             | 0            |
| 126,598     | 122,353     | 156,487      | 158,276      | TOTAL Contractual Services                                | 96,076        | 0             | 0            |
| 43,346      | 41,387      | 47,974       | 281,860      | 60350 - Indirect Expense                                  | 262,548       | 0             | 0            |
| 4,140       | 3,829       | 4,030        | 4,030        | 60370 - Internal Service Telecommunications               | 0             | 0             | 0            |
| 0           | 0           | 325          | 325          | 60410 - Internal Service Fleet Services                   | 0             | 0             | 0            |
| 45,066      | 47,969      | 55,425       | 54,011       | 60430 - Internal Service Facilities & Property Management | 56,609        | 0             | 0            |
| 0           | 0           | 0            | 1,414        | 60432 - Internal Service Enhanced Building Services       | 1,190         | 0             | 0            |
| 0           | 0           | 0            | 0            | 60435 - Internal Service Facilities Service Requests      | 5,000         | 0             | 0            |
| 12,160      | 14,639      | 14,096       | 14,096       | 60440 - Internal Service Other                            | 15,029        | 0             | 0            |
| 5,024       | 4,417       | 5,925        | 3,531        | 60460 - Internal Service Distribution & Records           | 3,299         | 0             | 0            |
| 202,940     | 183,394     | 233,886      | 0            | 6O355 - Dept Indirect                                     | 0             | 0             | 0            |
| 849         | 1,368       | 0            | 0            | 95430 - Settle Bldg Mgmt Svc                              | 0             | 0             | 0            |
| 313,525     | 297,004     | 361,661      | 359,267      | TOTAL Internal Services                                   | 343,675       | 0             | 0            |
| 10,386      | 3,638       | 4,966        | 0            | 60180 - Printing  | 0             | 0             | 0            |
| 1,324       | 358         | 0            | 0            | 60200 - Communications                                    | 0             | 0             | 0            |
| 0           | 25          | 0            | 3,177        | 60210 - Rentals   | 3,509         | 0             | 0            |
| 29          | 0           | 300          | 0            | 60230 - Postage   | 0             | 0             | 0            |
| 3,292       | 3,963       | 5,447        | 8,141        | 60240 - Supplies  | 5,160         | 0             | 0            |
| 0           | 21          | 0            | 0            | 60246 - Medical & Dental Supplies                         | 0             | 0             | 0            |
| 15,374      | 10,625      | 12,069       | 12,069       | 60260 - Training & Non-Local Travel                       | 12,069        | 0             | 0            |
| 917         | 714         | 1,200        | 1,200        | 60270 - Local Travel                                      | 914           | 0             | 0            |
| 4,008       | 1,615       | 0            | 0            | 60320 - Refunds   | 0             | 0             | 0            |
| 4,975       | 3,134       | 1,894        | 1,894        | 60340 - Dues & Subscriptions                              | 1,894         | 0             | 0            |
| 0           | -26,777     | 0            | 0            | 95101 - Settle Matrl & Svcs                               | 0             | 0             | 0            |
| 40,304      | -2,683      | 25,876       | 26,481       | TOTAL Materials & Supplies                                | 23,546        | 0             | 0            |
| 979,544     | 950,935     | 995,976      | 995,976      | 60000 - Permanent   | 867,211       | 0             | o            |
| 44,966      | 20,660      | 0            | 0            | 60100 - Temporary   | 0             | 0             | 0            |
| 1,001       | 1,578       | 0            | 0            | 60110 - Overtime  | 0             | 0             | 0            |
| 17,797      | 16,565      | 12,404       | 12,404       | 60120 - Premium   | 26,780        | 0             | 0            |
| 331,053     | 355,203     | 407,308      | 407,308      | 60130 - Salary Related                                    | 380,086       | 0             | 0            |
| 6,983       | 3,823       | 0            | 0            | 60135 - Non Base Fringe                                   | 0             | 0             | 0            |
| 313,003     | 294,779     | 297,760      | 297,760      | 60140 - Insurance Benefits                                | 259,507       | 0             | 0            |
| 1,537       | 394         | 0            | 0            | 60145 - Non Base Insurance                                | 0             | 0             | 0            |
| -53,975     | -105,395    | 0            | 0            | 95102 - Settle Labor                                      | 0             | 0             | 0            |
| 1,641,909   | 1,538,542   | 1,713,448    | 1,713,448    | TOTAL Personnel   | 1,533,584     | 0             | 0            |
| 2,122,336   | 1,955,215   | 2,257,472    | 2,257,472    | TOTAL FUND 1516: Justice Services Special Ops<br>Fund     | 1,996,881     | 0             | 0            |

#### **COMMUNITY JUSTICE**

1516: Justice Services Special Ops Fund

| FY17  | ADOPTED   | FY18  | ADOPTED   | FY19 ADOPTED |          | Salary Salary                      |       | ary   | FY20 I | PROPOSED | FY20 / | APPROVED | FY20 | ADOPTED  |
|-------|-----------|-------|-----------|--------------|----------|------------------------------------|-------|-------|--------|----------|--------|----------|------|----------|
| FTE   | BASE AMT  | FTE   | BASE AMT  | FTE          | BASE AMT | POSITION DETAIL                    | MIN   | MAX   | FTE    | BASE AMT | FTE    | BASE AMT | FTE  | BASE AMT |
| 0.48  | 18,968    | 1.24  | 45,049    | 0.00         | 0        | 6001-Office Assistant 2            | 18.47 | 22.57 | 0.51   | 20,732   | 0.00   | 0        | 0.00 | 0        |
| 1.00  | 48,051    | 1.00  | 50,128    | 1.00         | 51,867   | 6002-Office Assistant/Sr           | 21.30 | 26.08 | 1.00   | 54,664   | 0.00   | 0        | 0.00 | 0        |
| 1.00  | 57,690    | 1.00  | 60,168    | 1.00         | 64,113   | 6022-Program Coordinator           | 28.45 | 34.90 | 1.00   | 69,252   | 0.00   | 0        | 0.00 | 0        |
| 6.86  | 350,042   | 4.59  | 241,408   | 2.51         | 129,518  | 6266-Corrections Technician        | 23.25 | 28.45 | 2.37   | 130,533  | 0.00   | 0        | 0.00 | 0        |
| 0.00  | 0         | 0.21  | 11,839    | 0.00         | 0        | 6267-Community Works Leader        | 23.94 | 29.26 | 0.00   | 0        | 0.00   | 0        | 0.00 | 0        |
| 3.16  | 229,471   | 4.07  | 294,772   | 2.13         | 131,375  | 6276-Probation/Parole Officer      | 31.76 | 40.52 | 1.57   | 132,865  | 0.00   | 0        | 0.00 | 0        |
| 1.40  | 88,001    | 2.00  | 124,924   | 0.90         | 57,844   | 6309-M & F Counselor Associate     | 29.26 | 35.90 | 0.90   | 62,478   | 0.00   | 0        | 0.00 | 0        |
| 3.00  | 228,102   | 2.46  | 180,161   | 2.50         | 192,275  | 6369-Marriage And Family Counselor | 32.88 | 40.45 | 2.00   | 162,272  | 0.00   | 0        | 0.00 | 0        |
| 0.00  | 0         | 0.10  | 6,736     | 0.15         | 10,766   | 9006-Administrative Analyst        | 26.48 | 39.71 | 0.13   | 10,004   | 0.00   | 0        | 0.00 | 0        |
| 0.10  | 8,742     | 0.10  | 9,568     | 0.61         | 54,497   | 9364-Manager 2                     | 37.13 | 55.70 | 0.41   | 39,275   | 0.00   | 0        | 0.00 | 0        |
| 0.00  | 0         | 0.07  | 9,191     | 0.19         | 26,492   | 9602-Division Director 2           | 46.34 | 69.51 | 0.12   | 16,919   | 0.00   | 0        | 0.00 | 0        |
| 0.80  | 77,144    | 0.80  | 80,742    | 2.67         | 277,229  | 9620-Community Justice Manager     | 34.70 | 52.05 | 1.59   | 168,217  | 0.00   | 0        | 0.00 | 0        |
| 17.80 | 1,106,211 | 17.64 | 1,114,686 | 13.66        | 995,976  | TOTAL BUDGET                       |       | •     | 11.60  | 867,211  | 0.00   | 0        | 0.00 | 0        |

Community Justice FUND 1519: Video Lottery Fund

| FY17 ACTUAL | FY18 ACTUAL | FY19 ADOPTED | FY19 REVISED | EXPENDITURE DETAIL                              | FY20 PROPOSED | FY20 APPROVED | FY20 ADOPTED |
|-------------|-------------|--------------|--------------|---|---------------|---------------|--------------|
| 17,953      | 7,500       | 76,932       | 76,932       | 60155 - Direct Client Assistance                | 0             | 0             | 0            |
| 5,764       | 0           | 0            | 0            | 60170 - Professional Services                   | 0             | 0             | 0            |
| 0           | 5,645       | 0            | 0            | 95106 - Settle Passthru/Supp                    | 0             | 0             | 0            |
| 23,717      | 13,145      | 76,932       | 76,932       | TOTAL Contractual Services                      | 0             | 0             | 0            |
| 1,885       | 4,882       | 2,459        | 65           | 60460 - Internal Service Distribution & Records | 0             | 0             | 0            |
| 0           | 560         | 0            | 0            | 95430 - Settle Bldg Mgmt Svc                    | 0             | 0             | 0            |
| 1,885       | 5,442       | 2,459        | 65           | TOTAL Internal Services                         | 0             | 0             | 0            |
| 667         | 0           | 6,710        | 9,104        | 60240 - Supplies                                | 0             | 0             | 0            |
| 3,632       | 0           | 0            | 0            | 60260 - Training & Non-Local Travel             | 0             | 0             | 0            |
| 0           | 0           | 472          |              | 60270 - Local Travel                            | 0             | 0             | 0            |
| 6,625       | 0           | 0            | 0            | 60340 - Dues & Subscriptions                    | 0             | 0             | 0            |
| 0           | 4,224       | 0            | 0            | 95101 - Settle Matrl & Svcs                     | 0             | 0             | 0            |
| 10,924      | 4,224       | 7,182        | 9,576        | TOTAL Materials & Supplies                      | 0             | 0             | 0            |
| 1,041,683   | 1,083,498   | 1,174,658    | 1,174,658    | 60000 - Permanent                               | 0             | 0             | 0            |
| 32,524      | 0           | 17,477       | 17,477       | 60100 - Temporary                               | 0             | 0             | 0            |
| 38          | 191         | 0            | 0            | 60110 - Overtime                                | 0             | 0             | 0            |
| 10,305      | 7,347       | 7,391        | 7,391        | 60120 - Premium                                 | 0             | 0             | 0            |
| 356,413     | 398,120     | 441,153      | 441,153      | 60130 - Salary Related                          | 0             | 0             | 0            |
| 6,557       | 0           | 1,470        | 1,470        | 60135 - Non Base Fringe                         | 0             | 0             | 0            |
| 321,718     | 333,047     | 363,409      | 363,409      | 60140 - Insurance Benefits                      | 0             | 0             | 0            |
| 706         | 0           | 280          | 280          | 60145 - Non Base Insurance                      | 0             | 0             | 0            |
| 470,202     | 121,283     | 0            | 0            | 95102 - Settle Labor                            | 0             | 0             | 0            |
| 2,240,145   | 1,943,487   | 2,005,838    | 2,005,838    | TOTAL Personnel                                 | 0             | 0             | 0            |
| 2,276,671   | 1,966,298   | 2,092,411    | 2,092,411    | TOTAL FUND 1519: Video Lottery Fund             | 0             | 0             | 0            |

#### COMMUNITY JUSTICE 1519: Video Lottery Fund

| FY17  | ADOPTED   | FY18  | ADOPTED   | FY19  | ADOPTED   |                                | Sal   | ary   | FY20 I | PROPOSED | FY20 | APPROVED | FY20 | ADOPTED  |
|-------|-----------|-------|-----------|-------|-----------|--------------------------------|-------|-------|--------|----------|------|----------|------|----------|
| FTE   | BASE AMT  | FTE   | BASE AMT  | FTE   | BASE AMT  | POSITION DETAIL                | MIN   | MAX   | FTE    | BASE AMT | FTE  | BASE AMT | FTE  | BASE AMT |
| 3.00  | 109,541   | 0.00  | 0         | 0.00  | 0         | 6001-Office Assistant 2        | 18.47 | 22.57 | 0.00   | 0        | 0.00 | 0        | 0.00 | 0        |
| 1.00  | 39,016    | 0.00  | 0         | 0.00  | 0         | 6002-Office Assistant/Sr       | 21.30 | 26.08 | 0.00   | 0        | 0.00 | 0        | 0.00 | 0        |
| 1.00  | 54,120    | 3.00  | 149,789   | 2.00  | 113,406   | 6266-Corrections Technician    | 23.25 | 28.45 | 0.00   | 0        | 0.00 | 0        | 0.00 | 0        |
| 9.00  | 616,491   | 14.00 | 897,056   | 12.00 | 794,989   | 6268-Corrections Counselor     | 29.26 | 35.90 | 0.00   | 0        | 0.00 | 0        | 0.00 | 0        |
| 3.50  | 210,213   | 0.81  | 51,429    | 1.00  | 65,695    | 6344-Basic Skills Educator     | 26.85 | 32.88 | 0.00   | 0        | 0.00 | 0        | 0.00 | 0        |
| 3.00  | 255,802   | 2.00  | 201,854   | 2.00  | 200,568   | 9620-Community Justice Manager | 34.70 | 52.05 | 0.00   | 0        | 0.00 | 0        | 0.00 | 0        |
| 20.50 | 1,285,183 | 19.81 | 1,300,128 | 17.00 | 1,174,658 | TOTAL BUDGET                   |       | •     | 0.00   | 0        | 0.00 | 0        | 0.00 | 0        |

Community Services FUND 1000: General Fund

| FY17 ACTUAL | FY18 ACTUAL | FY19 ADOPTED | FY19 REVISED                          | EXPENDITURE DETAIL   | FY20 PROPOSED | FY20 APPROVED | FY20 ADOPTED |
|-------------|-------------|--------------|---------------------------------------|--|---------------|---------------|--------------|
| 12,312      | 290,715     | 0            | 0                                     | 60550 - Capital Equipment - Expenditure                      | 0             | 0             | 0            |
| 12,312      | 290,715     | 0            | 0                                     | TOTAL Capital Outlay   | 0             | 0             | 0            |
| 70,000      | 0           | 0            | 0                                     | 60150 - County Match & Sharing                               | 0             | 0             | 0            |
| 33,488      | 2,677       | 0            |                                       | 60155 - Direct Client Assistance                             | 0             | 0             | o            |
| 0           | 0           | 0            | 0                                     | 60160 - Pass-Through & Program Support                       | 0             | 0             | 0            |
| 658,141     | 683,601     | 828,215      | 1,559,370                             | 60170 - Professional Services                                | 1,741,411     | 0             | 0            |
| 761,629     | 686,278     | 828,215      | 1,559,370                             | TOTAL Contractual Services                                   | 1,741,411     | 0             | 0            |
| 91,326      | 82,345      | 97,279       | 97,279                                | 60370 - Internal Service Telecommunications                  | 86,858        | 0             | 0            |
| 1,232,413   | 1,465,034   | 1,416,013    | 1,416,013                             | 60380 - Internal Service Data Processing                     | 1,420,986     | 0             | 0            |
| 207,202     | 182,112     | 272,977      | 272,977                               | 60410 - Internal Service Fleet Services                      | 314,030       | 0             | 0            |
| 1,092,213   | 1,199,860   | 1,288,013    | 1,288,013                             | 60430 - Internal Service Facilities & Property<br>Management | 1,307,579     | 0             | 0            |
| 0           | 0           | 0            | 0                                     | 60432 - Internal Service Enhanced Building Services          | 5,599         | 0             | o            |
| 7,737       | 2,259       | 128,400      |                                       | 60440 - Internal Service Other                               | 144,400       | 0             | o            |
| 122,165     | 117,980     | 101,920      |                                       | 60460 - Internal Service Distribution & Records              | 113,771       | 0             | o            |
| 0           | 0           | 0            | 0                                     | 6O355 - Dept Indirect  | 0             | 0             | 0            |
| 363,724     | 105,264     | 0            | 0                                     | 95430 - Settle Bldg Mgmt Svc                                 | 0             | 0             | o            |
| 3,116,778   | 3,154,855   | 3,304,602    | 3,304,602                             | TOTAL Internal Services                                      | 3,393,223     | 0             | 0            |
| 633,526     | 573,771     | 795,902      | 0                                     | 60180 - Printing   | 0             | 0             | 0            |
| 718         | -54         | 0            | 0                                     | 60190 - Utilities  | 0             | 0             | 0            |
| 44,706      | 9,622       | 12,640       | 12,640                                | 60200 - Communications                                       | 17,910        | 0             | 0            |
| 14,305      | 9,494       | 32,674       | 69,374                                | 60210 - Rentals  | 19,316        | 0             | 0            |
| 45,370      | 102,853     | 70,500       | 70,500                                | 60220 - Repairs & Maintenance                                | 66,076        | 0             | 0            |
| 204,457     | 228,610     | 316,395      | 0                                     | 60230 - Postage  | 0             | 0             | 0            |
| 417,506     | 259,990     | 306,551      | 612,995                               | 60240 - Supplies   | 661,183       | 0             | 0            |
| 103,892     | 205,859     | 172,668      | 172,668                               | 60246 - Medical & Dental Supplies                            | 122,500       | 0             | 0            |
| 5,879       | 4,247       | 6,000        | · · · · · · · · · · · · · · · · · · · | 60250 - Food   | 0             | 0             | 0            |
| 34,200      | 18,577      | 52,100       | 52,100                                | 60260 - Training & Non-Local Travel                          | 62,100        |               | 0            |
| 3,891       | 5,028       | 5,560        | ,                                     | 60270 - Local Travel   | 4,610         | 0             | 0            |
| 130,254     | 158,746     | 166,520      | 166,520                               | 60290 - Software, Subscription Computing, Maintenance        | 161,685       | 0             | 0            |
| 1,732       | 1,484       | 1,500        |                                       | 60310 - Pharmaceuticals                                      | 0             | 0             | 0            |
| 6,505       | 8,208       | 12,300       | 12,300                                | 60340 - Dues & Subscriptions                                 | 9,612         | 0             | 0            |
| 777         | 1,287       | 0            | 0                                     | 60660 - Goods Issue  | 0             | 0             | 0            |
| -400        | -9,265      | 0            | 0                                     | 60680 - Cash Discounts Taken                                 | 0             | 0             | 0            |
| 4,052       | 6,793       | 0            | 0                                     | 92002 - Equipment Use  | 0             | 0             | 0            |
| 91,010      | 124,124     | 0            | 0                                     | 93001 - Assess Matrl & Svcs                                  | 0             | 0             | 0            |
| 1,454       | 1,945       | 0            |                                       | 95101 - Settle Matrl & Svcs                                  | 0             | 0             | 0            |
| 0           | 6           | 0            |                                       | 95110 - Settle Inv Accnt                                     | 0             | 0             | 0            |
| 0           | 0           | 0            | 0                                     | 95112 - Settle Equip Use                                     | 0             | 0             | 0            |
| 1,743,833   | 1,711,325   | 1,951,310    | 1,182,157                             | TOTAL Materials & Supplies                                   | 1,124,992     | 0             | 0            |
| 5,174,410   | 5,422,148   | 6,116,622    | 6,159,967                             | 60000 - Permanent  | 6,460,124     | o             | 0            |

Community Services FUND 1000: General Fund

| FY17 ACTUAL | FY18 ACTUAL | FY19 ADOPTED | FY19 REVISED | EXPENDITURE DETAIL               | FY20 PROPOSED | FY20 APPROVED | FY20 ADOPTED |
|-------------|-------------|--------------|--------------|----------------------------------|---------------|---------------|--------------|
| 410,994     | 331,601     | 489,108      | 480,133      | 60100 - Temporary                | 472,079       | 0             | 0            |
| 173,209     | 170,223     | 120,548      | 120,548      | 60110 - Overtime                 | 113,556       | 0             | 0            |
| 19,449      | 16,816      | 12,687       | 12,687       | 60120 - Premium                  | 9,200         | 0             | 0            |
| 1,704,203   | 1,865,915   | 2,176,018    | 2,191,324    | 60130 - Salary Related           | 2,420,128     | 0             | 0            |
| 52,250      | 34,663      | 36,845       | 36,845       | 60135 - Non Base Fringe          | 31,023        | 0             | 0            |
| 1,691,486   | 1,769,265   | 2,052,952    | 2,056,029    | 60140 - Insurance Benefits       | 2,092,871     | 0             | 0            |
| 11,032      | 8,133       | 7,837        | 7,837        | 60145 - Non Base Insurance       | 7,205         | 0             | 0            |
| 258,607     | 238,061     | 0            | 0            | 90001 - ATYP Posting (CATS)      | 0             | 0             | 0            |
| 6,352       | 2,745       | 0            | 0            | 90002 - ATYP On Call (CATS)      | 0             | 0             | 0            |
| 3,915       | 1,949       | 0            | 0            | 92001 - Sheriff Office OT (CATS) | 0             | 0             | 0            |
| 25,365      | 26,239      | 0            | 0            | 93002 - Assess Labor             | 0             | 0             | 0            |
| 8,949       | 10,537      | 0            | 0            | 95102 - Settle Labor             | 0             | 0             | 0            |
| 9,540,222   | 9,898,294   | 11,012,617   | 11,065,370   | TOTAL Personnel                  | 11,606,186    | 0             | 0            |
| 15,174,773  | 15,741,465  | 17,096,744   | 17,111,499   | TOTAL FUND 1000: General Fund    | 17,865,812    | 0             | 0            |

#### COMMUNITY SERVICES 1000: General Fund

| COIVII | HUNIII SEKV | ICES  |          |       |          | _                                       |       |       |        |          |        |          | .000: G | eneral Fund |
|--------|-------------|-------|----------|-------|----------|---|-------|-------|--------|----------|--------|----------|---------|-------------|
| FY1    | 7 ADOPTED   | FY18  | ADOPTED  | FY19  | ADOPTED  |   | Sal   | ary   | FY20 I | PROPOSED | FY20 / | APPROVED | FY20    | ADOPTED     |
| FTE    | BASE AMT    | FTE   | BASE AMT | FTE   | BASE AMT | POSITION DETAIL                         | MIN   | MAX   | FTE    | BASE AMT | FTE    | BASE AMT | FTE     | BASE AMT    |
| 11.0   | 0 410,862   | 11.00 | 412,787  | 11.00 | 435,685  | 6001-Office Assistant 2                 | 18.47 | 22.57 | 11.00  | 463,178  | 0.00   | 0        | 0.00    | 0           |
| 8.0    | 0 371,758   | 8.00  | 376,271  | 7.00  | 352,148  | 6002-Office Assistant/Sr                | 21.30 | 26.08 | 6.00   | 319,475  | 0.00   | 0        | 0.00    | 0           |
| 0.0    | 0 0         | 0.00  | 0        | 1.00  | 55,992   | 6005-Executive Specialist               | 24.62 | 30.16 | 1.00   | 55,202   | 0.00   | 0        | 0.00    | 0           |
| 0.0    | 0 0         | 1.00  | 44,444   | 1.00  | 45,984   | 6020-Program Technician                 | 21.30 | 26.08 | 1.00   | 50,058   | 0.00   | 0        | 0.00    | 0           |
| 4.0    | 0 237,682   | 6.00  | 360,379  | 6.00  | 372,468  | 6021-Program Specialist                 | 28.45 | 34.90 | 4.00   | 261,177  | 0.00   | 0        | 0.00    | 0           |
| 3.0    | 0 174,316   | 3.00  | 181,452  | 2.00  | 128,337  | 6022-Program Coordinator                | 28.45 | 34.90 | 2.00   | 137,885  | 0.00   | 0        | 0.00    | 0           |
| 1.0    | 0 72,711    | 1.00  | 73,628   | 1.00  | 83,231   | 6026-Budget Analyst                     | 33.84 | 41.65 | 1.00   | 87,298   | 0.00   | 0        | 0.00    | 0           |
| 1.0    | 0 68,499    | 1.00  | 69,363   | 1.00  | 71,725   | 6033-Administrative Analyst             | 29.26 | 35.90 | 1.00   | 75,246   | 0.00   | 0        | 0.00    | 0           |
| 1.0    | 0 50,385    | 1.00  | 52,528   | 0.00  | 0        | 6054-Administrative Assistant           | N/A   | N/A   | 0.00   | 0        | 0.00   | 0        | 0.00    | 0           |
| 4.0    | 0 139,350   | 4.00  | 144,888  | 8.00  | 285,754  | 6062-Animal Care Aide                   | 16.99 | 20.68 | 8.00   | 302,518  | 0.00   | 0        | 0.00    | 0           |
| 1.0    | 0 86,807    | 1.00  | 87,902   | 1.00  | 90,950   | 6063-Project Manager                    | 36.97 | 45.51 | 1.00   | 95,389   | 0.00   | 0        | 0.00    | 0           |
| 11.0   | 0 459,925   | 9.00  | 384,011  | 9.00  | 398,597  | 6065-Animal Care Technician             | 19.53 | 23.94 | 9.00   | 415,150  | 0.00   | 0        | 0.00    | 0           |
| 4.0    | 0 199,808   | 4.00  | 205,032  | 4.00  | 215,117  | 6066-Veterinary Technician              | 23.25 | 28.45 | 4.00   | 229,701  | 0.00   | 0        | 0.00    | 0           |
| 8.0    | 0 409,675   | 8.00  | 420,731  | 8.00  | 433,275  | 6067-Animal Control Officer 2           | 23.94 | 29.26 | 8.00   | 459,810  | 0.00   | 0        | 0.00    | 0           |
| 0.0    | 0 0         | 1.00  | 54,933   | 1.00  | 58,612   | 6068-Planner 1                          | 28.45 | 34.90 | 2.00   | 126,577  | 0.00   | 0        | 0.00    | 0           |
| 2.0    | 0 86,960    | 2.00  | 83,725   | 2.00  | 89,249   | 6069-Animal Control Officer 1           | 20.68 | 25.35 | 2.00   | 97,241   | 0.00   | 0        | 0.00    | 0           |
| 2.0    | 0 81,440    | 2.00  | 80,334   | 2.00  | 84,264   | 6072-Animal Control Dispatcher          | 20.68 | 25.34 | 2.00   | 91,888   | 0.00   | 0        | 0.00    | 0           |
| 6.0    | 0 409,092   | 0.00  | 0        | 0.00  | 0        | 6075-Planner                            | 31.94 | 39.26 | 0.00   | 0        | 0.00   | 0        | 0.00    | 0           |
| 0.0    | 0 0         | 4.00  | 273,171  | 4.00  | 294,758  | 6075-Planner 2                          | 31.94 | 39.26 | 2.00   | 155,259  | 0.00   | 0        | 0.00    | 0           |
| 2.0    | 0 141,465   | 3.00  | 236,646  | 3.00  | 252,163  | 6078-Planner/Sr                         | 35.90 | 44.20 | 3.00   | 265,403  | 0.00   | 0        | 0.00    | 0           |
| 1.0    | 0 70,531    | 1.00  | 82,471   | 0.00  | 0        | 6087-Research/Evaluation Analyst/Sr     | 36.97 | 45.51 | 0.00   | 0        | 0.00   | 0        | 0.00    | 0           |
| 2.0    | 0 148,489   | 2.00  | 152,456  | 2.00  | 159,960  | 6088-Program Specialist/Sr              | 33.84 | 41.65 | 3.00   | 235,820  | 0.00   | 0        | 0.00    | 0           |
| 2.0    | 0 148,405   | 2.00  | 152,068  | 2.00  | 159,424  | 6200-Program Communications Coordinator | 34.90 | 42.90 | 2.00   | 169,597  | 0.00   | 0        | 0.00    | 0           |
| 1.0    | 0 62,161    | 1.00  | 69,812   | 1.00  | 72,221   | 9006-Administrative Analyst             | 26.48 | 39.71 | 1.00   | 71,770   | 0.00   | 0        | 0.00    | 0           |
| 0.0    | 0 0         | 0.00  | 0        | 2.00  | 110,219  | 9025-Operations Supervisor              | 25.72 | 36.01 | 2.00   | 125,736  | 0.00   | 0        | 0.00    | 0           |
| 0.0    | 0 0         | 0.00  | 0        | 1.00  | 90,935   | 9041-Research Scientist                 | 37.13 | 55.70 | 1.00   | 97,504   | 0.00   | 0        | 0.00    | 0           |
| 1.0    | 0 68,826    | 1.00  | 58,867   | 1.00  | 62,724   | 9080-Human Resources Analyst 1          | 25.77 | 36.08 | 1.00   | 53,816   | 0.00   | 0        | 0.00    | 0           |
| 0.0    | 0 0         | 0.00  | 0        | 0.00  | 0        | 9146-Planner/Principal                  | 37.13 | 55.70 | 1.00   | 101,764  | 0.00   | 0        | 0.00    | 0           |
| 1.0    | 0 113,676   | 1.00  | 120,841  | 1.00  | 120,841  | 9336-Finance Manager                    | 39.73 | 59.60 | 0.00   | 0        | 0.00   | 0        | 0.00    | 0           |
| 0.0    | 0 0         | 0.00  | 0        | 0.00  | 0        | 9338-Finance Manager, Sr                | 46.34 | 69.51 | 1.00   | 145,148  | 0.00   | 0        | 0.00    | 0           |
| 2.0    | 0 137,076   | 3.00  | 212,824  | 2.00  | 131,489  | 9361-Program Supervisor                 | 29.77 | 45.94 | 2.00   | 150,883  | 0.00   | 0        | 0.00    | 0           |
| 2.0    | 0 223,860   | 2.00  | 230,633  | 1.00  | 112,772  | 9601-Division Director 1                | 42.91 | 64.37 | 1.00   | 120,918  | 0.00   | 0        | 0.00    | 0           |
|        |             |       |          |       |          |   |       |       |        |          |        |          |         |             |

#### COMMUNITY SERVICES 1000: General Fund

| FY17  | ADOPTED   | FY18  | ADOPTED   | FY19  | ADOPTED   |                                      | Sal   | lary  | FY20 I | PROPOSED  | FY20 / | APPROVED | FY20 | ADOPTED  |
|-------|-----------|-------|-----------|-------|-----------|--------------------------------------|-------|-------|--------|-----------|--------|----------|------|----------|
| FTE   | BASE AMT  | FTE   | BASE AMT  | FTE   | BASE AMT  | POSITION DETAIL                      | MIN   | MAX   | FTE    | BASE AMT  | FTE    | BASE AMT | FTE  | BASE AMT |
| 0.00  | 0         | 0.00  | 0         | 1.00  | 139,430   | 9602-Division Director 2             | 46.34 | 69.51 | 1.00   | 145,147   | 0.00   | 0        | 0.00 | 0        |
| 1.00  | 164,422   | 1.00  | 172,143   | 1.00  | 180,146   | 9610-Department Director 1           | 56.13 | 89.81 | 1.00   | 187,532   | 0.00   | 0        | 0.00 | 0        |
| 1.00  | 68,123    | 1.00  | 73,547    | 1.00  | 84,618    | 9615-Program Manager 1               | 34.45 | 53.19 | 1.00   | 84,654    | 0.00   | 0        | 0.00 | 0        |
| 1.00  | 91,795    | 1.00  | 149,295   | 1.00  | 154,445   | 9619-Deputy Director                 | 48.13 | 77.00 | 1.00   | 148,597   | 0.00   | 0        | 0.00 | 0        |
| 1.00  | 122,064   | 1.00  | 124,796   | 1.00  | 129,101   | 9621-Human Resources Manager 2       | 42.91 | 64.37 | 1.00   | 134,394   | 0.00   | 0        | 0.00 | 0        |
| 1.00  | 104,850   | 1.00  | 109,773   | 1.00  | 116,966   | 9666-Elections Manager               | 39.73 | 59.60 | 1.00   | 124,441   | 0.00   | 0        | 0.00 | 0        |
| 1.00  | 66,031    | 1.00  | 69,131    | 1.00  | 56,819    | 9670-Human Resources Analyst 2       | 28.33 | 42.49 | 1.00   | 74,984    | 0.00   | 0        | 0.00 | 0        |
| 1.00  | 92,005    | 1.00  | 93,523    | 1.00  | 96,749    | 9710-Management Assistant            | 34.45 | 48.24 | 1.00   | 100,716   | 0.00   | 0        | 0.00 | 0        |
| 0.00  | 0         | 0.00  | 0         | 0.00  | 0         | 9715-Human Resources Manager 1       | 37.13 | 55.70 | 1.00   | 77,533    | 0.00   | 0        | 0.00 | 0        |
| 1.00  | 60,696    | 0.00  | 0         | 0.00  | 0         | 9720-Operations Administrator        | 28.36 | 39.71 | 0.00   | 0         | 0.00   | 0        | 0.00 | 0        |
| 2.00  | 186,255   | 2.00  | 186,933   | 2.00  | 199,183   | 9746-Veterinarian                    | 42.91 | 64.37 | 2.00   | 213,571   | 0.00   | 0        | 0.00 | 0        |
| 1.00  | 61,862    | 1.00  | 94,325    | 2.00  | 178,599   | 9748-Human Resources Analyst, Senior | 32.43 | 48.65 | 2.00   | 188,452   | 0.00   | 0        | 0.00 | 0        |
| 0.00  | 52,989    | 0.00  | -33,077   | 0.00  | 11,672    | SALARY/ACTG ADJUSTMENTS              | N/A   | N/A   | 0.00   | 18,692    | 0.00   | 0        | 0.00 | 0        |
| 92.00 | 5,444,851 | 93.00 | 5,662,586 | 97.00 | 6,116,622 | TOTAL BUDGET                         |       |       | 96.00  | 6,460,124 | 0.00   | 0        | 0.00 | 0        |

Community Services FUND 1501: Road Fund

| FY17 ACTUAL | FY18 ACTUAL | FY19 ADOPTED | FY19 REVISED | EXPENDITURE DETAIL  | FY20 PROPOSED | FY20 APPROVED | FY20 ADOPTED |
|-------------|-------------|--------------|--------------|---|---------------|---------------|--------------|
| 441,697     | 71,607      | 0            | 0            | 60520 - Land - Expenditure                                | 815,000       | 0             | 0            |
| 457         | 2,268,592   | 22,832,600   | 22,710,413   | 60540 - Other Improvements - Expenditure                  | 7,320,000     | 0             | 0            |
| 5,590       | 9,600       | 0            | 0            | 60550 - Capital Equipment - Expenditure                   | 0             | 0             | 0            |
| 0           | 0           | 0            |              | 95109 - Settle Capital                                    | 0             | 0             | 0            |
| 447,744     | 2,349,799   | 22,832,600   | 22,710,413   | TOTAL Capital Outlay                                      | 8,135,000     | 0             | 0            |
| 30,859,288  | 32,754,757  | 40,001,300   | 40,001,300   | 60150 - County Match & Sharing                            | 43,028,968    | 0             | 0            |
| 13,872      | 26,784      | 25,000       | 25,000       | 60155 - Direct Client Assistance                          | 0             | 0             | 0            |
| 6,294       | 1,356       | 35,000       | 211,000      | 60160 - Pass-Through & Program Support                    | 60,000        | 0             | 0            |
| 705,584     | 4,222,238   | 1,447,036    | 1,410,628    | 60170 - Professional Services                             | 2,292,290     | 0             | 0            |
| 31,585,037  | 37,005,136  | 41,508,336   | 41,647,928   | TOTAL Contractual Services                                | 45,381,258    | 0             | 0            |
| 154,029     | 165,327     | 198,342      | 992,292      | 60350 - Indirect Expense                                  | 996,285       | 0             | 0            |
| 39,865      | 44,140      | 55,446       | 55,446       | 60370 - Internal Service Telecommunications               | 53,009        | 0             | 0            |
| 483,344     | 676,225     | 708,422      | 708,422      | 60380 - Internal Service Data Processing                  | 718,810       | 0             | 0            |
| 1,130,819   | 1,128,088   | 1,319,311    |              | 60410 - Internal Service Fleet Services                   | 1,462,189     | 0             | 0            |
| -315        | 0           | 0            | 0            | 60420 - Intl Svc Electronics                              | 0             | 0             | 0            |
| 422,570     | 443,865     | 613,243      | 613,243      | 60430 - Internal Service Facilities & Property Management | 622,563       | 0             | 0            |
| 0           | 0           | 0            | 0            | 60432 - Internal Service Enhanced Building Services       | 14,290        | 0             | 0            |
| 128,270     | 116,551     | 454,000      | 454,000      | 60440 - Internal Service Other                            | 525,128       | 0             | 0            |
| 384,507     | 291,832     | 291,832      | 291,832      | 60450 - Internal Service Capital Debt Retirement Fund     | 291,832       | 0             | 0            |
| 10,907      | 39,588      | 14,056       | 14,056       | 60460 - Internal Service Distribution & Records           | 35,813        | 0             | 0            |
| 384,490     | 458,490     | 783,866      | 0            | 6O355 - Dept Indirect                                     | 0             | 0             | 0            |
| 0           | 0           | 0            |              | 95107 - Settle Int Svc Expenses                           | 0             | 0             | 0            |
| 27,206      | 59,423      | 0            | 0            | 95430 - Settle Bldg Mgmt Svc                              | 0             | 0             | 0            |
| 3,165,691   | 3,423,529   | 4,438,518    | 4,448,602    | TOTAL Internal Services                                   | 4,719,919     | 0             | 0            |
| 13,259      | 15,012      | 5,400        | 0            | 60180 - Printing  | 0             | 0             | 0            |
| 38,404      | 24,447      | 35,500       | 35,500       | 60190 - Utilities   | 35,000        | 0             | 0            |
| 17,076      | 23,700      | 20,460       | 20,460       | 60200 - Communications                                    | 13,500        | 0             | 0            |
| 12,280      | 2,244       | 2,500        | ,            | 60210 - Rentals   | 2,750         | 0             | 0            |
| 186,605     | 70,810      | 224,000      |              | 60220 - Repairs & Maintenance                             | 200,000       | 0             | 0            |
| 314         | 186         | 0            |              | 60230 - Postage   | 0             | 0             | 0            |
| 760,334     | 482,008     | 1,388,878    |              | 60240 - Supplies  | 1,005,500     | 0             | 0            |
| 96          | -1,883      | 0            |              | 60246 - Medical & Dental Supplies                         | 0             | 0             | 0            |
| 0           | 0           | 0            |              | 60250 - Food  | 0             | 0             | 0            |
| 39,565      | 30,569      | 41,750       |              | 60260 - Training & Non-Local Travel                       | 51,000        | 0             | 0            |
| 631         | 695         | 2,100        | •            | 60270 - Local Travel                                      | 5,250         | 0             | 0            |
| 117,190     | 99,470      | 148,000      |              | 60290 - Software, Subscription Computing,<br>Maintenance  | 150,000       | 0             | 0            |
| 21,228      | 5,349       | 12,300       |              | 60340 - Dues & Subscriptions                              | 12,180        | 0             | 0            |
| 186,749     | 384,416     | 176,000      | -            | 60660 - Goods Issue                                       | 177,000       | 0             | 0            |
| -208        | -13         | 0            | -            | 60680 - Cash Discounts Taken                              | 0             | 0             | 0            |
| -10,790     | -725        | 0            |              | 92002 - Equipment Use                                     | 0             | 0             | 0            |
| -132,745    | -92,533     | 0            | 0            | 93001 - Assess Matrl & Svcs                               | 0             | 0             | 0            |

Community Services FUND 1501: Road Fund

| FY17 ACTUAL | FY18 ACTUAL | FY19 ADOPTED | FY19 REVISED | EXPENDITURE DETAIL           | FY20 PROPOSED | FY20 APPROVED | FY20 ADOPTED |
|-------------|-------------|--------------|--------------|------------------------------|---------------|---------------|--------------|
| -38,583     | -44,612     | 0            | 0            | 95101 - Settle Matrl & Svcs  | 0             | 0             | 0            |
| 0           | -16         | 0            | 0            | 95110 - Settle Inv Accnt     | 0             | 0             | o            |
| -20         | -440        | 0            | 0            | 95112 - Settle Equip Use     | 0             | 0             | 0            |
| 1,211,385   | 998,685     | 2,056,888    | 1,870,244    | TOTAL Materials & Supplies   | 1,652,180     | 0             | 0            |
| 3,789,867   | 3,957,415   | 4,614,818    | 4,711,518    | 60000 - Permanent            | 5,247,635     | 0             | 0            |
| 98,878      | 172,403     | 402,385      | 402,385      | 60100 - Temporary            | 272,480       | 0             | 0            |
| 166,149     | 238,147     | 95,500       | 95,500       | 60110 - Overtime             | 182,500       | 0             | 0            |
| 5,372       | 5,056       | 5,200        | 5,200        | 60120 - Premium              | 5,200         | 0             | 0            |
| 1,288,774   | 1,422,469   | 1,645,702    | 1,677,547    | 60130 - Salary Related       | 2,045,363     | 0             | 0            |
| 14,372      | 18,280      | 19,200       | 19,200       | 60135 - Non Base Fringe      | 21,259        | 0             | 0            |
| 1,198,711   | 1,268,824   | 1,462,988    | 1,493,598    | 60140 - Insurance Benefits   | 1,605,038     | 0             | 0            |
| 2,454       | 4,099       | 8,000        | 8,000        | 60145 - Non Base Insurance   | 4,671         | 0             | 0            |
| -235,491    | -62,467     | 0            | 0            | 90001 - ATYP Posting (CATS)  | 0             | 0             | 0            |
| -6,409      | -6,346      | 0            | 0            | 90002 - ATYP On Call (CATS)  | 0             | 0             | 0            |
| -81,151     | 26,614      | 0            | 0            | 93002 - Assess Labor         | 0             | 0             | 0            |
| -27,764     | -56,937     | 0            | 0            | 95102 - Settle Labor         | 0             | 0             | 0            |
| 0           | -237        | 0            | 0            | 95200 - ATYP Clean Up (Cent) | 0             | 0             | 0            |
| 6,213,761   | 6,987,321   | 8,253,793    | 8,412,948    | TOTAL Personnel              | 9,384,146     | 0             | 0            |
| 42,623,618  | 50,764,470  | 79,090,135   | 79,090,135   | TOTAL FUND 1501: Road Fund   | 69,272,503    | 0             | 0            |

| FY17  | ADOPTED  | FY18  | ADOPTED  | FY19  | ADOPTED  |   | Sal   | ary   | FY20 F | ROPOSED   | FY20 / | APPROVED | FY20 | ADOPTED  |
|-------|----------|-------|----------|-------|----------|---|-------|-------|--------|-----------|--------|----------|------|----------|
| FTE   | BASE AMT | FTE   | BASE AMT | FTE   | BASE AMT | POSITION DETAIL                         | MIN   | MAX   | FTE    | BASE AMT  | FTE    | BASE AMT | FTE  | BASE AMT |
| 1.00  | 63,050   | 1.00  | 63,211   | 1.00  | 66,040   | 3105-Sign Fabricator                    | 33.05 | 33.05 | 1.00   | 69,276    | 0.00   | 0        | 0.00 | 0        |
| 1.00  | 33,740   | 1.00  | 37,899   | 1.00  | 37,089   | 6001-Office Assistant 2                 | 18.47 | 22.57 | 1.00   | 40,558    | 0.00   | 0        | 0.00 | 0        |
| 0.00  | 0        | 0.00  | 0        | 0.50  | 21,069   | 6002-Office Assistant/Sr                | 21.30 | 26.08 | 0.00   | 0         | 0.00   | 0        | 0.00 | 0        |
| 1.00  | 57,259   | 1.00  | 59,724   | 1.00  | 63,642   | 6015-Contract Specialist                | 28.45 | 34.90 | 0.00   | 0         | 0.00   | 0        | 0.00 | 0        |
| 2.00  | 109,925  | 1.00  | 56,376   | 1.00  | 61,934   | 6029-Finance Specialist 1               | 25.34 | 31.03 | 2.00   | 114,018   | 0.00   | 0        | 0.00 | 0        |
| 1.00  | 62,702   | 0.00  | 0        | 0.00  | 0        | 6030-Finance Specialist 2               | 29.26 | 35.90 | 0.00   | 0         | 0.00   | 0        | 0.00 | 0        |
| 0.00  | 0        | 0.00  | 0        | 0.00  | 0        | 6031-Contract Specialist/Sr             | 33.84 | 41.65 | 1.00   | 72,965    | 0.00   | 0        | 0.00 | 0        |
| 1.00  | 64,250   | 2.00  | 132,441  | 3.00  | 214,952  | 6032-Finance Specialist/Sr              | 34.90 | 42.90 | 3.00   | 248,855   | 0.00   | 0        | 0.00 | 0        |
| 1.00  | 70,531   | 0.00  | 0        | 0.00  | 0        | 6063-Project Manager                    | 36.97 | 45.51 | 0.00   | 0         | 0.00   | 0        | 0.00 | 0        |
| 1.00  | 57,412   | 1.00  | 59,870   | 1.00  | 63,787   | 6073-Data Analyst                       | 29.26 | 35.90 | 1.00   | 69,420    | 0.00   | 0        | 0.00 | 0        |
| 2.00  | 136,583  | 2.00  | 139,790  | 2.00  | 141,494  | 6076-Transportation Planning Specialist | 31.94 | 39.26 | 2.00   | 157,909   | 0.00   | 0        | 0.00 | 0        |
| 1.00  | 66,568   | 1.00  | 71,604   | 1.00  | 76,340   | 6078-Planner/Sr                         | 35.90 | 44.20 | 1.00   | 82,496    | 0.00   | 0        | 0.00 | 0        |
| 1.00  | 78,704   | 1.00  | 80,484   | 1.00  | 83,232   | 6088-Program Specialist/Sr              | 33.84 | 41.65 | 2.00   | 174,596   | 0.00   | 0        | 0.00 | 0        |
| 1.00  | 45,355   | 1.00  | 45,927   | 1.00  | 47,501   | 6092-Maintenance Worker                 | 19.53 | 23.94 | 1.00   | 50,178    | 0.00   | 0        | 0.00 | 0        |
| 4.00  | 248,054  | 4.00  | 251,182  | 4.00  | 263,550  | 6096-Maintenance Specialist/Sr          | 27.62 | 33.84 | 4.00   | 279,097   | 0.00   | 0        | 0.00 | 0        |
| 3.00  | 152,238  | 3.00  | 155,750  | 3.00  | 167,456  | 6098-Striper Operator                   | 23.94 | 29.26 | 3.00   | 173,317   | 0.00   | 0        | 0.00 | 0        |
| 1.00  | 62,702   | 1.00  | 63,493   | 1.00  | 65,695   | 6105-Arborist/Vegetation Specialist     | 26.85 | 32.88 | 1.00   | 68,916    | 0.00   | 0        | 0.00 | 0        |
| 1.00  | 72,711   | 1.00  | 73,628   | 1.00  | 67,611   | 6111-Procurement Analyst/Sr             | 31.03 | 38.11 | 1.00   | 73,150    | 0.00   | 0        | 0.00 | 0        |
| 19.00 | 954,135  | 19.00 | 950,289  | 19.00 | 991,462  | 6176-Maintenance Specialist 1           | 23.25 | 28.45 | 19.00  | 1,049,289 | 0.00   | 0        | 0.00 | 0        |
| 1.00  | 60,886   | 1.00  | 61,654   | 1.00  | 63,792   | 6177-Maintenance Specialist 2           | 26.08 | 31.94 | 1.00   | 66,946    | 0.00   | 0        | 0.00 | 0        |
| 1.00  | 56,395   | 1.00  | 58,853   | 1.00  | 62,717   | 6178-Program Communications Specialist  | 28.45 | 34.90 | 1.00   | 67,767    | 0.00   | 0        | 0.00 | 0        |
| 0.00  | 0        | 0.00  | 0        | 0.00  | 0        | 6200-Program Communications Coordinator | 34.90 | 42.90 | 1.00   | 81,285    | 0.00   | 0        | 0.00 | 0        |
| 1.00  | 105,742  | 1.00  | 85,368   | 1.00  | 88,328   | 6211-Right-Of-Way Permits Specialist    | 35.90 | 44.20 | 1.00   | 92,643    | 0.00   | 0        | 0.00 | 0        |
| 1.00  | 55,675   | 1.00  | 56,376   | 1.00  | 58,304   | 6231-Engineering Technician 1           | 23.94 | 29.26 | 0.00   | 0         | 0.00   | 0        | 0.00 | 0        |
| 1.00  | 62,702   | 2.00  | 115,148  | 3.00  | 172,535  | 6232-Engineering Technician 2           | 26.85 | 32.88 | 3.00   | 185,108   | 0.00   | 0        | 0.00 | 0        |
| 3.00  | 209,463  | 3.00  | 220,332  | 3.00  | 228,444  | 6233-Engineering Technician 3           | 31.03 | 38.11 | 5.00   | 386,192   | 0.00   | 0        | 0.00 | 0        |
| 1.00  | 71,258   | 2.00  | 141,588  | 2.00  | 154,637  | 6235-Engineer 1(Intern)                 | 34.90 | 42.90 | 3.00   | 236,321   | 0.00   | 0        | 0.00 | 0        |
| 2.00  | 149,794  | 2.00  | 157,119  | 2.00  | 160,703  | 6236-Engineer 2                         | 39.26 | 48.29 | 2.00   | 194,951   | 0.00   | 0        | 0.00 | 0        |
| 1.00  | 91,478   | 1.00  | 95,400   | 1.50  | 145,820  | 6311-Engineer 3                         | 44.20 | 54.37 | 1.00   | 109,836   | 0.00   | 0        | 0.00 | 0        |
| 2.00  | 159,181  | 1.00  | 82,868   | 1.00  | 73,326   | 6456-Data Analyst/Sr                    | 34.90 | 42.90 | 1.00   | 77,688    | 0.00   | 0        | 0.00 | 0        |
| 0.00  | 0        | 1.00  | 65,984   | 1.00  | 70,307   | 9006-Administrative Analyst             | 26.48 | 39.71 | 1.00   | 75,386    | 0.00   | 0        | 0.00 | 0        |
| 3.00  | 207,518  | 3.00  | 214,955  | 0.00  | 0        | 9140-Road Operations Supervisor         | 28.36 | 39.71 | 0.00   | 0         | 0.00   | 0        | 0.00 | 0        |

#### COMMUNITY SERVICES 1501: Road Fund

| FY17  | ADOPTED   | FY18  | ADOPTED   | FY19  | ADOPTED   |                                     | Sal   | ary   | FY20 F | PROPOSED  | FY20 / | APPROVED | FY20 | ADOPTED  |
|-------|-----------|-------|-----------|-------|-----------|-------------------------------------|-------|-------|--------|-----------|--------|----------|------|----------|
| FTE   | BASE AMT  | FTE   | BASE AMT  | FTE   | BASE AMT  | POSITION DETAIL                     | MIN   | MAX   | FTE    | BASE AMT  | FTE    | BASE AMT | FTE  | BASE AMT |
| 1.00  | 61,862    | 1.00  | 62,883    | 1.00  | 90,614    | 9335-Finance Supervisor             | 32.43 | 48.65 | 1.00   | 97,160    | 0.00   | 0        | 0.00 | 0        |
| 0.00  | 0         | 0.00  | 0         | 2.00  | 152,427   | 9361-Program Supervisor             | 29.77 | 45.94 | 2.00   | 144,080   | 0.00   | 0        | 0.00 | 0        |
| 0.00  | 0         | 0.00  | 0         | 0.00  | 0         | 9364-Manager 2                      | 37.13 | 55.70 | 1.00   | 93,936    | 0.00   | 0        | 0.00 | 0        |
| 3.00  | 240,473   | 3.00  | 271,430   | 3.00  | 289,217   | 9615-Program Manager 1              | 34.45 | 53.19 | 2.00   | 201,212   | 0.00   | 0        | 0.00 | 0        |
| 1.00  | 107,850   | 1.00  | 112,914   | 1.00  | 120,313   | 9671-Engineering Services Manager 1 | 42.91 | 64.37 | 1.00   | 129,004   | 0.00   | 0        | 0.00 | 0        |
| 1.00  | 153,368   | 1.00  | 161,238   | 1.00  | 166,801   | 9676-County Engineer                | 51.98 | 83.16 | 1.00   | 173,640   | 0.00   | 0        | 0.00 | 0        |
| 0.00  | -85,217   | 0.00  | 40,477    | 0.00  | 83,679    | SALARY/ACTG ADJUSTMENTS             | N/A   | N/A   | 0.00   | 110,440   | 0.00   | 0        | 0.00 | 0        |
| 65.00 | 4,044,347 | 65.00 | 4,246,255 | 67.00 | 4,614,818 | TOTAL BUDGET                        |       |       | 71.00  | 5,247,635 | 0.00   | 0        | 0.00 | 0        |

#### **Community Services**

| FY17 ACTUAL | FY18 ACTUAL | FY19 ADOPTED | FY19 REVISED | EXPENDITURE DETAIL                              | FY20 PROPOSED | FY20 APPROVED | FY20 ADOPTED |
|-------------|-------------|--------------|--------------|---|---------------|---------------|--------------|
| 0           | 0           | 356,400      | 356,400      | 60540 - Other Improvements - Expenditure        | 475,735       | 0             | 0            |
| 0           | 0           | 356,400      | 356,400      | TOTAL Capital Outlay                            | 475,735       | 0             | 0            |
| 275,000     | 0           | 0            | 0            | 60170 - Professional Services                   | 0             | 0             | 0            |
| 275,000     | 0           | 0            | 0            | TOTAL Contractual Services                      | 0             | 0             | 0            |
| 275,000     | 0           | 356,400      | ,            | TOTAL FUND 1503: Bicycle Path Construction Fund | 475,735       | 0             | 0            |

#### **Community Services**

| FY17 ACTUAL | FY18 ACTUAL | FY19 ADOPTED | FY19 REVISED | EXPENDITURE DETAIL                          | FY20 PROPOSED | FY20 APPROVED | FY20 ADOPTED |
|-------------|-------------|--------------|--------------|---|---------------|---------------|--------------|
| 1,844,904   | 904,404     | 1,000,000    | 1,000,000    | 60160 - Pass-Through & Program Support      | 500,000       | 0             | 0            |
| 0           | 3,702       | 35,000       | 35,000       | 60170 - Professional Services               | 34,834        | 0             | 0            |
| 1,844,904   | 908,106     | 1,035,000    | 1,035,000    | TOTAL Contractual Services                  | 534,834       | 0             | 0            |
| 836         | 656         | 0            | 0            | 60350 - Indirect Expense                    |               | 0             | 0            |
| 117         | 274         | 0            |              | 60370 - Internal Service Telecommunications |               | 0             | ا            |
| 68          | 79          | 0            |              | 60410 - Internal Service Fleet Services     | 166           | 0             | ا            |
| 0           | 8,987       | 0            | 0            | 60440 - Internal Service Other              | 0             | 0             | 0            |
| 2,087       | 1,821       | 0            | 0            | 6O355 - Dept Indirect                       | 0             | 0             | o            |
| 3,107       | 11,817      | 0            |              | TOTAL Internal Services                     | 166           | 0             | 0            |
| 0           | 6,069       | 0            | 0            | 60220 - Repairs & Maintenance               | 0             | 0             | 0            |
| 23,828      | 950         | 0            |              | 60240 - Supplies                            | 0             | 0             | o            |
| 1,011       | -630        | 0            | 0            | 60260 - Training & Non-Local Travel         | 0             | 0             | 0            |
| 0           | 286         | 0            |              | 60270 - Local Travel                        | 0             | 0             | o            |
| 0           | 118         | 0            | 0            | 60660 - Goods Issue                         | 0             | 0             | 0            |
| 0           | 114         | 0            | 0            | 92002 - Equipment Use                       | 0             | 0             | 0            |
| 17          | 8           | 0            | 0            | 93001 - Assess Matrl & Svcs                 | 0             | 0             | 0            |
| 0           | 0           | 0            | 0            | 95101 - Settle Matrl & Svcs                 | 0             | 0             | 0            |
| 0           | 0           | 0            | 0            | 95112 - Settle Equip Use                    | 0             | 0             | 0            |
| 24,855      | 6,916       | 0            | 0            | TOTAL Materials & Supplies                  | 0             | 0             | 0            |
| 16,430      | 60,190      | 0            | 0            | 60000 - Permanent                           | 0             | 0             | 0            |
| 0           | 0           | 0            | 0            | 60100 - Temporary                           | 0             | 0             | 0            |
| 0           | 2,641       | 0            | 0            | 60110 - Overtime                            | 0             | 0             | 0            |
| 5,076       | 19,958      | 0            | 0            | 60130 - Salary Related                      | 0             | 0             | 0            |
| 4,923       | 17,957      | 0            | 0            | 60140 - Insurance Benefits                  | 0             | 0             | 0            |
| 38,066      | 47,988      | 0            |              | 90001 - ATYP Posting (CATS)                 | 0             | 0             | 0            |
| -1,074      | -59,131     | 0            | 0            | 93002 - Assess Labor                        | 0             | 0             | 0            |
| -5,273      | -2,686      | 0            | 0            | 95102 - Settle Labor                        | 0             | 0             | 0            |
| 58,148      | 86,917      | 0            | 0            | TOTAL Personnel                             | 0             | 0             | 0            |
| 1,931,014   | 1,013,755   | 1,035,000    | 1,035,000    | TOTAL FUND 1505: Federal/State Program Fund | 535,000       | 0             | 0            |

Community Services FUND 1508: Animal Control Fund

| FY17 ACTUAL | FY18 ACTUAL | FY19 ADOPTED | FY19 REVISED | EXPENDITURE DETAIL                             | FY20 PROPOSED | FY20 APPROVED | FY20 ADOPTED |
|-------------|-------------|--------------|--------------|--|---------------|---------------|--------------|
| 138,585     | 84,690      | 480,623      | 480,623      | 60170 - Professional Services                  | 500,975       | 0             | 0            |
| 138,585     | 84,690      | 480,623      | 480,623      | TOTAL Contractual Services                     | 500,975       | 0             | 0            |
| 0           | 1,323       | 0            | 0            | 60380 - Internal Service Data Processing       | 1             | 0             | 0            |
| 0           | 0           | 0            |              | 60430 - Internal Service Facilities & Property | 0             | ő             | o            |
|             |             |              |              | Management                                     |               |               |              |
| 5,914       | 1,396       | 0            |              | 95430 - Settle Bldg Mgmt Svc                   | 0             | 0             | 0            |
| 5,914       | 2,719       | 0            | 0            | TOTAL Internal Services                        | 0             | 0             | 0            |
| 3,004       | 1,783       | 1,800        | 0            | 60180 - Printing                               | 0             | 0             | 0            |
| 0           | 0           | 0            | 1,800        | 60210 - Rentals                                | 0             | 0             | 0            |
| 27,826      | 3,115       | 40,400       | 40,400       | 60240 - Supplies                               | 183,405       | 0             | 0            |
| 1,311       | 3,462       | 0            | 0            | 60246 - Medical & Dental Supplies              | 0             | 0             | 0            |
| 0           | 0           | 0            | 0            | 60250 - Food                                   | 0             | 0             | 0            |
| 0           | 0           | 0            | 0            | 60310 - Pharmaceuticals                        | 0             | 0             | 0            |
| 0           | 480         | 0            | 0            | 93001 - Assess Matrl & Svcs                    | 0             | 0             | 0            |
| 0           | 0           | 0            | 0            | 95101 - Settle Matrl & Svcs                    | 0             | 0             | 0            |
| 0           | 0           | 0            | 0            | 95116 - Settle Med Supplies                    | 0             | 0             | 0            |
| 32,141      | 8,840       | 42,200       | 42,200       | TOTAL Materials & Supplies                     | 183,405       | 0             | 0            |
| 27,445      | 1,889       | 0            | 0            | 60000 - Permanent                              | 0             | 0             | 0            |
| 41,214      | 28,491      | 129,825      | 129,825      | 60100 - Temporary                              | 130,000       | 0             | 0            |
| 1,911       | 130         | 1,500        | 1,500        | 60110 - Overtime                               | 2,500         | 0             | 0            |
| 0           | 0           | 0            | 0            | 60120 - Premium                                | 0             | 0             | 0            |
| 8,554       | 161         | 0            | 0            | 60130 - Salary Related                         | 0             | 0             | 0            |
| 4,194       | 2,394       | 0            | 0            | 60135 - Non Base Fringe                        | 0             | 0             | 0            |
| 15,890      | 1,273       | 0            | 0            | 60140 - Insurance Benefits                     | 0             | 0             | 0            |
| 958         | 611         | 0            | 0            | 60145 - Non Base Insurance                     | 0             | 0             | 0            |
| 3,842       | 1,136       | 0            |              | 90001 - ATYP Posting (CATS)                    | 0             | 0             | 0            |
| -4,239      | 0           | 0            |              | 90002 - ATYP On Call (CATS)                    | 0             | 0             | 0            |
| 0           | 0           | 0            | _            | 93002 - Assess Labor                           | 0             | 0             | 0            |
| 0           | 0           | 0            |              | 95102 - Settle Labor                           | 0             | 0             | 0            |
| 99,770      | 36,083      | 131,325      | 131,325      | TOTAL Personnel                                | 132,500       | 0             | 0            |
| 276,410     | 132,332     | 654,148      | 654,148      | TOTAL FUND 1508: Animal Control Fund           | 816,880       | 0             | 0            |

#### COMMUNITY SERVICES 1508: Animal Control Fund

| FY17 | ADOPTED  | FY18 | ADOPTED  | FY19 | ADOPTED  |                       | Sal   | ary   | FY20 | PROPOSED | FY20 / | APPROVED | FY20 | ADOPTED  |
|------|----------|------|----------|------|----------|-----------------------|-------|-------|------|----------|--------|----------|------|----------|
| FTE  | BASE AMT | FTE  | BASE AMT | FTE  | BASE AMT | POSITION DETAIL       | MIN   | MAX   | FTE  | BASE AMT | FTE    | BASE AMT | FTE  | BASE AMT |
| 1.00 | 32,891   | 1.00 | 34,330   | 0.00 | 0        | 6062-Animal Care Aide | 16.99 | 20.68 | 0.00 | 0        | 0.00   | 0        | 0.00 | 0        |
| 1.00 | 32.891   | 1.00 | 34.330   | 0.00 | 0        | TOTAL BUDGET          |       |       | 0.00 | 0        | 0.00   | 0        | 0.00 | 0        |

#### **Community Services**

| FY17 ACTUAL | FY18 ACTUAL | FY19 ADOPTED | FY19 REVISED | EXPENDITURE DETAIL  | FY20 PROPOSED | FY20 APPROVED | FY20 ADOPTED |
|-------------|-------------|--------------|--------------|---|---------------|---------------|--------------|
| 84,700      | 0           | 0            | 0            | 60520 - Land - Expenditure                                | 0             | 0             | 0            |
| 0           | 0           | 25,000       | 25,000       | 60530 - Buildings - Expenditure                           | 25,000        | 0             | 0            |
| 493,444     | 7,467,309   | 3,416,200    | 3,416,200    | 60540 - Other Improvements - Expenditure                  | 1,459,760     | 0             | 0            |
| 17,280      | 18,978      | 0            | 0            | 60550 - Capital Equipment - Expenditure                   | 0             | 0             | 0            |
| 595,424     | 7,486,287   | 3,441,200    | 3,441,200    | TOTAL Capital Outlay                                      | 1,484,760     | 0             | 0            |
| 6,783,777   | 1,709,318   | 2,911,076    | 2,922,076    | 60170 - Professional Services                             | 2,388,847     | 0             | 0            |
| 6,783,777   | 1,709,318   | 2,911,076    | 2,922,076    | TOTAL Contractual Services                                | 2,388,847     | 0             | 0            |
| 16,551      | 0           | 16,200       | 16,200       | 60500 - Interest Expense                                  | 0             | 0             | 0            |
| 16,551      | 0           | 16,200       | 16,200       | TOTAL Debt Service  | 0             | 0             | 0            |
| 94,549      | 100,099     | 125,985      | 622,176      | 60350 - Indirect Expense                                  | 552,186       | 0             | 0            |
| 20,054      | 32,804      | 24,926       | 24,926       | 60370 - Internal Service Telecommunications               | 31,401        | 0             | 0            |
| 304,351     | 524,803     | 477,698      | 477,698      | 60380 - Internal Service Data Processing                  | 510,508       | 0             | 0            |
| 167,762     | 175,406     | 238,175      | 238,175      | 60410 - Internal Service Fleet Services                   | 242,919       | 0             | 0            |
| 315         | 0           | 0            |              | 60420 - Intl Svc Electronics                              | 0             | 0             | 0            |
| 257,240     | 275,577     | 307,301      | 307,301      | 60430 - Internal Service Facilities & Property Management | 315,690       | 0             | 0            |
| 0           | 0           | 0            | 0            | 60432 - Internal Service Enhanced Building Services       | 3,214         | 0             | 0            |
| 13,115      | 11,511      | 135,672      | 135,672      | 60440 - Internal Service Other                            | 145,836       | 0             | 0            |
| 16,761      | 10,954      | 14,062       | 14,062       | 60460 - Internal Service Distribution & Records           | 13,644        | 0             | 0            |
| 236,014     | 277,598     | 488,191      | 0            | 6O355 - Dept Indirect                                     | 0             | 0             | 0            |
| -84,178     | -137,428    | 0            | 0            | 95430 - Settle Bldg Mgmt Svc                              | 0             | 0             | 0            |
| 1,025,983   | 1,271,324   | 1,812,010    | 1,820,010    | TOTAL Internal Services                                   | 1,815,398     | 0             | 0            |
| 12,682      | 14,060      | 11,000       | 0            | 60180 - Printing  | 0             | 0             | 0            |
| 72,420      | 68,347      | 70,000       | 70,000       | 60190 - Utilities   | 71,000        |               | 0            |
| 7,893       | 11,113      | 8,750        | 8,750        | 60200 - Communications                                    | 10,000        |               | 0            |
| 17,902      | 21,612      | 42,500       | 42,500       | 60210 - Rentals   | 43,500        | 0             | 0            |
| 7,344       | 7,799       | 12,000       |              | 60220 - Repairs & Maintenance                             | 22,000        | 0             | 0            |
| 0           | 260         | 350          |              | 60230 - Postage   | 0             | 0             | 0            |
| 226,494     | 287,434     | 245,000      |              | 60240 - Supplies  | 375,400       |               | 0            |
| 35,168      | 21,323      | 42,500       |              | 60260 - Training & Non-Local Travel                       | 42,500        | 0             | 0            |
| 51          | 217         | 750          |              | 60270 - Local Travel                                      | 750           | 1             | 0            |
| 71,585      | 96,845      | 102,000      | 102,000      | 60290 - Software, Subscription Computing,<br>Maintenance  | 103,000       | 0             | 0            |
| 25          | 0           | 0            |              | 60330 - Claims Paid                                       | 0             | 0             | 0            |
| 178         | 3,939       | 1,000        |              | 60340 - Dues & Subscriptions                              | 1,000         | 0             | 0            |
| 618         | 1,942       | 0            | 0            | 60660 - Goods Issue                                       | 0             | 0             | 0            |
| -98         | -146        | 0            | 0            | 60680 - Cash Discounts Taken                              | 0             | 0             | 0            |
| 6,287       | -15,626     | 0            | 0            | 92002 - Equipment Use                                     | 0             | 0             | 0            |
| -346,469    | -180,999    | 0            | 0            | 93001 - Assess Matrl & Svcs                               | 0             | 0             | 0            |
| 27,599      | 19,652      | 0            | 0            | 95101 - Settle Matrl & Svcs                               | 0             | 0             | 0            |
| 0           | 0           | 0            | 0            | 95112 - Settle Equip Use                                  | 0             | 0             | 0            |
| 139,679     | 357,774     | 535,850      | 524,850      | TOTAL Materials & Supplies                                | 669,150       | 0             | 0            |

#### **Community Services**

| FY17 ACTUAL | FY18 ACTUAL | FY19 ADOPTED | FY19 REVISED | EXPENDITURE DETAIL                            | FY20 PROPOSED | FY20 APPROVED | FY20 ADOPTED |
|-------------|-------------|--------------|--------------|---|---------------|---------------|--------------|
| 2,653,973   | 2,736,682   | 2,861,899    | 2,947,966    | 60000 - Permanent                             | 2,771,045     | 0             | 0            |
| 151,788     | 138,311     | 145,547      | 145,547      | 60100 - Temporary                             | 191,400       | 0             | 0            |
| 321,230     | 310,667     | 210,000      | 210,000      | 60110 - Overtime                              | 235,000       | 0             | 0            |
| 32,465      | 34,615      | 22,395       | 22,395       | 60120 - Premium                               | 23,072        | 0             | 0            |
| 1,038,599   | 1,079,250   | 1,130,469    | 1,159,560    | 60130 - Salary Related                        | 1,173,350     | 0             | 0            |
| 29,543      | 19,905      | 11,037       | 11,037       | 60135 - Non Base Fringe                       | 16,116        | 0             | 0            |
| 835,766     | 858,367     | 914,145      | 936,870      | 60140 - Insurance Benefits                    | 867,131       | 0             | 0            |
| 4,379       | 3,156       | 2,760        | 2,760        | 60145 - Non Base Insurance                    | 3,542         | 0             | 0            |
| -733,574    | -348,736    | 0            | 0            | 90001 - ATYP Posting (CATS)                   | 0             | 0             | 0            |
| -13,968     | -1,632      | 0            | 0            | 90002 - ATYP On Call (CATS)                   | 0             | 0             | 0            |
| 12,268      | 24,059      | 0            | 0            | 93002 - Assess Labor                          | 0             | 0             | 0            |
| 0           | 0           | 0            | 0            | 95102 - Settle Labor                          | 0             | 0             | 0            |
| 10,747      | 0           | 0            | 0            | 95200 - ATYP Clean Up (Cent)                  | 0             | 0             | 0            |
| 4,343,215   | 4,854,645   | 5,298,252    | 5,436,135    | TOTAL Personnel                               | 5,280,656     | 0             | 0            |
| 12,904,629  | 15,679,348  | 14,014,588   | 14,160,471   | TOTAL FUND 1509: Willamette River Bridge Fund | 11,638,811    | 0             | 0            |

0.00

43.00

-28,320

2,751,063 43.00

0.00

77,700

2,915,806

0.00

40.00

143,597 SALARY/ACTG ADJUSTMENTS

2,861,899 TOTAL BUDGET

| CON | MUNITY SERV | ICES |          |      |          |  |       |       |        |          | 1509   | : Willamette | River | Bridge Fund |
|-----|-------------|------|----------|------|----------|--|-------|-------|--------|----------|--------|--------------|-------|-------------|
| FY  | 17 ADOPTED  | FY18 | ADOPTED  | FY19 | ADOPTED  |  | Sal   | ary   | FY20 I | PROPOSED | FY20 / | APPROVED     | FY20  | ADOPTED     |
| FT  | E BASE AMT  | FTE  | BASE AMT | FTE  | BASE AMT | POSITION DETAIL                        | MIN   | MAX   | FTE    | BASE AMT | FTE    | BASE AMT     | FTE   | BASE AMT    |
| 2   | 00 151,792  | 2.00 | 153,706  | 2.00 | 161,852  | 3061-Electrician                       | 39.32 | 40.50 | 2.00   | 169,784  | 0.00   | 0            | 0.00  | 0           |
| 1   | 00 41,439   | 1.00 | 43,243   | 1.00 | 44,743   | 6001-Office Assistant 2                | 18.47 | 22.57 | 1.00   | 47,307   | 0.00   | 0            | 0.00  | 0           |
| 0   | 00 0        | 1.00 | 50,128   | 1.00 | 44,521   | 6002-Office Assistant/Sr               | 21.30 | 26.08 | 1.00   | 48,494   | 0.00   | 0            | 0.00  | 0           |
| 2   | 00 109,795  | 1.00 | 56,376   | 1.00 | 60,152   | 6029-Finance Specialist 1              | 25.34 | 31.03 | 1.00   | 65,039   | 0.00   | 0            | 0.00  | 0           |
| 1   | 00 72,711   | 1.00 | 73,628   | 1.00 | 79,831   | 6032-Finance Specialist/Sr             | 34.90 | 42.90 | 1.00   | 86,249   | 0.00   | 0            | 0.00  | 0           |
| 8   | 00 315,818  | 8.00 | 321,190  | 8.00 | 332,985  | 6059-Bridge Operator                   | 18.47 | 22.57 | 8.00   | 359,045  | 0.00   | 0            | 0.00  | 0           |
| 8   | 00 480,540  | 8.00 | 498,458  | 8.00 | 520,988  | 6060-Bridge Maintenance Mechanic       | 26.85 | 32.88 | 8.00   | 550,508  | 0.00   | 0            | 0.00  | 0           |
| 3   | 00 149,177  | 3.00 | 155,566  | 3.00 | 157,763  | 6176-Maintenance Specialist 1          | 23.25 | 28.45 | 3.00   | 169,362  | 0.00   | 0            | 0.00  | 0           |
| 3   | 00 183,238  | 1.00 | 51,655   | 1.00 | 65,695   | 6232-Engineering Technician 2          | 26.85 | 32.88 | 1.00   | 68,916   | 0.00   | 0            | 0.00  | 0           |
| 3   | 00 208,805  | 5.00 | 344,536  | 4.00 | 296,648  | 6233-Engineering Technician 3          | 31.03 | 38.11 | 3.00   | 238,442  | 0.00   | 0            | 0.00  | 0           |
| 2   | 00 162,815  | 2.00 | 167,243  | 1.00 | 87,251   | 6234-Transportation Project Specialist | 35.90 | 44.20 | 0.00   | 0        | 0.00   | 0            | 0.00  | 0           |
| 2   | 00 149,692  | 2.00 | 153,602  | 2.00 | 161,127  | 6235-Engineer 1(Intern)                | 34.90 | 42.90 | 2.00   | 167,407  | 0.00   | 0            | 0.00  | 0           |
| 1   | 00 78,704   | 2.00 | 155,537  | 2.00 | 173,671  | 6236-Engineer 2                        | 39.26 | 48.29 | 1.00   | 95,882   | 0.00   | 0            | 0.00  | 0           |
| 3   | 00 291,659  | 2.00 | 209,968  | 1.00 | 108,625  | 6311-Engineer 3                        | 44.20 | 54.37 | 1.00   | 113,960  | 0.00   | 0            | 0.00  | 0           |
| 1   | 00 75,738   | 1.00 | 76,988   | 1.00 | 79,644   | 9005-Administrative Analyst, Senior    | 28.33 | 42.49 | 1.00   | 87,958   | 0.00   | 0            | 0.00  | 0           |
| 0   | 00 0        | 0.00 | 0        | 1.00 | 83,598   | 9361-Program Supervisor                | 29.77 | 45.94 | 1.00   | 87,026   | 0.00   | 0            | 0.00  | 0           |
| 1   | 00 75,139   | 1.00 | 78,667   | 0.00 | 0        | 9623-Bridge Maintenance Supervisor     | 29.77 | 41.68 | 0.00   | 0        | 0.00   | 0            | 0.00  | 0           |
| 1   | 00 91,176   | 1.00 | 98,321   | 1.00 | 104,763  | 9671-Engineering Services Manager 1    | 42.91 | 64.37 | 2.00   | 201,927  | 0.00   | 0            | 0.00  | 0           |
| 1   | 00 141,145  | 1.00 | 149,294  | 1.00 | 154,445  | 9672-Engineering Services Manager 2    | 48.13 | 77.00 | 1.00   | 160,777  | 0.00   | 0            | 0.00  | 0           |

N/A

N/A

0.00

38.00

52,962

2,771,045

0.00

0.00

0.00

0.00

## **Community Services**

| FY17 ACTUAL | FY18 ACTUAL | FY19 ADOPTED | FY19 REVISED | EXPENDITURE DETAIL  | FY20 PROPOSED | FY20 APPROVED | FY20 ADOPTED |
|-------------|-------------|--------------|--------------|---|---------------|---------------|--------------|
| 0           | 51,696      | 60,000       | 60,000       | 60550 - Capital Equipment - Expenditure                   | 0             | 0             | 0            |
| 0           | 51,696      | 60,000       | 60,000       | TOTAL Capital Outlay                                      | 0             | 0             | 0            |
| 1,216       | 667         | 2,000        | 9,500        | 60170 - Professional Services                             | 9,500         | 0             | o            |
| 1,216       | 667         | 2,000        | 9,500        | TOTAL Contractual Services                                | 9,500         | 0             | 0            |
| 25,440      | 28,527      | 29,276       | 142,721      | 60350 - Indirect Expense                                  | 183,560       | 0             | 0            |
| 3,646       | 6,181       | 6,849        | 6,849        | 60370 - Internal Service Telecommunications               | 6,170         | 0             | 0            |
| 120,494     | 140,203     | 134,834      | 134,834      | 60380 - Internal Service Data Processing                  | 130,165       | 0             | 0            |
| 11,730      | 15,177      | 15,347       | 15,347       | 60410 - Internal Service Fleet Services                   | 13,258        | 0             | 0            |
| 65,288      | 63,503      | 69,499       | 69,499       | 60430 - Internal Service Facilities & Property Management | 80,435        | 0             | 0            |
| -800        | 0           | 45,000       | 45,000       | 60440 - Internal Service Other                            | 45,000        | 0             | 0            |
| 1,876       | 1,054       | 2,605        | 2,605        | 60460 - Internal Service Distribution & Records           | 1,250         | 0             | 0            |
| 63,504      | 79,112      | 113,445      | 0            | 6O355 - Dept Indirect                                     | 0             | 0             | 0            |
| 129         | 803         | 0            | 0            | 95430 - Settle Bldg Mgmt Svc                              | 0             | 0             | 0            |
| 291,307     | 334,558     | 416,855      | 416,855      | TOTAL Internal Services                                   | 459,838       | 0             | 0            |
| 7,860       | 6,516       | 7,500        | 0            | 60180 - Printing  | 0             | 0             | 0            |
| 1,945       | 1,281       | 1,000        | 1,000        | 60200 - Communications                                    | 1,000         | 0             | 0            |
| 0           | 137         | 250          |              | 60210 - Rentals   | 250           | 0             | 0            |
| 1,142       | 2,119       | 10,200       | 10,200       | 60220 - Repairs & Maintenance                             | 10,200        | 0             | 0            |
| 6,788       | 12,199      | 10,000       | ·            | 60240 - Supplies  | 15,000        | 0             | 0            |
| 3,144       | 4,713       | 4,500        | 4,500        | 60260 - Training & Non-Local Travel                       | 5,500         | 0             | 0            |
| 8,177       | 14,029      | 10,000       | 10,000       | 60290 - Software, Subscription Computing, Maintenance     | 15,000        | 0             | 0            |
| 1,176       | 1,090       | 1,600        | 1,600        | 60340 - Dues & Subscriptions                              | 2,500         | 0             | 0            |
| -12,957     | -13,997     | 0            | 0            | 92002 - Equipment Use                                     | 0             | 0             | 0            |
| -81,052     | -56,911     | 0            | 0            | 93001 - Assess Matrl & Svcs                               | 0             | 0             | 0            |
| 937         | 20,809      | 0            | 0            | 95101 - Settle Matrl & Svcs                               | 0             | 0             | 0            |
| 0           | 3           | 0            | 0            | 95110 - Settle Inv Accnt                                  | 0             | 0             | 0            |
| 0           | 1,182       | 0            | 0            | 95112 - Settle Equip Use                                  | 0             | 0             | 0            |
| -62,840     | -6,829      | 45,050       | 37,550       | TOTAL Materials & Supplies                                | 49,450        | 0             | 0            |
| 680,506     | 744,585     | 778,671      | 778,671      | 60000 - Permanent   | 881,988       | 0             | 0            |
| 1,727       | 6,898       | 8,290        | 8,290        | 60100 - Temporary   | 0             | 0             | 0            |
| 381         | 464         | 1,000        | 1,000        | 60110 - Overtime  | 0             | 0             | 0            |
| 239,703     | 271,810     | 297,972      |              | 60130 - Salary Related                                    | 348,467       | 0             | 0            |
| 132         | 528         | 0            |              | 60135 - Non Base Fringe                                   | 0             | 0             | 0            |
| 199,609     | 210,257     | 224,327      | , -          | 60140 - Insurance Benefits                                | 249,041       | 0             | 0            |
| 42          | 149         | 0            |              | 60145 - Non Base Insurance                                | 0             | 0             | 0            |
| -200,624    | -218,543    | 0            |              | 90001 - ATYP Posting (CATS)                               | 0             | 0             | 0            |
| 40,000      | 0           | 0            |              | 93002 - Assess Labor                                      | 0             | 0             | 0            |
| 2,163       | 44,329      | 0            | 0            | 95102 - Settle Labor                                      | 0             | 0             | 0            |

| F | FY17 ACTUAL | FY18 ACTUAL | FY19 ADOPTED | FY19 REVISED | EXPENDITURE DETAIL                             | FY20 PROPOSED | FY20 APPROVED | FY20 ADOPTED |
|---|-------------|-------------|--------------|--------------|--|---------------|---------------|--------------|
|   | 963,639     | 1,060,477   | 1,310,260    | 1,310,260    | TOTAL Personnel                                | 1,479,496     | 0             | 0            |
|   | 1,193,322   | 1,440,569   | 1,834,165    | , ,          | TOTAL FUND 1512: Land Corner Preservation Fund | 1,998,284     | 0             | 0            |

#### **COMMUNITY SERVICES**

1512: Land Corner Preservation Fund

|   | FY17  | ADOPTED  | FY18  | ADOPTED  | FY19  | ADOPTED  |                               | Salary |       | FY20 PROPOSED |          | FY20 APPROVED |          | FY20 | ADOPTED  |
|---|-------|----------|-------|----------|-------|----------|-------------------------------|--------|-------|---------------|----------|---------------|----------|------|----------|
|   | FTE   | BASE AMT | FTE   | BASE AMT | FTE   | BASE AMT | POSITION DETAIL               | MIN    | MAX   | FTE           | BASE AMT | FTE           | BASE AMT | FTE  | BASE AMT |
| ı | 1.00  | 49,515   | 1.00  | 52,151   | 1.00  | 55,568   | 6074-Data Technician          | 23.25  | 28.45 | 1.00          | 53,371   | 0.00          | 0        | 0.00 | 0        |
|   | 0.00  | 0        | 0.00  | 0        | 0.00  | 0        | 6091-Survey Specialist        | 35.90  | 44.20 | 1.00          | 75,246   | 0.00          | 0        | 0.00 | 0        |
|   | 4.00  | 231,054  | 4.00  | 247,439  | 3.00  | 197,085  | 6232-Engineering Technician 2 | 26.85  | 32.88 | 3.00          | 196,448  | 0.00          | 0        | 0.00 | 0        |
|   | 3.00  | 213,438  | 3.00  | 218,162  | 4.00  | 294,205  | 6233-Engineering Technician 3 | 31.03  | 38.11 | 4.00          | 311,306  | 0.00          | 0        | 0.00 | 0        |
|   | 1.00  | 106,675  | 1.00  | 111,684  | 1.00  | 119,003  | 9649-County Surveyor          | 39.73  | 59.60 | 1.00          | 124,441  | 0.00          | 0        | 0.00 | 0        |
|   | 1.00  | 99,289   | 1.00  | 100,928  | 1.00  | 104,410  | 9674-Survey Supervisor        | 34.70  | 52.05 | 1.00          | 108,690  | 0.00          | 0        | 0.00 | 0        |
|   | 0.00  | 13,700   | 0.00  | 2,803    | 0.00  | 8,400    | SALARY/ACTG ADJUSTMENTS       | N/A    | N/A   | 0.00          | 12,486   | 0.00          | 0        | 0.00 | 0        |
|   | 10.00 | 713,671  | 10.00 | 733,167  | 10.00 | 778,671  | TOTAL BUDGET                  |        |       | 11.00         | 881,988  | 0.00          | 0        | 0.00 | 0        |

Community Services FUND 1519: Video Lottery Fund

| FY17 ACTUAL | FY18 ACTUAL | FY19 ADOPTED | FY19 REVISED | EXPENDITURE DETAIL                                    | FY20 PROPOSED | FY20 APPROVED | FY20 ADOPTED |
|-------------|-------------|--------------|--------------|---|---------------|---------------|--------------|
| 252,704     | 0           | 0            | 0            | 60160 - Pass-Through & Program Support                | 50,000        | 0             | 0            |
| 16,086      | 400,000     | 202,500      | 202,500      | 60170 - Professional Services                         | 500,000       | 0             | 0            |
| 268,790     | 400,000     | 202,500      | 202,500      | TOTAL Contractual Services                            | 550,000       | 0             | 0            |
| 0           | 9,908       | 11,202       | 11,202       | 60380 - Internal Service Data Processing              | 0             | 0             | 0            |
| 254         | 56          | 567          | 567          | 60410 - Internal Service Fleet Services               | 0             | 0             | 0            |
| 254         | 9,964       | 11,769       | 11,769       | TOTAL Internal Services                               | 0             | 0             | 0            |
| 495         | 0           | 0            | 0            | 60180 - Printing                                      | 0             | 0             | 0            |
| 670         | 630         | 0            | 0            | 60200 - Communications                                | 0             | 0             | 0            |
| 3,135       | 100,000     | 1,500        |              | 60240 - Supplies                                      | 0             | 0             | 0            |
| 1,913       | 0           | 1,000        | 1,000        | 60260 - Training & Non-Local Travel                   | 0             | 0             | 0            |
| 51          | 0           | 0            | 0            | 60270 - Local Travel                                  | 0             | 0             | 0            |
| 397         | 0           | 0            | 0            | 60290 - Software, Subscription Computing, Maintenance | 0             | 0             | 0            |
| 873         | 0           | 0            | 0            | 92002 - Equipment Use                                 | 0             | 0             | 0            |
| 6,573       | 1,456       | 0            | 0            | 93001 - Assess Matrl & Svcs                           | 0             | 0             | 0            |
| 14,108      | 102,086     | 2,500        | 2,500        | TOTAL Materials & Supplies                            | 0             | 0             | 0            |
| 233,035     | 79,966      | 83,232       | 83,232       | 60000 - Permanent                                     | 0             | 0             | 0            |
| 884         | 28          | 0            | 0            | 60110 - Overtime                                      | 0             | 0             | 0            |
| 78,193      | 25,693      | 27,300       | 27,300       | 60130 - Salary Related                                | 0             | 0             | 0            |
| 62,218      | 21,272      | 22,523       | 22,523       | 60140 - Insurance Benefits                            | 0             | 0             | 0            |
| -56,555     | 3,923       | 0            | 0            | 90001 - ATYP Posting (CATS)                           | 0             | 0             | 0            |
| 453         | 248         | 0            | 0            | 93002 - Assess Labor                                  | 0             | 0             | 0            |
| 318,227     | 131,130     | 133,055      | 133,055      | TOTAL Personnel                                       | 0             | 0             | 0            |
| 601,379     | 643,181     | 349,824      | 349,824      | TOTAL FUND 1519: Video Lottery Fund                   | 550,000       | 0             | 0            |

# COMMUNITY SERVICES 1519: Video Lottery Fund

| FY17 ADOPT | ED | FY18 | ADOPTED  | FY19 | ADOPTED  |                            | Sal   | lary  | FY20 | PROPOSED | FY20 | APPROVED | FY20 | ADOPTED  |
|------------|----|------|----------|------|----------|----------------------------|-------|-------|------|----------|------|----------|------|----------|
| FTE BASE   | мт | FTE  | BASE AMT | FTE  | BASE AMT | POSITION DETAIL            | MIN   | MAX   | FTE  | BASE AMT | FTE  | BASE AMT | FTE  | BASE AMT |
| 0.00       | 0  | 1.00 | 79,893   | 1.00 | 83,232   | 6088-Program Specialist/Sr | 33.84 | 41.65 | 0.00 | 0        | 0.00 | 0        | 0.00 | 0        |
| 0.00       | 0  | 1 00 | 79 893   | 1 00 | 83 232   | TOTAL BUDGET               |       |       | 0.00 | 0        | 0.00 | 0        | 0.00 |          |

## **Community Services**

| FY17 ACTUAL | FY18 ACTUAL | FY19 ADOPTED | FY19 REVISED | EXPENDITURE DETAIL                                       | FY20 PROPOSED | FY20 APPROVED | FY20 ADOPTED |
|-------------|-------------|--------------|--------------|--|---------------|---------------|--------------|
| 29,714      | 278,861     | 0            | 0            | 60520 - Land - Expenditure                               | 0             | 0             | 0            |
| 11,599,816  | 2,703,952   | 7,591,421    |              | 60540 - Other Improvements - Expenditure                 | 10,956,912    | 0             | o            |
| 11,629,530  | 2,982,813   | 7,591,421    |              | TOTAL Capital Outlay                                     | 10,956,912    | 0             | 0            |
| 4,240,814   | 3,347,475   | 1,500,000    | 1,500,000    | 60170 - Professional Services                            | 499,000       | 0             | 0            |
| 4,240,814   | 3,347,475   | 1,500,000    | 1,500,000    | TOTAL Contractual Services                               | 499,000       | 0             | 0            |
| 5,677       | 1,312       | 0            | 0            | 60370 - Internal Service Telecommunications              | 0             | 0             | 0            |
| 129,699     | 0           | 0            | 0            | 60380 - Internal Service Data Processing                 | 0             | 0             | 0            |
| 12,737      | 4,350       | 0            | 0            | 60410 - Internal Service Fleet Services                  | 0             | 0             | o            |
| 0           | 120         | 150,000      | 150,000      | 60440 - Internal Service Other                           | 75,000        | 0             | 0            |
| 9,472,650   | 9,470,150   | 9,471,400    | 9,471,400    | 60450 - Internal Service Capital Debt Retirement Fund    | 9,471,650     | 0             | 0            |
| 2,392       | 0           | 0            | 0            | 60460 - Internal Service Distribution & Records          | 0             | 0             | 0            |
| 132,176     | 200,254     | 0            |              | 95430 - Settle Bldg Mgmt Svc                             | 0             | 0             | 0            |
| 9,755,332   | 9,676,187   | 9,621,400    | 9,621,400    | TOTAL Internal Services                                  | 9,546,650     | 0             | 0            |
| 3,217       | 0           | 0            | 0            | 60180 - Printing   | 0             | 0             | 0            |
| 43,101      | 53,038      | 0            | 0            | 60190 - Utilities  | 0             | 0             | 0            |
| 1,724       | 941         | 0            | 0            | 60200 - Communications                                   | 0             | 0             | 0            |
| 7,942       | 26,267      | 0            | 0            | 60240 - Supplies   | 0             | 0             | 0            |
| 500         | 0           | 0            | 0            | 60260 - Training & Non-Local Travel                      | 0             | 0             | 0            |
| 614         | 0           | 0            | 0            | 60270 - Local Travel                                     | 0             | 0             | 0            |
| 46,751      | 0           | 0            | 0            | 60280 - Insurance  | 0             | 0             | 0            |
| 15,767      | 16,484      | 0            | 0            | 60290 - Software, Subscription Computing,<br>Maintenance | 0             | 0             | 0            |
| 3,478       | -4,253      | 0            | 0            | 60330 - Claims Paid                                      | 0             | 0             | 0            |
| 674         | 0           | 0            | 0            | 60660 - Goods Issue                                      | 0             | 0             | o            |
| 2,354       | 18,652      | 0            | 0            | 92002 - Equipment Use                                    | 0             | 0             | 0            |
| 419,816     | 163,033     | 0            | 0            | 93001 - Assess Matrl & Svcs                              | 0             | 0             | 0            |
| 545,938     | 274,162     | 0            | 0            | TOTAL Materials & Supplies                               | 0             | 0             | 0            |
| 939,104     | 335,244     | 0            | 0            | 90001 - ATYP Posting (CATS)                              | 0             | 0             | 0            |
| 15,345      | 887         | 0            | 0            | 90002 - ATYP On Call (CATS)                              | 0             | 0             | 0            |
| 6,385       | 541         | 0            | 0            | 93002 - Assess Labor                                     | 0             | 0             | 0            |
| 960,834     | 336,672     | 0            | 0            | TOTAL Personnel  | 0             | 0             | 0            |
| 27,132,447  | 16,617,309  | 18,712,821   | 18,712,821   | TOTAL FUND 2511: Sellwood Bridge Replacement Fund        | 21,002,562    | 0             | 0            |

#### **COMMUNITY SERVICES**

# 2511: Sellwood Bridge Replacement Fund

| FY17 | ADOPTED  | FY18 | ADOPTED  | FY19 | ADOPTED  |                         | Sal | ary | FY20 I | PROPOSED | FY20 / | APPROVED | FY20 | ADOPTED  |
|------|----------|------|----------|------|----------|-------------------------|-----|-----|--------|----------|--------|----------|------|----------|
| FTE  | BASE AMT | FTE  | BASE AMT | FTE  | BASE AMT | POSITION DETAIL         | MIN | MAX | FTE    | BASE AMT | FTE    | BASE AMT | FTE  | BASE AMT |
| 0.00 | 52,084   | 0.00 | 0        | 0.00 | 0        | SALARY/ACTG ADJUSTMENTS | N/A | N/A | 0.00   | 0        | 0.00   | 0        | 0.00 | 0        |
| 0.00 | 52.084   | 0.00 | 0        | 0.00 | 0        | TOTAL BUDGET            |     |     | 0.00   | 0        | 0.00   | 0        | 0.00 | 0        |

Community Services FUND 2515: Burnside Bridge Fund

| FY17 ACTUAL | FY18 ACTUAL | FY19 ADOPTED | FY19 REVISED | EXPENDITURE DETAIL                                    | FY20 PROPOSED | FY20 APPROVED | FY20 ADOPTED |
|-------------|-------------|--------------|--------------|---|---------------|---------------|--------------|
| 0           | 0           | 6,000,000    | 6,000,000    | 60170 - Professional Services                         | 9,600,000     | 0             | 0            |
| 0           | 0           | 6,000,000    | 6,000,000    | TOTAL Contractual Services                            | 9,600,000     | 0             | 0            |
| 0           | 0           | 0            | 0            | 60490 - Principal                                     | 0             | 0             | 0            |
| 0           | 0           | 0            | 0            | 60500 - Interest Expense                              | 16,200        | 0             | 0            |
| 0           | 0           | 0            | 0            | 60565 - Internal Loans Remittances                    | 3,000,000     | 0             | 0            |
| 0           | 0           | 0            | 0            | TOTAL Debt Service                                    | 3,016,200     | 0             | 0            |
| 0           | 0           | 0            | 0            | 60440 - Internal Service Other                        | 269,359       | 0             | 0            |
| 0           | 0           | 0            | 0            | 60450 - Internal Service Capital Debt Retirement Fund | 1,972,665     | 0             | 0            |
| 0           | 0           | 0            | 0            | TOTAL Internal Services                               | 2,242,024     | 0             | 0            |
| 0           | 0           | 0            | 0            | 60240 - Supplies                                      | 5,000         | 0             | 0            |
| 0           | 0           | 0            | 0            | 60260 - Training & Non-Local Travel                   | 1,500         | 0             | 0            |
| 0           | 0           | 0            | 0            | TOTAL Materials & Supplies                            | 6,500         | 0             | 0            |
| 0           | 0           | 0            | 0            | 60000 - Permanent                                     | 23,847        | 0             | 0            |
| 0           | 0           | 0            | 0            | 60130 - Salary Related                                | 9,853         | 0             | 0            |
| 0           | 0           | 0            | 0            | 60140 - Insurance Benefits                            | 5,750         | 0             | 0            |
| 0           | 0           | 0            | 0            | TOTAL Personnel                                       | 39,450        | 0             | 0            |
| 0           | 0           | 6,000,000    | 6,000,000    | TOTAL FUND 2515: Burnside Bridge Fund                 | 14,904,174    | 0             | 0            |

# COMMUNITY SERVICES 2515: Burnside Bridge Fund

| FY17 ADOPT | ED | FY18 | ADOPTED  | FY19 | ADOPTED  |                         | Sala | Salary |      | PROPOSED | FY20 / | APPROVED | FY20 ADOPTED |          |
|------------|----|------|----------|------|----------|-------------------------|------|--------|------|----------|--------|----------|--------------|----------|
| FTE BASE   | мт | FTE  | BASE AMT | FTE  | BASE AMT | POSITION DETAIL         | MIN  | MAX    | FTE  | BASE AMT | FTE    | BASE AMT | FTE          | BASE AMT |
| 0.00       | 0  | 0.00 | 0        | 0.00 | 0        | SALARY/ACTG ADJUSTMENTS | N/A  | N/A    | 0.00 | 23,847   | 0.00   | 0        | 0.00         | 0        |
| 0.00       | 0  | 0.00 | 0        | 0.00 | 0        | TOTAL BUDGET            |      |        | 0.00 | 23.847   | 0.00   | 0        | 0.00         | 0        |

County Assets FUND 1000: General Fund

| FY17 ACTUAL | FY18 ACTUAL | FY19 ADOPTED | FY19 REVISED | EXPENDITURE DETAIL  | FY20 PROPOSED | FY20 APPROVED | FY20 ADOPTED |
|-------------|-------------|--------------|--------------|---|---------------|---------------|--------------|
| 157,689     | 258,698     | 139,341      | 132,841      | 60170 - Professional Services                             | 120,643       | 0             | 0            |
| 157,689     | 258,698     | 139,341      | 132,841      | TOTAL Contractual Services                                | 120,643       | 0             | 0            |
| 26,133      | 25,093      | 39,160       | 39,160       | 60370 - Internal Service Telecommunications               | 40,406        | 0             | 0            |
| 381,169     | 580,398     | 547,254      |              | 60380 - Internal Service Data Processing                  | 654,072       | 0             | 0            |
| 1,313       | 174         | 837          | 837          | 60410 - Internal Service Fleet Services                   | 308           | 0             | 0            |
| 165,922     | 255,320     | 257,966      | 257,966      | 60430 - Internal Service Facilities & Property Management | 253,061       | 0             | 0            |
| 0           | 0           | 0            | 0            | 60432 - Internal Service Enhanced Building Services       | 9,364         | 0             | 0            |
| 1,069       | 1,318       | 0            |              | 60440 - Internal Service Other                            | 0             | 0             | 0            |
| 10,438      | 11,258      | 14,959       | 14,959       | 60460 - Internal Service Distribution & Records           | 6,958         | 0             | 0            |
| 47,337      | 18,341      | 0            | 0            | 95430 - Settle Bldg Mgmt Svc                              | 0             | 0             | 0            |
| 633,380     | 891,902     | 860,176      | 860,176      | TOTAL Internal Services                                   | 964,169       | 0             | 0            |
| 7,008       | 5,878       | 10,900       | 0            | 60180 - Printing  | 2,000         | 0             | 0            |
| 4,200       | 6,396       | 4,700        | 4,700        | 60200 - Communications                                    | 6,300         | 0             | 0            |
| 412         | 800         | 1,000        | 1,000        | 60210 - Rentals   | 0             | 0             | 0            |
| 0           | 0           | 25,000       | 35,900       | 60220 - Repairs & Maintenance                             | 18,500        | 0             | 0            |
| 0           | 116         | 0            |              | 60230 - Postage   | 0             | 0             | 0            |
| 34,846      | 32,363      | 38,498       | 38,498       | 60240 - Supplies  | 42,000        | 0             | 0            |
| 324         | 0           | 0            |              | 60246 - Medical & Dental Supplies                         | 0             | 0             | 0            |
| 35,618      | 23,339      | 59,128       |              | 60260 - Training & Non-Local Travel                       | 56,697        | 0             | 0            |
| 343         | 497         | 2,845        | ,            | 60270 - Local Travel                                      | 450           | 0             | 0            |
| 39,210      | 10,272      | 24,400       |              | 60290 - Software, Subscription Computing, Maintenance     | 12,500        | 0             | 0            |
| 4,255       | 3,250       | 2,700        |              | 60340 - Dues & Subscriptions                              | 3,250         | 0             | 0            |
| 0           | 28          | 0            | 0            | 60660 - Goods Issue                                       | 0             | 0             | 0            |
| 0           | 100         | 0            |              | 93001 - Assess Matrl & Svcs                               | 0             | 0             | 0            |
| 126,216     | 83,038      | 169,171      | 169,171      | TOTAL Materials & Supplies                                | 141,697       | 0             | 0            |
| 3,334,263   | 3,560,861   | 4,048,813    | 4,053,468    | 60000 - Permanent   | 4,251,025     | 0             | 0            |
| 49,464      | 111,852     | 30,000       | 30,000       | 60100 - Temporary   | 76,894        | 0             | 0            |
| 18,714      | 30,069      | 25,630       | 25,630       | 60110 - Overtime  | 19,625        | 0             | 0            |
| 4,870       | 4,563       | 4,000        | 4,000        | 60120 - Premium   | 0             | 0             | 0            |
| 1,118,092   | 1,199,735   | 1,459,629    | 1,461,155    | 60130 - Salary Related                                    | 1,607,069     | 0             | 0            |
| 11,117      | 15,273      | 11,083       | 11,083       | 60135 - Non Base Fringe                                   | 26,744        | 0             | C            |
| 859,072     | 896,211     | 1,063,521    | 1,063,840    | 60140 - Insurance Benefits                                | 1,108,550     | 0             | 0            |
| 1,086       | 14,028      | 2,153        |              | 60145 - Non Base Insurance                                | 22,211        | 0             | 0            |
| 0           | -117,602    | 0            |              | 90001 - ATYP Posting (CATS)                               | 0             | 0             | 0            |
| -2,585      | -4,396      | 0            |              | 90002 - ATYP On Call (CATS)                               | 0             | 0             | 0            |
| 0           | 37,917      | 0            |              | 95200 - ATYP Clean Up (Cent)                              | 0             | 0             | 0            |
| 5,394,093   | 5,748,511   | 6,644,829    | 6,651,329    | TOTAL Personnel   | 7,112,118     | 0             | 0            |
| 6,311,378   | 6,982,149   | 7,813,517    | 7.813.517    | TOTAL FUND 1000: General Fund                             | 8,338,627     | 0             | 0            |

## COUNTY ASSETS 1000: General Fund

| FY17  | ADOPTED   | FY18  | ADOPTED   | FY19  | ADOPTED   |                                      | Salary |       | FY20 I | PROPOSED  | FY20 APPROVED |          | FY20 ADOPTED |          |
|-------|-----------|-------|-----------|-------|-----------|--------------------------------------|--------|-------|--------|-----------|---------------|----------|--------------|----------|
| FTE   | BASE AMT  | FTE   | BASE AMT  | FTE   | BASE AMT  | POSITION DETAIL                      | MIN    | MAX   | FTE    | BASE AMT  | FTE           | BASE AMT | FTE          | BASE AMT |
| 1.00  | 41,439    | 1.00  | 43,243    | 1.00  | 44,743    | 6001-Office Assistant 2              | 18.47  | 22.57 | 1.00   | 47,307    | 0.00          | 0        | 0.00         | 0        |
| 0.00  | 0         | 0.00  | 0         | 0.00  | 0         | 6005-Executive Specialist            | 24.62  | 30.16 | 0.00   | 0         | 0.00          | 0        | 0.00         | 0        |
| 3.00  | 218,133   | 3.00  | 220,884   | 3.00  | 242,224   | 6026-Budget Analyst                  | 33.84  | 41.65 | 2.00   | 171,662   | 0.00          | 0        | 0.00         | 0        |
| 4.00  | 212,122   | 4.00  | 220,402   | 4.00  | 222,657   | 6029-Finance Specialist 1            | 25.34  | 31.03 | 2.00   | 126,368   | 0.00          | 0        | 0.00         | 0        |
| 3.00  | 182,174   | 3.00  | 186,991   | 4.00  | 255,498   | 6030-Finance Specialist 2            | 29.26  | 35.90 | 5.00   | 339,966   | 0.00          | 0        | 0.00         | 0        |
| 5.00  | 369,046   | 5.00  | 365,513   | 4.00  | 332,263   | 6031-Contract Specialist/Sr          | 33.84  | 41.65 | 4.00   | 341,374   | 0.00          | 0        | 0.00         | 0        |
| 2.00  | 136,961   | 2.00  | 140,696   | 1.00  | 73,503    | 6032-Finance Specialist/Sr           | 34.90  | 42.90 | 2.00   | 169,392   | 0.00          | 0        | 0.00         | 0        |
| 1.00  | 45,357    | 1.00  | 53,151    | 0.00  | 0         | 6054-Administrative Assistant        | N/A    | N/A   | 0.00   | 0         | 0.00          | 0        | 0.00         | 0        |
| 0.00  | 0         | 0.00  | 0         | 1.00  | 84,696    | 6063-Project Manager                 | 36.97  | 45.51 | 2.00   | 171,116   | 0.00          | 0        | 0.00         | 0        |
| 8.00  | 570,851   | 8.00  | 584,194   | 8.00  | 586,125   | 6111-Procurement Analyst/Sr          | 31.03  | 38.11 | 6.00   | 472,300   | 0.00          | 0        | 0.00         | 0        |
| 0.00  | 0         | 0.00  | 0         | 0.00  | 0         | 6112-Procurement Analyst             | 27.62  | 33.84 | 3.00   | 180,550   | 0.00          | 0        | 0.00         | 0        |
| 1.00  | 54,120    | 1.00  | 54,802    | 1.00  | 56,703    | 6115-Procurement Associate           | 23.25  | 28.45 | 0.00   | 0         | 0.00          | 0        | 0.00         | 0        |
| 0.00  | 0         | 0.00  | 0         | 0.00  | 0         | 6456-Data Analyst/Sr                 | 34.90  | 42.90 | 0.00   | 0         | 0.00          | 0        | 0.00         | 0        |
| 1.00  | 68,826    | 1.00  | 69,961    | 1.00  | 72,375    | 9080-Human Resources Analyst 1       | 25.77  | 36.08 | 1.00   | 75,343    | 0.00          | 0        | 0.00         | 0        |
| 4.00  | 408,575   | 3.00  | 339,411   | 3.00  | 314,633   | 9336-Finance Manager                 | 39.73  | 59.60 | 2.00   | 235,392   | 0.00          | 0        | 0.00         | 0        |
| 0.80  | 106,074   | 0.80  | 108,616   | 1.00  | 139,430   | 9338-Finance Manager, Sr             | 46.34  | 69.51 | 2.00   | 280,147   | 0.00          | 0        | 0.00         | 0        |
| 0.00  | 0         | 1.00  | 83,197    | 1.00  | 86,067    | 9452-IT Manager 1                    | 42.91  | 64.37 | 1.00   | 134,394   | 0.00          | 0        | 0.00         | 0        |
| 2.00  | 209,566   | 2.00  | 195,992   | 2.00  | 208,835   | 9458-IT Project Manager 1            | 39.73  | 59.60 | 2.00   | 223,921   | 0.00          | 0        | 0.00         | 0        |
| 1.00  | 200,598   | 1.00  | 211,265   | 1.00  | 217,496   | 9613-Department Director 2           | 61.75  | 98.80 | 1.00   | 128,928   | 0.00          | 0        | 0.00         | 0        |
| 1.00  | 118,674   | 1.00  | 124,246   | 1.00  | 129,101   | 9621-Human Resources Manager 2       | 42.91  | 64.37 | 1.00   | 134,394   | 0.00          | 0        | 0.00         | 0        |
| 3.00  | 211,027   | 3.00  | 198,529   | 3.00  | 225,503   | 9670-Human Resources Analyst 2       | 28.33  | 42.49 | 3.00   | 237,642   | 0.00          | 0        | 0.00         | 0        |
| 1.00  | 73,464    | 1.00  | 66,801    | 1.00  | 87,531    | 9710-Management Assistant            | 34.45  | 48.24 | 1.00   | 71,939    | 0.00          | 0        | 0.00         | 0        |
| 1.00  | 83,340    | 2.00  | 117,538   | 2.00  | 174,778   | 9730-Budget Analyst, Senior          | 34.70  | 52.05 | 2.00   | 178,193   | 0.00          | 0        | 0.00         | 0        |
| 4.00  | 339,448   | 4.00  | 377,300   | 4.00  | 390,316   | 9748-Human Resources Analyst, Senior | 32.43  | 48.65 | 4.00   | 402,471   | 0.00          | 0        | 0.00         | 0        |
| 0.00  | 53,628    | 0.00  | 31,793    | 0.00  | 104,336   | SALARY/ACTG ADJUSTMENTS              | N/A    | N/A   | 0.00   | 128,226   | 0.00          | 0        | 0.00         | 0        |
| 46.80 | 3,703,423 | 47.80 | 3,794,525 | 47.00 | 4,048,813 | TOTAL BUDGET                         |        |       | 47.00  | 4,251,025 | 0.00          | 0        | 0.00         | 0        |

County Assets FUND 1519: Video Lottery Fund

| FY17 ACTUAL | FY18 ACTUAL | FY19 ADOPTED | FY19 REVISED | ISED EXPENDITURE DETAIL F           |         | FY20 APPROVED | FY20 ADOPTED |
|-------------|-------------|--------------|--------------|-------------------------------------|---------|---------------|--------------|
| 0           | 0           | 0            | 0            | 60170 - Professional Services       | 300,000 | 0             | 0            |
| 0           | 0           | 0            | 0            | TOTAL Contractual Services          | 300,000 | 0             | 0            |
| 0           | 0           | 0            | 0            | TOTAL FUND 1519: Video Lottery Fund | 300,000 | 0             | 0            |

| County Assets |             |              | ·            |   |               |               |              |
|---------------|-------------|--------------|--------------|---|---------------|---------------|--------------|
| FY17 ACTUAL   | FY18 ACTUAL | FY19 ADOPTED | FY19 REVISED | EXPENDITURE DETAIL  | FY20 PROPOSED | FY20 APPROVED | FY20 ADOPTED |
| 9,134,863     | -44         | 0            | 0            | 60520 - Land - Expenditure                                | 0             | 0             | 0            |
| 6,907         | 0           | 0            |              | 60530 - Buildings - Expenditure                           | 0             | 0             | 0            |
| 1,878         | 0           | 0            |              | 95109 - Settle Capital                                    | 0             | 0             | 0            |
| 9,143,648     | -44         | 0            | 0            | TOTAL Capital Outlay                                      | 0             | 0             | 0            |
| 6,429         | 0           | 0            | 0            | 60160 - Pass-Through & Program Support                    | 0             | 0             | 0            |
| 25,630,823    | 63,993,419  | 213,063,012  | 213,063,012  | 60170 - Professional Services                             | 111,498,571   | 0             | 0            |
| 25,637,253    | 63,993,419  | 213,063,012  | 213,063,012  | TOTAL Contractual Services                                | 111,498,571   | 0             | 0            |
| 1,000,000     | 0           | 0            | 0            | 60490 - Principal   | 0             | 0             | 0            |
| 82,948        | 0           | 0            | 0            | 60500 - Interest Expense                                  | 0             | 0             | 0            |
| 1,082,948     | 0           | 0            | 0            | TOTAL Debt Service  | 0             | 0             | 0            |
| 0             | 1,250       | 3,630        | 3,630        | 60370 - Internal Service Telecommunications               | 3,225         | 0             | 0            |
| 0             | 135,125     | 0            | 0            | 60380 - Internal Service Data Processing                  | 0             | 0             | 0            |
| 32,784        | 0           | 0            | 0            | 60430 - Internal Service Facilities & Property Management | 0             | 0             | 0            |
| 0             | 0           | 0            | 0            | 60432 - Internal Service Enhanced Building Services       | 4,249         | 0             | 0            |
| 254           | 0           | 0            | 0            | 60460 - Internal Service Distribution & Records           | 0             | 0             | 0            |
| 9,973         | 10,719      | 0            | 0            | 95430 - Settle Bldg Mgmt Svc                              | 0             | 0             | 0            |
| 43,010        | 147,095     | 3,630        | 3,630        | TOTAL Internal Services                                   | 7,474         | 0             | 0            |
| 5,230         | 9,836       | 0            | 0            | 60180 - Printing  | 0             | 0             | 0            |
| 23,170        | 74,779      | 0            |              | 60190 - Utilities   | 0             | 0             | 0            |
| 45,718        | 976         | 0            | 0            | 60200 - Communications                                    | 0             | 0             | 0            |
| 0             | 0           | 0            | 0            | 60220 - Repairs & Maintenance                             | 0             | 0             | 0            |
| 90            | 0           | 0            | 0            | 60230 - Postage   | 0             | 0             | 0            |
| 1,895         | 3,394       | 0            | 0            | 60240 - Supplies  | 0             | 0             | 0            |
| 1,536         | 1,536       | 0            | 0            | 60270 - Local Travel                                      | 0             | 0             | 0            |
| 973           | 0           | 0            | 0            | 60290 - Software, Subscription Computing,<br>Maintenance  | 0             | 0             | 0            |
| 68,307        | 0           | 0            | 0            | 60340 - Dues & Subscriptions                              | 0             | 0             | 0            |
| 343           | 50          | 0            | 0            | 92002 - Equipment Use                                     | 0             | 0             | 0            |
| 3,379         | 1,227       | 0            | 0            | 93001 - Assess Matrl & Svcs                               | 0             | 0             | 0            |
| 17,376        | 18,240      | 0            | 0            | 95101 - Settle Matrl & Svcs                               | 0             | 0             | 0            |
| 168,017       | 110,037     | 0            | 0            | TOTAL Materials & Supplies                                | 0             | 0             | 0            |
| 39,545        | 81,579      | 0            | 0            | 60000 - Permanent   | 107,977       | 0             | 0            |
| 0             | 0           | 46,628       | 46,628       | 60100 - Temporary   | 0             | 0             | 0            |
| 0             | 335         | 0            | 0            | 60110 - Overtime  | 0             | 0             | 0            |
| 12,122        | 27,825      | 0            |              | 60130 - Salary Related                                    | 37,954        | 0             | 0            |
| 0             | 0           | 13,116       |              | 60135 - Non Base Fringe                                   | 0             | 0             | 0            |
| 9,527         | 23,479      | 0            |              | 60140 - Insurance Benefits                                | 31,120        | 0             | 0            |
| 0             | 0           | 9,864        |              | 60145 - Non Base Insurance                                | 0             | 0             | 0            |
| 338,572       | 337,238     | 0            |              | 0 90001 - ATYP Posting (CATS)                             |               | 0             | 0            |
| 2,187         | 0           | 0            |              | 90002 - ATYP On Call (CATS)                               | 0             | 0             | 0            |
| 2,826         | 3,291       | 0            | 0            | 93002 - Assess Labor                                      | 0             | <b> </b>      | 0            |

## County Assets FUND 2500: Downtown Courthouse Capital Fund

| FY17 ACTUAL | FY18 ACTUAL | FY19 ADOPTED | FY19 REVISED | EXPENDITURE DETAIL                                | FY20 PROPOSED | FY20 APPROVED | FY20 ADOPTED |
|-------------|-------------|--------------|--------------|---|---------------|---------------|--------------|
| 52,098      | 44,859      | 0            | 0            | 95102 - Settle Labor                              | 0             | 0             | 0            |
| 456,877     | 518,605     | 69,608       | 69,608       | TOTAL Personnel                                   | 177,051       | 0             | 0            |
| 36,531,753  | 64,769,113  | 213,136,250  | 213,136,250  | TOTAL FUND 2500: Downtown Courthouse Capital Fund | 111,683,096   | 0             | 0            |

#### **COUNTY ASSETS**

| 2500: Downtown | Counthouse | Canital | F    |
|----------------|------------|---------|------|
| ZOUU: DOWNLOWN | Courtnouse | Cabitai | runa |

| FY17 ADOPTED | - 1 | Y18 ADOPTED | FY1 | 9 ADOPTED |                         | Salary |     | FY20 PROPOSED |          | FY20 APPROVED |          | FY20 ADOPTED |          |
|--------------|-----|-------------|-----|-----------|-------------------------|--------|-----|---------------|----------|---------------|----------|--------------|----------|
| FTE BASE AN  | T F | TE BASE AM  | FTE | BASE AMT  | POSITION DETAIL         | MIN    | MAX | FTE           | BASE AMT | FTE           | BASE AMT | FTE          | BASE AMT |
| 0.00         | 0   | 0.00        | 0.0 | 0 0       | SALARY/ACTG ADJUSTMENTS | N/A    | N/A | 0.00          | 107,977  | 0.00          | 0        | 0.00         | 0        |
| 0.00         | 0   | 0.00        | 0.0 | 0 0       | TOTAL BUDGET            |        |     | 0.00          | 107.977  | 0.00          | 0        | 0.00         | 0        |

| FY17 ACTUAL | FY18 ACTUAL | FY19 ADOPTED | FY19 REVISED | EXPENDITURE DETAIL                                | FY20 PROPOSED | FY20 APPROVED | FY20 ADOPTED |
|-------------|-------------|--------------|--------------|---|---------------|---------------|--------------|
| 0           | 0           | 120,139      | 120,139      | 120,139 60540 - Other Improvements - Expenditure  |               | 0             | 0            |
| 0           | 0           | 120,139      | 120,139      | TOTAL Capital Outlay                              | 127,671       | 0             | 0            |
| 375,000     | 0           | 0            | 0            | 60568 - External Loans Remittances                | 0             | 0             | 0            |
| 375,000     | 0           | 0            | 0            | TOTAL Contractual Services                        | 0             | 0             | 0            |
| 375,000     | 0           | 120,139      | -,           | TOTAL FUND 2503: Asset Replacement Revolving Fund | 127,671       | 0             | 0            |

| FY17 ACTUAL | FY18 ACTUAL | FY19 ADOPTED | FY19 REVISED | EXPENDITURE DETAIL                                 | FY20 PROPOSED | FY20 APPROVED | FY20 ADOPTED |
|-------------|-------------|--------------|--------------|--|---------------|---------------|--------------|
| 8,028       | 7,303       | 0            | 0            | 60530 - Buildings - Expenditure                    | 0             | 0             | 0            |
| 14          | 1,214       | 0            |              | 95109 - Settle Capital                             | 0             | 0             | 0            |
| 8,042       | 8,518       | 0            | 0            | TOTAL Capital Outlay                               | 0             | 0             | 0            |
| 399,889     | 473,943     | 4,037,437    | 4,037,437    | 60170 - Professional Services                      | 5,332,881     | 0             | 0            |
| 399,889     | 473,943     | 4,037,437    | 4,037,437    | TOTAL Contractual Services                         | 5,332,881     | 0             | 0            |
| 0           | 549         | 0            | 0            | 60180 - Printing                                   | 0             | 0             | 0            |
| 17,636      | 6,060       | 0            | 0            | 60200 - Communications                             | 0             | 0             | 0            |
| 89,487      | 282,671     | 0            | 0            | 60220 - Repairs & Maintenance                      | 0             | 0             | 0            |
| 14,520      | 0           | 0            | 0            | 60240 - Supplies                                   | 0             | 0             | 0            |
| 1,360       | 0           | 0            | 0            | 60340 - Dues & Subscriptions                       | 0             | 0             | C            |
| 363,101     | 46,048      | 0            | 0            | 95101 - Settle Matrl & Svcs                        | 0             | 0             | C            |
| 486,103     | 335,328     | 0            | 0            | TOTAL Materials & Supplies                         | 0             | 0             | 0            |
| 104,448     | 150,685     | 0            | 0            | 90001 - ATYP Posting (CATS)                        | 0             | 0             | C            |
| 55,663      | 127,891     | 0            | 0            | 95102 - Settle Labor                               | 0             | 0             | C            |
| 0           | 0           | 0            | 0            | 95200 - ATYP Clean Up (Cent)                       | 0             | 0             | C            |
| 160,111     | 278,576     | 0            | 0            | TOTAL Personnel                                    | 0             | 0             | 0            |
| 1,054,146   | 1,096,365   | 4,037,437    | 4,037,437    | TOTAL FUND 2506: Library Capital Construction Fund | 5,332,881     | 0             | 0            |

|             | TUAL FY18 ACTUAL FY19 ADOPTED FY19 REVISED EXPENDITURE DETAIL FY20 PROPOSED FY20 APPROVED FY20 |              |              |  |               |               |              |
|-------------|--|--------------|--------------|--|---------------|---------------|--------------|
| FY17 ACTUAL | FY18 ACTUAL  | FY19 ADOPTED | FY19 REVISED | EXPENDITURE DETAIL   | FY20 PROPOSED | FY20 APPROVED | FY20 ADOPTED |
| 4,499,882   | 0  | 0            | 0            | 60520 - Land - Expenditure                                   | 0             | 0             | 0            |
| 160,599     | 30   | 0            | 0            | 60530 - Buildings - Expenditure                              | 0             | 0             | 0            |
| 3,493       | 165,990  | 0            | 0            | 95109 - Settle Capital                                       | 0             | 0             | 0            |
| 4,663,974   | 166,020  | 0            | 0            | TOTAL Capital Outlay   | 0             | 0             | 0            |
| 60          | 0  | 0            | 0            | 60160 - Pass-Through & Program Support                       | 0             | 0             | 0            |
| 2,928,410   | 1,714,178  | 21,928,369   | 22,070,237   | 60170 - Professional Services                                | 29,055,347    | 0             | 0            |
| 2,928,470   | 1,714,178  | 21,928,369   | 22,070,237   | TOTAL Contractual Services                                   | 29,055,347    | 0             | 0            |
| 357         | 1,238  | 0            | 0            | 60500 - Interest Expense                                     | 0             | 0             | 0            |
| 357         | 1,238  | 0            | 0            | TOTAL Debt Service   | 0             | 0             | 0            |
| 0           | 0  | 0            | 0            | 60360 - Internal Service Administrative Hub                  | 190,809       | 0             | 0            |
| 0           | 6,178  | 5,615        | 5,615        | 60370 - Internal Service Telecommunications                  | 4,958         | 0             | 0            |
| 0           | 43,448   | 51,683       | 51,683       | 60380 - Internal Service Data Processing                     | 52,560        | 0             | 0            |
| 0           | 27,456   | 20,361       | 20,361       | 60410 - Internal Service Fleet Services                      | 15,355        | 0             | 0            |
| 174,695     | 79,686   | 24,596       | 24,596       | 60430 - Internal Service Facilities & Property<br>Management | 27,500        | 0             | 0            |
| 225,000     | 0  | 0            | 0            | 60450 - Internal Service Capital Debt Retirement Fund        | 0             | 0             | 0            |
| 3,746       | 1,185  | ő            |              | 95430 - Settle Bldg Mgmt Svc                                 | 0             | ١             | 0            |
| 403,441     | 157,953  | 102,255      |              | TOTAL Internal Services                                      | 291,182       | 0             | 0            |
| 618         | 202  | 350          | 0            | 60180 - Printing   | 0             | 0             | 0            |
| 1,412       | 0  | 0            |              | 60190 - Utilities  | 0             | 0             | 0            |
| 49,081      | 21,585   | 1,500        |              | 60200 - Communications                                       | 1,500         | 0             | 0            |
| 3,091       | 0  | 0            |              | 60210 - Rentals  | 0             | 0             | 0            |
| 702,931     | 612,719  | 3,849,145    | -            | 60220 - Repairs & Maintenance                                | 0             | 0             | 0            |
| 75,717      | 5,801  | 4,500        |              | 60240 - Supplies   | 4,700         | 0             | 0            |
| 0           | 3,493  | 4,500        | •            | 60260 - Training & Non-Local Travel                          | 4,500         | 0             | 0            |
| 0           | 0  | 100          |              | 60270 - Local Travel   | 100           |               | 0            |
| 0           | 2,383  | 2,500        |              | 60290 - Software, Subscription Computing,<br>Maintenance     | 2,500         |               | 0            |
| 0           | 269  | 1,000        | 1 000        | 60340 - Dues & Subscriptions                                 | 1,000         | 0             | 0            |
| 20          | 0  | 1,000        | •            | 60660 - Goods Issue  | 1,000         | ٥             | 0            |
| 72          | 0  | 0            |              | 92002 - Equipment Use  | 0             | ١             | 0            |
| 639         | 0  | 0            |              | 93001 - Assess Matri & Svcs                                  | 0             | ٥             | 0            |
| 874,720     | 670,483  | 0            |              | 95101 - Settle Matri & Svcs                                  | 0             | ٥             | 0            |
| 014,720     | 165  | 0            | -            | 95110 - Settle Inv Accnt                                     | 0             | ٥             | 0            |
| 0           | 10   | 0            |              | 95112 - Settle Equip Use                                     | 0             | 0             | 0            |
| 1,708,301   | 1,317,108  | 3,863,595    |              | TOTAL Materials & Supplies                                   | 14,300        | 0             | 0            |
| 4,394       | 698,103  | 436,830      | 436.830      | 60000 - Permanent  | 240,906       | 0             | 0            |
| 0           | 0  | 8,883        | •            | 60100 - Temporary  | 153,317       | 0             | 0            |
| 0           | 37,049   | 0            | ·            | 60110 - Overtime   | 29,274        | 0             | 0            |
| 0           | 6,111  | ٥            |              | 60120 - Premium  | 4,392         |               | 0            |
| 1,347       | 253,016  | 144,538      |              | 60130 - Salary Related                                       | 91,993        |               | 0            |
| 0           | 0  | 0            | ·            | 60135 - Non Base Fringe                                      | 53,892        |               | 0            |

County Assets FUND 2507: Capital Improvement Fund

| FY17 ACTUAL | FY18 ACTUAL | FY19 ADOPTED | FY19 REVISED | EXPENDITURE DETAIL                        | FY20 PROPOSED | FY20 APPROVED | FY20 ADOPTED |
|-------------|-------------|--------------|--------------|---|---------------|---------------|--------------|
| 1,059       | 178,509     | 104,748      | 104,749      | 60140 - Insurance Benefits                | 55,501        | 0             | 0            |
| 0           | 0           | 0            | 0            | 60145 - Non Base Insurance                | 40,158        | 0             | 0            |
| 340,151     | -771,485    | 0            | 0            | 90001 - ATYP Posting (CATS)               | 0             | 0             | 0            |
| 243,837     | 252,561     | 0            | 0            | 95102 - Settle Labor                      | 0             | 0             | 0            |
| 0           | -11,130     | 0            | 0            | 95200 - ATYP Clean Up (Cent)              | 0             | 0             | 0            |
| 590,788     | 642,733     | 694,999      | 695,000      | TOTAL Personnel                           | 669,433       | 0             | 0            |
| 10,295,332  | 3,999,231   | 26,589,218   | 26,589,218   | TOTAL FUND 2507: Capital Improvement Fund | 30,030,262    | 0             | 0            |

#### **COUNTY ASSETS**

2507: Capital Improvement Fund

| FY17 | ADOPTED  | FY18 | ADOPTED  | FY19 | ADOPTED  |                              |       | Salary |      | PROPOSED | FY20 APPROVED |          | FY20 ADOPTED |          |
|------|----------|------|----------|------|----------|------------------------------|-------|--------|------|----------|---------------|----------|--------------|----------|
| FTE  | BASE AMT | FTE  | BASE AMT | FTE  | BASE AMT | POSITION DETAIL              | MIN   | MAX    | FTE  | BASE AMT | FTE           | BASE AMT | FTE          | BASE AMT |
| 0.00 | 0        | 0.00 | 0        | 0.25 | 12,216   | 6005-Executive Specialist    | 24.62 | 30.16  | 0.25 | 13,700   | 0.00          | 0        | 0.00         | 0        |
| 0.00 | 0        | 3.00 | 248,008  | 3.00 | 248,077  | 6016-Facilities Specialist 3 | 34.90 | 42.90  | 3.50 | 313,403  | 0.00          | 0        | 0.00         | 0        |
| 0.00 | 0        | 1.00 | 68,745   | 0.50 | 36,930   | 6017-Facilities Specialist 2 | 31.94 | 39.26  | 0.00 | 0        | 0.00          | 0        | 0.00         | 0        |
| 0.00 | 0        | 0.00 | 0        | 0.00 | 0        | 6033-Administrative Analyst  | 29.26 | 35.90  | 0.00 | 0        | 0.00          | 0        | 0.00         | 0        |
| 0.00 | 0        | 0.25 | 19,388   | 0.00 | 0        | 6456-Data Analyst/Sr         | 34.90 | 42.90  | 0.00 | 0        | 0.00          | 0        | 0.00         | 0        |
| 0.00 | 0        | 0.40 | 23,089   | 0.00 | 0        | 9361-Program Supervisor      | 29.77 | 45.94  | 0.00 | 0        | 0.00          | 0        | 0.00         | 0        |
| 0.00 | 0        | 0.00 | 0        | 0.00 | 0        | 9364-Manager 2               | 37.13 | 55.70  | 0.00 | 0        | 0.00          | 0        | 0.00         | 0        |
| 0.00 | 0        | 0.10 | 10,312   | 0.25 | 29,885   | 9365-Manager, Sr             | 39.73 | 59.60  | 0.25 | 31,110   | 0.00          | 0        | 0.00         | 0        |
| 0.00 | 0        | 0.50 | 51,560   | 0.65 | 58,068   | 9615-Program Manager 1       | 34.45 | 53.19  | 0.65 | 46,759   | 0.00          | 0        | 0.00         | 0        |
| 0.00 | 0        | 0.00 | 0        | 0.00 | 51,654   | SALARY/ACTG ADJUSTMENTS      | N/A   | N/A    | 0.00 | -164,066 | 0.00          | 0        | 0.00         | 0        |
| 0.00 | 0        | 5.25 | 421,102  | 4.65 | 436,830  | TOTAL BUDGET                 |       |        | 4.65 | 240,906  | 0.00          | 0        | 0.00         | 0        |

| FY17 ACTUAL | FY18 ACTUAL | FY19 ADOPTED | FY19 REVISED | EXPENDITURE DETAIL   | FY20 PROPOSED | FY20 APPROVED | FY20 ADOPTED |
|-------------|-------------|--------------|--------------|--|---------------|---------------|--------------|
| 234,928     | 113,107     | 0            | 0            | 60550 - Capital Equipment - Expenditure                      | 0             | 0             | 0            |
| 234,928     | 113,107     | 0            | 0            | TOTAL Capital Outlay   | 0             | 0             | 0            |
| 1,325,652   | 333,000     | 2,366,195    | 2,366,195    | 60170 - Professional Services                                | 5,646,889     | 0             | 0            |
| 1,325,652   | 333,000     | 2,366,195    | 2,366,195    | TOTAL Contractual Services                                   | 5,646,889     | 0             | 0            |
| 10,519      | 0           | 0            | 0            | 60430 - Internal Service Facilities & Property<br>Management | 0             | 0             | 0            |
| 183,671     | 0           | 0            | 0            | 95430 - Settle Bldg Mgmt Svc                                 | 0             | 0             | 0            |
| 194,190     | 0           | 0            | 0            | TOTAL Internal Services                                      | 0             | 0             | 0            |
| 48          | 0           | 0            | 0            | 60180 - Printing   | 0             | 0             | 0            |
| 5,653       | 0           | 0            | 0            | 60200 - Communications                                       | 0             | 0             | 0            |
| 68,117      | 22,028      | 0            | 0            | 60220 - Repairs & Maintenance                                | 0             | 0             | 0            |
| 75,210      | 8,242       | 0            | 0            | 60240 - Supplies   | 0             | 0             | 0            |
| 224,786     | 0           | 0            | 0            | 60260 - Training & Non-Local Travel                          | 0             | 0             | 0            |
| 644,804     | 586,117     | 0            | 0            | 60290 - Software, Subscription Computing, Maintenance        | 0             | 0             | 0            |
| 1,018,616   | 616,387     | 0            | 0            | TOTAL Materials & Supplies                                   | 0             | 0             | 0            |
| 142,348     | 0           | 114,834      | 114,834      | 60000 - Permanent  | 124,441       | 0             | 0            |
| 621         | 0           | 0            | 0            | 60110 - Overtime   | 0             | 0             | 0            |
| 727         | 0           | 0            | 0            | 60120 - Premium  | 0             | 0             | 0            |
| 46,969      | 0           | 38,814       | 38,814       | 60130 - Salary Related                                       | 44,985        | 0             | 0            |
| 33,744      | 0           | 24,480       | 24,480       | 60140 - Insurance Benefits                                   | 25,470        | 0             | 0            |
| 330,797     | 12,820      | 0            | 0            | 90001 - ATYP Posting (CATS)                                  | 0             | 0             | 0            |
| 30,000      | 0           | 0            | 0            | 93002 - Assess Labor   | 0             | 0             | o            |
| 585,207     | 12,820      | 178,128      | 178,128      | TOTAL Personnel  | 194,896       | 0             | 0            |
| 3,358,594   | 1,075,314   | 2,544,323    | 2,544,323    | TOTAL FUND 2508: Information Technology<br>Capital Fund      | 5,841,785     | 0             | 0            |

#### **COUNTY ASSETS**

2508: Information Technology Capital Fund

| FY17 | ADOPTED  | FY18 | ADOPTED  | FY19 | ADOPTED  |                         | Salary |     | FY20 PROPOSED |          | FY20 APPROVED |          | FY20 ADOPTED |          |
|------|----------|------|----------|------|----------|-------------------------|--------|-----|---------------|----------|---------------|----------|--------------|----------|
| FTE  | BASE AMT | FTE  | BASE AMT | FTE  | BASE AMT | POSITION DETAIL         | MIN    | MAX | FTE           | BASE AMT | FTE           | BASE AMT | FTE          | BASE AMT |
| 0.00 | 113,677  | 0.00 | 0        | 0.00 | 114,834  | SALARY/ACTG ADJUSTMENTS | N/A    | N/A | 0.00          | 124,441  | 0.00          | 0        | 0.00         | 0        |
| 0.00 | 113.677  | 0.00 | 0        | 0.00 | 114.834  | TOTAL BUDGET            |        |     | 0.00          | 124.441  | 0.00          | 0        | 0.00         | 0        |

| FY17 ACTUAL | FY18 ACTUAL | FY19 ADOPTED | FY19 REVISED | EXPENDITURE DETAIL   | FY20 PROPOSED | FY20 APPROVED | FY20 ADOPTED |
|-------------|-------------|--------------|--------------|--|---------------|---------------|--------------|
| 195,880     | 0           | 0            | 0            | 60530 - Buildings - Expenditure                              | 0             | 0             | 0            |
| 242,771     | 0           | 0            |              | 60550 - Capital Equipment - Expenditure                      | 0             | 0             | 0            |
| 11,825      | 10,550      | 0            | 0            | 95109 - Settle Capital                                       | 0             | 0             | 0            |
| 450,475     | 10,550      | 0            | 0            | TOTAL Capital Outlay   | 0             | 0             | 0            |
| 1,680,767   | 2,201,995   | 12,475,522   | 12,475,521   | 60170 - Professional Services                                | 16,559,395    | 0             | 0            |
| 1,680,767   | 2,201,995   | 12,475,522   | 12,475,521   | TOTAL Contractual Services                                   | 16,559,395    | 0             | 0            |
| 0           | 0           | 0            | 0            | 60360 - Internal Service Administrative Hub                  | 190,809       | 0             | 0            |
| 0           | 3,106       | 5,615        | 5,615        | 60370 - Internal Service Telecommunications                  | 4,958         | 0             | 0            |
| 0           | 43,448      | 51,683       | 51,683       | 60380 - Internal Service Data Processing                     | 52,560        | 0             | 0            |
| 0           | 0           | 20,361       | 20,361       | 60410 - Internal Service Fleet Services                      | 15,355        | 0             | 0            |
| 155,385     | 0           | 0            | 0            | 60430 - Internal Service Facilities & Property<br>Management | 27,500        | 0             | 0            |
| 155,385     | 46,554      | 77,659       | 77,659       | TOTAL Internal Services                                      | 291,182       | 0             | 0            |
| 701         | 166         | 350          | 0            | 60180 - Printing   | 0             | 0             | 0            |
| 0           | 2,737       | 0            |              | 60190 - Utilities  | 0             | 0             | 0            |
| 3,937       | 112,405     | 1,500        | 1,500        | 60200 - Communications                                       | 1,500         | 0             | 0            |
| 2,304       | 0           | 0            | 0            | 60210 - Rentals  | 0             | 0             | 0            |
| 630,258     | 946,473     | 0            | 350          | 60220 - Repairs & Maintenance                                | 0             | 0             | 0            |
| 86,349      | 72          | 4,500        | 4,500        | 60240 - Supplies   | 4,700         | 0             | 0            |
| 0           | 0           | 4,500        | 4,500        | 60260 - Training & Non-Local Travel                          | 4,500         | 0             | 0            |
| 0           | 0           | 100          | 100          | 60270 - Local Travel   | 100           | 0             | 0            |
| 0           | 0           | 2,500        | 2,500        | 60290 - Software, Subscription Computing, Maintenance        | 2,500         | 0             | 0            |
| 0           | 0           | 1,000        | 1,000        | 60340 - Dues & Subscriptions                                 | 1,000         | 0             | 0            |
| 1,654,869   | 352,660     | 0            | 0            | 95101 - Settle Matrl & Svcs                                  | 0             | 0             | 0            |
| 0           | 101         | 0            | 0            | 95110 - Settle Inv Accnt                                     | 0             | 0             | 0            |
| 2,378,418   | 1,414,615   | 14,450       | 14,450       | TOTAL Materials & Supplies                                   | 14,300        | 0             | 0            |
| 4,394       | 16,120      | 436,830      | 436,830      | 60000 - Permanent  | 308,470       | 0             | 0            |
| 0           | 0           | 0            | 0            | 60100 - Temporary  | 153,317       | 0             | 0            |
| 0           | 0           | 0            | 0            | 60110 - Overtime   | 29,274        | 0             | 0            |
| 0           | 0           | 0            | 0            | 60120 - Premium  | 4,392         | 0             | 0            |
| 1,347       | 5,110       | 144,538      | 144,538      | 60130 - Salary Related                                       | 116,123       | 0             | 0            |
| 0           | 0           | 0            | 0            | 60135 - Non Base Fringe                                      | 53,892        | 0             | 0            |
| 1,059       | 3,427       | 104,748      | 104,749      | 60140 - Insurance Benefits                                   | 73,197        | 0             | 0            |
| 0           | 0           | 0            | 0            | 60145 - Non Base Insurance                                   | 40,158        | 0             | 0            |
| 407,338     | 528,027     | 0            | 0            | 90001 - ATYP Posting (CATS)                                  | 0             | 0             | 0            |
| 6,363       | 0           | 0            |              | 92001 - Sheriff Office OT (CATS)                             | 0             | 0             | 0            |
| 230,292     | 285,109     | 0            | 0            | 95102 - Settle Labor   | 0             | 0             | 0            |
| 650,792     | 837,793     | 686,116      | 686,117      | TOTAL Personnel  | 778,823       | 0             | 0            |
| 5,315,837   | 4,511,506   | 13,253,747   | 13,253,747   | TOTAL FUND 2509: Asset Preservation Fund                     | 17,643,700    | 0             | 0            |

## COUNTY ASSETS 2509: Asset Preservation Fund

| FY17 | ADOPTED  | FY18 | ADOPTED  | FY19 | ADOPTED  |                              | Sal   | Salary |      | PROPOSED | FY20 APPROVED |          | FY20 ADOPTE |          |
|------|----------|------|----------|------|----------|------------------------------|-------|--------|------|----------|---------------|----------|-------------|----------|
| FTE  | BASE AMT | FTE  | BASE AMT | FTE  | BASE AMT | POSITION DETAIL              | MIN   | MAX    | FTE  | BASE AMT | FTE           | BASE AMT | FTE         | BASE AMT |
| 0.00 | 0        | 0.00 | 0        | 0.25 | 12,216   | 6005-Executive Specialist    | 24.62 | 30.16  | 0.25 | 13,700   | 0.00          | 0        | 0.00        | 0        |
| 0.00 | 0        | 3.00 | 248,008  | 3.00 | 248,077  | 6016-Facilities Specialist 3 | 34.90 | 42.90  | 3.50 | 313,403  | 0.00          | 0        | 0.00        | 0        |
| 0.00 | 0        | 1.00 | 68,745   | 0.50 | 36,930   | 6017-Facilities Specialist 2 | 31.94 | 39.26  | 0.00 | 0        | 0.00          | 0        | 0.00        | 0        |
| 0.00 | 0        | 0.00 | 0        | 0.00 | 0        | 6033-Administrative Analyst  | 29.26 | 35.90  | 0.00 | 0        | 0.00          | 0        | 0.00        | 0        |
| 0.00 | 0        | 0.25 | 19,388   | 0.00 | 0        | 6456-Data Analyst/Sr         | 34.90 | 42.90  | 0.00 | 0        | 0.00          | 0        | 0.00        | 0        |
| 0.00 | 0        | 0.40 | 23,089   | 0.00 | 0        | 9361-Program Supervisor      | 29.77 | 45.94  | 0.00 | 0        | 0.00          | 0        | 0.00        | 0        |
| 0.00 | 0        | 0.00 | 0        | 0.00 | 0        | 9364-Manager 2               | 37.13 | 55.70  | 0.00 | 0        | 0.00          | 0        | 0.00        | 0        |
| 0.00 | 0        | 0.10 | 10,312   | 0.25 | 29,885   | 9365-Manager, Sr             | 39.73 | 59.60  | 0.25 | 31,110   | 0.00          | 0        | 0.00        | 0        |
| 0.00 | 0        | 0.50 | 51,560   | 0.65 | 58,068   | 9615-Program Manager 1       | 34.45 | 53.19  | 0.65 | 46,759   | 0.00          | 0        | 0.00        | 0        |
| 0.00 | 0        | 0.00 | 0        | 0.00 | 51,654   | SALARY/ACTG ADJUSTMENTS      | N/A   | N/A    | 0.00 | -96,502  | 0.00          | 0        | 0.00        | 0        |
| 0.00 | 0        | 5.25 | 421,102  | 4.65 | 436,830  | TOTAL BUDGET                 |       |        | 4.65 | 308,470  | 0.00          | 0        | 0.00        | 0        |

| FY17 ACTUAL | FY18 ACTUAL | FY19 ADOPTED | FY19 REVISED                          | EXPENDITURE DETAIL   | FY20 PROPOSED | FY20 APPROVED | FY20 ADOPTED |
|-------------|-------------|--------------|---------------------------------------|--|---------------|---------------|--------------|
| 8,042       | 0           | 0            | 0                                     | 60520 - Land - Expenditure                                   | 0             | 0             | 0            |
| 0           | 16,999      | 0            |                                       | 60550 - Capital Equipment - Expenditure                      | 0             | 0             | 0            |
| 0           | 37,691      | 0            |                                       | 95109 - Settle Capital                                       | 0             | 0             | 0            |
| 8,042       | 54,690      | 0            | 0                                     | TOTAL Capital Outlay   | 0             | 0             | 0            |
| 12,094,565  | 41,098,754  | 31,584,541   | 31,584,541                            | 60170 - Professional Services                                | 7,500,000     | 0             | 0            |
| 12,094,565  | 41,098,754  | 31,584,541   | 31,584,541                            | TOTAL Contractual Services                                   | 7,500,000     | 0             | 0            |
| 32,784      | 0           | 0            | 0                                     | 60430 - Internal Service Facilities & Property<br>Management | 0             | 0             | 0            |
| 0           | 60          | 0            | 0                                     | 60440 - Internal Service Other                               | 0             | 0             | 0            |
| 0           | 4,746       | 0            | 0                                     | 95430 - Settle Bldg Mgmt Svc                                 | 0             | 0             | 0            |
| 32,784      | 4,806       | 0            | 0                                     | TOTAL Internal Services                                      | 0             | 0             | 0            |
| 596         | 11,194      | 0            | 0                                     | 60240 - Supplies   | 0             | 0             | 0            |
| 0           | 7,371       | 0            | 0                                     | 60246 - Medical & Dental Supplies                            | 0             | 0             | 0            |
| 246         | 301         | 0            | 0                                     | 60270 - Local Travel   | 0             | 0             | 0            |
| 22,638      | 54,332      | 0            | 0                                     | 60280 - Insurance  | 0             | 0             | 0            |
| 162         | 0           | 0            | 0                                     | 92002 - Equipment Use  | 0             | 0             | 0            |
| 879         | 0           | 0            | 0                                     | 93001 - Assess Matrl & Svcs                                  | 0             | 0             | 0            |
| 4,710       | 6,633       | 0            | 0                                     | 95101 - Settle Matrl & Svcs                                  | 0             | 0             | 0            |
| 29,231      | 79,831      | 0            | 0                                     | TOTAL Materials & Supplies                                   | 0             | 0             | 0            |
| 39,545      | 50,755      | 0            | 0                                     | 60000 - Permanent  | 0             | 0             | 0            |
| 0           | 0           | 48,293       | 48,293                                | 60100 - Temporary  | 0             | 0             | 0            |
| 0           | 106         | 0            | 0                                     | 60110 - Overtime   | 0             | 0             | 0            |
| 12,122      | 16,474      | 0            | 0                                     | 60130 - Salary Related                                       | 0             | 0             | 0            |
| 0           | 0           | 13,616       | · · · · · · · · · · · · · · · · · · · | 60135 - Non Base Fringe                                      | 0             | 0             | 0            |
| 9,527       | 12,975      | 0            | 0                                     | 60140 - Insurance Benefits                                   | 0             | 0             | 0            |
| 0           | 0           | 10,258       | · · · · · · · · · · · · · · · · · · · | 60145 - Non Base Insurance                                   | 0             | 0             | 0            |
| 192,281     | 218,453     | 0            |                                       | 90001 - ATYP Posting (CATS)                                  | 0             | 0             | 0            |
| 2,187       | 946         | 0            |                                       | 90002 - ATYP On Call (CATS)                                  | 0             | 0             | 0            |
| 31,027      | 65,935      | 0            |                                       | 95102 - Settle Labor   | 0             | 0             | 0            |
| 286,687     | 365,643     | 72,167       | 72,167                                | TOTAL Personnel  | 0             | 0             | 0            |
| 12,451,310  | 41,603,724  | 31,656,708   | 31,656,708                            | TOTAL FUND 2510: Health Headquarters Capital Fund            | 7,500,000     | 0             | 0            |

### **COUNTY ASSETS**

# 2510: Health Headquarters Capital Fund

| FY17 ADOPTED | FY18 ADOPT | Đ  | FY19 | ADOPTED  |                         | Sal | ary | FY20 PROPOSED |          | FY20 APPROVED |          | FY20 ADOPTED |          |
|--------------|------------|----|------|----------|-------------------------|-----|-----|---------------|----------|---------------|----------|--------------|----------|
| FTE BASE AMT | FTE BASE   | MT | FTE  | BASE AMT | POSITION DETAIL         | MIN | MAX | FTE           | BASE AMT | FTE           | BASE AMT | FTE          | BASE AMT |
| 0.00         | 0.00       | 0  | 0.00 | 0        | SALARY/ACTG ADJUSTMENTS | N/A | N/A | 0.00          | 0        | 0.00          | 0        | 0.00         | 0        |
| 0.00         | 0.00       | 0  | 0.00 | 0        | TOTAL BUDGET            |     |     | 0.00          | 0        | 0.00          | 0        | 0.00         | 0        |

| FY17 ACTUAL | FY18 ACTUAL | FY19 ADOPTED | FY19 REVISED | EXPENDITURE DETAIL                                | FY20 PROPOSED | FY20 APPROVED | FY20 ADOPTED |
|-------------|-------------|--------------|--------------|---|---------------|---------------|--------------|
| 1,245,167   | 0           | 0            | 0            | 60520 - Land - Expenditure                        | 0             | 0             | 0            |
| 1,245,167   | 0           | 0            | 0            | TOTAL Capital Outlay                              | 0             | 0             | 0            |
| 0           | 116         | 0            | 0            | 60160 - Pass-Through & Program Support            | 0             | 0             | 0            |
| 54,894      | 0           | 4,166,405    | 4,166,405    | 60170 - Professional Services                     | 4,255,896     | 0             | 0            |
| 54,894      | 116         | 4,166,405    | 4,166,405    | TOTAL Contractual Services                        | 4,255,896     | 0             | 0            |
| 1,300,061   | 116         | 4,166,405    | 4,166,405    | TOTAL FUND 2512: Hansen Building Replacement Fund | 4,255,896     | 0             | 0            |

County Assets FUND 2513: ERP Project Fund

| FY17 ACTUAL | FY18 ACTUAL | FY19 ADOPTED | FY19 REVISED | EXPENDITURE DETAIL   | FY20 PROPOSED | FY20 APPROVED | FY20 ADOPTED |
|-------------|-------------|--------------|--------------|--|---------------|---------------|--------------|
| 0           | 11,602,634  | 17,976,678   | 22,626,678   | 60170 - Professional Services                                | 5,946,155     | 0             | 0            |
| 0           | 11,602,634  | 17,976,678   | 22,626,678   | TOTAL Contractual Services                                   | 5,946,155     | 0             | 0            |
| 0           | 0           | 0            | 0            | 60380 - Internal Service Data Processing                     | 11,680        | 0             | 0            |
| 0           | 0           | 0            | 0            | 60410 - Internal Service Fleet Services                      | 0             | 0             | 0            |
| 0           | 136,488     | 128,274      | 128,274      | 60430 - Internal Service Facilities & Property<br>Management | 123,905       | 0             | 0            |
| 0           | 92,472      | 0            | 0            | 95430 - Settle Bldg Mgmt Svc                                 | 0             | 0             | 0            |
| 0           | 228,960     | 128,274      | 128,274      | TOTAL Internal Services                                      | 135,585       | 0             | 0            |
| 0           | 1,494       | 0            | 0            | 60180 - Printing   | 0             | 0             | 0            |
| 0           | 6,032       | 0            | 0            | 60200 - Communications                                       | 0             | 0             | 0            |
| 0           | 30,351      | 0            | 0            | 60240 - Supplies   | 0             | 0             | 0            |
| 0           | 1,102       | 0            | 0            | 60246 - Medical & Dental Supplies                            | 0             | 0             | 0            |
| 0           | 191,108     | 0            | 0            | 60260 - Training & Non-Local Travel                          | 0             | 0             | 0            |
| 0           | 1,872,968   | 0            | 0            | 60290 - Software, Subscription Computing,<br>Maintenance     | 0             | 0             | 0            |
| 0           | 154         | 0            | 0            | 60340 - Dues & Subscriptions                                 | 0             | 0             | 0            |
| 0           | 2,103,209   | 0            | 0            | TOTAL Materials & Supplies                                   | 0             | 0             | 0            |
| 0           | 1,956,673   | 258,202      | 258,202      | 60000 - Permanent  | 268,788       | 0             | 0            |
| 0           | 0           | 125,214      | 125,214      | 60100 - Temporary  | 0             | 0             | 0            |
| 0           | 27,465      | 0            | 0            | 60110 - Overtime   | 0             | 0             | 0            |
| 0           | 0           | 0            | 0            | 60120 - Premium  | 0             | 0             | 0            |
| 0           | 655,926     | 87,272       | 87,272       | 60130 - Salary Related                                       | 97,168        | 0             | 0            |
| 0           | 0           | 46,259       | 46,259       | 60135 - Non Base Fringe                                      | 0             | 0             | 0            |
| 0           | 462,074     | 50,914       | 50,914       | 60140 - Insurance Benefits                                   | 52,304        | 0             | 0            |
| 0           | 0           | 25,053       | 25,053       | 60145 - Non Base Insurance                                   | 0             | 0             | 0            |
| 0           | 442,227     | 0            | 0            | 90001 - ATYP Posting (CATS)                                  | 0             | 0             | 0            |
| 0           | 3,544,365   | 592,914      | 592,914      | TOTAL Personnel  | 418,260       | 0             | 0            |
| 0           | 17,479,167  | 18,697,866   | 23,347,866   | TOTAL FUND 2513: ERP Project Fund                            | 6,500,000     | 0             | 0            |

# COUNTY ASSETS 2513: ERP Project Fund

| FY17 ADOPT | ED | FY18 | ADOPTED  | FY19 | ADOPTED  |                         | Sala | ary | FY20 F | ROPOSED  | FY20 / | APPROVED | FY20 | ADOPTED  |
|------------|----|------|----------|------|----------|-------------------------|------|-----|--------|----------|--------|----------|------|----------|
| FTE BASE   | мт | FTE  | BASE AMT | FTE  | BASE AMT | POSITION DETAIL         | MIN  | MAX | FTE    | BASE AMT | FTE    | BASE AMT | FTE  | BASE AMT |
| 0.00       | 0  | 0.00 | 124,796  | 0.00 | 258,202  | SALARY/ACTG ADJUSTMENTS | N/A  | N/A | 0.00   | 268,788  | 0.00   | 0        | 0.00 | 0        |
| 0.00       |    | 0.00 | 124 706  | 0.00 | 258 202  | TOTAL BLIDGET           |      |     | 0.00   | 269 799  | 0.00   | 0        | 0.00 |          |

| FY17 ACTUAL | FY18 ACTUAL | FY19 ADOPTED | FY19 REVISED | EXPENDITURE DETAIL   | FY20 PROPOSED | FY20 APPROVED | FY20 ADOPTED |
|-------------|-------------|--------------|--------------|--|---------------|---------------|--------------|
| 993,739     | 257,089     | 350,140      | 350 140      | 60550 - Capital Equipment - Expenditure                      | 582,379       | 0             | 0            |
| 993,739     | 257,089     | 350,140      |              | TOTAL Capital Outlay   | 582,379       | 0             | 0            |
| 393,739     | 231,003     | 330,140      | 330,140      | TOTAL Capital Cuttay   | 302,379       | ľ             | ď            |
| 443,228     | 403,120     | 402,000      | 402,020      | 60170 - Professional Services                                | 402,400       | 0             | 0            |
| 443,228     | 403,120     | 402,000      | 402,020      | TOTAL Contractual Services                                   | 402,400       | 0             | 0            |
| 243,030     | 288,910     | 305,882      | 305,882      | 60360 - Internal Service Administrative Hub                  | 730,171       | 0             | 0            |
| 5,163       | 8,038       | 8,370        | 8,370        | 60370 - Internal Service Telecommunications                  | 7,534         | 0             | 0            |
| 112,769     | 162,107     | 171,688      | 171,688      | 60380 - Internal Service Data Processing                     | 187,069       | 0             | 0            |
| 0           | 32,221      | 51,063       | 51,063       | 60410 - Internal Service Fleet Services                      | 113,129       | 0             | 0            |
| 678,602     | 514,937     | 693,050      | 693,050      | 60430 - Internal Service Facilities & Property<br>Management | 636,826       | 0             | 0            |
| 56          | 56          | 10,500       | 10,500       | 60440 - Internal Service Other                               | 0             | 0             | 0            |
| 5,908       | 4,650       | 4,195        | 4,195        | 60460 - Internal Service Distribution & Records              | 14,066        | 0             | 0            |
| 59,418      | 55,907      | 0            | 0            | 95430 - Settle Bldg Mgmt Svc                                 | 0             | 0             | 0            |
| 1,104,945   | 1,066,827   | 1,244,748    | 1,244,748    | TOTAL Internal Services                                      | 1,688,795     | 0             | 0            |
| 3,436       | 4,122       | 3,571        | 0            | 60180 - Printing   | 4,200         | 0             | 0            |
| 5,660       | 3,849       | 837          | 837          | 60200 - Communications                                       | 1,700         | 0             | 0            |
| 342,517     | 393,057     | 535,991      | 535,991      | 60210 - Rentals  | 534,672       | 0             | 0            |
| 56,926      | 95,045      | 91,500       | 95,071       | 60220 - Repairs & Maintenance                                | 95,045        | 0             | 0            |
| 41          | 188         | 20           | 0            | 60230 - Postage  | 200           | 0             | 0            |
| 1,395,944   | 1,328,091   | 1,646,483    | 1,646,483    | 60240 - Supplies   | 1,609,963     | 0             | 0            |
| 1,860       | 8,292       | 14,896       | 14,896       | 60260 - Training & Non-Local Travel                          | 13,886        | 0             | 0            |
| 941         | 290         | 500          | 500          | 60270 - Local Travel   | 500           | 0             | 0            |
| 397         | 88,726      | 30,200       | 30,200       | 60290 - Software, Subscription Computing,<br>Maintenance     | 30,430        | 0             | 0            |
| -52         | 0           | 0            | 0            | 60330 - Claims Paid  | 0             | 0             | 0            |
| 5,405       | 9,508       | 6,513        | 6,513        | 60340 - Dues & Subscriptions                                 | 6,500         | 0             | 0            |
| 756         | 496         | 0            | 0            | 60660 - Goods Issue  | 0             | 0             | 0            |
| 0           | -960        | 0            | 0            | 60680 - Cash Discounts Taken                                 | 0             | 0             | 0            |
| 0           | 30          | 0            | 0            | 92002 - Equipment Use  | 0             | 0             | 0            |
| 2,098       | 1,877       | 0            | 0            | 93001 - Assess Matrl & Svcs                                  | 0             | 0             | 0            |
| 1,004       | 1,057       | 0            | 0            | 95101 - Settle Matrl & Svcs                                  | 0             | 0             | 0            |
| 0           | 4           | 0            |              | 95110 - Settle Inv Accnt                                     | 0             | 0             | 0            |
| 1,816,934   | 1,933,672   | 2,330,511    | 2,330,491    | TOTAL Materials & Supplies                                   | 2,297,096     | 0             | 0            |
| 620,514     | 647,874     | 777,916      | •            | 60000 - Permanent  | 851,535       | 0             | 0            |
| 4,856       | 39,656      | 30,000       | 30,000       | 60100 - Temporary  | 30,000        | 0             | 0            |
| 24,184      | 25,418      | 406          |              | 60110 - Overtime   | 25,500        | 0             | 0            |
| 263         | 3,716       | 2,671        | ,            | 60120 - Premium  | 2,671         | 0             | 0            |
| 214,732     | 242,100     | 283,194      | •            | 60130 - Salary Related                                       | 325,937       | 0             | 0            |
| 408         | 3,351       | 2,523        | •            | 60135 - Non Base Fringe                                      | 2,523         | 0             | 0            |
| 212,718     | 224,305     | 271,971      | ,            | 60140 - Insurance Benefits                                   | 284,560       | 0             | 0            |
| 104         | 1,087       | 480          |              | 60145 - Non Base Insurance                                   | 480           | 0             | 0            |
| -2,683      | -1,613      | 0            | 0            | 90001 - ATYP Posting (CATS)                                  | 0             | 0             | 0            |

## County Assets FUND 3501: Fleet Management Fund

| FY17 ACTUAL | FY18 ACTUAL | FY19 ADOPTED | FY19 REVISED | EXPENDITURE DETAIL                     | FY20 PROPOSED | FY20 APPROVED | FY20 ADOPTED |
|-------------|-------------|--------------|--------------|--|---------------|---------------|--------------|
| 2,379       | 2,196       | 0            | 0            | 95102 - Settle Labor                   | 0             | 0             | 0            |
| 1,077,475   | 1,188,091   | 1,369,161    | 1,369,161    | TOTAL Personnel                        | 1,523,206     | 0             | 0            |
| 5,436,322   | 4,848,798   | 5,696,560    | 5,696,560    | TOTAL FUND 3501: Fleet Management Fund | 6,493,876     | 0             | 0            |

### **COUNTY ASSETS**

| COUNT | Y ASSETS |       |          |       |          |                                       |       |       |       |          |        | 3501: Fleet I | Manage | ement Fund |
|-------|----------|-------|----------|-------|----------|---------------------------------------|-------|-------|-------|----------|--------|---------------|--------|------------|
| FY17  | ADOPTED  | FY18  | ADOPTED  | FY19  | ADOPTED  |                                       | Sal   | ary   | FY20  | PROPOSED | FY20 / | APPROVED      | FY20   | ADOPTED    |
| FTE   | BASE AMT | FTE   | BASE AMT | FTE   | BASE AMT | POSITION DETAIL                       | MIN   | MAX   | FTE   | BASE AMT | FTE    | BASE AMT      | FTE    | BASE AMT   |
| 1.00  | 48,051   | 1.00  | 50,128   | 1.00  | 51,867   | 6002-Office Assistant/Sr              | 21.30 | 26.08 | 1.00  | 54,664   | 0.00   | 0             | 0.00   | 0          |
| 1.00  | 46,647   | 1.00  | 47,235   | 1.00  | 48,874   | 6109-Inventory/Stores Specialist 1    | 20.10 | 24.62 | 1.00  | 51,604   | 0.00   | 0             | 0.00   | 0          |
| 1.00  | 54,120   | 1.00  | 54,802   | 1.00  | 56,703   | 6110-Inventory/Stores Specialist 2    | 23.25 | 28.45 | 1.00  | 59,631   | 0.00   | 0             | 0.00   | 0          |
| 2.00  | 75,179   | 1.00  | 35,323   | 1.00  | 37,619   | 6125-Motor Pool Attendant             | 17.96 | 21.92 | 1.00  | 41,134   | 0.00   | 0             | 0.00   | 0          |
| 0.00  | 0        | 0.00  | 0        | 0.00  | 0        | 6179-Fleet Maintenance Technician 1   | 18.99 | 23.25 | 0.00  | 0        | 0.00   | 0             | 0.00   | 0          |
| 2.00  | 102,024  | 4.00  | 187,234  | 4.00  | 198,788  | 6180-Fleet Maintenance Technician 2   | 21.92 | 26.85 | 4.00  | 217,775  | 0.00   | 0             | 0.00   | 0          |
| 1.00  | 57,403   | 1.00  | 58,127   | 1.00  | 60,143   | 6181-Body And Fender Technician       | 24.62 | 30.16 | 1.00  | 63,215   | 0.00   | 0             | 0.00   | 0          |
| 2.00  | 121,782  | 0.00  | 0        | 0.00  | 0        | 6182-Fleet Maintenance Technician 3   | 26.08 | 31.94 | 0.00  | 0        | 0.00   | 0             | 0.00   | 0          |
| 0.00  | 0        | 1.00  | 43,246   | 1.00  | 46,917   | 6184-Fleet & Support Services Spec    | 20.68 | 25.35 | 1.00  | 51,007   | 0.00   | 0             | 0.00   | 0          |
| 0.00  | 0        | 1.00  | 67,407   | 1.00  | 69,745   | 6456-Data Analyst/Sr                  | 34.90 | 42.90 | 1.00  | 73,150   | 0.00   | 0             | 0.00   | 0          |
| 0.10  | 13,259   | 0.10  | 13,577   | 0.00  | 0        | 9338-Finance Manager, Sr              | 46.34 | 69.51 | 0.00  | 0        | 0.00   | 0             | 0.00   | 0          |
| 0.25  | 17,703   | 0.25  | 22,270   | 0.25  | 23,038   | 9361-Program Supervisor               | 29.77 | 45.94 | 0.25  | 23,983   | 0.00   | 0             | 0.00   | 0          |
| 0.00  | 0        | 0.00  | 0        | 0.10  | 20,255   | 9461-Deputy Chief Information Officer | 61.75 | 98.79 | 0.10  | 20,628   | 0.00   | 0             | 0.00   | 0          |
| 0.80  | 72,044   | 0.80  | 75,426   | 0.80  | 80,369   | 9615-Program Manager 1                | 34.45 | 53.19 | 1.00  | 107,718  | 0.00   | 0             | 0.00   | 0          |
| 1.00  | 56,787   | 1.00  | 79,778   | 1.00  | 83,598   | 9689-Fleet Maintenance Supervisor     | 29.77 | 41.68 | 1.00  | 87,026   | 0.00   | 0             | 0.00   | 0          |
| 0.00  | 539      | 0.00  | 1,212    | 0.00  | 0        | SALARY/ACTG ADJUSTMENTS               | N/A   | N/A   | 0.00  | 0        | 0.00   | 0             | 0.00   | 0          |
| 12.15 | 665,538  | 13.15 | 735,765  | 13.15 | 777,916  | TOTAL BUDGET                          |       | •     | 13.35 | 851,535  | 0.00   | 0             | 0.00   | 0          |

| FY17 ACTUAL | FY18 ACTUAL | FY19 ADOPTED | FY19 REVISED | EXPENDITURE DETAIL                            | FY20 PROPOSED | FY20 APPROVED | FY20 ADOPTED |
|-------------|-------------|--------------|--------------|---|---------------|---------------|--------------|
| 0           | 1,845,165   | 7,334,503    | 7,334,503    | 60550 - Capital Equipment - Expenditure       | 9,002,349     | 0             | 0            |
| 0           | 1,845,165   | 7,334,503    | 7,334,503    | TOTAL Capital Outlay                          | 9,002,349     | 0             | 0            |
| 0           | 6,359       | 0            | 0            | 60170 - Professional Services                 | 10,000        | 0             | 0            |
| 0           | 6,359       | 0            | 0            | TOTAL Contractual Services                    | 10,000        | 0             | 0            |
| 0           | 0           | 0            | 0            | 60410 - Internal Service Fleet Services       | 6,576         | 0             | 0            |
| 0           | 0           | 0            | 0            | TOTAL Internal Services                       | 6,576         | 0             | 0            |
| 0           | 1,851,524   | 7,334,503    | 7,334,503    | TOTAL FUND 3502: Fleet Asset Replacement Fund | 9,018,925     | 0             | 0            |

|            |                       | FY19 ADOPTED            | FY19 REVISED | EXPENDITURE DETAIL   | F 120 PROPUSED          | FY20 APPROVED | FY20 ADOPTED |
|------------|-----------------------|-------------------------|--------------|--|-------------------------|---------------|--------------|
| 468,131    | 739,820               | 1,553,403               | 2,059,616    | 60550 - Capital Equipment - Expenditure                      | 5,513,097               | 0             | О            |
| 468,131    | 739,820               | 1,553,403               |              | TOTAL Capital Outlay   | 5,513,097               | 0             | 0            |
| 2,735,780  | 3,067,525             | 1,911,000               | 1,958,182    | 60170 - Professional Services                                | 1,786,257               | 0             | 0            |
| 2,735,780  | 3,067,525             | 1,911,000               | 1,958,182    | TOTAL Contractual Services                                   | 1,786,257               | 0             | 0            |
| 0          | 21,750                | 0                       | 0            | 60500 - Interest Expense                                     | 0                       | 0             | 0            |
|            | 1,500,000             | 0                       |              | 60565 - Internal Loans Remittances                           | 0                       |               | ő            |
| 0          | 1,521,750             | 0                       |              | TOTAL Debt Service   | 0                       | 0             | 0            |
| 2,661,429  | 2,857,799             | 3,497,268               | 3.497.268    | 60360 - Internal Service Administrative Hub                  | 3,212,349               | 0             | 0            |
| 0          | 2,551,150             | 0, 101, 100             | , ,          | 60370 - Internal Service Telecommunications                  | 0,2.2,0.0               |               | 0            |
| 40,460     | 36,877                | 78,744                  |              | 60410 - Internal Service Fleet Services                      | 59,144                  | 0             | 0            |
| 1,178,254  | 1,069,935             | 1,243,170               | 1,243,170    | 60430 - Internal Service Facilities & Property<br>Management | 1,227,217               | 0             | 0            |
| 0          | 0                     | 0                       | 0            | 60432 - Internal Service Enhanced Building Services          | 39,904                  | 0             | 0            |
| 177        | 90                    | 0                       |              | 60440 - Internal Service Other                               | 0                       | 0             | 0            |
| 950,000    | 3,147,048             | 5,183,974               | 5,183,974    | 60450 - Internal Service Capital Debt Retirement Fund        | 6,783,750               | 0             | 0            |
| 24,936     | 24,206                | 35,706                  |              | 60460 - Internal Service Distribution & Records              | 37,181                  | 0             | 0            |
| 0          | 0                     | 0                       |              | 95107 - Settle Int Svc Expenses                              | 0                       | 0             | 0            |
| 282,027    | 110,283               | 0                       | 0            | 95430 - Settle Bldg Mgmt Svc                                 | 0                       | 0             | 0            |
| 5,137,283  | 7,246,237             | 10,038,862              | 10,038,862   | TOTAL Internal Services                                      | 11,359,545              | 0             | 0            |
| 22,510     | 23,569                | 10,209                  | 0            | 60180 - Printing   | 9,200                   | 0             | 0            |
| 152,171    | 154,440               | 152,400                 | 152,400      | 60190 - Utilities  | 152,400                 | 0             | 0            |
| 3,399,447  | 3,565,888             | 3,699,781               | 3,699,781    | 60200 - Communications                                       | 3,765,075               | 0             | 0            |
| 154,520    | 153,140               | 173,900                 | 173,900      | 60210 - Rentals  | 178,900                 | 0             | 0            |
| 1,311,094  | 344,421               | 640,900                 |              | 60220 - Repairs & Maintenance                                | 476,000                 | 0             | 0            |
| 0          | 367                   | 0                       |              | 60230 - Postage  | 0                       | 0             | 0            |
| 1,845,103  | 3,017,916             | 2,102,534               |              | 60240 - Supplies   | 2,818,579               | 0             | 0            |
| 18         | 0                     | 0                       |              | 60246 - Medical & Dental Supplies                            | 0                       | 0             | 0            |
| 303,742    | 296,194               | 447,785                 |              | 60260 - Training & Non-Local Travel                          | 367,440                 | 0             | 0            |
| 7,738      | 11,211                | 8,350                   |              | 60270 - Local Travel   | 3,150                   | 0             | 0            |
| 51,158     | 38,804                | 0 505 040               |              | 60280 - Insurance  | 0 404 400               | 0             | 0            |
| 4,093,000  | 5,446,998             | 8,595,240               |              | 60290 - Software, Subscription Computing,<br>Maintenance     | 9,191,498               | 0             | 0            |
| 8,972      | 91,913                | 168,600                 |              | 60340 - Dues & Subscriptions                                 | 151,500                 | 0             | 0            |
| 0          | 0                     | 0                       |              | 60600 - Goods Issue To Scrap                                 | 0                       | 0             | 0            |
| 0          | 0                     | 0                       |              | 60620 - Inventory Cost (Price) Difference                    | 0                       | 0             | 0            |
| 0          | 25                    | 0                       |              | 60660 - Goods Issue  | 0                       | 0             | 0            |
| -90,442    | -417,799              | 0                       |              | 60680 - Cash Discounts Taken                                 | 0                       | 0             | 0            |
| 0          | 37<br>911             | 0                       |              | 93001 - Assess Matrl & Svcs<br>95101 - Settle Matrl & Svcs   | 0                       | 0             | 0            |
| 11,259,031 | 12,728,034            | 15,999,699              |              | TOTAL Materials & Supplies                                   | 17,113,742              | ,             | 0            |
| 15,393,167 |                       |                         |              | 60000 - Permanent  |                         |               |              |
| 104,695    | 16,099,912<br>128,263 | 16,755,520<br>1,414,918 | , ,          | 60100 - Permanent<br>60100 - Temporary                       | 17,755,386<br>1,778,732 | 0             | 0            |

| FY17 ACTUAL | FY18 ACTUAL | FY19 ADOPTED | FY19 REVISED | EXPENDITURE DETAIL                           | FY20 PROPOSED | FY20 APPROVED | FY20 ADOPTED |
|-------------|-------------|--------------|--------------|--|---------------|---------------|--------------|
| 103,632     | 127,920     | 313,013      | 313,013      | 60110 - Overtime                             | 290,593       | 0             | 0            |
| 41,205      | 52,600      | 0            | 0            | 60120 - Premium                              | 38,619        | 0             | 0            |
| 4,984,864   | 5,385,724   | 5,883,972    | 5,873,288    | 60130 - Salary Related                       | 6,607,610     | 0             | 0            |
| 18,921      | 20,611      | 461,502      | 461,502      | 60135 - Non Base Fringe                      | 604,274       | 0             | 0            |
| 3,452,661   | 3,598,185   | 3,821,926    | 3,819,588    | 60140 - Insurance Benefits                   | 3,958,613     | 0             | 0            |
| 2,288       | 2,590       | 299,351      | 299,351      | 60145 - Non Base Insurance                   | 413,707       | 0             | 0            |
| -609,891    | -677,091    | 0            | 0            | 90001 - ATYP Posting (CATS)                  | 0             | 0             | 0            |
| 0           | 8,865       | 0            | 0            | 95102 - Settle Labor                         | 0             | 0             | 0            |
| 23,491,543  | 24,747,579  | 28,950,202   | 28,903,032   | TOTAL Personnel                              | 31,447,534    | 0             | 0            |
| 43,091,768  | 50,050,945  | 58,453,166   | 58,473,166   | TOTAL FUND 3503: Information Technology Fund | 67,220,175    | 0             | 0            |

#### **COUNTY ASSETS**

3503: Information Technology Fund

| FY17   | ADOPTED    | FY18   | ADOPTED    | FY19   | ADOPTED    |   | Sal   | ary   | FY20 F | PROPOSED   | FY20 / | APPROVED | FY20 | ADOPTED  |
|--------|------------|--------|------------|--------|------------|---|-------|-------|--------|------------|--------|----------|------|----------|
| FTE    | BASE AMT   | FTE    | BASE AMT   | FTE    | BASE AMT   | POSITION DETAIL                         | MIN   | MAX   | FTE    | BASE AMT   | FTE    | BASE AMT | FTE  | BASE AMT |
| 5.00   | 500,874    | 5.00   | 494,643    | 5.00   | 511,795    | 6055-Business Analyst/Sr                | 46.93 | 57.68 | 5.00   | 536,851    | 0.00   | 0        | 0.00 | 0        |
| 1.00   | 47,696     | 1.00   | 49,768     | 0.00   | 0          | 6074-Data Technician                    | 23.25 | 28.45 | 0.00   | 0          | 0.00   | 0        | 0.00 | 0        |
| 0.00   | 0          | 0.00   | 0          | 1.00   | 82,632     | 6194-IT Business Consultant             | 35.90 | 44.20 | 1.00   | 81,686     | 0.00   | 0        | 0.00 | 0        |
| 20.00  | 1,934,400  | 21.00  | 2,067,597  | 24.00  | 2,450,053  | 6198-IT Business Consultant/Sr          | 42.90 | 52.79 | 24.00  | 2,590,695  | 0.00   | 0        | 0.00 | 0        |
| 1.00   | 70,531     | 1.00   | 73,628     | 1.00   | 78,471     | 6200-Program Communications Coordinator | 34.90 | 42.90 | 1.00   | 84,783     | 0.00   | 0        | 0.00 | 0        |
| 4.00   | 357,015    | 4.00   | 364,431    | 3.00   | 265,039    | 6405-Development Analyst                | 39.26 | 48.29 | 3.00   | 280,864    | 0.00   | 0        | 0.00 | 0        |
| 29.00  | 2,957,780  | 31.00  | 3,195,478  | 28.00  | 3,113,022  | 6406-Development Analyst/Sr             | 46.92 | 57.68 | 28.00  | 3,280,507  | 0.00   | 0        | 0.00 | 0        |
| 1.00   | 94,903     | 1.00   | 96,099     | 1.00   | 99,432     | 6407-Database Administrator             | 40.45 | 49.75 | 1.00   | 104,276    | 0.00   | 0        | 0.00 | 0        |
| 8.00   | 867,278    | 7.00   | 779,751    | 9.00   | 994,315    | 6408-Database Administrator/Sr          | 46.92 | 57.68 | 8.00   | 922,071    | 0.00   | 0        | 0.00 | 0        |
| 12.00  | 1,226,524  | 12.00  | 1,270,886  | 13.00  | 1,449,570  | 6410-Network Administrator/Sr           | 46.92 | 57.68 | 13.00  | 1,515,779  | 0.00   | 0        | 0.00 | 0        |
| 18.00  | 1,906,228  | 17.00  | 1,854,659  | 15.00  | 1,707,345  | 6412-Systems Administrator/Sr           | 46.92 | 57.68 | 15.00  | 1,790,902  | 0.00   | 0        | 0.00 | 0        |
| 4.00   | 222,839    | 4.00   | 229,706    | 4.00   | 233,767    | 6415-Information Specialist 1           | 25.34 | 31.03 | 4.00   | 233,065    | 0.00   | 0        | 0.00 | 0        |
| 29.15  | 1,989,001  | 27.15  | 1,856,687  | 27.15  | 1,905,199  | 6416-Information Specialist 2           | 30.16 | 36.97 | 27.15  | 2,017,879  | 0.00   | 0        | 0.00 | 0        |
| 1.00   | 79,287     | 3.00   | 241,452    | 3.00   | 241,551    | 6417-Information Specialist 3           | 33.84 | 41.65 | 3.00   | 260,846    | 0.00   | 0        | 0.00 | 0        |
| 2.00   | 213,962    | 1.00   | 111,393    | 1.00   | 115,256    | 6419-SAP Developer Sr                   | 46.92 | 57.68 | 1.00   | 120,897    | 0.00   | 0        | 0.00 | 0        |
| 0.00   | 0          | 0.00   | 0          | 0.00   | 0          | 9006-Administrative Analyst             | 26.48 | 39.71 | 1.00   | 55,280     | 0.00   | 0        | 0.00 | 0        |
| 2.00   | 227,355    | 0.00   | 0          | 0.00   | 0          | 9451-IT Supervisor                      | 39.73 | 59.60 | 0.00   | 0          | 0.00   | 0        | 0.00 | 0        |
| 2.00   | 203,279    | 3.00   | 332,790    | 3.00   | 344,272    | 9452-IT Manager 1                       | 42.91 | 64.37 | 3.00   | 403,182    | 0.00   | 0        | 0.00 | 0        |
| 8.00   | 1,094,919  | 8.00   | 1,129,042  | 8.00   | 1,232,611  | 9453-IT Manager 2                       | 48.13 | 77.00 | 8.00   | 1,225,931  | 0.00   | 0        | 0.00 | 0        |
| 3.00   | 411,098    | 3.00   | 422,551    | 4.00   | 579,650    | 9454-IT Manager/Senior                  | 51.98 | 83.16 | 4.00   | 720,018    | 0.00   | 0        | 0.00 | 0        |
| 0.00   | 0          | 1.00   | 133,077    | 0.00   | 0          | 9456-IT Security Manager                | 48.13 | 77.00 | 0.00   | 0          | 0.00   | 0        | 0.00 | 0        |
| 2.00   | 189,266    | 2.00   | 230,772    | 2.00   | 234,373    | 9458-IT Project Manager 1               | 39.73 | 59.60 | 2.00   | 248,882    | 0.00   | 0        | 0.00 | 0        |
| 10.00  | 1,162,599  | 10.00  | 1,238,383  | 10.00  | 1,241,644  | 9459-IT Project Manager 2               | 42.91 | 64.37 | 10.00  | 1,333,253  | 0.00   | 0        | 0.00 | 0        |
| 1.00   | 171,311    | 1.00   | 175,415    | 0.80   | 162,040    | 9461-Deputy Chief Information Officer   | 61.75 | 98.79 | 0.80   | 165,027    | 0.00   | 0        | 0.00 | 0        |
| 2.00   | 153,999    | 2.00   | 161,230    | 2.00   | 171,795    | 9748-Human Resources Analyst, Senior    | 32.43 | 48.65 | 2.00   | 184,001    | 0.00   | 0        | 0.00 | 0        |
| 0.00   | 47,038     | 0.00   | -137,527   | 0.00   | -458,312   | SALARY/ACTG ADJUSTMENTS                 | N/A   | N/A   | 0.00   | -401,289   | 0.00   | 0        | 0.00 | 0        |
| 165.15 | 16,129,182 | 165.15 | 16,371,911 | 164.95 | 16,755,520 | TOTAL BUDGET                            |       |       | 164.95 | 17,755,386 | 0.00   | 0        | 0.00 | 0        |

County Assets FUND 3504: Mail Distribution Fund

| County Assets |             |              |              |   |               | I             |              |
|---------------|-------------|--------------|--------------|---|---------------|---------------|--------------|
| FY17 ACTUAL   | FY18 ACTUAL | FY19 ADOPTED | FY19 REVISED | EXPENDITURE DETAIL  | FY20 PROPOSED | FY20 APPROVED | FY20 ADOPTED |
| 0             | 0           | 468,420      | 468,420      | 60550 - Capital Equipment - Expenditure                   | 461,978       | 0             | 0            |
| 0             | 0           | 468,420      | 468,420      | TOTAL Capital Outlay                                      | 461,978       | 0             | 0            |
| 18,153        | 26,317      | 27,579       | 726,212      | 60170 - Professional Services                             | 1,019,732     | 0             | 0            |
| 18,153        | 26,317      | 27,579       | 726,212      | TOTAL Contractual Services                                | 1,019,732     | 0             | 0            |
| 165,332       | 180,643     | 178,810      | 178.810      | 60360 - Internal Service Administrative Hub               | 451,932       | 0             | 0            |
| 11,259        | 6,116       | 7,160        | ,            | 60370 - Internal Service Telecommunications               | 8,888         | 0             | 0            |
| 53,070        | 123,964     | 169,592      | 169,592      | 60380 - Internal Service Data Processing                  | 163,685       | 0             | 0            |
| 76,701        | 74,295      | 97,907       | •            | 60410 - Internal Service Fleet Services                   | 112,800       | 0             | 0            |
| 426,479       | 467,933     | 549,405      | 549,405      | 60430 - Internal Service Facilities & Property Management | 538,093       |               | 0            |
| 580           | 336         | 1,200        | 1,200        | 60440 - Internal Service Other                            | 0             | 0             | 0            |
| 0             | 0           | 12,103       | 12,103       | 60460 - Internal Service Distribution & Records           | 10,872        | 0             | 0            |
| 23,371        | 44,027      | 0            | 0            | 95430 - Settle Bldg Mgmt Svc                              | 0             | 0             | 0            |
| 756,791       | 897,314     | 1,016,177    | 1,016,177    | TOTAL Internal Services                                   | 1,286,270     | 0             | 0            |
| 2,679         | 2,954       | 1,836        | 0            | 60180 - Printing  | 3,050         | 0             | 0            |
| 3,316         | 2,964       | 3,063        | 3,063        | 60200 - Communications                                    | 2,900         | 0             | 0            |
| 2,652         | 2,100       | 1,718        | 1,718        | 60210 - Rentals   | 2,100         | 0             | 0            |
| 683           | 1,503       | 2,118        | 3,954        | 60220 - Repairs & Maintenance                             | 6,600         |               | 0            |
| 709,114       | 636,271     | 698,633      |              | 60230 - Postage   | 0             | 0             | 0            |
| 17,368        | 17,898      | 14,869       |              | 60240 - Supplies  | 12,014        | 0             | 0            |
| 0             | 441         | 0            | 0            | 60246 - Medical & Dental Supplies                         | 0             | 0             | 0            |
| 5,937         | 7,440       | 6,650        | 6,650        | 60260 - Training & Non-Local Travel                       | 8,200         | 0             | 0            |
| 121           | 37          | 0            | 0            | 60270 - Local Travel                                      | 50            | 0             | 0            |
| 11,332        | 47,480      | 101,089      | 101,089      | 60290 - Software, Subscription Computing,<br>Maintenance  | 98,200        | 0             | 0            |
| 1,247         | 938         | 1,301        | 1,301        | 60340 - Dues & Subscriptions                              | 1,406         | 0             | 0            |
| 0             | 440         | 0            | 0            | 60600 - Goods Issue To Scrap                              | 0             | 0             | 0            |
| 0             | 0           | 0            | 0            | 60615 - Physical Inventory Adjustment                     | 0             | 0             | 0            |
| 57            | 0           | 0            | 0            | 60660 - Goods Issue                                       | 0             | 0             | 0            |
| 60            | 0           | 0            | 0            | 93001 - Assess Matrl & Svcs                               | 0             | 0             | 0            |
| 205           | 223         | 0            | 0            | 95101 - Settle Matrl & Svcs                               | 0             | 0             | 0            |
| 0             | 1           | 0            | 0            | 95110 - Settle Inv Accnt                                  | 0             | 0             | 0            |
| 754,771       | 720,690     | 831,277      | 132,075      | TOTAL Materials & Supplies                                | 134,520       | 0             | 0            |
| 582,851       | 612,508     | 650,408      | 650,408      | 60000 - Permanent   | 682,862       | 0             | 0            |
| 11,191        | 10,751      | 85,143       |              | 60100 - Temporary   | 98,150        | 0             | 0            |
| 1,118         | 440         | 796          | 796          | 60110 - Overtime  | 800           | 0             | 0            |
| 3,125         | 3,346       | 3,392        | ,            | 60120 - Premium   | 0             | 0             | 0            |
| 187,783       | 217,292     | 235,305      | 235,874      | 60130 - Salary Related                                    | 262,378       | 0             | 0            |
| 3,470         | -231        | 21,830       | •            | 60135 - Non Base Fringe                                   | 32,957        | 0             | 0            |
| 212,634       | 221,039     | 240,830      | •            | 60140 - Insurance Benefits                                | 242,595       |               | 0            |
| 245           | 209         | 20,118       | -, -         | 60145 - Non Base Insurance                                | 33,310        |               | 0            |
| 7,140         | 4,533       | 0            | 0            | 90001 - ATYP Posting (CATS)                               | 0             | 0             | 0            |

County Assets FUND 3504: Mail Distribution Fund

| FY17 ACTUAL | FY18 ACTUAL | FY19 ADOPTED | FY19 REVISED | EXPENDITURE DETAIL                      | FY20 PROPOSED | FY20 APPROVED | FY20 ADOPTED |
|-------------|-------------|--------------|--------------|---|---------------|---------------|--------------|
| 649         | 599         | 0            | 0            | 95102 - Settle Labor                    | 0             | 0             | 0            |
| 1,010,206   | 1,070,487   | 1,257,822    | 1,258,391    | TOTAL Personnel                         | 1,353,052     | 0             | 0            |
| 2,539,921   | 2,714,807   | 3,601,275    | 3,601,275    | TOTAL FUND 3504: Mail Distribution Fund | 4,255,552     | 0             | 0            |

### COUNTY ASSETS 3504: Mail Distribution Fund

| FY17  | ADOPTED  | FY18  | ADOPTED  | FY19  | ADOPTED  |                                       | Sal   | ary   | FY20 I | PROPOSED | FY20 / | APPROVED | FY20 | ADOPTED  |
|-------|----------|-------|----------|-------|----------|---------------------------------------|-------|-------|--------|----------|--------|----------|------|----------|
| FTE   | BASE AMT | FTE   | BASE AMT | FTE   | BASE AMT | POSITION DETAIL                       | MIN   | MAX   | FTE    | BASE AMT | FTE    | BASE AMT | FTE  | BASE AMT |
| 3.00  | 190,810  | 2.00  | 122,209  | 2.00  | 129,428  | 6021-Program Specialist               | 28.45 | 34.90 | 1.00   | 73,150   | 0.00   | 0        | 0.00 | 0        |
| 2.00  | 93,294   | 2.00  | 86,550   | 2.00  | 90,797   | 6116-Records Administration Asst      | 20.10 | 24.62 | 2.00   | 103,208  | 0.00   | 0        | 0.00 | 0        |
| 6.00  | 256,242  | 6.00  | 259,476  | 6.00  | 268,374  | 6124-Driver                           | 18.47 | 22.57 | 6.00   | 283,842  | 0.00   | 0        | 0.00 | 0        |
| 0.00  | 0        | 1.00  | 70,734   | 1.00  | 75,385   | 6456-Data Analyst/Sr                  | 34.90 | 42.90 | 1.00   | 74,722   | 0.00   | 0        | 0.00 | 0        |
| 0.10  | 13,259   | 0.10  | 13,577   | 0.00  | 0        | 9338-Finance Manager, Sr              | 46.34 | 69.51 | 0.00   | 0        | 0.00   | 0        | 0.00 | 0        |
| 0.50  | 35,406   | 0.50  | 44,540   | 0.50  | 46,077   | 9361-Program Supervisor               | 29.77 | 45.94 | 1.50   | 110,129  | 0.00   | 0        | 0.00 | 0        |
| 0.00  | 0        | 0.00  | 0        | 0.10  | 20,255   | 9461-Deputy Chief Information Officer | 61.75 | 98.79 | 0.10   | 20,628   | 0.00   | 0        | 0.00 | 0        |
| 0.20  | 18,011   | 0.20  | 18,857   | 0.20  | 20,092   | 9615-Program Manager 1                | 34.45 | 53.19 | 0.00   | 0        | 0.00   | 0        | 0.00 | 0        |
| 0.00  | 1,078    | 0.00  | 0        | 0.00  | 0        | SALARY/ACTG ADJUSTMENTS               | N/A   | N/A   | 0.00   | 17,183   | 0.00   | 0        | 0.00 | 0        |
| 11.80 | 608,100  | 11.80 | 615,943  | 11.80 | 650,408  | TOTAL BUDGET                          |       |       | 11.60  | 682,862  | 0.00   | 0        | 0.00 | 0        |

### **County Assets**

| FY17 ACTUAL | FY18 ACTUAL | FY19 ADOPTED | FY19 REVISED | EXPENDITURE DETAIL                                       | FY20 PROPOSED | FY20 APPROVED | FY20 ADOPTED |
|-------------|-------------|--------------|--------------|--|---------------|---------------|--------------|
| 6,622       | 25,726      | 0            | 0            | 60530 - Buildings - Expenditure                          | 0             | 0             | 0            |
| 20,712      | 390,987     | 0            | 0            | 60550 - Capital Equipment - Expenditure                  | 0             | 0             | 0            |
| -17,210     | -215,446    | 0            | 0            | 95109 - Settle Capital                                   | 0             | 0             | 0            |
| 10,124      | 201,268     | 0            | 0            | TOTAL Capital Outlay                                     | 0             | 0             | 0            |
| 6,260       | 6,668       | 0            | 0            | 60160 - Pass-Through & Program Support                   | 0             | 0             | 0            |
| 10,587,471  | 10,171,424  | 7,632,124    | 7,632,124    | 60170 - Professional Services                            | 8,054,489     | 0             | 0            |
| 10,593,731  | 10,178,092  | 7,632,124    | 7,632,124    | TOTAL Contractual Services                               | 8,054,489     | 0             | 0            |
| 357,798     | 217,346     | 2,602,939    | 2,602,939    | 60490 - Principal  | 0             | 0             | 0            |
| 119,768     | 108,822     | 722,017      | 722,017      | 60500 - Interest Expense                                 | 0             | 0             | 0            |
| 477,566     | 326,168     | 3,324,956    | 3,324,956    | TOTAL Debt Service                                       | 0             | 0             | 0            |
| 1,426,235   | 1,736,790   | 1,844,213    | 1,844,213    | 60360 - Internal Service Administrative Hub              | 1,548,654     | 0             | 0            |
| 125,194     | 108,262     | 101,742      | 101,742      | 60370 - Internal Service Telecommunications              | 112,308       | 0             | 0            |
| 979,200     | 1,025,369   | 1,366,715    | 1,366,715    | 60380 - Internal Service Data Processing                 | 1,366,542     | 0             | 0            |
| 542,570     | 559,803     | 747,290      | 747,290      | 60410 - Internal Service Fleet Services                  | 682,985       | 0             | 0            |
| 151,969     | 145,850     | 146,272      | · ·          | 60440 - Internal Service Other                           | 155,092       | 0             | 0            |
| 4,243,000   | 4,718,000   | 11,701,231   | 11,701,231   | 60450 - Internal Service Capital Debt Retirement Fund    | 10,691,481    | 0             | 0            |
| 20,153      | 18,637      | 24,822       | •            | 60460 - Internal Service Distribution & Records          | 19,126        | 0             | 0            |
| -8,733,445  | -9,572,988  | 0            | 0            | 95430 - Settle Bldg Mgmt Svc                             | 0             | 0             | 0            |
| -1,245,124  | -1,260,277  | 15,932,285   | 15,932,285   | TOTAL Internal Services                                  | 14,576,188    | 0             | 0            |
| 21,900      | 16,167      | 21,200       | 0            | 60180 - Printing   | 0             | 0             | 0            |
| 5,906,597   | 5,972,707   | 5,944,965    | 5,944,965    | 60190 - Utilities  | 6,150,000     | 0             | 0            |
| 440,191     | 544,672     | 18,826       | 18,826       | 60200 - Communications                                   | 56,901        | 0             | 0            |
| 5,485,820   | 6,386,101   | 4,955,863    | 4,955,863    | 60210 - Rentals  | 7,699,765     | 0             | 0            |
| 4,202,345   | 3,314,181   | 3,226,723    | 3,247,923    | 60220 - Repairs & Maintenance                            | 14,860,166    | 0             | 0            |
| 54          | 64          | 0            | 0            | 60230 - Postage  | 0             | 0             | 0            |
| 1,541,260   | 2,220,420   | 1,076,550    | 1,076,550    | 60240 - Supplies   | 1,018,314     | 0             | 0            |
| 25          | 0           | 0            |              | 60246 - Medical & Dental Supplies                        | 0             | 0             | 0            |
| 32,771      | 20,280      | 40,000       |              | 60260 - Training & Non-Local Travel                      | 64,720        | 0             | 0            |
| 3,842       | 12,679      | 5,500        | •            | 60270 - Local Travel                                     | 5,600         | 0             | 0            |
| 51,453      | 55,393      | 55,000       |              | 60280 - Insurance  | 56,100        | 0             | 0            |
| 33,110      | 21,914      | 39,858       | 39,858       | 60290 - Software, Subscription Computing,<br>Maintenance | 33,192        | 0             | 0            |
| 23,410      | 17,035      | 6,600        | 6,600        | 60340 - Dues & Subscriptions                             | 14,045        | 0             | O            |
| 3,954       | 3,914       | 0            | 0            | 60660 - Goods Issue                                      | 0             | 0             | 0            |
| -1,443      | -2,166      | 0            | 0            | 60680 - Cash Discounts Taken                             | 0             | 0             | 0            |
| 9,153       | 2,646       | 0            | 0            | 92002 - Equipment Use                                    | 0             | 0             | 0            |
| 24,005      | 16,639      | 0            | 0            | 93001 - Assess Matrl & Svcs                              | 0             | 0             | 0            |
| -2,914,433  | -1,094,612  | 0            | 0            | 95101 - Settle Matrl & Svcs                              | 0             | 0             | 0            |
| 0           | -264        | 0            | 0            | 95110 - Settle Inv Accnt                                 | 0             | 0             | 0            |
| 0           | -10         | 0            |              | 95112 - Settle Equip Use                                 | 0             | 0             | 0            |
| 14,864,014  | 17,507,759  | 15,391,085   | 45 204 005   | TOTAL Materials & Supplies                               | 29,958,803    | 0             |              |

### **County Assets**

| FY17 ACTUAL | FY18 ACTUAL | FY19 ADOPTED | FY19 REVISED | EXPENDITURE DETAIL                          | FY20 PROPOSED | FY20 APPROVED | FY20 ADOPTED |
|-------------|-------------|--------------|--------------|---|---------------|---------------|--------------|
| 7,160,319   | 6,919,291   | 7,730,302    | 7,734,130    | 60000 - Permanent                           | 8,246,101     | 0             | 0            |
| 57,531      | 77,324      | 203,798      | 203,798      | 60100 - Temporary                           | 205,305       | 0             | 0            |
| 364,254     | 327,189     | 380,775      | 375,429      | 60110 - Overtime                            | 454,064       | 0             | 0            |
| 125,926     | 125,687     | 124,200      | 124,200      | 60120 - Premium                             | 141,700       | 0             | 0            |
| 2,464,370   | 2,447,454   | 3,028,396    | 3,029,652    | 60130 - Salary Related                      | 3,380,222     | 0             | 0            |
| 12,375      | 12,370      | 59,040       | 59,040       | 60135 - Non Base Fringe                     | 61,244        | 0             | 0            |
| 2,000,213   | 1,931,752   | 2,256,446    | 2,256,708    | 60140 - Insurance Benefits                  | 2,353,139     | 0             | 0            |
| 1,513       | 2,146       | 22,538       | 22,538       | 60145 - Non Base Insurance                  | 21,308        | 0             | 0            |
| -1,231,151  | -513,451    | 0            | 0            | 90001 - ATYP Posting (CATS)                 | 0             | 0             | 0            |
| -2,760      | 2,074       | 0            | 0            | 90002 - ATYP On Call (CATS)                 | 0             | 0             | 0            |
| -612,051    | -784,420    | 0            | 0            | 95102 - Settle Labor                        | 0             | 0             | 0            |
| -49,132     | 11,766      | 0            | 0            | 95200 - ATYP Clean Up (Cent)                | 0             | 0             | 0            |
| 10,291,405  | 10,559,183  | 13,805,495   | 13,805,495   | TOTAL Personnel                             | 14,863,083    | 0             | 0            |
| 34,991,716  | 37,512,193  | 56,085,945   | 56,085,945   | TOTAL FUND 3505: Facilities Management Fund | 67,452,563    | 0             | 0            |

|       |           |       |           |       |           | ]   |       |       |        |           |        |          |      |          |
|-------|-----------|-------|-----------|-------|-----------|---|-------|-------|--------|-----------|--------|----------|------|----------|
| FY17  | ADOPTED   | FY18  | ADOPTED   | FY19  | ADOPTED   |   | Sal   | ary   | FY20 I | PROPOSED  | FY20 / | APPROVED | FY20 | ADOPTED  |
| FTE   | BASE AMT  | FTE   | BASE AMT  | FTE   | BASE AMT  | POSITION DETAIL                           | MIN   | MAX   | FTE    | BASE AMT  | FTE    | BASE AMT | FTE  | BASE AMT |
| 9.00  | 676,392   | 10.00 | 761,774   | 10.00 | 809,260   | 3061-Electrician                          | 39.32 | 40.50 | 10.00  | 848,920   | 0.00   | 0        | 0.00 | 0        |
| 0.50  | 16,870    | 0.50  | 21,622    | 0.50  | 22,371    | 6001-Office Assistant 2                   | 18.47 | 22.57 | 0.50   | 19,357    | 0.00   | 0        | 0.00 | 0        |
| 0.00  | 0         | 0.00  | 0         | 1.50  | 78,909    | 6005-Executive Specialist                 | 24.62 | 30.16 | 0.50   | 27,399    | 0.00   | 0        | 0.00 | 0        |
| 1.00  | 49,507    | 1.00  | 50,131    | 1.00  | 54,342    | 6010-Facilities Specialist 1              | 26.08 | 31.94 | 1.00   | 54,664    | 0.00   | 0        | 0.00 | 0        |
| 1.00  | 66,568    | 0.00  | 0         | 0.00  | 0         | 6015-Contract Specialist                  | 28.45 | 34.90 | 0.00   | 0         | 0.00   | 0        | 0.00 | 0        |
| 22.00 | 1,736,709 | 17.00 | 1,354,946 | 14.00 | 1,168,724 | 6016-Facilities Specialist 3              | 34.90 | 42.90 | 14.00  | 1,237,344 | 0.00   | 0        | 0.00 | 0        |
| 6.00  | 407,331   | 3.00  | 215,642   | 5.00  | 365,036   | 6017-Facilities Specialist 2              | 31.94 | 39.26 | 5.00   | 386,884   | 0.00   | 0        | 0.00 | 0        |
| 0.00  | 0         | 0.00  | 0         | 0.00  | 0         | 6033-Administrative Analyst               | 29.26 | 35.90 | 1.00   | 70,258    | 0.00   | 0        | 0.00 | 0        |
| 1.00  | 45,357    | 1.00  | 45,928    | 0.00  | 0         | 6054-Administrative Assistant             | N/A   | N/A   | 0.00   | 0         | 0.00   | 0        | 0.00 | 0        |
| 2.00  | 141,062   | 3.00  | 247,224   | 3.00  | 272,850   | 6063-Project Manager                      | 36.97 | 45.51 | 3.00   | 286,167   | 0.00   | 0        | 0.00 | 0        |
| 7.00  | 386,109   | 7.00  | 394,820   | 7.00  | 412,386   | 6097-Fac Maint Dispatch/Scheduler         | 26.85 | 32.89 | 7.00   | 433,922   | 0.00   | 0        | 0.00 | 0        |
| 3.00  | 158,328   | 2.00  | 104,998   | 2.00  | 110,580   | 6100-Lighting Technician                  | 23.94 | 29.26 | 2.00   | 118,010   | 0.00   | 0        | 0.00 | 0        |
| 1.00  | 70,531    | 1.00  | 71,420    | 0.00  | 0         | 6113-Property Management Specialist       | 30.16 | 36.97 | 1.00   | 77,489    | 0.00   | 0        | 0.00 | 0        |
| 2.00  | 163,674   | 2.00  | 165,736   | 3.00  | 249,955   | 6114-Property Management Specialist/Sr    | 34.90 | 42.90 | 2.00   | 163,068   | 0.00   | 0        | 0.00 | 0        |
| 12.00 | 765,324   | 13.00 | 839,553   | 0.00  | 0         | 6121-HVAC Engineer                        | 35.67 | 35.67 | 0.00   | 0         | 0.00   | 0        | 0.00 | 0        |
| 0.00  | 0         | 0.00  | 0         | 12.00 | 855,348   | 6121-HVAC Engineer Senior                 | 35.67 | 35.67 | 11.00  | 822,415   | 0.00   | 0        | 0.00 | 0        |
| 1.00  | 73,704    | 1.00  | 74,633    | 1.00  | 87,597    | 6122-Building Automation System Special   | 43.84 | 43.84 | 1.00   | 91,882    | 0.00   | 0        | 0.00 | 0        |
| 3.00  | 137,343   | 3.00  | 139,074   | 3.00  | 153,000   | 6123-HVAC Assistant                       | 25.52 | 25.52 | 3.00   | 160,482   | 0.00   | 0        | 0.00 | 0        |
| 0.00  | 0         | 0.00  | 0         | 1.00  | 66,974    | 6126-HVAC Engineer                        | 33.52 | 33.52 | 2.00   | 140,498   | 0.00   | 0        | 0.00 | 0        |
| 5.00  | 379,480   | 5.00  | 384,265   | 5.00  | 404,630   | 6143-Electronic Technician                | 39.32 | 40.50 | 5.00   | 424,460   | 0.00   | 0        | 0.00 | 0        |
| 1.00  | 82,503    | 1.00  | 83,543    | 1.00  | 87,971    | 6144-Electronic Technician/Chief          | 42.78 | 44.03 | 1.00   | 92,282    | 0.00   | 0        | 0.00 | 0        |
| 9.00  | 576,284   | 10.00 | 645,756   | 10.00 | 642,919   | 6147-Carpenter                            | 28.45 | 34.90 | 10.00  | 718,785   | 0.00   | 0        | 0.00 | 0        |
| 2.00  | 118,248   | 2.00  | 119,740   | 3.00  | 174,237   | 6149-Locksmith                            | 25.34 | 31.03 | 3.00   | 173,757   | 0.00   | 0        | 0.00 | 0        |
| 6.00  | 411,425   | 6.00  | 416,608   | 6.00  | 438,692   | 6155-Alarm Technician                     | 35.68 | 36.77 | 6.00   | 462,480   | 0.00   | 0        | 0.00 | 0        |
| 2.00  | 202,154   | 1.00  | 104,984   | 1.00  | 108,625   | 6311-Engineer 3                           | 44.20 | 54.37 | 1.00   | 113,960   | 0.00   | 0        | 0.00 | 0        |
| 1.00  | 66,568    | 0.50  | 38,776    | 1.00  | 69,745    | 6456-Data Analyst/Sr                      | 34.90 | 42.90 | 1.00   | 73,150    | 0.00   | 0        | 0.00 | 0        |
| 1.00  | 101,447   | 0.00  | 0         | 0.00  | 0         | 9063-Project Manager                      | 34.45 | 48.24 | 0.00   | 0         | 0.00   | 0        | 0.00 | 0        |
| 0.00  | 0         | 1.00  | 93,313    | 1.00  | 134,663   | 9149-Facilities Strategic Plan & Proj Mgr | 48.13 | 77.00 | 1.00   | 144,390   | 0.00   | 0        | 0.00 | 0        |
| 3.25  | 274,282   | 3.45  | 289,846   | 3.25  | 281,141   | 9361-Program Supervisor                   | 29.77 | 45.94 | 3.25   | 297,850   | 0.00   | 0        | 0.00 | 0        |
| 1.00  | 106,239   | 0.00  | 0         | 1.00  | 74,479    | 9364-Manager 2                            | 37.13 | 55.70 | 1.00   | 77,533    | 0.00   | 0        | 0.00 | 0        |
| 1.00  | 75,784    | 1.80  | 196,100   | 2.50  | 285,914   | 9365-Manager, Sr                          | 39.73 | 59.60 | 2.50   | 302,852   | 0.00   | 0        | 0.00 | 0        |
| 2.00  | 167,161   | 1.00  | 103,119   | 0.70  | 59,645    | 9615-Program Manager 1                    | 34.45 | 53.19 | 1.70   | 122,294   | 0.00   | 0        | 0.00 | 0        |

#### **COUNTY ASSETS**

# 3505: Facilities Management Fund

| FY17   | ADOPTED   | FY18  | ADOPTED   | FY19   | ADOPTED   |  | Sal   | ary   | FY20 F | PROPOSED  | FY20 / | APPROVED | FY20 | ADOPTED  |
|--------|-----------|-------|-----------|--------|-----------|--|-------|-------|--------|-----------|--------|----------|------|----------|
| FTE    | BASE AMT  | FTE   | BASE AMT  | FTE    | BASE AMT  | POSITION DETAIL                              | MIN   | MAX   | FTE    | BASE AMT  | FTE    | BASE AMT | FTE  | BASE AMT |
| 1.00   | 124,562   | 0.00  | 0         | 0.00   | 0         | 9672-Engineering Services Manager 2          | 48.13 | 77.00 | 0.00   | 0         | 0.00   | 0        | 0.00 | 0        |
| 1.00   | 146,871   | 1.00  | 149,295   | 1.00   | 154,445   | 9679-Facilities & Property Mgnt Division Dir | 48.13 | 77.00 | 1.00   | 100,486   | 0.00   | 0        | 0.00 | 0        |
| 0.00   | 111,458   | 0.00  | 31,014    | 0.00   | 105,864   | SALARY/ACTG ADJUSTMENTS                      | N/A   | N/A   | 0.00   | 203,063   | 0.00   | 0        | 0.00 | 0        |
| 107.75 | 7.839.275 | 98.25 | 7.143.860 | 100.45 | 7.730.302 | TOTAL BUDGET                                 |       |       | 101.45 | 8.246.101 | 0.00   | 0        | 0.00 | 0        |

County Human Services FUND 1000: General Fund

| FY17 ACTUAL | FY18 ACTUAL | FY19 ADOPTED | FY19 REVISED                          | EXPENDITURE DETAIL  | FY20 PROPOSED | FY20 APPROVED | FY20 ADOPTED |
|-------------|-------------|--------------|---------------------------------------|---|---------------|---------------|--------------|
| 8,491       | 0           | 0            | 0                                     | 60550 - Capital Equipment - Expenditure                   | 0             | 0             | 0            |
| 8,491       | 0           | 0            |                                       | TOTAL Capital Outlay                                      | 0             | 0             | 0            |
| 3,950,800   | 4,027,363   | 5,958,831    | 5,958,831                             | 60150 - County Match & Sharing                            | 6,470,207     | 0             | 0            |
| 1,355,303   | 1,257,992   | 731,434      |                                       | 60155 - Direct Client Assistance                          | 1,220,517     | 0             | 0            |
| 21,690,852  | 21,233,687  | 24,252,473   |                                       | 60160 - Pass-Through & Program Support                    | 23,551,640    | 0             | 0            |
| 963,947     | 913,754     | 905,723      | 912,567                               | 60170 - Professional Services                             | 940,763       | 0             | 0            |
| 0           | 31,000      | 0            | 0                                     | 95106 - Settle Passthru/Supp                              | 0             | 0             | 0            |
| 27,960,901  | 27,463,795  | 31,848,461   | 31,955,305                            | TOTAL Contractual Services                                | 32,183,127    | 0             | 0            |
| 131,116     | 166,567     | 165,750      | 165,750                               | 60370 - Internal Service Telecommunications               | 163,642       | 0             | 0            |
| 1,007,419   | 2,133,850   | 1,493,183    | 1,493,183                             | 60380 - Internal Service Data Processing                  | 1,808,991     | 0             | 0            |
| 108,149     | 60,869      | 131,810      | 131,810                               | 60410 - Internal Service Fleet Services                   | 140,925       | 0             | 0            |
| 1,033,064   | 1,253,541   | 1,513,782    | 1,513,782                             | 60430 - Internal Service Facilities & Property Management | 1,345,366     | 0             | 0            |
| 0           | 0           | 0            | 0                                     | 60432 - Internal Service Enhanced Building Services       | 81,707        | 0             | 0            |
| 0           | 0           | 0            | 0                                     | 60435 - Internal Service Facilities Service Requests      | 248,846       | 0             | 0            |
| 9,735       | 9,538       | 0            | 0                                     | 60440 - Internal Service Other                            | 0             | 0             | 0            |
| 25,791      | 37,576      | 62,301       | 62,301                                | 60460 - Internal Service Distribution & Records           | 94,879        | 0             | 0            |
| 0           | 2,542       | 0            |                                       | 95107 - Settle Int Svc Expenses                           | 0             | 0             | 0            |
| 118,402     | 276,103     | 0            | 0                                     | 95430 - Settle Bldg Mgmt Svc                              | 0             | 0             | 0            |
| 2,433,676   | 3,940,585   | 3,366,826    | 3,366,826                             | TOTAL Internal Services                                   | 3,884,356     | 0             | 0            |
| 65,110      | 61,705      | 42,145       | 42,145                                | 60180 - Printing  | 0             | 0             | 0            |
| 8,442       | 8,349       | 8,690        | 8,690                                 | 60200 - Communications                                    | 8,783         | 0             | 0            |
| 53,377      | 77,036      | 27,170       | 25,171                                | 60210 - Rentals   | 108,270       | 0             | 0            |
| 18          | 859         | 270,129      | 270,129                               | 60220 - Repairs & Maintenance                             | 0             | 0             | 0            |
| 3,154       | 191         | 1,679        | 1,679                                 | 60230 - Postage   | 0             | 0             | 0            |
| 217,924     | 224,701     | 196,450      | 191,450                               | 60240 - Supplies  | 193,158       | 0             | 0            |
| 2,104       | 237         | 0            |                                       | 60246 - Medical & Dental Supplies                         | 0             | 0             | 0            |
| 230,280     | 124,666     | 131,542      |                                       | 60260 - Training & Non-Local Travel                       | 141,743       |               | 0            |
| 14,307      | 13,242      | 21,502       | · · · · · · · · · · · · · · · · · · · | 60270 - Local Travel                                      | 20,796        |               | 0            |
| 132,107     | 21,496      | 10,850       | 10,850                                | 60290 - Software, Subscription Computing, Maintenance     | 7,316         | 0             | 0            |
| 20          | 0           | 0            | 0                                     | 60330 - Claims Paid                                       | 0             | 0             | 0            |
| 26,235      | 70,217      | 50,986       | 50,624                                | 60340 - Dues & Subscriptions                              | 52,798        | 0             | 0            |
| 7,452       | 5,207       | 0            | 0                                     | 95101 - Settle Matrl & Svcs                               | 0             | 0             | 0            |
| 760,529     | 607,907     | 761,143      | 747,782                               | TOTAL Materials & Supplies                                | 532,864       | 0             | 0            |
| 8,405,954   | 9,914,154   | 10,161,633   | 10,178,913                            | 60000 - Permanent   | 10,632,033    | 0             | 0            |
| 177,246     | 162,611     | 336,060      | 330,144                               | 60100 - Temporary   | 314,168       | 0             | 0            |
| 32,393      | 71,982      | 8,000        | ,                                     | 60110 - Overtime  | 10,000        | 0             | 0            |
| 19,916      | 32,260      | 0            |                                       | 60120 - Premium   | 0             | 0             | 0            |
| 2,761,368   | 3,326,750   | 3,601,490    |                                       | 60130 - Salary Related                                    | 3,971,960     | 0             | 0            |
| 35,852      | 16,909      | 25,051       |                                       | 60135 - Non Base Fringe                                   | 50,154        | 0             | 0            |
| 2,441,726   | 2,908,377   | 3,058,344    | 3,061,199                             | 60140 - Insurance Benefits                                | 3,105,640     | 0             | 0            |

County Human Services FUND 1000: General Fund

| FY17 ACTUAL | FY18 ACTUAL | FY19 ADOPTED | FY19 REVISED | EXPENDITURE DETAIL            | FY20 PROPOSED | FY20 APPROVED | FY20 ADOPTED |
|-------------|-------------|--------------|--------------|-------------------------------|---------------|---------------|--------------|
| 5,424       | 3,219       | 23,346       | 23,346       | 60145 - Non Base Insurance    | 42,294        | 0             | 0            |
| 158         | 790         | 0            | 0            | 90001 - ATYP Posting (CATS)   | 0             | 0             | 0            |
| 0           | 170         | 0            | 0            | 93002 - Assess Labor          | 0             | 0             | 0            |
| 0           | 19,072      | 0            | 0            | 95102 - Settle Labor          | 0             | 0             | 0            |
| 13,880,037  | 16,456,293  | 17,213,924   | 17,227,285   | TOTAL Personnel               | 18,126,249    | 0             | 0            |
| 45,043,634  | 48,468,581  | 53,190,354   | 53,297,198   | TOTAL FUND 1000: General Fund | 54,726,596    | 0             | 0            |

| COUN  | T HUIVIAIN 3 | ERVICE | 3        |       |           |   |       |       |        |           |        | 1        | .000: G | eneral Fund |
|-------|--------------|--------|----------|-------|-----------|---|-------|-------|--------|-----------|--------|----------|---------|-------------|
| FY17  | ADOPTED      | FY18   | ADOPTED  | FY19  | ADOPTED   |   | Sa    | lary  | FY20 F | PROPOSED  | FY20 / | APPROVED | FY20    | ADOPTED     |
| FTE   | BASE AMT     | FTE    | BASE AMT | FTE   | BASE AMT  | POSITION DETAIL                         | MIN   | MAX   | FTE    | BASE AMT  | FTE    | BASE AMT | FTE     | BASE AMT    |
| 6.88  | 261,067      | 4.88   | 189,721  | 3.90  | 162,508   | 6001-Office Assistant 2                 | 18.47 | 22.57 | 3.90   | 166,487   | 0.00   | 0        | 0.00    | 0           |
| 3.79  | 164,350      | 5.79   | 261,189  | 5.66  | 264,792   | 6002-Office Assistant/Sr                | 21.30 | 26.08 | 5.67   | 285,024   | 0.00   | 0        | 0.00    | 0           |
| 1.00  | 55,675       | 1.00   | 56,376   | 1.00  | 58,304    | 6003-Clerical Unit Coordinator          | 23.94 | 29.26 | 1.00   | 61,329    | 0.00   | 0        | 0.00    | 0           |
| 0.00  | 0            | 1.00   | 50,131   | 0.00  | 0         | 6005-Administrative Specialist          | 24.62 | 30.16 | 0.00   | 0         | 0.00   | 0        | 0.00    | 0           |
| 0.00  | 0            | 0.00   | 0        | 1.00  | 53,553    | 6005-Executive Specialist               | 24.62 | 30.16 | 1.00   | 58,036    | 0.00   | 0        | 0.00    | 0           |
| 1.00  | 49,507       | 1.00   | 50,131   | 1.00  | 51,870    | 6011-Contract Technician                | 21.30 | 26.08 | 1.00   | 54,664    | 0.00   | 0        | 0.00    | 0           |
| 0.45  | 21,622       | 0.45   | 21,892   | 0.45  | 23,031    | 6013-Community Information Spec         | 22.57 | 27.62 | 0.75   | 40,181    | 0.00   | 0        | 0.00    | 0           |
| 5.00  | 300,492      | 5.00   | 313,422  | 4.00  | 265,080   | 6015-Contract Specialist                | 28.45 | 34.90 | 4.00   | 277,700   | 0.00   | 0        | 0.00    | 0           |
| 0.04  | 1,665        | 0.04   | 1,698    | 0.06  | 2,587     | 6020-Program Technician                 | 21.30 | 26.08 | 0.56   | 25,152    | 0.00   | 0        | 0.00    | 0           |
| 12.15 | 753,711      | 11.52  | 713,255  | 10.17 | 653,216   | 6021-Program Specialist                 | 28.45 | 34.90 | 9.28   | 615,698   | 0.00   | 0        | 0.00    | 0           |
| 2.61  | 164,355      | 1.89   | 123,478  | 1.61  | 112,161   | 6022-Program Coordinator                | 28.45 | 34.90 | 1.75   | 123,797   | 0.00   | 0        | 0.00    | 0           |
| 2.09  | 151,398      | 2.09   | 153,484  | 2.14  | 170,370   | 6026-Budget Analyst                     | 33.84 | 41.65 | 2.15   | 184,872   | 0.00   | 0        | 0.00    | 0           |
| 4.00  | 195,654      | 4.00   | 203,669  | 3.00  | 164,315   | 6029-Finance Specialist 1               | 25.34 | 31.03 | 3.00   | 176,788   | 0.00   | 0        | 0.00    | 0           |
| 5.00  | 282,951      | 4.00   | 232,737  | 1.00  | 69,724    | 6030-Finance Specialist 2               | 29.26 | 35.90 | 0.00   | 0         | 0.00   | 0        | 0.00    | 0           |
| 1.00  | 71,076       | 1.00   | 74,181   | 1.00  | 79,061    | 6031-Contract Specialist/Sr             | 33.84 | 41.65 | 1.00   | 77,115    | 0.00   | 0        | 0.00    | 0           |
| 2.00  | 131,835      | 3.00   | 197,403  | 4.00  | 297,636   | 6032-Finance Specialist/Sr              | 34.90 | 42.90 | 5.00   | 396,924   | 0.00   | 0        | 0.00    | 0           |
| 1.18  | 69,901       | 1.18   | 71,631   | 1.28  | 82,471    | 6033-Administrative Analyst             | 29.26 | 35.90 | 1.30   | 90,509    | 0.00   | 0        | 0.00    | 0           |
| 2.48  | 148,148      | 2.84   | 177,395  | 3.90  | 244,069   | 6073-Data Analyst                       | 29.26 | 35.90 | 2.80   | 185,536   | 0.00   | 0        | 0.00    | 0           |
| 2.00  | 104,629      | 2.00   | 105,740  | 2.00  | 112,837   | 6074-Data Technician                    | 23.25 | 28.45 | 3.00   | 161,098   | 0.00   | 0        | 0.00    | 0           |
| 0.00  | 0            | 0.00   | 0        | 0.14  | 8,163     | 6086-Research/Evaluation Analyst 2      | 29.26 | 35.90 | 0.15   | 9,619     | 0.00   | 0        | 0.00    | 0           |
| 5.09  | 369,942      | 8.09   | 625,287  | 8.00  | 653,130   | 6087-Research/Evaluation Analyst/Sr     | 36.97 | 45.51 | 7.00   | 632,893   | 0.00   | 0        | 0.00    | 0           |
| 15.99 | 1,130,710    | 12.27  | 901,568  | 13.21 | 1,020,094 | 6088-Program Specialist/Sr              | 33.84 | 41.65 | 12.81  | 1,038,973 | 0.00   | 0        | 0.00    | 0           |
| 1.00  | 61,042       | 1.00   | 61,509   | 1.00  | 65,536    | 6111-Procurement Analyst/Sr             | 31.03 | 38.11 | 1.00   | 70,761    | 0.00   | 0        | 0.00    | 0           |
| 1.00  | 66,568       | 1.00   | 70,563   | 0.00  | 0         | 6200-Program Communications Coordinator | 34.90 | 42.90 | 0.00   | 0         | 0.00   | 0        | 0.00    | 0           |
| 0.00  | 0            | 3.00   | 137,784  | 4.00  | 205,914   | 6247-Victim Advocate                    | 25.34 | 31.03 | 4.00   | 223,498   | 0.00   | 0        | 0.00    | 0           |
| 3.41  | 185,738      | 3.91   | 218,175  | 3.93  | 228,227   | 6290-Veterans Services Officer          | 26.85 | 32.88 | 3.91   | 236,730   | 0.00   | 0        | 0.00    | 0           |
| 0.80  | 39,606       | 0.80   | 41,324   | 0.80  | 43,996    | 6291-Addictions Specialist              | 25.34 | 31.03 | 0.80   | 46,313    | 0.00   | 0        | 0.00    | 0           |
| 5.00  | 333,386      | 5.00   | 338,337  | 5.00  | 347,465   | 6292-Deputy Public Guardian             | 30.16 | 36.97 | 5.00   | 361,100   | 0.00   | 0        | 0.00    | 0           |
| 0.65  | 45,369       | 0.65   | 44,611   | 0.65  | 47,248    | 6295-Clinical Services Specialist       | 31.03 | 38.11 | 0.65   | 47,967    | 0.00   | 0        | 0.00    | 0           |
| 5.00  | 298,948      | 5.00   | 303,332  | 4.25  | 273,591   | 6296-Case Manager/Sr                    | 27.62 | 33.84 | 4.25   | 291,504   | 0.00   | 0        | 0.00    | 0           |
| 1.74  | 92,338       | 7.50   | 373,726  | 18.50 | 989,134   | 6297-Case Manager 2                     | 25.34 | 31.03 | 18.50  | 1,066,217 | 0.00   | 0        | 0.00    | 0           |
| 2.13  | 131,533      | 2.50   | 155,881  | 2.50  | 164,546   | 6301-Human Services Investigator        | 28.45 | 34.90 | 2.50   | 176,102   | 0.00   | 0        | 0.00    | 0           |
|       |              |        |          |       |           |   |       |       |        |           |        |          |         |             |

### COUNTY HUMAN SERVICES 1000: General Fund

| FY17   | ADOPTED   | FY18   | ADOPTED   | FY19   | ADOPTED    |   | Sal   | lary  | FY20 I | PROPOSED   | FY20 / | APPROVED | FY20 | ADOPTED  |
|--------|-----------|--------|-----------|--------|------------|---|-------|-------|--------|------------|--------|----------|------|----------|
| FTE    | BASE AMT  | FTE    | BASE AMT  | FTE    | BASE AMT   | POSITION DETAIL                             | MIN   | MAX   | FTE    | BASE AMT   | FTE    | BASE AMT | FTE  | BASE AMT |
| 2.64   | 215,066   | 2.64   | 220,287   | 1.80   | 147,602    | 6315-Community Health Nurse                 | 37.50 | 48.21 | 1.80   | 167,605    | 0.00   | 0        | 0.00 | 0        |
| 1.00   | 72,711    | 1.00   | 73,628    | 1.00   | 76,148     | 6365-Mental Health Consultant               | 31.03 | 38.11 | 1.00   | 79,879     | 0.00   | 0        | 0.00 | 0        |
| 2.09   | 162,005   | 2.09   | 165,916   | 1.37   | 112,014    | 6456-Data Analyst/Sr                        | 34.90 | 42.90 | 2.15   | 190,299    | 0.00   | 0        | 0.00 | 0        |
| 0.60   | 37,714    | 0.60   | 39,325    | 0.60   | 41,946     | 6500-Operations Process Specialist          | 29.26 | 35.90 | 0.60   | 45,148     | 0.00   | 0        | 0.00 | 0        |
| 1.00   | 76,398    | 1.00   | 69,363    | 0.00   | 0          | 6501-Business Process Consultant            | 35.90 | 44.20 | 0.00   | 0          | 0.00   | 0        | 0.00 | 0        |
| 0.32   | 22,189    | 0.30   | 21,693    | 0.30   | 23,115     | 9005-Administrative Analyst, Senior         | 28.33 | 42.49 | 0.30   | 21,973     | 0.00   | 0        | 0.00 | 0        |
| 1.00   | 66,580    | 1.00   | 49,866    | 0.00   | 0          | 9025-Operations Supervisor                  | 25.72 | 36.01 | 0.00   | 0          | 0.00   | 0        | 0.00 | 0        |
| 1.00   | 81,867    | 1.00   | 85,711    | 1.00   | 92,153     | 9043-Research/Evaluation Analyst, Senior Nr | 34.70 | 52.05 | 0.00   | 0          | 0.00   | 0        | 0.00 | 0        |
| 1.00   | 47,092    | 0.00   | 0         | 0.00   | 0          | 9061-Human Resources Technician             | 22.23 | 31.12 | 0.00   | 0          | 0.00   | 0        | 0.00 | 0        |
| 1.00   | 68,826    | 1.00   | 69,961    | 1.00   | 72,375     | 9080-Human Resources Analyst 1              | 25.77 | 36.08 | 1.00   | 75,343     | 0.00   | 0        | 0.00 | 0        |
| 2.00   | 151,229   | 2.00   | 158,329   | 2.00   | 168,704    | 9335-Finance Supervisor                     | 32.43 | 48.65 | 2.00   | 180,890    | 0.00   | 0        | 0.00 | 0        |
| 2.00   | 189,397   | 2.00   | 200,868   | 1.00   | 107,422    | 9336-Finance Manager                        | 39.73 | 59.60 | 1.00   | 115,182    | 0.00   | 0        | 0.00 | 0        |
| 1.00   | 120,744   | 1.00   | 132,734   | 1.00   | 139,430    | 9338-Finance Manager, Sr                    | 46.34 | 69.51 | 1.00   | 145,147    | 0.00   | 0        | 0.00 | 0        |
| 5.02   | 417,159   | 6.66   | 515,564   | 8.98   | 700,112    | 9361-Program Supervisor                     | 29.77 | 45.94 | 8.63   | 744,701    | 0.00   | 0        | 0.00 | 0        |
| 1.00   | 106,239   | 1.02   | 110,118   | 1.02   | 113,952    | 9364-Manager 2                              | 37.13 | 55.70 | 1.02   | 118,624    | 0.00   | 0        | 0.00 | 0        |
| 1.30   | 147,780   | 1.30   | 155,587   | 2.02   | 240,933    | 9365-Manager, Sr                            | 39.73 | 59.60 | 0.95   | 88,224     | 0.00   | 0        | 0.00 | 0        |
| 1.00   | 81,847    | 0.73   | 82,692    | 0.00   | 0          | 9601-Division Director 1                    | 42.91 | 64.37 | 0.00   | 0          | 0.00   | 0        | 0.00 | 0        |
| 1.00   | 132,593   | 0.09   | 8,087     | 0.14   | 19,520     | 9602-Division Director 2                    | 46.34 | 69.51 | 1.15   | 166,919    | 0.00   | 0        | 0.00 | 0        |
| 1.00   | 154,071   | 1.00   | 161,305   | 1.00   | 174,985    | 9613-Department Director 2                  | 61.75 | 98.80 | 1.00   | 187,625    | 0.00   | 0        | 0.00 | 0        |
| 3.58   | 295,621   | 1.89   | 177,491   | 0.94   | 81,092     | 9615-Program Manager 1                      | 34.45 | 53.19 | 0.94   | 89,010     | 0.00   | 0        | 0.00 | 0        |
| 0.00   | 0         | 1.00   | 134,781   | 1.00   | 154,445    | 9619-Deputy Director                        | 48.13 | 77.00 | 1.00   | 160,778    | 0.00   | 0        | 0.00 | 0        |
| 1.00   | 122,770   | 1.00   | 124,796   | 1.00   | 95,944     | 9621-Human Resources Manager 2              | 42.91 | 64.37 | 1.00   | 134,394    | 0.00   | 0        | 0.00 | 0        |
| 2.00   | 148,895   | 2.00   | 145,577   | 2.00   | 124,150    | 9670-Human Resources Analyst 2              | 28.33 | 42.49 | 2.00   | 131,344    | 0.00   | 0        | 0.00 | 0        |
| 1.00   | 122,775   | 1.00   | 124,800   | 1.00   | 129,106    | 9700-Human Services Policy Manager          | 42.91 | 64.37 | 1.00   | 134,399    | 0.00   | 0        | 0.00 | 0        |
| 1.00   | 81,489    | 1.00   | 89,581    | 2.00   | 164,557    | 9710-Management Assistant                   | 34.45 | 48.24 | 2.00   | 198,139    | 0.00   | 0        | 0.00 | 0        |
| 3.00   | 239,164   | 3.00   | 239,723   | 3.00   | 267,299    | 9748-Human Resources Analyst, Senior        | 32.43 | 48.65 | 3.00   | 273,823    | 0.00   | 0        | 0.00 | 0        |
| 0.00   | 16,265    | 0.00   | 60,738    | 0.00   | 0          | SALARY/ACTG ADJUSTMENTS                     | N/A   | N/A   | 0.00   | 0          | 0.00   | 0        | 0.00 | 0        |
| 133.03 | 9,061,702 | 140.72 | 9,688,151 | 144.32 | 10,161,633 | TOTAL BUDGET                                |       |       | 142.27 | 10,632,033 | 0.00   | 0        | 0.00 | 0        |

### **County Human Services**

| FY17 ACTUAL           | FY18 ACTUAL           | FY19 ADOPTED | FY19 REVISED | EXPENDITURE DETAIL   | FY20 PROPOSED           | FY20 APPROVED | FY20 ADOPTED |
|-----------------------|-----------------------|--------------|--------------|--|-------------------------|---------------|--------------|
| 13,254                | 11,600                | 0            | 0            | 60550 - Capital Equipment - Expenditure                            | 0                       | 0             | 0            |
| 13,254                | 11,600                | 0            |              | TOTAL Capital Outlay   | 0                       | 0             | 0            |
| 070 400               |                       | 1,005,426    | 1 00E 42C    | CO150 County Match & Charing                                       | 1.054.802               |               |              |
| 972,483<br>14,725,048 | 986,345<br>14,208,222 | 18,766,410   |              | 60150 - County Match & Sharing<br>60155 - Direct Client Assistance | 1,054,892<br>17,465,497 | 0             | 0            |
| 10,423,114            | 10,987,192            | 11,037,770   | -,, -        | 60160 - Pass-Through & Program Support                             | 11,816,417              | ١             | 0            |
| 1,969,309             | 2,090,465             | 1,843,773    | i i          | 60170 - Professional Services                                      | 2,123,757               | ١             | ٥            |
| 0                     | -31,000               | 0            | , ,          | 95106 - Settle Passthru/Supp                                       | 2,120,101               | 0             | 0            |
| 28,089,953            | 28,241,224            | 32,653,379   |              | TOTAL Contractual Services   | 32,460,563              | 0             | 0            |
|                       | 4 242 050             |              | 4.500.400    | COSEO Ladinari Eurana  | 0.004.040               |               |              |
| 1,262,796             | 1,343,659             | 1,517,922    |              | 60350 - Indirect Expense   | 8,284,618               |               | 0            |
| 423,970               | 470,631               | 570,833      |              | 60370 - Internal Service Telecommunications                        | 590,856                 | 0             | 0            |
| 4,439,537             | 4,699,855             | 5,973,599    |              | 60380 - Internal Service Data Processing                           | 6,201,674               | 0             | 0            |
| 473,163               | 552,578               | 612,714      | <i>'</i>     | 60410 - Internal Service Fleet Services                            | 658,982                 | 0             | 0            |
| 3,291,994             | 3,176,517             | 4,061,736    | 4,061,736    | 60430 - Internal Service Facilities & Property Management          | 3,722,440               |               | U            |
| 0                     | 0                     | 0            | 0            | 60432 - Internal Service Enhanced Building Services                | 252,600                 | 0             | 0            |
| 0                     | 0                     | 0            | 0            | 60435 - Internal Service Facilities Service Requests               | 219,164                 | 0             | 0            |
| 15,619                | 9,326                 | 0            | 0            | 60440 - Internal Service Other                                     | 0                       | 0             | 0            |
| 320,940               | 272,669               | 329,156      | 329,156      | 60460 - Internal Service Distribution & Records                    | 471,832                 | 0             | 0            |
| 2,888,864             | 5,083,352             | 6,234,392    | 6,234,392    | 6O355 - Dept Indirect  | 0                       | 0             | 0            |
| 0                     | -2,546                | 0            | 0            | 95107 - Settle Int Svc Expenses                                    | 0                       | 0             | 0            |
| 347,297               | 713,490               | 0            | 0            | 95430 - Settle Bldg Mgmt Svc                                       | 0                       | 0             | 0            |
| 13,464,181            | 16,319,531            | 19,300,352   | 19,308,863   | TOTAL Internal Services  | 20,402,166              | 0             | 0            |
| 276,475               | 243,344               | 290,414      | 290,414      | 60180 - Printing   | 0                       | 0             | 0            |
| 10,474                | 7,641                 | 9,560        | 9,560        | 60200 - Communications   | 6,457                   | 0             | 0            |
| 32,607                | 41,585                | 56,179       | 56,179       | 60210 - Rentals  | 274,665                 | 0             | 0            |
| 2,984                 | 55                    | 206,044      | 206,044      | 60220 - Repairs & Maintenance                                      | 0                       | 0             | 0            |
| 7,318                 | 581                   | 3,693        | 3,693        | 60230 - Postage  | 0                       | 0             | 0            |
| 570,985               | 579,893               | 753,140      | 770,004      | 60240 - Supplies   | 617,092                 | 0             | 0            |
| 372                   | 135                   | 0            |              | 60246 - Medical & Dental Supplies                                  | 0                       | 0             | 0            |
| 218,736               | 208,870               | 288,919      |              | 60260 - Training & Non-Local Travel                                | 304,377                 | 0             | 0            |
| 125,245               | 126,151               | 144,735      | ,            | 60270 - Local Travel   | 140,932                 | 0             | 0            |
| 427                   | 427                   | 393          |              | 60280 - Insurance  | 375                     | 0             | 0            |
| 42,849                | 84,968                | 20,215       | 20,215       | 60290 - Software, Subscription Computing, Maintenance              | 31,783                  | 0             | 0            |
| 582,077               | 0                     | 0            | 0            | 60320 - Refunds  | 0                       | 0             | 0            |
| 0                     | 25                    | 0            | 0            | 60330 - Claims Paid  | 0                       | 0             | 0            |
| 111,914               | 106,255               | 108,778      | 108,778      | 60340 - Dues & Subscriptions                                       | 115,733                 | 0             | 0            |
| 14                    | 0                     | 0            | 0            | 60660 - Goods Issue  | 0                       | 0             | 0            |
| 12                    | 170                   | 0            | 0            | 93001 - Assess Matrl & Svcs  | 0                       | 0             | 0            |
| -7,452                | -6,308                | 0            | 0            | 95101 - Settle Matrl & Svcs  | 0                       | 0             | 0            |
| 1,975,035             | 1,393,793             | 1,882,070    | 1,898,934    | TOTAL Materials & Supplies   | 1,491,414               | 0             | 0            |
| 29,550,647            | 29,839,245            | 32,748,476   | 32,787,174   | 60000 - Permanent  | 34,324,677              | 0             | 0            |

| FY17 ACTUAL | FY18 ACTUAL | FY19 ADOPTED | FY19 REVISED | EXPENDITURE DETAIL                          | FY20 PROPOSED | FY20 APPROVED | FY20 ADOPTED |
|-------------|-------------|--------------|--------------|---|---------------|---------------|--------------|
| 895,051     | 756,117     | 521,086      | 521,086      | 60100 - Temporary                           | 419,205       | 0             | 0            |
| 377,773     | 379,842     | 0            | 0            | 60110 - Overtime                            | 0             | 0             | 0            |
| 160,876     | 171,415     | 0            | 0            | 60120 - Premium                             | 0             | 0             | 0            |
| 9,818,088   | 10,143,424  | 11,522,032   | 11,528,362   | 60130 - Salary Related                      | 12,695,835    | 0             | 0            |
| 118,379     | 125,620     | 25,043       | 25,043       | 60135 - Non Base Fringe                     | 134,673       | 0             | 0            |
| 10,102,378  | 10,270,118  | 11,407,752   | 11,422,241   | 60140 - Insurance Benefits                  | 11,688,023    | 0             | 0            |
| 18,500      | 16,521      | 27,955       | 27,955       | 60145 - Non Base Insurance                  | 143,420       | 0             | 0            |
| 21          | 1,707       | 0            | 0            | 90001 - ATYP Posting (CATS)                 | 0             | 0             | 0            |
| 0           | -170        | 0            | 0            | 93002 - Assess Labor                        | 0             | 0             | 0            |
| 0           | -19,072     | 0            | 0            | 95102 - Settle Labor                        | 0             | 0             | 0            |
| 51,041,713  | 51,684,767  | 56,252,344   | 56,311,861   | TOTAL Personnel                             | 59,405,833    | 0             | 0            |
| 94,584,136  | 97,650,915  | 110,088,145  | 110,195,398  | TOTAL FUND 1505: Federal/State Program Fund | 113,759,976   | 0             | 0            |

| COUN  | IT HUIVIAIN S | ERVICES | <u> </u>  |        |           | _                                   |       |       |        |           | 150    | 5: Federal/S | tate Pr | ogram Fund |
|-------|---------------|---------|-----------|--------|-----------|-------------------------------------|-------|-------|--------|-----------|--------|--------------|---------|------------|
| FY1   | 7 ADOPTED     | FY18    | ADOPTED   | FY19   | ADOPTED   |                                     | Sal   | lary  | FY20 F | PROPOSED  | FY20 / | APPROVED     | FY20    | ADOPTED    |
| FTE   | BASE AMT      | FTE     | BASE AMT  | FTE    | BASE AMT  | POSITION DETAIL                     | MIN   | MAX   | FTE    | BASE AMT  | FTE    | BASE AMT     | FTE     | BASE AMT   |
| 51.6  | 2 1,965,390   | 48.12   | 1,891,903 | 52.10  | 2,115,846 | 6001-Office Assistant 2             | 18.47 | 22.57 | 52.10  | 2,245,019 | 0.00   | 0            | 0.00    | 0          |
| 17.2  | 1 781,567     | 16.21   | 759,731   | 13.34  | 638,913   | 6002-Office Assistant/Sr            | 21.30 | 26.08 | 13.33  | 664,000   | 0.00   | 0            | 0.00    | 0          |
| 1.0   | 0 43,890      | 1.00    | 45,814    | 0.00   | 0         | 6005-Administrative Specialist      | 24.62 | 30.16 | 0.00   | 0         | 0.00   | 0            | 0.00    | 0          |
| 0.0   | 0 0           | 0.00    | 0         | 1.00   | 51,732    | 6005-Executive Specialist           | 24.62 | 30.16 | 1.00   | 56,143    | 0.00   | 0            | 0.00    | 0          |
| 6.3   | 5 308,835     | 5.55    | 274,494   | 5.55   | 287,850   | 6013-Community Information Spec     | 22.57 | 27.62 | 5.25   | 285,586   | 0.00   | 0            | 0.00    | 0          |
| 10.7  | 1 476,810     | 12.21   | 549,290   | 19.44  | 927,948   | 6020-Program Technician             | 21.30 | 26.08 | 20.44  | 1,030,771 | 0.00   | 0            | 0.00    | 0          |
| 35.2  | 5 2,123,849   | 36.68   | 2,274,504 | 32.23  | 2,105,492 | 6021-Program Specialist             | 28.45 | 34.90 | 26.52  | 1,832,214 | 0.00   | 0            | 0.00    | 0          |
| 2.1   | 9 126,860     | 3.71    | 220,890   | 3.99   | 248,118   | 6022-Program Coordinator            | 28.45 | 34.90 | 4.85   | 310,157   | 0.00   | 0            | 0.00    | 0          |
| 0.9   | 1 60,424      | 0.91    | 62,972    | 0.86   | 63,366    | 6026-Budget Analyst                 | 33.84 | 41.65 | 0.85   | 67,728    | 0.00   | 0            | 0.00    | 0          |
| 1.0   | 0 48,780      | 1.00    | 50,893    | 1.00   | 53,949    | 6029-Finance Specialist 1           | 25.34 | 31.03 | 1.00   | 56,278    | 0.00   | 0            | 0.00    | 0          |
| 3.8   | 2 256,116     | 2.82    | 182,256   | 1.72   | 113,745   | 6033-Administrative Analyst         | 29.26 | 35.90 | 1.70   | 121,405   | 0.00   | 0            | 0.00    | 0          |
| 3.3   | 2 208,289     | 3.96    | 247,130   | 3.90   | 260,401   | 6073-Data Analyst                   | 29.26 | 35.90 | 3.00   | 218,955   | 0.00   | 0            | 0.00    | 0          |
| 2.0   | 0 96,883      | 2.00    | 96,579    | 1.00   | 51,604    | 6074-Data Technician                | 23.25 | 28.45 | 1.00   | 56,010    | 0.00   | 0            | 0.00    | 0          |
| 5.0   | 0 276,789     | 5.00    | 285,140   | 5.00   | 300,130   | 6084-Weatherization Inspector       | 25.34 | 31.03 | 6.00   | 378,703   | 0.00   | 0            | 0.00    | 0          |
| 0.8   | 0 49,920      | 0.00    | 0         | 0.86   | 50,142    | 6086-Research/Evaluation Analyst 2  | 29.26 | 35.90 | 0.85   | 54,508    | 0.00   | 0            | 0.00    | 0          |
| 1.9   | 1 140,395     | 1.91    | 177,363   | 0.00   | 0         | 6087-Research/Evaluation Analyst/Sr | 36.97 | 45.51 | 0.00   | 0         | 0.00   | 0            | 0.00    | 0          |
| 13.8  | 1 1,013,746   | 12.53   | 950,809   | 14.14  | 1,122,712 | 6088-Program Specialist/Sr          | 33.84 | 41.65 | 14.54  | 1,166,726 | 0.00   | 0            | 0.00    | 0          |
| 0.0   | 0 0           | 0.00    | 0         | 3.00   | 155,194   | 6247-Victim Advocate                | 25.34 | 31.03 | 3.00   | 163,651   | 0.00   | 0            | 0.00    | 0          |
| 1.5   | 9 87,541      | 1.09    | 63,399    | 1.07   | 65,442    | 6290-Veterans Services Officer      | 26.85 | 32.88 | 1.09   | 66,384    | 0.00   | 0            | 0.00    | 0          |
| 11.3  | 5 766,546     | 11.35   | 779,612   | 11.35  | 824,084   | 6295-Clinical Services Specialist   | 31.03 | 38.11 | 11.35  | 862,510   | 0.00   | 0            | 0.00    | 0          |
| 40.8  | 0 2,462,743   | 42.00   | 2,569,896 | 45.55  | 2,867,715 | 6296-Case Manager/Sr                | 27.62 | 33.84 | 48.55  | 3,183,539 | 0.00   | 0            | 0.00    | 0          |
| 160.0 | 6 8,659,039   | 151.90  | 8,364,930 | 165.90 | 9,365,861 | 6297-Case Manager 2                 | 25.34 | 31.03 | 165.10 | 9,835,005 | 0.00   | 0            | 0.00    | 0          |
| 67.0  | 0 3,107,148   | 67.00   | 3,160,553 | 67.00  | 3,305,907 | 6298-Case Manager 1                 | 21.92 | 26.85 | 69.00  | 3,543,230 | 0.00   | 0            | 0.00    | 0          |
| 22.0  | 0 917,667     | 22.00   | 917,951   | 24.00  | 1,026,170 | 6299-Case Management Assistant      | 19.53 | 23.94 | 24.00  | 1,094,528 | 0.00   | 0            | 0.00    | 0          |
| 3.0   | 0 153,036     | 3.00    | 154,965   | 3.00   | 160,260   | 6300-Eligibility Specialist         | 21.92 | 26.85 | 3.00   | 168,834   | 0.00   | 0            | 0.00    | 0          |
| 30.8  | 7 1,943,594   | 30.50   | 1,936,826 | 33.50  | 2,194,442 | 6301-Human Services Investigator    | 28.45 | 34.90 | 33.50  | 2,318,367 | 0.00   | 0            | 0.00    | 0          |
| 1.7   | 6 143,378     | 1.76    | 146,857   | 1.20   | 98,402    | 6315-Community Health Nurse         | 37.50 | 48.21 | 1.20   | 111,736   | 0.00   | 0            | 0.00    | 0          |
| 0.9   | 1 64,348      | 0.91    | 61,340    | 1.63   | 128,375   | 6456-Data Analyst/Sr                | 34.90 | 42.90 | 0.85   | 66,712    | 0.00   | 0            | 0.00    | 0          |
| 2.6   | 8 196,005     | 1.70    | 127,605   | 2.70   | 190,468   | 9005-Administrative Analyst, Senior | 28.33 | 42.49 | 2.70   | 219,288   | 0.00   | 0            | 0.00    | 0          |
| 25.9  | 8 1,989,750   | 27.34   | 2,204,321 | 25.82  | 2,155,948 | 9361-Program Supervisor             | 29.77 | 45.94 | 26.17  | 2,209,240 | 0.00   | 0            | 0.00    | 0          |
| 0.0   | 0 0           | 0.98    | 104,154   | 0.98   | 109,484   | 9364-Manager 2                      | 37.13 | 55.70 | 0.98   | 113,972   | 0.00   | 0            | 0.00    | 0          |
| 3.7   | 0 382,712     | 3.70    | 419,427   | 3.98   | 468,162   | 9365-Manager, Sr                    | 39.73 | 59.60 | 4.05   | 466,785   | 0.00   | 0            | 0.00    | 0          |
|       |               |         |           |        |           |                                     |       |       |        |           |        |              |         |            |

#### **COUNTY HUMAN SERVICES**

### 1505: Federal/State Program Fund

| FY17   | ADOPTED    | FY18   | ADOPTED    | FY19   | ADOPTED    |                          | Sal   | ary   | FY20 PROPOSED |            | FY20 APPROVED |          | FY20 ADOPTED |          |
|--------|------------|--------|------------|--------|------------|--------------------------|-------|-------|---------------|------------|---------------|----------|--------------|----------|
| FTE    | BASE AMT   | FTE    | BASE AMT   | FTE    | BASE AMT   | POSITION DETAIL          | MIN   | MAX   | FTE           | BASE AMT   | FTE           | BASE AMT | FTE          | BASE AMT |
| 0.00   | 0          | 0.27   | 31,256     | 0.00   | 0          | 9601-Division Director 1 | 42.91 | 64.37 | 0.00          | 0          | 0.00          | 0        | 0.00         | 0        |
| 1.00   | 132,593    | 1.91   | 216,548    | 1.86   | 212,863    | 9602-Division Director 2 | 46.34 | 69.51 | 1.85          | 220,139    | 0.00          | 0        | 0.00         | 0        |
| 12.42  | 1,212,819  | 10.11  | 976,194    | 11.06  | 1,007,294  | 9615-Program Manager 1   | 34.45 | 53.19 | 11.06         | 1,136,554  | 0.00          | 0        | 0.00         | 0        |
| 0.00   | 0          | 0.00   | 52,075     | 0.00   | 20,457     | SALARY/ACTG ADJUSTMENTS  | N/A   | N/A   | 0.00          | 0          | 0.00          | 0        | 0.00         | 0        |
| 542.02 | 30,197,462 | 531.13 | 30,357,677 | 559.73 | 32,748,476 | TOTAL BUDGET             |       |       | 559.88        | 34,324,677 | 0.00          | 0        | 0.00         | 0        |

County Management FUND 1000: General Fund

| Y17 ACTUAL | FY18 ACTUAL | FY19 ADOPTED | FY19 REVISED | EXPENDITURE DETAIL  | FY20 PROPOSED | FY20 APPROVED | FY20 ADOPTE |
|------------|-------------|--------------|--------------|---|---------------|---------------|-------------|
| 1,087,537  | 0           | 0            | 0            | 60520 - Land - Expenditure                                | 0             | 0             |             |
| 26,888     | 25,979      | o            |              | 60550 - Capital Equipment - Expenditure                   | 0             | اً و          |             |
| 1,114,425  | 25,979      | 0            |              | TOTAL Capital Outlay                                      | 0             | 0             |             |
| 0          | 0           | 0            | 0            | 60150 - County Match & Sharing                            | 0             | 0             |             |
| 0          | 1,326       | 0            | 0            | 60155 - Direct Client Assistance                          | 0             | 0             |             |
| 5,279,050  | 452,543     | 565,144      | 565,144      | 60160 - Pass-Through & Program Support                    | 1,353,874     | 0             |             |
| 2,022,755  | 2,410,026   | 2,898,943    | 2,991,864    | 60170 - Professional Services                             | 2,831,775     | 0             |             |
| 7,301,804  | 2,863,896   | 3,464,087    | 3,557,008    | TOTAL Contractual Services                                | 4,185,649     | 0             |             |
| 68,487     | 0           | 0            |              | 60490 - Principal   | 0             | 0             |             |
| 1,513      | 121         | 0            | 0            | 60500 - Interest Expense                                  | 0             | 0             |             |
| 70,000     | 121         | 0            | 0            | TOTAL Debt Service  | 0             | 0             |             |
| 0          | 0           | 0            | 0            | 60350 - Indirect Expense                                  | 0             | 0             |             |
| 106,713    | 131,515     | 146,107      | 146,107      | 60370 - Internal Service Telecommunications               | 154,160       | 0             |             |
| 2,414,682  | 2,753,511   | 3,166,880    | 3,166,880    | 60380 - Internal Service Data Processing                  | 3,321,800     | 0             |             |
| 17,933     | 18,478      | 16,638       | •            | 60410 - Internal Service Fleet Services                   | 24,199        | 0             |             |
| 1,684,906  | 1,740,705   | 1,890,388    | 1,835,286    | 60430 - Internal Service Facilities & Property Management | 1,852,756     | 0             |             |
| 0          | 0           | 0            | 55,102       | 60432 - Internal Service Enhanced Building Services       | 68,844        | 0             |             |
| 0          | 0           | 0            | 193,888      | 60435 - Internal Service Facilities Service Requests      | 184,000       | 0             |             |
| 9,144      | 5,418       | 0            | 0            | 60440 - Internal Service Other                            | 0             | 0             |             |
| 333,853    | 321,459     | 322,727      | 322,727      | 60460 - Internal Service Distribution & Records           | 342,190       | 0             |             |
| 0          | 0           | 0            |              | 6O355 - Dept Indirect                                     | 0             | 0             |             |
| 99         | 0           | 0            |              | 93007 - Assess Int Svc Expenses                           | 0             | 0             |             |
| 1,681,541  | 250,197     | 0            |              | 95430 - Settle Bldg Mgmt Svc                              | 0             | 0             |             |
| 6,248,871  | 5,221,283   | 5,542,740    | 5,736,628    | TOTAL Internal Services                                   | 5,947,949     | 0             |             |
| 135,088    | 141,079     | 171,917      | 0            | 60180 - Printing  | 0             | 0             |             |
| 3,135      | 1,947       | 10,000       | 10,000       | 60190 - Utilities   | 3,000         | 0             |             |
| 13,142     | 16,298      | 13,583       | 13,583       | 60200 - Communications                                    | 23,963        | 0             |             |
| 3,731      | 11,603      | 0            | ,            | 60210 - Rentals   | 73,555        | 0             |             |
| 16,895     | 31,557      | 244,393      | 50,505       | 60220 - Repairs & Maintenance                             | 48,094        | 0             |             |
| 5,999      | 9,620       | 9,330        | 0            | 60230 - Postage   | 0             | 0             |             |
| 350,490    | 290,761     | 376,301      | 347,469      | 60240 - Supplies  | 391,240       | 0             |             |
| 0          | 0           | 0            | 0            | 60246 - Medical & Dental Supplies                         | 0             | 0             |             |
| 0          | 0           | 0            |              | 60250 - Food  | 10,000        | 0             |             |
| 158,237    | 141,609     | 221,080      | 221,080      | 60260 - Training & Non-Local Travel                       | 326,194       | 0             |             |
| 61,575     | 52,106      | 100,392      | •            | 60270 - Local Travel                                      | 65,836        | 0             |             |
| 367,295    | 577,569     | 656,758      | 656,758      | 60290 - Software, Subscription Computing, Maintenance     | 732,418       | 0             |             |
| 0          | 0           | 0            | 0            | 60310 - Pharmaceuticals                                   | 0             | 0             |             |
| 230        | 82,240      | 0            |              | 60330 - Claims Paid                                       | 0             | 0             |             |
| 106,822    | 104,355     | 137,667      |              | 60340 - Dues & Subscriptions                              | 161,471       | 0             |             |
| 1          | 175         | 0            | 0            | 60660 - Goods Issue                                       | 0             | 0             |             |

County Management FUND 1000: General Fund

| FY17 ACTUAL | FY18 ACTUAL | FY19 ADOPTED | FY19 REVISED | EXPENDITURE DETAIL            | FY20 PROPOSED | FY20 APPROVED | FY20 ADOPTED |
|-------------|-------------|--------------|--------------|-------------------------------|---------------|---------------|--------------|
| -2,270      | -962        | 0            | 0            | 60680 - Cash Discounts Taken  | 0             | 0             | 0            |
| 240         | 275         | 0            | 0            | 92002 - Equipment Use         | 0             | 0             | 0            |
| 1,755       | 1,576       | 0            | 0            | 93001 - Assess Matrl & Svcs   | 0             | 0             | 0            |
| 1,222,366   | 1,461,809   | 1,941,421    | 1,612,630    | TOTAL Materials & Supplies    | 1,835,771     | 0             | 0            |
| 14,543,325  | 15,617,788  | 17,195,475   | 17,259,435   | 60000 - Permanent             | 19,543,598    | 0             | 0            |
| 314,280     | 418,070     | 899,098      | 870,885      | 60100 - Temporary             | 993,434       | 0             | 0            |
| 42,548      | 99,835      | 27,650       | 12,150       | 60110 - Overtime              | 81,916        | 0             | 0            |
| 35,553      | 31,746      | 0            | 0            | 60120 - Premium               | 0             | 0             | 0            |
| 4,800,244   | 5,217,819   | 6,143,682    | 6,161,031    | 60130 - Salary Related        | 7,319,834     | 0             | 0            |
| 39,999      | 79,016      | 191,985      | 191,985      | 60135 - Non Base Fringe       | 256,120       | 0             | 0            |
| 4,256,708   | 4,548,536   | 5,029,540    | 5,033,926    | 60140 - Insurance Benefits    | 5,493,186     | 0             | 0            |
| 10,306      | 24,298      | 206,701      | 206,701      | 60145 - Non Base Insurance    | 154,874       | 0             | 0            |
| 120,708     | 416         | 0            | 0            | 90001 - ATYP Posting (CATS)   | 0             | 0             | 0            |
| -195        | 0           | 0            | 0            | 90002 - ATYP On Call (CATS)   | 0             | 0             | 0            |
| -99         | 0           | 0            | 0            | 93002 - Assess Labor          | 0             | 0             | 0            |
| 0           | 315,332     | 0            | 0            | 95200 - ATYP Clean Up (Cent)  | 0             | 0             | 0            |
| 24,163,378  | 26,352,855  | 29,694,131   | 29,736,113   | TOTAL Personnel               | 33,842,962    | 0             | 0            |
| 40,120,844  | 35,925,942  | 40,642,379   | 40,642,379   | TOTAL FUND 1000: General Fund | 45,812,331    | 0             | 0            |

|       | I WANAGE  |       |           |       |           | 1                                      |       |       |        |           |        |          |      | enerai Fund |
|-------|-----------|-------|-----------|-------|-----------|--|-------|-------|--------|-----------|--------|----------|------|-------------|
| FY17  | ADOPTED   | FY18  | ADOPTED   | FY19  | ADOPTED   |  | Sal   | lary  | FY20 F | PROPOSED  | FY20 / | APPROVED | FY20 | ADOPTED     |
| FTE   | BASE AMT  | FTE   | BASE AMT  | FTE   | BASE AMT  | POSITION DETAIL                        | MIN   | MAX   | FTE    | BASE AMT  | FTE    | BASE AMT | FTE  | BASE AMT    |
| 4.50  | 157,332   | 3.50  | 132,217   | 2.50  | 98,044    | 6001-Office Assistant 2                | 18.47 | 22.57 | 2.50   | 106,033   | 0.00   | 0        | 0.00 | 0           |
| 1.00  | 41,133    | 1.00  | 44,226    | 1.50  | 67,752    | 6002-Office Assistant/Sr               | 21.30 | 26.08 | 0.50   | 23,029    | 0.00   | 0        | 0.00 | 0           |
| 0.00  | 0         | 0.00  | 0         | 1.00  | 60,152    | 6005-Executive Specialist              | 24.62 | 30.16 | 1.00   | 55,336    | 0.00   | 0        | 0.00 | 0           |
| 3.00  | 187,256   | 3.00  | 194,393   | 3.00  | 202,978   | 6015-Contract Specialist               | 28.45 | 34.90 | 1.00   | 59,631    | 0.00   | 0        | 0.00 | 0           |
| 2.00  | 115,011   | 2.00  | 129,883   | 2.00  | 137,356   | 6021-Program Specialist                | 28.45 | 34.90 | 2.50   | 179,376   | 0.00   | 0        | 0.00 | 0           |
| 1.00  | 55,675    | 1.00  | 56,376    | 1.00  | 49,361    | 6025-A&T Collection Specialist         | 23.94 | 29.26 | 1.00   | 57,488    | 0.00   | 0        | 0.00 | 0           |
| 2.00  | 118,248   | 1.00  | 61,811    | 1.00  | 69,890    | 6026-Budget Analyst                    | 33.84 | 41.65 | 1.00   | 75,433    | 0.00   | 0        | 0.00 | 0           |
| 1.00  | 41,439    | 1.00  | 48,302    | 1.00  | 51,859    | 6027-Finance Technician                | 21.30 | 26.08 | 0.00   | 0         | 0.00   | 0        | 0.00 | 0           |
| 11.00 | 557,942   | 7.00  | 351,055   | 7.00  | 383,692   | 6029-Finance Specialist 1              | 25.34 | 31.03 | 2.00   | 122,527   | 0.00   | 0        | 0.00 | 0           |
| 9.00  | 535,099   | 14.50 | 869,637   | 13.50 | 872,705   | 6030-Finance Specialist 2              | 29.26 | 35.90 | 12.50  | 837,992   | 0.00   | 0        | 0.00 | 0           |
| 2.00  | 140,604   | 3.00  | 220,222   | 3.00  | 235,994   | 6031-Contract Specialist/Sr            | 33.84 | 41.65 | 5.00   | 380,197   | 0.00   | 0        | 0.00 | 0           |
| 9.00  | 575,287   | 9.00  | 569,423   | 10.00 | 733,618   | 6032-Finance Specialist/Sr             | 34.90 | 42.90 | 16.00  | 1,228,139 | 0.00   | 0        | 0.00 | 0           |
| 0.95  | 62,762    | 0.95  | 65,430    | 0.95  | 68,139    | 6033-Administrative Analyst            | 29.26 | 35.90 | 0.90   | 67,722    | 0.00   | 0        | 0.00 | 0           |
| 40.00 | 2,407,377 | 40.00 | 2,477,095 | 35.00 | 2,386,265 | 6042-Property Appraiser 2              | 31.94 | 39.26 | 35.00  | 2,540,768 | 0.00   | 0        | 0.00 | 0           |
| 2.00  | 136,995   | 0.00  | 0         | 0.00  | 0         | 6044-Industrial Appraiser              | 34.90 | 42.90 | 0.00   | 0         | 0.00   | 0        | 0.00 | 0           |
| 0.00  | 0         | 2.00  | 149,653   | 7.00  | 534,700   | 6044-Property Appraiser 3              | 34.90 | 42.90 | 7.00   | 557,662   | 0.00   | 0        | 0.00 | 0           |
| 4.00  | 260,528   | 5.00  | 324,633   | 5.00  | 325,054   | 6045-Tax Exemption Specialist          | 29.26 | 35.90 | 5.00   | 328,080   | 0.00   | 0        | 0.00 | 0           |
| 3.00  | 151,530   | 3.00  | 158,207   | 4.00  | 217,737   | 6051-Property Appraiser 1              | 26.08 | 31.94 | 8.00   | 453,820   | 0.00   | 0        | 0.00 | 0           |
| 1.00  | 55,675    | 1.00  | 56,376    | 0.00  | 0         | 6054-Administrative Assistant          | N/A   | N/A   | 0.00   | 0         | 0.00   | 0        | 0.00 | 0           |
| 0.00  | 0         | 0.00  | 0         | 0.00  | 0         | 6055-Business Analyst/Sr               | 46.93 | 57.68 | 4.00   | 393,420   | 0.00   | 0        | 0.00 | 0           |
| 1.00  | 62,250    | 1.00  | 56,376    | 1.00  | 67,310    | 6073-Data Analyst                      | 29.26 | 35.90 | 2.00   | 132,462   | 0.00   | 0        | 0.00 | 0           |
| 1.00  | 54,120    | 1.00  | 54,802    | 1.00  | 60,597    | 6081-GIS Technician                    | 26.08 | 31.94 | 0.00   | 0         | 0.00   | 0        | 0.00 | 0           |
| 2.00  | 115,871   | 2.00  | 118,951   | 2.00  | 133,929   | 6082-GIS Technician Senior             | 29.26 | 35.90 | 2.00   | 137,831   | 0.00   | 0        | 0.00 | 0           |
| 5.00  | 348,238   | 5.00  | 347,791   | 5.00  | 341,955   | 6111-Procurement Analyst/Sr            | 31.03 | 38.11 | 5.00   | 352,900   | 0.00   | 0        | 0.00 | 0           |
| 4.00  | 218,865   | 3.00  | 171,498   | 3.00  | 177,021   | 6112-Procurement Analyst               | 27.62 | 33.84 | 3.00   | 186,159   | 0.00   | 0        | 0.00 | 0           |
| 1.00  | 81,837    | 1.00  | 82,868    | 1.00  | 85,742    | 6114-Property Management Specialist/Sr | 34.90 | 42.90 | 1.00   | 89,918    | 0.00   | 0        | 0.00 | 0           |
| 25.00 | 1,167,093 | 25.00 | 1,176,031 | 25.00 | 1,210,290 | 6450-A&T Technician 1                  | 21.30 | 26.08 | 25.00  | 1,295,873 | 0.00   | 0        | 0.00 | 0           |
| 19.00 | 999,651   | 19.00 | 996,836   | 18.00 | 974,191   | 6451-A&T Technician 2                  | 23.25 | 28.45 | 18.00  | 1,042,084 | 0.00   | 0        | 0.00 | 0           |
| 7.00  | 543,930   | 8.00  | 613,380   | 7.00  | 559,009   | 6456-Data Analyst/Sr                   | 34.90 | 42.90 | 8.00   | 672,849   | 0.00   | 0        | 0.00 | 0           |
| 0.00  | 0         | 1.00  | 76,988    | 1.00  | 79,644    | 9005-Administrative Analyst, Senior    | 28.33 | 42.49 | 1.00   | 87,958    | 0.00   | 0        | 0.00 | 0           |
| 2.00  | 137,358   | 2.00  | 129,699   | 2.00  | 138,198   | 9006-Administrative Analyst            | 26.48 | 39.71 | 1.00   | 75,173    | 0.00   | 0        | 0.00 | 0           |
| 1.00  | 44,219    | 1.00  | 44,949    | 1.00  | 46,500    | 9011-Office Assist 2/NR                | 17.17 | 24.04 | 1.00   | 50,204    | 0.00   | 0        | 0.00 | 0           |

|      | ADOPTED  | 1    | ADOPTED  | EV10 | ADOPTED  | 1   | Sal   | ary    | EV20 | PROPOSED | EV20 | APPROVED |      | ADOPTED  |
|------|----------|------|----------|------|----------|---|-------|--------|------|----------|------|----------|------|----------|
|      |          |      |          |      |          |   |       | -      |      |          |      |          |      |          |
|      | BASE AMT |      | BASE AMT |      | BASE AMT |   | MIN   | MAX    |      | BASE AMT |      | BASE AMT |      | BASE AMT |
| 4.00 | 271,723  | 3.00 | 208,394  | 3.00 | 201,630  | 9025-Operations Supervisor                  | 25.72 | 36.01  | 3.00 | 205,130  | 0.00 | 0        | 0.00 | 0        |
| 1.00 |          | 1.00 | 80,999   | 2.00 | 172,264  | 9043-Research/Evaluation Analyst, Senior Nr | 34.70 | 52.05  | 2.00 | 186,734  | 0.00 | 0        | 0.00 | 0        |
| 1.60 | 94,970   | 1.60 | 96,538   | 1.00 | 62,417   | 9061-Human Resources Technician             | 22.23 | 31.12  | 1.00 | 53,195   | 0.00 | 0        | 0.00 |          |
| 1.00 | 58,092   | 1.00 | 60,819   | 1.00 | 64,806   | 9080-Human Resources Analyst 1              | 25.77 | 36.08  | 1.00 | 69,487   | 0.00 | 0        | 0.00 | 0        |
| 3.00 | 237,035  | 5.00 | 415,902  | 5.00 | 420,066  | 9335-Finance Supervisor                     | 32.43 | 48.65  | 4.00 | 359,852  | 0.00 | 0        | 0.00 | 0        |
| 7.00 | 717,739  | 5.00 | 540,399  | 5.00 | 565,051  | 9336-Finance Manager                        | 39.73 | 59.60  | 5.00 | 566,014  | 0.00 | 0        | 0.00 | 0        |
| 1.00 | 68,826   | 1.00 | 64,244   | 1.00 | 78,685   | 9337-Payroll Specialist                     | 25.77 | 36.08  | 1.00 | 53,816   | 0.00 | 0        | 0.00 | 0        |
| 0.90 | 86,935   | 0.90 | 101,938  | 0.90 | 108,618  | 9338-Finance Manager, Sr                    | 46.34 | 69.51  | 1.90 | 240,904  | 0.00 | 0        | 0.00 | 0        |
| 9.00 | 713,042  | 9.00 | 699,246  | 9.00 | 735,318  | 9361-Program Supervisor                     | 29.77 | 45.94  | 8.00 | 718,801  | 0.00 | 0        | 0.00 | 0        |
| 0.00 |          | 0.00 | 0        | 0.00 | 0        | 9365-Manager, Sr                            | 39.73 | 59.60  | 0.00 | 0        | 0.00 | 0        | 0.00 | 0        |
| 1.00 | 156,129  | 1.00 | 142,179  | 1.00 | 151,495  | 9605-County Assessor                        | 51.98 | 83.16  | 1.00 | 162,438  | 0.00 | 0        | 0.00 | 0        |
| 2.00 | 191,669  | 2.00 | 193,553  | 3.00 | 262,721  | 9615-Program Manager 1                      | 34.45 | 53.19  | 3.00 | 307,334  | 0.00 | 0        | 0.00 | 0        |
| 1.00 | 120,553  | 1.00 | 120,687  | 1.00 | 128,593  | 9618-Deputy County Assessor                 | 42.91 | 64.37  | 1.00 | 128,502  | 0.00 | 0        | 0.00 | 0        |
| 1.00 | 146,871  | 0.00 | 0        | 0.00 | 0        | 9619-Deputy Director                        | 48.13 | 77.00  | 0.00 | 0        | 0.00 | 0        | 0.00 | 0        |
| 4.75 | 547,108  | 4.75 | 566,254  | 5.75 | 683,291  | 9621-Human Resources Manager 2              | 42.91 | 64.37  | 5.75 | 717,679  | 0.00 | 0        | 0.00 | 0        |
| 2.00 | 209,586  | 2.00 | 215,031  | 2.00 | 227,031  | 9630-Chief Appraiser                        | 39.73 | 59.60  | 2.00 | 223,905  | 0.00 | 0        | 0.00 | 0        |
| 1.00 | 56,434   | 0.00 | 0        | 0.00 | 0        | 9634-Administrative Specialist/Nr           | 24.09 | 33.72  | 0.00 | 0        | 0.00 | 0        | 0.00 | 0        |
| 0.63 | 107,926  | 0.63 | 118,592  | 0.63 | 124,841  | 9668-Human Resources Director               | 61.75 | 98.80  | 0.63 | 129,960  | 0.00 | 0        | 0.00 | 0        |
| 0.85 | 115,913  | 0.85 | 121,356  | 0.85 | 129,308  | 9669-Human Resources Manager, Senior        | 48.13 | 77.00  | 1.85 | 237,147  | 0.00 | 0        | 0.00 | 0        |
| 1.00 | 70,026   | 1.00 | 73,314   | 1.00 | 72,997   | 9670-Human Resources Analyst 2              | 28.33 | 42.49  | 1.00 | 78,270   | 0.00 | 0        | 0.00 | 0        |
| 1.00 | 91,342   | 1.00 | 93,523   | 1.00 | 96,749   | 9710-Management Assistant                   | 34.45 | 48.24  | 1.00 | 100,716  | 0.00 | 0        | 0.00 | 0        |
| 5.00 | 499,581  | 5.00 | 517,649  | 4.00 | 397,006  | 9715-Human Resources Manager 1              | 37.13 | 55.70  | 9.80 | 897,082  | 0.00 | 0        | 0.00 | 0        |
| 0.00 | 0        | 1.00 | 76,686   | 1.00 | 79,644   | 9720-Operations Administrator               | 28.36 | 39.71  | 1.00 | 82,909   | 0.00 | 0        | 0.00 | 0        |
| 5.00 | 387,190  | 5.00 | 398,329  | 5.00 | 440,409  | 9730-Budget Analyst, Senior                 | 34.70 | 52.05  | 5.00 | 484,681  | 0.00 | 0        | 0.00 | 0        |
| 1.00 | 113,676  | 1.00 | 81,832   | 1.00 | 91,561   | 9731-Economist                              | 42.91 | 64.36  | 1.00 | 103,084  | 0.00 | 0        | 0.00 | 0        |
| 2.00 | 192,615  | 2.00 | 164,993  | 2.00 | 186,730  | 9734-Budget Analyst/Principal               | 39.73 | 59.60  | 2.00 | 194,589  | 0.00 | 0        | 0.00 | 0        |
| 4.00 | 323,955  | 4.00 | 331,275  | 4.00 | 355,393  | 9748-Human Resources Analyst, Senior        | 32.43 | 48.65  | 6.00 | 479,597  | 0.00 | 0        | 0.00 | 0        |
| 0.00 | 0        | 1.00 | 71,995   | 1.00 | 95,386   | 9807-Investment Officer                     | 37.13 | 55.70  | 1.00 | 102,276  | 0.00 | 0        | 0.00 | 0        |
| 0.00 | 0        | 1.00 | 147,444  | 1.00 | 154,445  | 9808-Budget Director                        | 48.13 | 77.00  | 1.00 | 160,777  | 0.00 | 0        | 0.00 | 0        |
| 1.00 | 117,776  | 1.00 | 142,431  | 1.00 | 151,764  | 9809-Capital Planning Director              | 48.13 | 77.00  | 0.00 | 0        | 0.00 | 0        | 0.00 | 0        |
| 0.80 | 127,990  | 0.80 | 134,001  | 0.80 | 142,782  | 9810-Chief Financial Officer                | 61.75 | 98.80  | 0.75 | 143,527  | 0.00 | 0        | 0.00 | 0        |
| 1.00 | 167,313  | 1.00 | 175,170  | 1.00 | 186,648  | 9812-Dept Director Principal/COO            | 67.92 | 108.67 | 1.00 | 200,131  | 0.00 | 0        | 0.00 | 0        |

### COUNTY MANAGEMENT 1000: General Fund

| FY17 | ADOPTED  | FY18 | ADOPTED  | FY19 | ADOPTED  |                         | Sal | ary     | FY20 PROPOSED |          | FY20 APPROVED |          | FY20 ADOPTED |          |
|------|----------|------|----------|------|----------|-------------------------|-----|---------|---------------|----------|---------------|----------|--------------|----------|
| FTE  | BASE AMT | FTE  | BASE AMT | FTE  | BASE AMT | POSITION DETAIL         | MIN | MIN MAX |               | BASE AMT | FTE           | BASE AMT | FTE          | BASE AMT |
| 0.00 | 163,815  | 0.00 | 189,973  | 0.00 | 258,144  | SALARY/ACTG ADJUSTMENTS | N/A | N/A     | 0.00          | 564,997  | 0.00          | 0        | 0.00         | 0        |

228.98 15,604,267 231.48 16,123,854 231.38 17,195,475 TOTAL BUDGET 244.58 19,543,598 0.00 0 0.00 0

County Management FUND 1504: Recreation Fund

| FY17 ACTUAL | FY18 ACTUAL | FY19 ADOPTED | FY19 REVISED | EXPENDITURE DETAIL                     | FY20 PROPOSED | FY20 APPROVED | FY20 ADOPTED |
|-------------|-------------|--------------|--------------|--|---------------|---------------|--------------|
| 38,284      | 32,174      | 50,000       | 50,000       | 60160 - Pass-Through & Program Support | 50,000        | 0             | 0            |
| 185         | 0           | 0            | 0            | 60170 - Professional Services          | 0             | 0             | 0            |
| 38,469      | 32,174      | 50,000       | 50,000       | TOTAL Contractual Services             | 50,000        | 0             | 0            |
| 0           | 0           | 1,400        | 1,400        | 60350 - Indirect Expense               | 1,400         | 0             | 0            |
| 0           | 0           | 1,400        | 1,400        | TOTAL Internal Services                | 1,400         | 0             | 0            |
| 38,469      | 32,174      | 51,400       | 51,400       | TOTAL FUND 1504: Recreation Fund       | 51,400        | 0             | 0            |

County Management FUND 1519: Video Lottery Fund

| FY17 ACTUAL | FY18 ACTUAL | FY19 ADOPTED | FY19 REVISED | EXPENDITURE DETAIL                                       | FY20 PROPOSED | FY20 APPROVED | FY20 ADOPTED |
|-------------|-------------|--------------|--------------|--|---------------|---------------|--------------|
| 0           | 0           | 4,374        | 4,374        | 60170 - Professional Services                            | 0             | 0             | 0            |
| 0           | 0           | 4,374        | 4,374        | TOTAL Contractual Services                               | 0             | 0             | 0            |
| 219         | 0           | 0            | 0            | 60370 - Internal Service Telecommunications              | 0             | 0             | 0            |
| 7,823       | 8,792       | 10,016       | 10,016       | 60380 - Internal Service Data Processing                 | 0             | 0             | 0            |
| 125         | 59          | 0            | 0            | 60410 - Internal Service Fleet Services                  | 0             | 0             | 0            |
| 8,167       | 8,851       | 10,016       | 10,016       | TOTAL Internal Services                                  | 0             | 0             | 0            |
| 595         | 480         | 780          | 780          | 60200 - Communications                                   | 0             | 0             | 0            |
| 0           | 0           | 100          | 100          | 60220 - Repairs & Maintenance                            | 0             | 0             | 0            |
| 0           | 0           | 200          | 200          | 60240 - Supplies   | 0             | 0             | 0            |
| 0           | 0           | 700          | 700          | 60260 - Training & Non-Local Travel                      | 0             | 0             | 0            |
| 0           | 0           | 225          | 225          | 60270 - Local Travel                                     | 0             | 0             | 0            |
| 341         | 0           | 0            | 0            | 60290 - Software, Subscription Computing,<br>Maintenance | 0             | 0             | 0            |
| 28,550      | 32,055      | 30,000       | 30,000       | 60340 - Dues & Subscriptions                             | 0             | 0             | 0            |
| 29,486      | 32,535      | 32,005       | 32,005       | TOTAL Materials & Supplies                               | 0             | 0             | 0            |
| 59,895      | 79,583      | 90,950       | 90,950       | 60000 - Permanent  | 0             | 0             | 0            |
| 18,498      | 25,426      | 29,832       | 29,832       | 60130 - Salary Related                                   | 0             | 0             | 0            |
| 19,323      | 19,102      | 22,844       | 22,844       | 60140 - Insurance Benefits                               | 0             | 0             | 0            |
| 97,715      | 124,111     | 143,626      | 143,626      | TOTAL Personnel  | 0             | 0             | 0            |
| 135,368     | 165,498     | 190,021      | 190,021      | TOTAL FUND 1519: Video Lottery Fund                      | 0             | 0             | 0            |

# COUNTY MANAGEMENT 1519: Video Lottery Fund

| FY17 | ADOPTED  | FY18 | ADOPTED  | FY19 | ADOPTED  |                                   | Sal   | lary  | FY20 | PROPOSED | FY20 | APPROVED | FY20 | ADOPTED  |
|------|----------|------|----------|------|----------|-----------------------------------|-------|-------|------|----------|------|----------|------|----------|
| FTE  | BASE AMT | FTE  | BASE AMT | FTE  | BASE AMT | POSITION DETAIL                   | MIN   | MAX   | FTE  | BASE AMT | FTE  | BASE AMT | FTE  | BASE AMT |
| 1.00 | 86,807   | 1.00 | 87,902   | 1.00 | 90,950   | 6052-Economic Development Analyst | 36.97 | 45.51 | 0.00 | 0        | 0.00 | 0        | 0.00 | 0        |
| 1.00 | 86 807   | 1 00 | 87 902   | 1 00 | 90 950   | TOTAL BUDGET                      |       |       | 0.00 | 0        | 0.00 | 0        | 0.00 |          |

# **County Management**

| FY17 ACTUAL | FY18 ACTUAL | FY19 ADOPTED | FY19 REVISED | EXPENDITURE DETAIL                                | FY20 PROPOSED | FY20 APPROVED | FY20 ADOPTED |
|-------------|-------------|--------------|--------------|---|---------------|---------------|--------------|
| 0           | 0           | 2,128        | 2,128        | 60240 - Supplies                                  | 2,128         | 0             | 0            |
| 0           | 0           | 1,064        | 1,064        | 60260 - Training & Non-Local Travel               | 1,064         | 0             | 0            |
| 0           | 0           | 608          | 608          | 60340 - Dues & Subscriptions                      | 608           | 0             | 0            |
| 0           | 0           | 3,800        | 3,800        | TOTAL Materials & Supplies                        | 3,800         | 0             | 0            |
| О           | 3,744       | 46,508       | 46,508       | 60000 - Permanent                                 | 33,076        | 0             | 0            |
| 0           | 0           | 0            | 0            | 60110 - Overtime                                  | 0             | 0             | 0            |
| 0           | 1,369       | 15,255       | 15,255       | 60130 - Salary Related                            | 11,626        | 0             | 0            |
| 0           | 1,243       | 15,813       | 15,813       | 60140 - Insurance Benefits                        | 10,739        | 0             | 0            |
| 0           | 6,356       | 77,576       | 77,576       | TOTAL Personnel                                   | 55,441        | 0             | 0            |
| 0           | 6,356       | 81,376       | 81,376       | TOTAL FUND 2500: Downtown Courthouse Capital Fund | 59,241        | 0             | 0            |

#### **COUNTY MANAGEMENT**

2500: Downtown Courthouse Capital Fund

| FY17 / | ADOPTED  | FY18 | ADOPTED  | FY19 | ADOPTED  |                         | Sal   | ary   | FY20 I | PROPOSED | FY20 / | APPROVED | FY20 | ADOPTED  |
|--------|----------|------|----------|------|----------|-------------------------|-------|-------|--------|----------|--------|----------|------|----------|
| FTE    | BASE AMT | FTE  | BASE AMT | FTE  | BASE AMT | POSITION DETAIL         | MIN   | MAX   | FTE    | BASE AMT | FTE    | BASE AMT | FTE  | BASE AMT |
| 0.00   | 0        | 0.76 | 41,650   | 0.76 | 46,508   | 6021-Program Specialist | 28.45 | 34.90 | 0.50   | 33,076   | 0.00   | 0        | 0.00 | 0        |
| 0.00   | 0        | 0.00 | 9,584    | 0.00 | 0        | SALARY/ACTG ADJUSTMENTS | N/A   | N/A   | 0.00   | 0        | 0.00   | 0        | 0.00 | 0        |
| 0.00   | 0        | 0.76 | 51 234   | 0.76 | 46 508   | TOTAL BUDGET            |       |       | 0.50   | 33 076   | 0.00   | 0        | 0.00 |          |

County Management FUND 2504: Financed Projects Fund

| FY17 ACTUAL | FY18 ACTUAL | FY19 ADOPTED | FY19 REVISED | EXPENDITURE DETAIL                                    | FY20 PROPOSED | FY20 APPROVED | FY20 ADOPTED |
|-------------|-------------|--------------|--------------|---|---------------|---------------|--------------|
| 157,238     | 1,335,069   | 1,822,737    | 1,822,737    | 60170 - Professional Services                         | 1,386,360     | 0             | 0            |
| 157,238     | 1,335,069   | 1,822,737    | 1,822,737    | TOTAL Contractual Services                            | 1,386,360     | 0             | 0            |
| 14,627      | 336,423     | 0            |              | 60290 - Software, Subscription Computing, Maintenance | 0             | 0             | 0            |
| 14,627      | 336,423     | 0            | 0            | TOTAL Materials & Supplies                            | 0             | 0             | 0            |
| 0           | 0           | 153,168      | 153,168      | 60100 - Temporary                                     | 0             | 0             | 0            |
| 0           | 0           | 42,139       | 42,139       | 60135 - Non Base Fringe                               | 0             | 0             | 0            |
| 0           | 0           | 25,224       | 25,224       | 60145 - Non Base Insurance                            | 0             | 0             | 0            |
| 150,315     | 315,332     | 0            | 0            | 90001 - ATYP Posting (CATS)                           | 0             | 0             | 0            |
| 0           | -315,332    | 0            | 0            | 95200 - ATYP Clean Up (Cent)                          | 0             | 0             | 0            |
| 150,315     | 0           | 220,531      | 220,531      | TOTAL Personnel                                       | 0             | 0             | 0            |
| 322,179     | 1,671,492   | 2,043,268    | 2,043,268    | TOTAL FUND 2504: Financed Projects Fund               | 1,386,360     | 0             | 0            |

## **County Management**

| FY17 ACTUAL | FY18 ACTUAL | FY19 ADOPTED | FY19 REVISED | EXPENDITURE DETAIL                                | FY20 PROPOSED | FY20 APPROVED | FY20 ADOPTED |
|-------------|-------------|--------------|--------------|---|---------------|---------------|--------------|
| 0           | 0           | 672          | 672          | 60240 - Supplies                                  | 0             | 0             | 0            |
| 0           | 0           | 336          | 336          | 60260 - Training & Non-Local Travel               | 0             | 0             | 0            |
| 0           | 0           | 192          | 192          | 60340 - Dues & Subscriptions                      | 0             | 0             | 0            |
| 0           | 0           | 1,200        | 1,200        | TOTAL Materials & Supplies                        | 0             | 0             | 0            |
| 0           | 4,675       | 14,687       | 14,687       | 60000 - Permanent                                 | 0             | 0             | 0            |
| 0           | 0           | 0            | 0            | 60110 - Overtime                                  | 0             | 0             | 0            |
| 0           | 1,712       | 4,817        | 4,817        | 60130 - Salary Related                            | 0             | 0             | 0            |
| 0           | 1,566       | 4,993        | 4,993        | 60140 - Insurance Benefits                        | 0             | 0             | 0            |
| 0           | 7,953       | 24,497       | 24,497       | TOTAL Personnel                                   | 0             | 0             | 0            |
| 0           | 7,953       | 25,697       | ,            | TOTAL FUND 2510: Health Headquarters Capital Fund | 0             | 0             | 0            |

#### **COUNTY MANAGEMENT**

#### 2510: Health Headquarters Capital Fund

| FY17 | ADOPTED  | FY18 | ADOPTED  | FY19 | ADOPTED  |                         | Sal   | lary  | FY20 I | PROPOSED | FY20 / | APPROVED | FY20 | ADOPTED  |
|------|----------|------|----------|------|----------|-------------------------|-------|-------|--------|----------|--------|----------|------|----------|
| FTE  | BASE AMT | FTE  | BASE AMT | FTE  | BASE AMT | POSITION DETAIL         | MIN   | MAX   | FTE    | BASE AMT | FTE    | BASE AMT | FTE  | BASE AMT |
| 0.00 | 0        | 0.24 | 13,153   | 0.24 | 14,687   | 6021-Program Specialist | 28.45 | 34.90 | 0.00   | 0        | 0.00   | 0        | 0.00 | 0        |
| 0.00 | 0        | 0.00 | 3,026    | 0.00 | 0        | SALARY/ACTG ADJUSTMENTS | N/A   | N/A   | 0.00   | 0        | 0.00   | 0        | 0.00 | 0        |
| 0.00 | 0        | 0.24 | 16,179   | 0.24 | 14.687   | TOTAL BUDGET            |       |       | 0.00   | 0        | 0.00   | 0        | 0.00 |          |

County Management FUND 2513: ERP Project Fund

| FY17 ACTUAL | FY18 ACTUAL | FY19 ADOPTED | FY19 REVISED | EXPENDITURE DETAIL                                       | FY20 PROPOSED | FY20 APPROVED | FY20 ADOPTED |
|-------------|-------------|--------------|--------------|--|---------------|---------------|--------------|
| 0           | 0           | 57,500       | 57,500       | 60170 - Professional Services                            | 0             | 0             | 0            |
| 0           | 0           | 57,500       | 57,500       | TOTAL Contractual Services                               | 0             | 0             | 0            |
| 0           | 0           | 1,000        | 1,000        | 60410 - Internal Service Fleet Services                  | 0             | 0             | 0            |
| 0           | 0           | 1,000        | 1,000        | TOTAL Internal Services                                  | 0             | 0             | 0            |
| 0           | 0           | 4,680        | 4,680        | 60200 - Communications                                   | 0             | 0             | 0            |
| 0           | 0           | 15,500       | 15,500       | 60240 - Supplies   | 0             | 0             | 0            |
| 0           | 0           | 40,000       | 40,000       | 60260 - Training & Non-Local Travel                      | 0             | 0             | 0            |
| 0           | 0           | 200          | 200          | 60270 - Local Travel                                     | 0             | 0             | 0            |
| 0           | 0           | 10,000       | 10,000       | 60290 - Software, Subscription Computing,<br>Maintenance | 0             | 0             | 0            |
| 0           | 0           | 4,000        | 4,000        | 60340 - Dues & Subscriptions                             | 0             | 0             | 0            |
| 0           | 0           | 74,380       | 74,380       | TOTAL Materials & Supplies                               | 0             | 0             | 0            |
| 0           | 0           | 655,387      | 652,295      | 60000 - Permanent  | 0             | 0             | 0            |
| 0           | 0           | 219,228      | 220,821      | 60130 - Salary Related                                   | 0             | 0             | 0            |
| 0           | 0           | 144,573      | 146,072      | 60140 - Insurance Benefits                               | 0             | 0             | 0            |
| 0           | 0           | 1,019,188    | 1,019,188    | TOTAL Personnel  | 0             | 0             | 0            |
| 0           | 0           | 1,152,068    | 1,152,068    | TOTAL FUND 2513: ERP Project Fund                        | 0             | 0             | 0            |

# COUNTY MANAGEMENT 2513: ERP Project Fund

| FY17 | ADOPTED  | FY18 | ADOPTED  | FY19 | ADOPTED  |                                      | Sa    | lary  | FY20 I | PROPOSED | FY20 | APPROVED | FY20 | ADOPTED  |
|------|----------|------|----------|------|----------|--------------------------------------|-------|-------|--------|----------|------|----------|------|----------|
| FTE  | BASE AMT | FTE  | BASE AMT | FTE  | BASE AMT | POSITION DETAIL                      | MIN   | MAX   | FTE    | BASE AMT | FTE  | BASE AMT | FTE  | BASE AMT |
| 0.00 | 0        | 0.00 | 0        | 2.00 | 187,521  | 6055-Business Analyst/Sr             | 46.93 | 57.68 | 0.00   | 0        | 0.00 | 0        | 0.00 | 0        |
| 0.00 | 0        | 0.00 | 0        | 0.00 | ) -1     | 6501-Business Process Consultant     | 35.90 | 44.20 | 0.00   | 0        | 0.00 | 0        | 0.00 | 0        |
| 0.00 | 0        | 0.00 | 0        | 0.50 | 43,033   | 9621-Human Resources Manager 2       | 42.91 | 64.37 | 0.00   | 0        | 0.00 | 0        | 0.00 | 0        |
| 0.00 | 0        | 0.00 | 0        | 1.50 | 111,717  | 9715-Human Resources Manager 1       | 37.13 | 55.70 | 0.00   | 0        | 0.00 | 0        | 0.00 | 0        |
| 0.00 | 0        | 0.00 | 0        | 2.00 | 130,104  | 9748-Human Resources Analyst, Senior | 32.43 | 48.65 | 0.00   | 0        | 0.00 | 0        | 0.00 | 0        |
| 0.00 | 0        | 0.00 | 0        | 0.00 | 183,013  | SALARY/ACTG ADJUSTMENTS              | N/A   | N/A   | 0.00   | 0        | 0.00 | 0        | 0.00 | 0        |
| 0.00 | 0        | 0.00 | 0        | 6.0  | 655,387  | TOTAL BUDGET                         |       |       | 0.00   | 0        | 0.00 | 0        | 0.00 | 0        |

| FY17 ACTUAL | FY18 ACTUAL | FY19 ADOPTED | FY19 REVISED | EXPENDITURE DETAIL   | FY20 PROPOSED | FY20 APPROVED | FY20 ADOPTED |
|-------------|-------------|--------------|--------------|--|---------------|---------------|--------------|
| 155,037     | 161,479     | 185,000      | 185,000      | 60150 - County Match & Sharing                               | 201,650       | 0             |              |
| 7,485       | 0           | 0            | 0            | 60160 - Pass-Through & Program Support                       | 0             | 0             |              |
| 1,836,650   | 1,799,206   | 1,832,610    |              | 60170 - Professional Services                                | 1,808,596     | 0             |              |
| 1,999,173   | 1,960,685   | 2,017,610    | 2,023,610    | TOTAL Contractual Services                                   | 2,010,246     | 0             |              |
| 12,911      | 12,947      | 18,427       | 18,427       | 60370 - Internal Service Telecommunications                  | 18,770        | 0             |              |
| 145,924     | 213,753     | 230,624      | 230,624      | 60380 - Internal Service Data Processing                     | 249,352       | 0             |              |
| 8,987       | 7,604       | 6,656        | 6,656        | 60410 - Internal Service Fleet Services                      | 6,897         | 0             |              |
| 284,344     | 294,222     | 363,239      | 352,850      | 60430 - Internal Service Facilities & Property<br>Management | 358,974       | 0             |              |
| 0           | 0           | 0            | 35,389       | 60432 - Internal Service Enhanced Building Services          | 12,270        | 0             |              |
| 0           | 0           | 0            | 6,820        | 60435 - Internal Service Facilities Service Requests         | 16,820        | 0             |              |
| 3,428       | 3,739       | 0            | 0            | 60440 - Internal Service Other                               | 0             | 0             |              |
| 16,554      | 21,040      | 37,562       | 37,562       | 60460 - Internal Service Distribution & Records              | 43,094        | 0             |              |
| 145,532     | 85,269      | 0            | 0            | 95430 - Settle Bldg Mgmt Svc                                 | 0             | 0             |              |
| 617,679     | 638,575     | 656,508      | 688,328      | TOTAL Internal Services                                      | 706,177       | 0             |              |
| 8,987       | 13,875      | 11,500       | 0            | 60180 - Printing   | 0             | 0             |              |
| 2,529       | 4,081       | 5,460        |              | 60200 - Communications                                       | 6,240         | 0             |              |
| 500         | 0           | 250          | 5,150        | 60210 - Rentals  | 2,734         | 0             |              |
| 3,775       | 6,524       | 50,540       | 18,720       | 60220 - Repairs & Maintenance                                | 33,200        | 0             |              |
| 205         | 633         | 550          |              | 60230 - Postage  | 0             | 0             |              |
| 96,370      | 126,377     | 100,625      | 101,775      | 60240 - Supplies   | 105,675       | 0             |              |
| 542         | 3,607       | 800          | 800          | 60246 - Medical & Dental Supplies                            | 800           | 0             |              |
| 28,724      | 25,272      | 45,630       | 45,630       | 60260 - Training & Non-Local Travel                          | 45,130        | 0             |              |
| 1,782,779   | 1,822,743   | 1,953,600    | 1,953,600    | 60270 - Local Travel   | 1,803,600     | 0             |              |
| 64,653,851  | 66,776,941  | 69,369,200   | 69,369,200   | 60280 - Insurance  | 73,151,973    | 0             |              |
| 29,424      | 103,286     | 211,936      | 211,936      | 60290 - Software, Subscription Computing,<br>Maintenance     | 176,732       | 0             |              |
| 5,163,447   | 0           | 0            | 0            | 60310 - Pharmaceuticals                                      | 0             | 0             |              |
| 21,140      | 5,488       | 1,000        | 1,000        | 60320 - Refunds  | 1,000         | 0             |              |
| 27,450,046  | 33,994,691  | 41,987,984   | 42,137,716   | 60330 - Claims Paid  | 44,080,804    | 0             |              |
| 6,622       | 8,031       | 11,855       | 11,855       | 60340 - Dues & Subscriptions                                 | 12,355        | 0             |              |
| -54,184     | -54,798     | 0            | 0            | 60680 - Cash Discounts Taken                                 | 0             | 0             |              |
| 5,038       | 4,203       | 0            | 0            | 93001 - Assess Matrl & Svcs                                  | 0             | 0             |              |
| 99,199,796  | 102,840,953 | 113,750,930  | 113,862,842  | TOTAL Materials & Supplies                                   | 119,420,243   | 0             |              |
| 1,812,363   | 1,815,667   | 2,051,795    |              | 60000 - Permanent  | 2,086,583     | 0             |              |
| 22,563      | 16,316      | 16,800       | 16,800       | 60100 - Temporary  | 99,913        | 0             |              |
| 246         | 2,195       | 0            | 0            | 60110 - Overtime   | 0             | 0             |              |
| 0           | 268         | 0            |              | 60120 - Premium  | 0             | 0             |              |
| 577,560     | 580,216     | 733,041      | 733,041      | 60130 - Salary Related                                       | 793,187       | 0             |              |
| 6,580       | 1,360       | 2,940        | 2,940        | 60135 - Non Base Fringe                                      | 0             | 0             |              |
| 450,002     | 466,021     | 525,845      | ,            | 60140 - Insurance Benefits                                   | 520,677       | 0             |              |
| 1,173,450   | 1,112,850   | 1,090,000    |              | 60141 - Insurance Benefits - Medical Credits/Refunds         | 1,090,000     | 0             |              |
| 486         | 313         | 648          | 648          | 60145 - Non Base Insurance                                   | 0             | 0             |              |

County Management FUND 3500: Risk Management Fund

| FY17 ACTUAL | FY18 ACTUAL | FY19 ADOPTED | FY19 REVISED | EXPENDITURE DETAIL                    | FY20 PROPOSED | FY20 APPROVED | FY20 ADOPTED |
|-------------|-------------|--------------|--------------|---------------------------------------|---------------|---------------|--------------|
| 302,978     | 306,939     | 0            | 0            | 90001 - ATYP Posting (CATS)           | 0             | 0             | 0            |
| 520         | 4,288       | 0            | 0            | 90002 - ATYP On Call (CATS)           | 0             | 0             | 0            |
| 0           | 0           | 0            | 0            | 92001 - Sheriff Office OT (CATS)      | 0             | 0             | 0            |
| 0           | 13,524      | 0            | 0            | 93002 - Assess Labor                  | 0             | 0             | 0            |
| 4,346,748   | 4,319,956   | 4,421,069    | 4,421,069    | TOTAL Personnel                       | 4,590,360     | 0             | 0            |
| 106,163,395 | 109,760,169 | 120,846,117  | 120,995,849  | TOTAL FUND 3500: Risk Management Fund | 126,727,026   | 0             | 0            |

# COUNTY MANAGEMENT 3500: Risk Management Fund

| FY17  | ADOPTED   | FY18  | ADOPTED   | FY19  | ADOPTED   |                                      | Sal   | ary   | FY20  | PROPOSED  | FY20 | APPROVED | FY20 | ADOPTED  |
|-------|-----------|-------|-----------|-------|-----------|--------------------------------------|-------|-------|-------|-----------|------|----------|------|----------|
| FTE   | BASE AMT  | FTE   | BASE AMT  | FTE   | BASE AMT  | POSITION DETAIL                      | MIN   | MAX   | FTE   | BASE AMT  | FTE  | BASE AMT | FTE  | BASE AMT |
| 1.00  | 44,974    | 1.00  | 40,726    | 1.50  | 64,922    | 6002-Office Assistant/Sr             | 21.30 | 26.08 | 0.50  | 23,029    | 0.00 | 0        | 0.00 | 0        |
| 0.05  | 3,303     | 0.05  | 3,444     | 0.05  | 3,586     | 6033-Administrative Analyst          | 29.26 | 35.90 | 0.10  | 7,525     | 0.00 | 0        | 0.00 | 0        |
| 1.00  | 45,353    | 1.00  | 50,132    | 1.00  | 47,516    | 6101-Human Resources Technician      | 23.94 | 29.26 | 1.00  | 56,144    | 0.00 | 0        | 0.00 | 0        |
| 1.00  | 74,897    | 1.00  | 75,841    | 1.00  | 78,471    | 6103-Human Resources Analyst 2       | 31.94 | 39.26 | 1.00  | 82,289    | 0.00 | 0        | 0.00 | 0        |
| 0.75  | 31,798    | 0.75  | 42,185    | 0.75  | 44,949    | 9061-Human Resources Technician      | 22.23 | 31.12 | 0.75  | 44,945    | 0.00 | 0        | 0.00 | 0        |
| 3.00  | 150,479   | 1.00  | 63,619    | 1.00  | 61,065    | 9080-Human Resources Analyst 1       | 25.77 | 36.08 | 1.00  | 61,631    | 0.00 | 0        | 0.00 | 0        |
| 0.10  | 9,659     | 0.10  | 11,326    | 0.10  | 12,069    | 9338-Finance Manager, Sr             | 46.34 | 69.51 | 0.10  | 12,940    | 0.00 | 0        | 0.00 | 0        |
| 2.25  | 265,894   | 2.25  | 276,682   | 2.25  | 290,427   | 9621-Human Resources Manager 2       | 42.91 | 64.37 | 2.25  | 302,389   | 0.00 | 0        | 0.00 | 0        |
| 0.37  | 63,385    | 0.37  | 69,649    | 0.37  | 73,319    | 9668-Human Resources Director        | 61.75 | 98.80 | 0.37  | 76,325    | 0.00 | 0        | 0.00 | 0        |
| 0.15  | 20,455    | 0.15  | 21,416    | 0.15  | 22,819    | 9669-Human Resources Manager, Senior | 48.13 | 77.00 | 0.15  | 24,117    | 0.00 | 0        | 0.00 | 0        |
| 5.00  | 351,864   | 6.00  | 423,928   | 6.00  | 451,238   | 9670-Human Resources Analyst 2       | 28.33 | 42.49 | 6.00  | 458,958   | 0.00 | 0        | 0.00 | 0        |
| 2.00  | 195,748   | 2.00  | 200,166   | 2.00  | 207,148   | 9715-Human Resources Manager 1       | 37.13 | 55.70 | 2.00  | 218,005   | 0.00 | 0        | 0.00 | 0        |
| 6.00  | 534,817   | 7.00  | 624,765   | 7.00  | 634,208   | 9748-Human Resources Analyst, Senior | 32.43 | 48.65 | 7.00  | 670,444   | 0.00 | 0        | 0.00 | 0        |
| 0.20  | 31,998    | 0.20  | 33,500    | 0.20  | 35,695    | 9810-Chief Financial Officer         | 61.75 | 98.80 | 0.25  | 47,842    | 0.00 | 0        | 0.00 | 0        |
| 0.00  | 35,452    | 0.00  | 20,885    | 0.00  | 24,363    | SALARY/ACTG ADJUSTMENTS              | N/A   | N/A   | 0.00  | 0         | 0.00 | 0        | 0.00 | 0        |
| 22.87 | 1.860.076 | 22.87 | 1.958.264 | 23.37 | 2.051.795 | TOTAL BUDGET                         |       |       | 22.47 | 2.086.583 | 0.00 | 0        | 0.00 | 0        |

District Attorney FUND 1000: General Fund

| FY17 ACTUAL | FY18 ACTUAL | FY19 ADOPTED | FY19 REVISED | EXPENDITURE DETAIL   | FY20 PROPOSED | FY20 APPROVED | FY20 ADOPTED |
|-------------|-------------|--------------|--------------|--|---------------|---------------|--------------|
| 20,641      | 15,322      | 40,000       | 40,000       | 60550 - Capital Equipment - Expenditure                      | 45,000        | 0             | 0            |
| 20,641      | 15,322      | 40,000       |              | TOTAL Capital Outlay   | 45,000        | 0             | 0            |
| О           | 750         | О            | 0            | 60155 - Direct Client Assistance                             | 0             | 0             | 0            |
| 373,474     | 366,496     | 311,217      | 326,847      | 60170 - Professional Services                                | 401,100       | 0             | 0            |
| 373,474     | 367,246     | 311,217      | 326,847      | TOTAL Contractual Services                                   | 401,100       | 0             | 0            |
| 69,672      | 101,207     | 114,525      | 114,525      | 60370 - Internal Service Telecommunications                  | 128,427       | 0             | 0            |
| 599,540     | 883,161     | 951,907      | 951,907      | 60380 - Internal Service Data Processing                     | 1,270,381     | 0             | 0            |
| 73,632      | 39,732      | 81,102       | 81,102       | 60410 - Internal Service Fleet Services                      | 76,272        | 0             | 0            |
| 972,669     | 1,188,253   | 1,335,624    | 1,322,346    | 60430 - Internal Service Facilities & Property<br>Management | 1,193,986     | 0             | 0            |
| 0           | 0           | 0            |              | 60432 - Internal Service Enhanced Building Services          | 19,939        | 0             | 0            |
| 0           | 0           | 0            | 11,000       | 60435 - Internal Service Facilities Service Requests         | 0             | 0             | 0            |
| 874         | 2,333       | 0            | 0            | 60440 - Internal Service Other                               | 0             | 0             | 0            |
| 257,368     | 314,209     | 288,897      | 288,897      | 60460 - Internal Service Distribution & Records              | 304,634       | 0             | 0            |
| 38,751      | 175,810     | 0            | 0            | 95430 - Settle Bldg Mgmt Svc                                 | 0             | 0             | 0            |
| 2,012,506   | 2,704,705   | 2,772,055    | 2,783,055    | TOTAL Internal Services                                      | 2,993,639     | 0             | 0            |
| 152,902     | 122,844     | 152,000      | 0            | 60180 - Printing   | 0             | 0             | 0            |
| 49,455      | 59,015      | 48,700       | 48,700       | 60200 - Communications                                       | 44,400        | 0             | 0            |
| 2,675       | 2,700       | 2,700        |              | 60210 - Rentals  | 123,200       | 0             | 0            |
| 4,541       | 4,287       | 15,900       | 4,900        | 60220 - Repairs & Maintenance                                | 7,250         | 0             | 0            |
| 2,847       | 4,220       | 4,000        |              | 60230 - Postage  | 0             | 0             | 0            |
| 265,766     | 198,425     | 238,920      | 238,920      | 60240 - Supplies   | 376,474       | 0             | 0            |
| 0           | 122         | 0            | 0            | 60246 - Medical & Dental Supplies                            | 0             | 0             | 0            |
| 38,792      | 27,638      | 47,500       | 47,500       | 60260 - Training & Non-Local Travel                          | 47,200        | 0             | 0            |
| 28,442      | 29,324      | 32,800       | 32,800       | 60270 - Local Travel   | 26,800        | 0             | 0            |
| 253,570     | 341,805     | 198,000      | 198,000      | 60290 - Software, Subscription Computing, Maintenance        | 165,000       | 0             | 0            |
| 107,844     | 115,372     | 113,800      | 113,800      | 60340 - Dues & Subscriptions                                 | 114,000       | 0             | 0            |
| 14          | 16          | 0            | 0            | 60660 - Goods Issue  | 0             | 0             | 0            |
| -3,401      | -11,146     | 0            |              | 60680 - Cash Discounts Taken                                 | 0             | 0             | 0            |
| 12          | 72          | 0            | 0            | 93001 - Assess Matrl & Svcs                                  | 0             | 0             | 0            |
| 903,460     | 894,694     | 854,320      | 827,690      | TOTAL Materials & Supplies                                   | 904,324       | 0             | 0            |
| 12,443,611  | 12,606,246  | 13,275,675   | 13,677,966   | 60000 - Permanent  | 14,541,489    | 0             | o            |
| 259,692     | 314,080     | 388,476      | 388,476      | 60100 - Temporary  | 402,226       | 0             | 0            |
| 11,589      | 28,338      | 0            | 0            | 60110 - Overtime   | 0             | 0             | 0            |
| 19,271      | 31,035      | 0            | 0            | 60120 - Premium  | 0             | 0             | 0            |
| 4,052,748   | 4,252,791   | 4,668,865    | 4,800,816    | 60130 - Salary Related                                       | 5,420,159     | 0             | 0            |
| 25,358      | 44,943      | 8,500        | 8,500        | 60135 - Non Base Fringe                                      | 72,015        | 0             | 0            |
| 3,200,349   | 3,227,355   | 3,406,742    | 3,434,379    | 60140 - Insurance Benefits                                   | 3,543,007     | 0             | 0            |
| 5,188       | 5,110       | 1,200        | ,            | 60145 - Non Base Insurance                                   | 70,482        | 0             | 0            |
| 21          | 74          | 0            |              | 90001 - ATYP Posting (CATS)                                  | 0             | 0             | 0            |
| 0           | 53          | 0            | 0            | 90002 - ATYP On Call (CATS)                                  | 0             | 0             | 0            |

District Attorney FUND 1000: General Fund

| FY17 ACTUAL | FY18 ACTUAL | FY19 ADOPTED | FY19 REVISED | EXPENDITURE DETAIL            | FY20 PROPOSED | FY20 APPROVED | FY20 ADOPTED |
|-------------|-------------|--------------|--------------|-------------------------------|---------------|---------------|--------------|
| 167,299     | 163,463     | 0            | 0            | 93002 - Assess Labor          | 0             | 0             | 0            |
| 20,185,125  | 20,673,487  | 21,749,458   | 22,311,337   | TOTAL Personnel               | 24,049,378    | 0             | 0            |
| 23,495,206  | 24,655,453  | 25,727,050   | 26,288,929   | TOTAL FUND 1000: General Fund | 28,393,441    | 0             | 0            |

|   | אוכוע | I ATTORNE | T     |           |       |           |                                     |       |       |        |           |        | 1        | .000: G | eneral Fund |  |
|---|-------|-----------|-------|-----------|-------|-----------|-------------------------------------|-------|-------|--------|-----------|--------|----------|---------|-------------|--|
|   | FY17  | ADOPTED   | FY18  | ADOPTED   | FY19  | ADOPTED   |                                     | Sal   | ary   | FY20 F | PROPOSED  | FY20 / | APPROVED | FY20    | ADOPTED     |  |
|   | FTE   | BASE AMT  | FTE   | BASE AMT  | FTE   | BASE AMT  | POSITION DETAIL                     | MIN   | MAX   | FTE    | BASE AMT  | FTE    | BASE AMT | FTE     | BASE AMT    |  |
| İ | 1.00  | 57,116    | 1.00  | 58,056    | 1.00  | 60,058    | 5053-District Attorney              | N/A   | N/A   | 1.00   | 62,521    | 0.00   | 0        | 0.00    | 0           |  |
|   | 1.00  | 36,791    | 1.00  | 37,254    | 1.00  | 38,525    | 6000-Office Assistant 1             | 16.11 | 19.53 | 1.00   | 34,808    | 0.00   | 0        | 0.00    | 0           |  |
|   | 25.43 | 935,724   | 24.48 | 926,100   | 23.86 | 925,897   | 6001-Office Assistant 2             | 18.47 | 22.57 | 23.93  | 998,808   | 0.00   | 0        | 0.00    | 0           |  |
|   | 3.11  | 140,087   | 3.12  | 148,297   | 3.12  | 154,940   | 6002-Office Assistant/Sr            | 21.30 | 26.08 | 3.00   | 159,744   | 0.00   | 0        | 0.00    | 0           |  |
|   | 1.00  | 54,768    | 1.00  | 46,800    | 1.00  | 52,900    | 6029-Finance Specialist 1           | 25.34 | 31.03 | 1.00   | 57,354    | 0.00   | 0        | 0.00    | 0           |  |
|   | 1.00  | 55,963    | 1.00  | 58,417    | 1.00  | 62,242    | 6030-Finance Specialist 2           | 29.26 | 35.90 | 1.00   | 67,273    | 0.00   | 0        | 0.00    | 0           |  |
|   | 1.00  | 72,711    | 1.00  | 73,628    | 1.00  | 80,420    | 6032-Finance Specialist/Sr          | 34.90 | 42.90 | 1.00   | 86,881    | 0.00   | 0        | 0.00    | 0           |  |
|   | 1.00  | 67,849    | 1.00  | 69,352    | 1.00  | 71,725    | 6073-Data Analyst                   | 29.26 | 35.90 | 1.00   | 75,246    | 0.00   | 0        | 0.00    | 0           |  |
|   | 0.00  | 0         | 0.00  | 0         | 0.00  | 0         | 6087-Research/Evaluation Analyst/Sr | 36.97 | 45.51 | 1.00   | 77,489    | 0.00   | 0        | 0.00    | 0           |  |
|   | 1.00  | 64,559    | 1.00  | 65,373    | 1.00  | 67,611    | 6112-Procurement Analyst            | 27.62 | 33.84 | 1.00   | 70,929    | 0.00   | 0        | 0.00    | 0           |  |
|   | 6.00  | 343,832   | 5.75  | 331,103   | 5.25  | 327,355   | 6241-Legal Assistant/Sr             | 26.85 | 32.88 | 5.00   | 332,027   | 0.00   | 0        | 0.00    | 0           |  |
|   | 12.58 | 574,296   | 13.25 | 595,418   | 14.25 | 675,973   | 6243-Legal Assistant 1              | 21.30 | 26.08 | 10.57  | 534,733   | 0.00   | 0        | 0.00    | 0           |  |
|   | 7.74  | 381,737   | 7.75  | 402,498   | 7.75  | 429,182   | 6246-Legal Assistant 2              | 24.62 | 30.16 | 7.00   | 422,141   | 0.00   | 0        | 0.00    | 0           |  |
|   | 4.63  | 234,183   | 4.62  | 248,566   | 5.23  | 299,925   | 6247-Victim Advocate                | 25.34 | 31.03 | 4.64   | 253,577   | 0.00   | 0        | 0.00    | 0           |  |
|   | 2.72  | 183,271   | 2.76  | 192,407   | 2.79  | 202,070   | 6249-D A Investigator               | 32.88 | 40.45 | 3.59   | 269,217   | 0.00   | 0        | 0.00    | 0           |  |
|   | 2.78  | 136,616   | 3.11  | 156,047   | 2.94  | 158,477   | 6250-Support Enforcement Agent      | 24.62 | 30.16 | 0.92   | 48,164    | 0.00   | 0        | 0.00    | 0           |  |
|   | 10.74 | 841,582   | 10.75 | 862,549   | 10.93 | 916,954   | 6251-Deputy District Attorney 1     | 41.20 | 47.69 | 14.80  | 1,317,278 | 0.00   | 0        | 0.00    | 0           |  |
|   | 18.71 | 1,764,408 | 17.23 | 1,627,921 | 17.63 | 1,758,331 | 6252-Deputy District Attorney 2     | 45.40 | 57.99 | 17.92  | 1,960,295 | 0.00   | 0        | 0.00    | 0           |  |
|   | 26.31 | 3,237,920 | 25.69 | 3,167,979 | 21.73 | 2,813,853 | 6253-Deputy District Attorney 3     | 55.23 | 81.81 | 22.71  | 3,220,427 | 0.00   | 0        | 0.00    | 0           |  |
|   | 9.62  | 1,539,580 | 9.65  | 1,555,201 | 10.64 | 1,779,835 | 6254-Deputy District Attorney 4     | 60.91 | 90.17 | 11.00  | 2,026,680 | 0.00   | 0        | 0.00    | 0           |  |
|   | 1.00  | 92,138    | 1.00  | 93,299    | 1.00  | 96,499    | 6405-Development Analyst            | 39.26 | 48.29 | 1.00   | 101,216   | 0.00   | 0        | 0.00    | 0           |  |
|   | 1.00  | 102,192   | 1.00  | 106,603   | 1.00  | 113,621   | 6406-Development Analyst/Sr         | 46.92 | 57.68 | 1.00   | 120,897   | 0.00   | 0        | 0.00    | 0           |  |
|   | 0.21  | 19,684    | 0.24  | 22,631    | 0.23  | 22,476    | 6414-Systems Administrator          | 40.45 | 49.75 | 0.00   | 0         | 0.00   | 0        | 0.00    | 0           |  |
|   | 1.00  | 70,531    | 1.00  | 71,420    | 1.00  | 73,859    | 6416-Information Specialist 2       | 30.16 | 36.97 | 1.00   | 77,489    | 0.00   | 0        | 0.00    | 0           |  |
|   | 1.00  | 79,482    | 1.00  | 80,484    | 1.00  | 83,232    | 6417-Information Specialist 3       | 33.84 | 41.65 | 1.00   | 87,298    | 0.00   | 0        | 0.00    | 0           |  |
|   | 2.00  | 147,682   | 2.00  | 154,616   | 0.00  | 0         | 9001-Legislative/Admin Secretary    | N/A   | N/A   | 0.00   | 0         | 0.00   | 0        | 0.00    | 0           |  |
|   | 5.21  | 306,490   | 4.99  | 319,564   | 4.48  | 297,214   | 9025-Operations Supervisor          | 25.72 | 36.01 | 4.10   | 287,074   | 0.00   | 0        | 0.00    | 0           |  |
|   | 0.21  | 16,148    | 0.24  | 18,868    | 0.23  | 18,919    | 9361-Program Supervisor             | 29.77 | 45.94 | 0.00   | 0         | 0.00   | 0        | 0.00    | 0           |  |
|   | 0.00  | 0         | 0.00  | 0         | 2.00  | 150,325   | 9400-Staff Assistant                | N/A   | N/A   | 2.00   | 161,184   | 0.00   | 0        | 0.00    | 0           |  |
|   | 1.00  | 101,500   | 1.00  | 111,584   | 1.00  | 116,587   | 9445-D A Investigator/Chief         | 42.91 | 64.37 | 1.00   | 129,801   | 0.00   | 0        | 0.00    | 0           |  |
|   | 3.00  | 552,540   | 3.00  | 578,487   | 3.00  | 604,425   | 9450-Deputy District Attorney/Chief | N/A   | N/A   | 3.00   | 635,502   | 0.00   | 0        | 0.00    | 0           |  |
|   | 1.00  | 123,933   | 1.00  | 129,753   | 1.00  | 135,571   | 9453-IT Manager 2                   | 48.13 | 77.00 | 1.00   | 145,364   | 0.00   | 0        | 0.00    | 0           |  |
|   |       |           |       |           |       |           |                                     |       |       |        |           |        |          |         |             |  |

## DISTRICT ATTORNEY 1000: General Fund

| FY17   | ADOPTED    | FY18   | ADOPTED    | FY19   | ADOPTED    |                                      | Sal   | ary   | FY20 F | PROPOSED   | FY20 / | APPROVED | FY20 | ADOPTED  |
|--------|------------|--------|------------|--------|------------|--------------------------------------|-------|-------|--------|------------|--------|----------|------|----------|
| FTE    | BASE AMT   | FTE    | BASE AMT   | FTE    | BASE AMT   | POSITION DETAIL                      | MIN   | MAX   | FTE    | BASE AMT   | FTE    | BASE AMT | FTE  | BASE AMT |
| 1.00   | 186,796    | 1.00   | 195,567    | 1.00   | 204,336    | 9465-Deputy Dist Atty/First Asst     | N/A   | N/A   | 1.00   | 214,842    | 0.00   | 0        | 0.00 | 0        |
| 2.00   | 232,538    | 2.00   | 240,658    | 2.00   | 250,158    | 9664-D A Administrative Manager      | 42.91 | 64.37 | 2.00   | 264,195    | 0.00   | 0        | 0.00 | 0        |
| 1.00   | 71,368     | 1.00   | 74,719     | 0.00   | 0          | 9670-Human Resources Analyst 2       | 28.33 | 42.49 | 0.00   | 0          | 0.00   | 0        | 0.00 | 0        |
| 0.00   | 0          | 0.00   | 0          | 1.00   | 78,069     | 9748-Human Resources Analyst, Senior | 32.43 | 48.65 | 1.00   | 83,708     | 0.00   | 0        | 0.00 | 0        |
| 0.00   | 38,696     | 0.00   | 16,680     | 0.00   | 154,111    | SALARY/ACTG ADJUSTMENTS              | N/A   | N/A   | 0.00   | 157,327    | 0.00   | 0        | 0.00 | 0        |
| 158.00 | 12,864,711 | 155.63 | 12,837,899 | 153.06 | 13,275,675 | TOTAL BUDGET                         |       |       | 152.18 | 14,541,489 | 0.00   | 0        | 0.00 | 0        |

### **District Attorney**

| FY17 ACTUAL | FY18 ACTUAL | FY19 ADOPTED | FY19 REVISED | EXPENDITURE DETAIL   | FY20 PROPOSED | FY20 APPROVED | FY20 ADOPTED |
|-------------|-------------|--------------|--------------|--|---------------|---------------|--------------|
| 18,610      | 0           | 0            | 0            | 60550 - Capital Equipment - Expenditure                      | 0             | 0             | 0            |
| 18,610      | 0           | 0            | 0            | TOTAL Capital Outlay   | 0             | 0             | 0            |
| 0           | 1,350       | 0            | 0            | 60155 - Direct Client Assistance                             | 0             | 0             | 0            |
| 650,807     | 562,660     | 742,545      | 742,545      | 60160 - Pass-Through & Program Support                       | 702,099       | 0             | 0            |
| 893,614     | 905,638     | 462,140      | 471,868      | 60170 - Professional Services                                | 23,565        | 0             | 0            |
| 1,544,421   | 1,469,648   | 1,204,685    | 1,214,413    | TOTAL Contractual Services                                   | 725,664       | 0             | 0            |
| 91,104      | 92,900      | 102,617      | 575,825      | 60350 - Indirect Expense                                     | 692,334       | 0             | 0            |
| 11,078      | 16,064      | 17,370       | 17,370       | 60370 - Internal Service Telecommunications                  | 16,326        | 0             | 0            |
| 51,269      | 136,715     | 103,541      | 103,541      | 60380 - Internal Service Data Processing                     | 83,970        | 0             | 0            |
| 52,088      | 55,906      | 46,827       | 46,827       | 60410 - Internal Service Fleet Services                      | 38,868        | 0             | 0            |
| 4,691       | 92,685      | 145,237      | 135,237      | 60430 - Internal Service Facilities & Property<br>Management | 231,993       | 0             | 0            |
| 0           | 0           | 0            | 10,000       | 60432 - Internal Service Enhanced Building Services          | 4,499         | 0             | 0            |
| 2,400       | 2,881       | 0            |              | 60440 - Internal Service Other                               | 0             | 0             | 0            |
| 44,383      | 47,759      | 50,104       |              | 60460 - Internal Service Distribution & Records              | 41,446        | 0             | 0            |
| 380,540     | 389,868     | 473,208      | 0            | 6O355 - Dept Indirect  | 0             | 0             | 0            |
| 694         | 199,920     | 0            |              | 95430 - Settle Bldg Mgmt Svc                                 | 0             | 0             | 0            |
| 638,247     | 1,034,699   | 938,904      |              | TOTAL Internal Services                                      | 1,109,436     | 0             | 0            |
| 13,729      | 14,452      | 15,000       | 0            | 60180 - Printing   | 0             | 0             | o            |
| 5,338       | 17,129      | 1,600        |              | 60200 - Communications                                       | 1,600         | 0             | 0            |
| 0           | 0           | 0            | 12,205       | 60210 - Rentals  | 15,000        | 0             | 0            |
| 480         | 65          | 500          | 500          | 60220 - Repairs & Maintenance                                | 500           | 0             | 0            |
| 2,076       | 2,633       | 6,933        | 0            | 60230 - Postage  | 0             | 0             | 0            |
| 22,316      | 21,398      | 27,000       | 27,000       | 60240 - Supplies   | 27,230        | 0             | 0            |
| 51,466      | 58,298      | 56,930       | 56,930       | 60260 - Training & Non-Local Travel                          | 40,843        | 0             | 0            |
| 1,243       | 2,094       | 1,000        |              | 60270 - Local Travel   | 1,000         | 0             | 0            |
| 480         | 2,110       | 500          | 500          | 60290 - Software, Subscription Computing,<br>Maintenance     | 500           | 0             | 0            |
| 4,883       | 3,580       | 4,030        | 4,030        | 60340 - Dues & Subscriptions                                 | 4,030         | 0             | 0            |
| -1,207      | -1,627      | 0            |              | 60680 - Cash Discounts Taken                                 | 0             | 0             | 0            |
| 0           | 100         | 0            | 0            | 93001 - Assess Matrl & Svcs                                  | 0             | 0             | 0            |
| 100,805     | 120,231     | 113,493      | 103,765      | TOTAL Materials & Supplies                                   | 90,703        | 0             | 0            |
| 3,733,129   | 3,845,870   | 4,034,533    |              | 60000 - Permanent  | 2,962,883     | 0             | 0            |
| 18,437      | 0           | 15,600       |              | 60100 - Temporary  | 30,260        | 0             | 0            |
| 2,826       | 7,867       | 0            |              | 60110 - Overtime   | 0             | 0             | 0            |
| 18,746      | 28,117      | 0            |              | 60120 - Premium  | 0             | 0             | 0            |
| 1,220,339   | 1,313,699   | 1,432,865    |              | 60130 - Salary Related                                       | 1,086,026     | 0             | 0            |
| 3,817       | 0           | 4,983        | · ·          | 60135 - Non Base Fringe                                      | 9,666         | 0             | 0            |
| 1,051,258   | 1,092,965   | 1,175,446    | , ,          | 60140 - Insurance Benefits                                   | 924,663       | 0             | 0            |
| 3,814       | 0           | 211          |              | 60145 - Non Base Insurance                                   | 409           | 0             | 0            |
| 0           | 174         | 0            |              | 90001 - ATYP Posting (CATS)                                  | 0             | 0             | 0            |
| -197,299    | -176,986    | 0            | 0            | 93002 - Assess Labor   | 0             | 0             | 0            |

| FY17 ACTUAL | FY18 ACTUAL | FY19 ADOPTED | FY19 REVISED | EXPENDITURE DETAIL                          | FY20 PROPOSED | FY20 APPROVED | FY20 ADOPTED |
|-------------|-------------|--------------|--------------|---|---------------|---------------|--------------|
| 5,855,067   | 6,111,705   | 6,663,638    | 6,663,638    | TOTAL Personnel                             | 5,013,907     | 0             | 0            |
| 8,157,151   | 8,736,283   | 8,920,720    | 8,920,720    | TOTAL FUND 1505: Federal/State Program Fund | 6,939,710     | 0             | 0            |

#### **DISTRICT ATTORNEY**

1505: Federal/State Program Fund

| FY17  | ADOPTED   | FY18  | ADOPTED   | FY19  | ADOPTED   |                                     | Sal   | lary  | FY20  | PROPOSED  | FY20 | APPROVED | FY20 | ADOPTED  |
|-------|-----------|-------|-----------|-------|-----------|-------------------------------------|-------|-------|-------|-----------|------|----------|------|----------|
| FTE   | BASE AMT  | FTE   | BASE AMT  | FTE   | BASE AMT  | POSITION DETAIL                     | MIN   | MAX   | FTE   | BASE AMT  | FTE  | BASE AMT | FTE  | BASE AMT |
| 7.07  | 272,349   | 6.52  | 255,774   | 7.64  | 309,533   | 6001-Office Assistant 2             | 18.47 | 22.57 | 7.31  | 315,304   | 0.00 | 0        | 0.00 | 0        |
| 1.89  | 83,502    | 1.88  | 88,255    | 0.88  | 40,661    | 6002-Office Assistant/Sr            | 21.30 | 26.08 | 0.00  | 0         | 0.00 | 0        | 0.00 | 0        |
| 1.00  | 54,120    | 1.00  | 72,711    | 0.00  | 0         | 6022-Program Coordinator            | 28.45 | 34.90 | 0.00  | 0         | 0.00 | 0        | 0.00 | 0        |
| 0.00  | 0         | 0.00  | 0         | 1.00  | 46,097    | 6074-Data Technician                | 23.25 | 28.45 | 0.00  | 0         | 0.00 | 0        | 0.00 | 0        |
| 0.00  | 0         | 0.00  | 0         | 0.00  | 0         | 6087-Research/Evaluation Analyst/Sr | 36.97 | 45.51 | 1.00  | 77,489    | 0.00 | 0        | 0.00 | 0        |
| 1.42  | 64,950    | 1.75  | 83,252    | 1.75  | 88,677    | 6243-Legal Assistant 1              | 21.30 | 26.08 | 0.43  | 22,790    | 0.00 | 0        | 0.00 | 0        |
| 1.26  | 65,959    | 1.25  | 59,159    | 1.25  | 64,551    | 6246-Legal Assistant 2              | 24.62 | 30.16 | 1.00  | 56,009    | 0.00 | 0        | 0.00 | 0        |
| 8.87  | 448,812   | 7.88  | 406,111   | 9.27  | 499,272   | 6247-Victim Advocate                | 25.34 | 31.03 | 9.36  | 543,551   | 0.00 | 0        | 0.00 | 0        |
| 3.28  | 234,440   | 6.24  | 431,859   | 6.21  | 473,246   | 6249-D A Investigator               | 32.88 | 40.45 | 3.41  | 265,231   | 0.00 | 0        | 0.00 | 0        |
| 10.22 | 501,822   | 9.89  | 496,409   | 10.06 | 542,611   | 6250-Support Enforcement Agent      | 24.62 | 30.16 | 12.08 | 698,232   | 0.00 | 0        | 0.00 | 0        |
| 0.26  | 21,059    | 0.25  | 20,868    | 0.87  | 75,409    | 6251-Deputy District Attorney 1     | 41.20 | 47.69 | 0.00  | 0         | 0.00 | 0        | 0.00 | 0        |
| 2.79  | 270,174   | 1.80  | 179,504   | 2.77  | 280,790   | 6252-Deputy District Attorney 2     | 45.40 | 57.99 | 1.22  | 136,677   | 0.00 | 0        | 0.00 | 0        |
| 9.19  | 1,216,935 | 7.23  | 971,058   | 8.02  | 1,099,732 | 6253-Deputy District Attorney 3     | 55.23 | 81.81 | 3.29  | 498,812   | 0.00 | 0        | 0.00 | 0        |
| 1.38  | 228,054   | 1.35  | 226,794   | 1.36  | 236,283   | 6254-Deputy District Attorney 4     | 60.91 | 90.17 | 0.00  | 0         | 0.00 | 0        | 0.00 | 0        |
| 0.79  | 73,608    | 0.76  | 73,469    | 0.77  | 76,956    | 6414-Systems Administrator          | 40.45 | 49.75 | 1.00  | 104,276   | 0.00 | 0        | 0.00 | 0        |
| 0.79  | 54,188    | 0.76  | 53,372    | 0.77  | 55,895    | 9025-Operations Supervisor          | 25.72 | 36.01 | 0.90  | 67,355    | 0.00 | 0        | 0.00 | 0        |
| 0.79  | 60,385    | 0.76  | 61,257    | 1.77  | 144,820   | 9361-Program Supervisor             | 29.77 | 45.94 | 2.00  | 173,320   | 0.00 | 0        | 0.00 | 0        |
| 0.00  | 38,879    | 0.00  | 16,082    | 0.00  | 0         | SALARY/ACTG ADJUSTMENTS             | N/A   | N/A   | 0.00  | 3,837     | 0.00 | 0        | 0.00 | 0        |
| 51.00 | 3,689,236 | 49.32 | 3,495,934 | 54.39 | 4,034,533 | TOTAL BUDGET                        |       |       | 43.00 | 2,962,883 | 0.00 | 0        | 0.00 | 0        |

### **District Attorney**

| FY17 ACTUAL | FY18 ACTUAL | FY19 ADOPTED | FY19 REVISED | EXPENDITURE DETAIL                              | FY20 PROPOSED | FY20 APPROVED | FY20 ADOPTED |
|-------------|-------------|--------------|--------------|---|---------------|---------------|--------------|
| 0           | 0           | 6,438        | 6,438        | 60240 - Supplies                                | 6,438         | 0             | 0            |
| 0           | 0           | 685          | 685          | 60270 - Local Travel                            | 685           | 0             | 0            |
| 0           | 0           | 7,123        | 7,123        | TOTAL Materials & Supplies                      | 7,123         | 0             | 0            |
|             | 0           | 7 400        | 7 400        | TOTAL FUND 4546: Institute Complete Chaptel One | 7 400         | •             | 0            |
| 0           | U           | 7,123        | 7,123        | TOTAL FUND 1516: Justice Services Special Ops   | 7,123         | U             | ١            |

Health Department FUND 1000: General Fund

| FY17 ACTUAL        | FY18 ACTUAL        | FY19 ADOPTED       | FY19 REVISED | EXPENDITURE DETAIL   | FY20 PROPOSED      | FY20 APPROVED                         | FY20 ADOPTED |
|--------------------|--------------------|--------------------|--------------|--|--------------------|---------------------------------------|--------------|
| 29,752             | 17,397             | 0                  | 0            | 60550 - Capital Equipment - Expenditure                          | 0                  | 0                                     | 0            |
| 3,151              | 8,756              | 0                  |              | 93009 - Assess Capital   | 0                  | 0                                     | 0            |
| 32,903             | 26,153             | 0                  | 0            | TOTAL Capital Outlay   | 0                  | 0                                     | 0            |
| 894,269            | 609,652            | 848,028            | 848,028      | 60150 - County Match & Sharing                                   | 1,145,732          | 0                                     | 0            |
| 44,609             | 93,909             | 1,130,438          | 1,255,942    | 60155 - Direct Client Assistance                                 | 1,234,636          | 0                                     | 0            |
| 13,361,246         | 12,672,855         | 11,916,814         | 11,791,310   | 60160 - Pass-Through & Program Support                           | 10,164,981         | 0                                     | 0            |
| 4,022,147          | 3,384,109          | 5,097,256          | 5,036,503    | 60170 - Professional Services                                    | 6,013,427          | 0                                     | 0            |
| 467,039            | 54,641             | 0                  | 0            | 91002 - Assess Passthru/Supp                                     | 0                  | 0                                     | 0            |
| 18,789,310         | 16,815,167         | 18,992,536         | 18,931,783   | TOTAL Contractual Services                                       | 18,558,776         | 0                                     | 0            |
| 939,423            | 899,403            | 1,206,215          | 1,206,215    | 60350 - Indirect Expense   | 4,726,959          | 0                                     | 0            |
| 433,962            | 620,382            | 826,014            | 826,014      | 60370 - Internal Service Telecommunications                      | 707,270            | 0                                     | 0            |
| 3,622,777          | 7,178,209          | 8,152,962          | 8,152,962    | 60380 - Internal Service Data Processing                         | 7,388,333          | 0                                     | 0            |
| 291,161            | 291,027            | 317,914            | •            | 60410 - Internal Service Fleet Services                          | 296,004            | 0                                     | 0            |
| 2,187,570          | 3,233,392          | 8,838,840          |              | 60430 - Internal Service Facilities & Property Management        | 7,231,027          | 0                                     | 0            |
| 0                  | 0                  | 0                  |              | 60432 - Internal Service Enhanced Building Services              | 948,564            | 0                                     | 0            |
| 0                  | 0                  | 0                  | 0            | 60435 - Internal Service Facilities Service Requests             | 228,956            | 0                                     | 0            |
| 66,130             | 62,487             | 0                  |              | 60440 - Internal Service Other                                   | 0                  | 0                                     | 0            |
| 344,119            | 341,295            | 461,559            | - ,          | 60460 - Internal Service Distribution & Records                  | 570,556            |                                       | 0            |
| 3,366,266          | 3,166,300          | 4,226,063          |              | 6O355 - Dept Indirect  | 0                  | 0                                     | 0            |
| 5,958,201          | 687,014            | 0                  |              | 93007 - Assess Int Svc Expenses                                  | 0                  | 0                                     | 0            |
| 809,444            | 2,836,967          | 0                  |              | 95430 - Settle Bldg Mgmt Svc                                     | 0                  | 0                                     | 0            |
| 18,019,053         | 19,316,477         | 24,029,567         | 24,029,567   | TOTAL Internal Services  | 22,097,669         | 0                                     | 0            |
| 217,621            | 196,836            | 277,221            | 277,221      | 60180 - Printing   | 0                  | 0                                     | 0            |
| 99,454             | 20,037             | 56,506             | ·            | 60200 - Communications   | 44,197             | 0                                     | 0            |
| 94,223             | 87,590             | 83,615             |              | 60210 - Rentals  | 141,410            |                                       | 0            |
| 13,862             | 1,196              | 177,549            |              | 60220 - Repairs & Maintenance                                    | 53,802             | 0                                     | 0            |
| 409                | 944                | 5,049              | ,            | 60230 - Postage  | 0                  | 0                                     | 0            |
| 663,414            | 595,015            | 995,693            |              | 60240 - Supplies   | 909,518            |                                       | 0            |
| 101                | 2,601              | 0                  |              | 60245 - Library Books & Materials                                | 0                  | 0                                     | 0            |
| 674,639            | 683,633            | 1,234,670          |              | 60246 - Medical & Dental Supplies                                | 1,214,093          | 0                                     | 0            |
| 044.040            | 050,000            | 11,987             | •            | 60250 - Food   | 500.544            | ľ                                     | 0            |
| 341,346            | 259,238            | 569,377            |              | 60260 - Training & Non-Local Travel                              | 582,514            | 0                                     | 0            |
| 120,635<br>134,284 | 127,183<br>154,744 | 164,385<br>160,000 | ,            | 60270 - Local Travel<br>60280 - Insurance                        | 179,594<br>154,744 | 0                                     | 0            |
| 2,085,268          | 1,823,110          | 2,115,842          |              | 60290 - Software, Subscription Computing,                        | 1,729,083          | · · · · · · · · · · · · · · · · · · · | 0            |
|                    |                    |                    |              | Maintenance  |                    |                                       | 0            |
| 1,064,417          | 1,565,019          | 1,606,462          |              | 60310 - Pharmaceuticals  | 1,874,424          | 0                                     | 0            |
| 165,001            | 255,364            | 266,109            | •            | 60340 - Dues & Subscriptions                                     | 267,850            |                                       | 0            |
| 0                  | 169                | 0                  |              | 60615 - Physical Inventory Adjustment                            | ]                  | 0                                     | 0            |
| 32<br>186          | -2<br>1,156        | 0                  |              | 60620 - Inventory Cost (Price) Difference<br>60660 - Goods Issue |                    | 0                                     | 0            |
|                    | 1 156              | . ()1              | ()           | Intiport - Landre 199110   | . ()               | . ()                                  | 0            |

Health Department FUND 1000: General Fund

| FY17 ACTUAL | FY18 ACTUAL | FY19 ADOPTED | FY19 REVISED | EXPENDITURE DETAIL            | FY20 PROPOSED | FY20 APPROVED | FY20 ADOPTED |
|-------------|-------------|--------------|--------------|-------------------------------|---------------|---------------|--------------|
| 0           | 15          | 0            | 0            | 92002 - Equipment Use         | 0             | 0             | 0            |
| 5,578,534   | 4,629,781   | 0            | 0            | 93001 - Assess Matrl & Svcs   | 0             | 0             | o            |
| 212         | 0           | 0            | 0            | 93010 - Assess Inv Accnt      | 0             | 0             | 0            |
| 3,449       | 238         | 0            | 0            | 93015 - Assess Lib Bks & Mat  | 0             | 0             | 0            |
| 998,930     | 1,374,860   | 0            | 0            | 93016 - Assess Med Supplies   | 0             | 0             | 0            |
| 216         | 0           | 0            | 0            | 93018 - Assess Clin Support   | 0             | 0             | 0            |
| 12,254,936  | 11,778,727  | 7,724,465    | 7,684,549    | TOTAL Materials & Supplies    | 7,151,229     | 0             | 0            |
| 27,307,728  | 27,552,154  | 59,407,508   | 59,413,565   | 60000 - Permanent             | 59,557,682    | 0             | 0            |
| 417,494     | 345,361     | 1,795,748    | 1,864,871    | 60100 - Temporary             | 1,999,886     | 0             | 0            |
| 1,359,109   | 1,357,831   | 553,600      | 552,111      | 60110 - Overtime              | 571,302       | 0             | 0            |
| 699,010     | 716,459     | 956,577      | 953,513      | 60120 - Premium               | 1,028,271     | 0             | 0            |
| 9,220,609   | 9,744,182   | 21,379,923   | 21,371,788   | 60130 - Salary Related        | 22,733,084    | 0             | 0            |
| 71,661      | 68,746      | 381,941      | 415,522      | 60135 - Non Base Fringe       | 457,634       | 0             | 0            |
| 8,246,612   | 8,285,573   | 16,991,384   | 16,991,796   | 60140 - Insurance Benefits    | 16,510,503    | 0             | 0            |
| 26,512      | 8,010       | 53,346       | 60,162       | 60145 - Non Base Insurance    | 75,466        | 0             | 0            |
| 1,519,072   | 1,419,804   | 0            | 0            | 90001 - ATYP Posting (CATS)   | 0             | 0             | 0            |
| 1,083,831   | 850,621     | 0            | 0            | 90002 - ATYP On Call (CATS)   | 0             | 0             | 0            |
| 41,922,158  | 41,644,045  | 0            | 0            | 93002 - Assess Labor          | 0             | 0             | 0            |
| -754        | -5,658      | 0            | 0            | 95200 - ATYP Clean Up (Cent)  | 0             | 0             | 0            |
| 91,873,042  | 91,987,128  | 101,520,027  | 101,623,328  | TOTAL Personnel               | 102,933,828   | 0             | 0            |
| 140,969,245 | 139,923,652 | 152,266,595  | 152,269,227  | TOTAL FUND 1000: General Fund | 150,741,502   | 0             | 0            |

|   | TEALIT | DEPARTIVI | I VI  |           |       |           | _                                    |       |       |        |           |        | 1        | .000: G | eneral Fund |   |
|---|--------|-----------|-------|-----------|-------|-----------|--------------------------------------|-------|-------|--------|-----------|--------|----------|---------|-------------|---|
|   | FY17   | ADOPTED   | FY18  | ADOPTED   | FY19  | ADOPTED   |                                      | Sa    | lary  | FY20 F | PROPOSED  | FY20 / | APPROVED | FY20    | ADOPTED     |   |
|   | FTE    | BASE AMT  | FTE   | BASE AMT  | FTE   | BASE AMT  | POSITION DETAIL                      | MIN   | MAX   | FTE    | BASE AMT  | FTE    | BASE AMT | FTE     | BASE AMT    |   |
| Ì | 80.65  | 3,069,006 | 66.38 | 2,623,301 | 49.12 | 1,993,164 | 6001-Office Assistant 2              | 18.47 | 22.57 | 53.06  | 2,298,111 | 0.00   | 0        | 0.00    | 0           |   |
| ١ | 35.92  | 1,613,669 | 25.86 | 1,177,258 | 22.26 | 1,066,171 | 6002-Office Assistant/Sr             | 21.30 | 26.08 | 21.18  | 1,080,701 | 0.00   | 0        | 0.00    | 0           |   |
|   | 2.00   | 111,350   | 1.00  | 56,376    | 0.76  | 44,311    | 6003-Clerical Unit Coordinator       | 23.94 | 29.26 | 0.30   | 18,399    | 0.00   | 0        | 0.00    | 0           |   |
|   | 12.53  | 555,461   | 9.38  | 436,304   | 0.00  | 0         | 6005-Administrative Specialist       | 24.62 | 30.16 | 0.00   | 0         | 0.00   | 0        | 0.00    | 0           |   |
|   | 0.00   | 0         | 0.00  | 0         | 8.03  | 417,390   | 6005-Executive Specialist            | 24.62 | 30.16 | 7.33   | 402,620   | 0.00   | 0        | 0.00    | 0           |   |
|   | 2.00   | 89,723    | 2.00  | 98,314    | 1.50  | 77,551    | 6011-Contract Technician             | 21.30 | 26.08 | 1.50   | 81,996    | 0.00   | 0        | 0.00    | 0           |   |
|   | 44.14  | 1,915,545 | 44.56 | 2,007,564 | 17.11 | 779,661   | 6012-Clinic Medical Assistant        | 20.10 | 24.62 | 8.34   | 401,138   | 0.00   | 0        | 0.00    | 0           |   |
|   | 4.00   | 221,950   | 4.00  | 231,085   | 4.00  | 246,316   | 6015-Contract Specialist             | 28.45 | 34.90 | 3.00   | 186,172   | 0.00   | 0        | 0.00    | 0           |   |
|   | 1.00   | 72,715    | 0.00  | 0         | 0.00  | 0         | 6017-Facilities Specialist 2         | 31.94 | 39.26 | 0.00   | 0         | 0.00   | 0        | 0.00    | 0           |   |
|   | 2.00   | 91,475    | 1.20  | 53,816    | 0.00  | 0         | 6020-Program Technician              | 21.30 | 26.08 | 0.15   | 7,616     | 0.00   | 0        | 0.00    | 0           |   |
|   | 14.95  | 882,700   | 9.95  | 603,235   | 12.28 | 781,498   | 6021-Program Specialist              | 28.45 | 34.90 | 14.75  | 975,667   | 0.00   | 0        | 0.00    | 0           |   |
|   | 7.79   | 446,536   | 5.06  | 288,055   | 6.20  | 375,878   | 6022-Program Coordinator             | 28.45 | 34.90 | 3.00   | 189,145   | 0.00   | 0        | 0.00    | 0           |   |
|   | 3.73   | 185,000   | 2.58  | 132,789   | 0.63  | 36,732    | 6024-Disease Intervention Specialist | 23.94 | 29.26 | 0.00   | 0         | 0.00   | 0        | 0.00    | 0           |   |
|   | 4.00   | 257,717   | 4.00  | 266,616   | 3.00  | 220,436   | 6026-Budget Analyst                  | 33.84 | 41.65 | 4.00   | 316,144   | 0.00   | 0        | 0.00    | 0           |   |
|   | 11.00  | 487,122   | 11.00 | 491,712   | 5.80  | 264,505   | 6027-Finance Technician              | 21.30 | 26.08 | 5.35   | 261,309   | 0.00   | 0        | 0.00    | 0           |   |
|   | 7.00   | 344,388   | 5.00  | 246,384   | 11.00 | 578,898   | 6029-Finance Specialist 1            | 25.34 | 31.03 | 9.00   | 496,531   | 0.00   | 0        | 0.00    | 0           |   |
| ļ | 10.00  | 565,223   | 9.00  | 517,996   | 10.20 | 631,938   | 6030-Finance Specialist 2            | 29.26 | 35.90 | 10.20  | 666,397   | 0.00   | 0        | 0.00    | 0           |   |
|   | 2.00   | 132,795   | 2.00  | 138,408   | 2.00  | 143,084   | 6031-Contract Specialist/Sr          | 33.84 | 41.65 | 3.00   | 225,824   | 0.00   | 0        | 0.00    | 0           |   |
|   | 7.00   | 444,858   | 6.00  | 387,084   | 6.00  | 433,950   | 6032-Finance Specialist/Sr           | 34.90 | 42.90 | 7.90   | 617,210   | 0.00   | 0        | 0.00    | 0           |   |
|   | 7.16   | 414,920   | 5.16  | 312,122   | 4.06  | 261,881   | 6033-Administrative Analyst          | 29.26 | 35.90 | 2.56   | 170,734   | 0.00   | 0        | 0.00    | 0           |   |
|   | 0.35   | 14,254    | 0.00  | 0         | 0.00  | 0         | 6046-Community Health Specialist 1   | 19.53 | 23.94 | 0.00   | 0         | 0.00   | 0        | 0.00    | 0           |   |
|   | 25.01  | 1,110,762 | 26.51 | 1,196,021 | 24.01 | 1,142,555 | 6047-Community Health Specialist 2   | 21.92 | 26.85 | 21.38  | 1,096,126 | 0.00   | 0        | 0.00    | 0           |   |
| ١ | 9.30   | 739,022   | 8.27  | 665,768   | 10.74 | 862,460   | 6063-Project Manager                 | 36.97 | 45.51 | 10.80  | 958,213   | 0.00   | 0        | 0.00    | 0           |   |
|   | 4.42   | 295,910   | 2.25  | 148,157   | 2.16  | 142,601   | 6073-Data Analyst                    | 29.26 | 35.90 | 1.26   | 90,471    | 0.00   | 0        | 0.00    | 0           |   |
|   | 0.90   | 41,574    | 1.25  | 59,545    | 0.00  | 0         | 6074-Data Technician                 | 23.25 | 28.45 | 0.00   | 0         | 0.00   | 0        | 0.00    | 0           |   |
|   | 0.22   | 11,909    | 0.00  | 0         | 0.00  | 0         | 6085-Research/Evaluation Analyst 1   | 23.25 | 28.45 | 0.00   | 0         | 0.00   | 0        | 0.00    | 0           |   |
| ١ | 1.61   | 100,256   | 0.81  | 55,744    | 0.00  | 0         | 6086-Research/Evaluation Analyst 2   | 29.26 | 35.90 | 0.00   | 0         | 0.00   | 0        | 0.00    | 0           |   |
|   | 5.80   | 429,459   | 7.90  | 610,826   | 6.25  | 514,029   | 6087-Research/Evaluation Analyst/Sr  | 36.97 | 45.51 | 4.79   | 413,044   | 0.00   | 0        | 0.00    | 0           |   |
|   | 15.91  | 1,156,463 | 14.85 | 1,122,753 | 15.69 | 1,181,896 | 6088-Program Specialist/Sr           | 33.84 | 41.65 | 14.30  | 1,129,863 | 0.00   | 0        | 0.00    | 0           |   |
|   | 6.00   | 310,495   | 6.00  | 317,209   | 4.00  | 226,812   | 6093-Public Health Vector Specialist | 23.25 | 28.45 | 5.00   | 293,188   | 0.00   | 0        | 0.00    | 0           |   |
|   | 0.00   | 0         | 1.00  | 45,925    | 0.00  | 0         | 6101-Human Resources Technician      | 23.94 | 29.26 | 0.00   | 0         | 0.00   | 0        | 0.00    | 0           |   |
|   | 2.00   | 124,057   | 2.00  | 129,374   | 2.00  | 138,094   | 6111-Procurement Analyst/Sr          | 31.03 | 38.11 | 2.00   | 149,969   | 0.00   | 0        | 0.00    | 0           | ı |
|   |        |           |       |           |       |           |                                      |       |       |        |           |        |          |         |             |   |

|       | DEFAITIVIE |       |           |       |           | 1                                       | 1     |        | 1      |           |        |          | .000. G | enerai Fund |
|-------|------------|-------|-----------|-------|-----------|---|-------|--------|--------|-----------|--------|----------|---------|-------------|
| FY17  | ADOPTED    | FY18  | ADOPTED   | FY19  | ADOPTED   |   | Sal   | lary   | FY20 F | PROPOSED  | FY20 / | APPROVED | FY20    | ADOPTED     |
| FTE   | BASE AMT   | FTE   | BASE AMT  | FTE   | BASE AMT  | POSITION DETAIL                         | MIN   | MAX    | FTE    | BASE AMT  | FTE    | BASE AMT | FTE     | BASE AMT    |
| 0.00  | 0          | 0.00  | 0         | 0.00  | 0         | 6112-Procurement Analyst                | 27.62 | 33.84  | 0.00   | 0         | 0.00   | 0        | 0.00    | 0           |
| 0.00  | 0          | 0.00  | 0         | 1.00  | 46,098    | 6115-Procurement Associate              | 23.25 | 28.45  | 1.00   | 52,610    | 0.00   | 0        | 0.00    | 0           |
| 0.00  | 0          | 0.50  | 32,686    | 1.60  | 93,149    | 6178-Program Communications Specialist  | 28.45 | 34.90  | 1.65   | 99,721    | 0.00   | 0        | 0.00    | 0           |
| 4.10  | 295,973    | 4.60  | 348,887   | 3.80  | 307,517   | 6200-Program Communications Coordinator | 34.90 | 42.90  | 3.80   | 323,393   | 0.00   | 0        | 0.00    | 0           |
| 2.00  | 75,744     | 2.00  | 76,700    | 2.00  | 86,714    | 6270-Peer Support Specialist            | 20.10 | 24.62  | 2.00   | 96,098    | 0.00   | 0        | 0.00    | 0           |
| 6.00  | 372,226    | 6.00  | 373,856   | 7.00  | 433,333   | 6282-Deputy Medical Examiner            | 26.85 | 32.88  | 7.00   | 459,969   | 0.00   | 0        | 0.00    | 0           |
| 2.00  | 110,750    | 2.00  | 113,576   | 2.00  | 119,182   | 6286-Pathologist Assistant              | 25.34 | 31.03  | 2.00   | 126,997   | 0.00   | 0        | 0.00    | 0           |
| 3.67  | 137,669    | 2.75  | 106,679   | 2.85  | 116,188   | 6293-Health Assistant 1                 | 17.96 | 21.92  | 0.18   | 7,583     | 0.00   | 0        | 0.00    | 0           |
| 1.00  | 43,998     | 1.00  | 44,553    | 1.00  | 46,098    | 6294-Health Assistant 2                 | 18.99 | 23.25  | 1.00   | 48,732    | 0.00   | 0        | 0.00    | 0           |
| 8.00  | 527,172    | 4.75  | 325,158   | 1.82  | 114,163   | 6295-Clinical Services Specialist       | 31.03 | 38.11  | 0.86   | 59,791    | 0.00   | 0        | 0.00    | 0           |
| 0.00  | 0          | 0.00  | 0         | 0.00  | 0         | 6296-Case Manager/Sr                    | 27.62 | 33.84  | 1.00   | 57,892    | 0.00   | 0        | 0.00    | 0           |
| 2.50  | 120,128    | 3.00  | 145,971   | 3.00  | 159,226   | 6297-Case Manager 2                     | 25.34 | 31.03  | 1.00   | 53,113    | 0.00   | 0        | 0.00    | 0           |
| 4.54  | 192,482    | 1.03  | 47,334    | 5.00  | 257,435   | 6300-Eligibility Specialist             | 21.92 | 26.85  | 7.74   | 390,521   | 0.00   | 0        | 0.00    | 0           |
| 31.01 | 1,648,540  | 24.09 | 1,313,849 | 14.11 | 799,168   | 6303-Licensed Comm Practical Nurse      | 24.11 | 31.43  | 10.49  | 634,944   | 0.00   | 0        | 0.00    | 0           |
| 12.90 | 540,973    | 12.70 | 552,549   | 12.70 | 587,773   | 6304-Medication Aide/Cna                | 20.10 | 24.62  | 12.70  | 614,824   | 0.00   | 0        | 0.00    | 0           |
| 35.77 | 3,901,349  | 30.14 | 3,386,808 | 30.42 | 3,672,812 | 6314-Nurse Practitioner                 | 50.61 | 64.73  | 25.80  | 3,254,387 | 0.00   | 0        | 0.00    | 0           |
| 77.41 | 6,036,824  | 72.58 | 5,693,136 | 73.50 | 6,226,745 | 6315-Community Health Nurse             | 37.50 | 48.21  | 70.40  | 6,340,703 | 0.00   | 0        | 0.00    | 0           |
| 0.80  | 92,419     | 3.08  | 352,458   | 0.80  | 103,472   | 6316-Physician Assistant                | 50.61 | 64.74  | 1.80   | 220,545   | 0.00   | 0        | 0.00    | 0           |
| 8.52  | 1,625,019  | 10.22 | 2,054,500 | 15.13 | 3,011,153 | 6317-Physician                          | 86.80 | 113.26 | 14.57  | 3,189,187 | 0.00   | 0        | 0.00    | 0           |
| 2.30  | 192,418    | 1.65  | 149,535   | 4.45  | 399,182   | 6318-Clinical Psychologist              | 38.11 | 46.92  | 4.45   | 428,332   | 0.00   | 0        | 0.00    | 0           |
| 5.86  | 275,288    | 6.16  | 288,357   | 6.66  | 326,366   | 6321-Health Information Technician      | 22.57 | 27.62  | 7.16   | 375,558   | 0.00   | 0        | 0.00    | 0           |
| 0.20  | 11,481     | 0.20  | 11,625    | 0.20  | 12,029    | 6322-Health Information Technician/Sr   | 24.62 | 30.16  | 0.20   | 12,643    | 0.00   | 0        | 0.00    | 0           |
| 1.00  | 59,121     | 3.00  | 167,690   | 4.00  | 238,766   | 6333-Medical Laboratory Technician      | 25.34 | 31.03  | 2.00   | 106,226   | 0.00   | 0        | 0.00    | 0           |
| 2.50  | 146,241    | 0.50  | 25,066    | 0.00  | 0         | 6335-Medical Technologist               | 26.08 | 31.94  | 0.00   | 0         | 0.00   | 0        | 0.00    | 0           |
| 2.00  | 122,954    | 0.00  | 0         | 0.00  | 0         | 6340-Dietitian (Nutritionist)           | 29.26 | 35.90  | 0.00   | 0         | 0.00   | 0        | 0.00    | 0           |
| 1.00  | 31,320     | 0.00  | 0         | 0.00  | 0         | 6341-Program Aide                       | 16.53 | 20.10  | 0.00   | 0         | 0.00   | 0        | 0.00    | 0           |
| 2.00  | 90,547     | 2.00  | 91,570    | 1.50  | 75,517    | 6342-Nutrition Assistant                | 20.68 | 25.34  | 4.45   | 236,352   | 0.00   | 0        | 0.00    | 0           |
| 13.00 | 579,122    | 19.91 | 888,095   | 33.99 | 1,615,295 | 6346-Dental Assistant/Efda              | 20.68 | 25.34  | 14.74  | 717,542   | 0.00   | 0        | 0.00    | 0           |
| 8.79  | 689,579    | 11.72 | 898,860   | 12.07 | 958,234   | 6348-Dental Hygienist                   | 33.84 | 41.65  | 13.11  | 1,107,464 | 0.00   | 0        | 0.00    | 0           |
| 3.36  | 187,454    | 1.79  | 105,151   | 2.97  | 182,822   | 6352-Health Educator                    | 26.85 | 32.88  | 1.28   | 85,663    | 0.00   | 0        | 0.00    | 0           |
| 1.00  | 50,618     | 0.00  | 0         | 1.44  | 74,691    | 6354-Environmental Health Trainee       | 26.08 | 31.94  | 2.75   | 158,955   | 0.00   | 0        | 0.00    | 0           |
| 1.00  | 61,645     | 1.00  | 64,276    | 1.00  | 68,500    | 6355-Public Health Ecologist            | 29.26 | 35.90  | 1.00   | 74,024    | 0.00   | 0        | 0.00    | 0           |

| IILALII | DEFAITIVIL |       |           |       |           |                                      |       |        |        |           |        | 1        | .000. G | enerai Fund |
|---------|------------|-------|-----------|-------|-----------|--------------------------------------|-------|--------|--------|-----------|--------|----------|---------|-------------|
| FY17    | ADOPTED    | FY18  | ADOPTED   | FY19  | ADOPTED   |                                      | Sal   | lary   | FY20 F | ROPOSED   | FY20 / | APPROVED | FY20    | ADOPTED     |
| FTE     | BASE AMT   | FTE   | BASE AMT  | FTE   | BASE AMT  | POSITION DETAIL                      | MIN   | MAX    | FTE    | BASE AMT  | FTE    | BASE AMT | FTE     | BASE AMT    |
| 19.46   | 1,286,412  | 20.06 | 1,343,892 | 22.03 | 1,518,911 | 6356-Environmental Health Specialist | 29.26 | 35.90  | 22.59  | 1,649,200 | 0.00   | 0        | 0.00    | 0           |
| 0.60    | 39,942     | 0.90  | 60,666    | 0.90  | 62,771    | 6359-Nuisance Enforcement Officer    | 28.45 | 34.90  | 0.90   | 65,836    | 0.00   | 0        | 0.00    | 0           |
| 1.00    | 62,343     | 2.00  | 128,239   | 1.50  | 102,924   | 6360-Epidemiologist                  | 31.94 | 39.26  | 0.50   | 37,361    | 0.00   | 0        | 0.00    | 0           |
| 1.00    | 74,833     | 1.00  | 78,125    | 0.00  | 0         | 6361-Epidemiologist Senior           | 36.97 | 45.51  | 1.00   | 89,918    | 0.00   | 0        | 0.00    | 0           |
| 0.00    | 0          | 0.00  | 0         | 7.00  | 557,515   | 6363-Pre-Commitment Investigator     | 32.88 | 40.45  | 7.00   | 568,179   | 0.00   | 0        | 0.00    | 0           |
| 49.69   | 3,392,517  | 56.13 | 3,865,558 | 43.30 | 3,064,044 | 6365-Mental Health Consultant        | 31.03 | 38.11  | 43.02  | 3,175,746 | 0.00   | 0        | 0.00    | 0           |
| 6.20    | 450,798    | 4.50  | 347,493   | 5.50  | 444,050   | 6456-Data Analyst/Sr                 | 34.90 | 42.90  | 6.16   | 529,179   | 0.00   | 0        | 0.00    | 0           |
| 9.45    | 560,861    | 7.00  | 421,299   | 6.89  | 442,294   | 6500-Operations Process Specialist   | 29.26 | 35.90  | 5.15   | 347,054   | 0.00   | 0        | 0.00    | 0           |
| 7.80    | 593,135    | 6.20  | 497,238   | 8.21  | 677,657   | 6501-Business Process Consultant     | 35.90 | 44.20  | 9.00   | 800,224   | 0.00   | 0        | 0.00    | 0           |
| 4.00    | 281,332    | 6.00  | 446,202   | 5.00  | 413,584   | 6510-Health Policy Analyst, Sr       | 35.90 | 44.20  | 2.00   | 150,492   | 0.00   | 0        | 0.00    | 0           |
| 1.00    | 62,702     | 1.00  | 65,373    | 1.00  | 69,745    | 7232-Creative Media Coordinator      | 28.45 | 34.90  | 2.00   | 141,410   | 0.00   | 0        | 0.00    | 0           |
| 1.00    | 62,718     | 1.00  | 65,664    | 1.00  | 69,966    | 9005-Administrative Analyst, Senior  | 28.33 | 42.49  | 1.00   | 75,020    | 0.00   | 0        | 0.00    | 0           |
| 1.13    | 67,255     | 0.00  | 0         | 0.00  | 0         | 9006-Administrative Analyst          | 26.48 | 39.71  | 1.00   | 56,938    | 0.00   | 0        | 0.00    | 0           |
| 7.52    | 443,900    | 12.95 | 743,340   | 14.95 | 905,551   | 9025-Operations Supervisor           | 25.72 | 36.01  | 15.16  | 954,741   | 0.00   | 0        | 0.00    | 0           |
| 1.00    | 93,029     | 1.00  | 97,397    | 1.30  | 134,590   | 9041-Research Scientist              | 37.13 | 55.70  | 1.00   | 77,533    | 0.00   | 0        | 0.00    | 0           |
| 1.00    | 46,716     | 0.75  | 32,322    | 1.00  | 44,583    | 9061-Human Resources Technician      | 22.23 | 31.12  | 1.00   | 55,658    | 0.00   | 0        | 0.00    | 0           |
| 1.00    | 73,212     | 1.00  | 90,470    | 1.00  | 96,398    | 9062-Environmental Health Supervisor | 36.18 | 50.65  | 1.00   | 103,361   | 0.00   | 0        | 0.00    | 0           |
| 1.00    | 65,717     | 1.00  | 75,829    | 2.00  | 149,904   | 9063-Project Manager                 | 34.45 | 48.24  | 2.00   | 158,573   | 0.00   | 0        | 0.00    | 0           |
| 1.00    | 83,719     | 1.00  | 87,650    | 1.00  | 93,393    | 9064-Chief Deputy Medical Examiner   | 32.43 | 48.65  | 1.00   | 100,139   | 0.00   | 0        | 0.00    | 0           |
| 4.00    | 243,623    | 3.00  | 179,830   | 3.00  | 188,032   | 9080-Human Resources Analyst 1       | 25.77 | 36.08  | 3.00   | 199,354   | 0.00   | 0        | 0.00    | 0           |
| 4.00    | 293,462    | 5.00  | 383,678   | 5.00  | 391,465   | 9335-Finance Supervisor              | 32.43 | 48.65  | 6.00   | 551,693   | 0.00   | 0        | 0.00    | 0           |
| 3.00    | 297,882    | 3.00  | 324,968   | 4.00  | 404,623   | 9336-Finance Manager                 | 39.73 | 59.60  | 5.00   | 473,332   | 0.00   | 0        | 0.00    | 0           |
| 1.00    | 113,677    | 1.00  | 131,453   | 1.00  | 92,953    | 9338-Finance Manager, Sr             | 46.34 | 69.51  | 1.00   | 138,721   | 0.00   | 0        | 0.00    | 0           |
| 13.88   | 1,041,977  | 15.23 | 1,156,364 | 18.72 | 1,446,953 | 9361-Program Supervisor              | 29.77 | 45.94  | 21.66  | 1,812,115 | 0.00   | 0        | 0.00    | 0           |
| 7.86    | 782,973    | 6.57  | 681,105   | 6.75  | 737,481   | 9364-Manager 2                       | 37.13 | 55.70  | 7.26   | 793,755   | 0.00   | 0        | 0.00    | 0           |
| 4.90    | 537,557    | 6.06  | 692,263   | 8.65  | 899,939   | 9365-Manager, Sr                     | 39.73 | 59.60  | 8.40   | 975,717   | 0.00   | 0        | 0.00    | 0           |
| 1.10    | 115,631    | 1.10  | 123,988   | 1.10  | 131,493   | 9366-Quality Manager                 | 39.73 | 59.60  | 1.10   | 136,885   | 0.00   | 0        | 0.00    | 0           |
| 19.38   | 3,006,399  | 23.18 | 3,511,945 | 23.50 | 3,884,536 | 9390-Dentist                         | 51.98 | 83.16  | 24.17  | 3,994,109 | 0.00   | 0        | 0.00    | 0           |
| 3.49    | 695,222    | 3.20  | 670,980   | 6.11  | 1,364,787 | 9490-Site Medical Director           | 74.71 | 119.54 | 5.57   | 1,347,971 | 0.00   | 0        | 0.00    | 0           |
| 1.70    | 302,119    | 1.46  | 251,478   | 1.46  | 333,684   | 9491-Psychiatrist                    | 74.71 | 119.54 | 1.26   | 314,501   | 0.00   | 0        | 0.00    | 0           |
| 0.00    | 0          | 1.13  | 107,742   | 0.80  | 77,222    | 9493-Nurse Practitioner Manager      | 48.13 | 77.00  | 0.55   | 82,201    | 0.00   | 0        | 0.00    | 0           |
| 1.00    | 188,443    | 1.00  | 191,552   | 1.00  | 198,160   | 9499-Dental Director                 | 61.75 | 98.80  | 1.00   | 206,285   | 0.00   | 0        | 0.00    | 0           |

| FY17   | ADOPTED    | FY18   | ADOPTED    | FY19   | ADOPTED    |   | Sal   | lary   | FY20 F | PROPOSED   | FY20 | APPROVED | FY20 | ADOPTED  |
|--------|------------|--------|------------|--------|------------|---|-------|--------|--------|------------|------|----------|------|----------|
| FTE    | BASE AMT   | FTE    | BASE AMT   | FTE    | BASE AMT   | POSITION DETAIL                           | MIN   | MAX    | FTE    | BASE AMT   | FTE  | BASE AMT | FTE  | BASE AMT |
| 0.25   | 26,347     | 0.45   | 78,362     | 0.80   | 144,116    | 9501-Deputy Dental Director               | 56.13 | 89.81  | 0.25   | 29,302     | 0.00 | 0        | 0.00 | 0        |
| 8.62   | 778,886    | 7.34   | 661,838    | 10.37  | 932,207    | 9517-Nursing Supervisor                   | 34.70 | 52.05  | 9.50   | 910,436    | 0.00 | 0        | 0.00 | 0        |
| 3.70   | 270,316    | 0.80   | 80,742     | 2.00   | 172,733    | 9518-Nursing Development Consultant       | 34.70 | 52.05  | 2.00   | 208,102    | 0.00 | 0        | 0.00 | 0        |
| 1.00   | 109,656    | 1.00   | 83,197     | 1.00   | 86,067     | 9519-Nursing Director                     | 42.91 | 64.37  | 0.00   | 0          | 0.00 | 0        | 0.00 | 0        |
| 1.00   | 224,801    | 1.00   | 231,777    | 1.00   | 246,965    | 9520-Medical Director                     | 82.18 | 131.50 | 1.00   | 264,804    | 0.00 | 0        | 0.00 | 0        |
| 1.00   | 228,015    | 1.00   | 231,777    | 1.00   | 186,559    | 9521-Health Department Director           | 74.71 | 119.54 | 1.00   | 200,035    | 0.00 | 0        | 0.00 | 0        |
| 0.70   | 145,100    | 0.70   | 147,495    | 0.70   | 157,160    | 9530-EMS Medical Director                 | 74.71 | 119.54 | 0.70   | 168,512    | 0.00 | 0        | 0.00 | 0        |
| 0.80   | 159,319    | 0.80   | 166,800    | 0.80   | 177,730    | 9540-Deputy Health Officer                | 74.71 | 119.54 | 0.80   | 190,568    | 0.00 | 0        | 0.00 | 0        |
| 2.60   | 538,945    | 1.80   | 379,272    | 1.80   | 415,351    | 9541-Deputy Medical Director              | 74.71 | 119.54 | 1.80   | 442,187    | 0.00 | 0        | 0.00 | 0        |
| 0.70   | 155,210    | 0.75   | 173,817    | 0.55   | 135,828    | 9550-Health Officer                       | 82.18 | 131.50 | 0.65   | 172,118    | 0.00 | 0        | 0.00 | 0        |
| 1.00   | 128,167    | 1.00   | 131,474    | 1.00   | 173,939    | 9551-Health Centers Division Ops Director | 56.13 | 89.81  | 1.00   | 186,503    | 0.00 | 0        | 0.00 | 0        |
| 2.33   | 245,131    | 1.33   | 124,380    | 1.33   | 129,288    | 9601-Division Director 1                  | 42.91 | 64.37  | 1.33   | 133,946    | 0.00 | 0        | 0.00 | 0        |
| 1.00   | 132,593    | 1.00   | 134,781    | 0.00   | 0          | 9602-Division Director 2                  | 46.34 | 69.51  | 0.00   | 0          | 0.00 | 0        | 0.00 | 0        |
| 19.58  | 1,755,168  | 20.38  | 1,846,147  | 18.51  | 1,750,747  | 9615-Program Manager 1                    | 34.45 | 53.19  | 17.64  | 1,615,374  | 0.00 | 0        | 0.00 | 0        |
| 2.00   | 293,742    | 2.00   | 298,590    | 2.00   | 308,890    | 9619-Deputy Director                      | 48.13 | 77.00  | 2.00   | 331,718    | 0.00 | 0        | 0.00 | 0        |
| 1.00   | 106,749    | 1.00   | 111,762    | 2.00   | 215,168    | 9621-Human Resources Manager 2            | 42.91 | 64.37  | 2.00   | 223,990    | 0.00 | 0        | 0.00 | 0        |
| 5.00   | 369,865    | 6.00   | 449,280    | 8.00   | 584,691    | 9670-Human Resources Analyst 2            | 28.33 | 42.49  | 8.00   | 628,670    | 0.00 | 0        | 0.00 | 0        |
| 3.00   | 252,634    | 3.00   | 264,496    | 3.00   | 281,827    | 9698-Health Services Development          | 36.18 | 50.65  | 2.00   | 207,556    | 0.00 | 0        | 0.00 | 0        |
| 1.00   | 173,678    | 1.00   | 188,401    | 1.00   | 212,892    | 9699-ICS Director                         | 67.92 | 108.67 | 1.00   | 226,911    | 0.00 | 0        | 0.00 | 0        |
| 1.00   | 83,639     | 1.00   | 87,961     | 1.00   | 93,725     | 9710-Management Assistant                 | 34.45 | 48.24  | 2.00   | 172,435    | 0.00 | 0        | 0.00 | 0        |
| 1.00   | 115,588    | 0.00   | 0          | 0.00   | 0          | 9711-Executive Advisor                    | N/A   | N/A    | 0.00   | 0          | 0.00 | 0        | 0.00 | 0        |
| 2.00   | 205,502    | 1.80   | 190,318    | 2.00   | 185,213    | 9715-Human Resources Manager 1            | 37.13 | 55.70  | 2.00   | 232,596    | 0.00 | 0        | 0.00 | 0        |
| 4.00   | 258,255    | 2.79   | 179,305    | 4.00   | 274,468    | 9720-Operations Administrator             | 28.36 | 39.71  | 2.00   | 155,309    | 0.00 | 0        | 0.00 | 0        |
| 0.33   | 48,468     | 0.33   | 49,629     | 0.33   | 50,967     | 9744-Mental Health Director               | 48.13 | 77.00  | 0.33   | 53,057     | 0.00 | 0        | 0.00 | 0        |
| 4.75   | 417,340    | 4.75   | 436,179    | 6.75   | 589,189    | 9748-Human Resources Analyst, Senior      | 32.43 | 48.65  | 6.75   | 614,085    | 0.00 | 0        | 0.00 | 0        |
| 1.50   | 157,350    | 1.50   | 157,244    | 1.50   | 209,142    | 9797-Principal Investigator Manager       | 46.34 | 69.51  | 1.52   | 220,623    | 0.00 | 0        | 0.00 | 0        |
| 0.87   | 87,164     | 1.10   | 116,252    | 0.00   | 0          | 9798-Principal Investigator               | 42.91 | 64.37  | 0.00   | 0          | 0.00 | 0        | 0.00 | 0        |
| 0.00   | 0          | 0.00   | 0          | 0.00   | -1         | SALARY/ACTG ADJUSTMENTS                   | N/A   | N/A    | 0.00   | -54,713    | 0.00 | 0        | 0.00 | 0        |
| 826.51 | 57,283,102 | 773.38 | 55,934,045 | 751.92 | 59,407,508 | TOTAL BUDGET                              |       |        | 706.00 | 59,557,682 | 0.00 | 0        | 0.00 | 0        |

www.multco.us/budget•Legal Detail 108

| FY17 ACTUAL | FY18 ACTUAL | FY19 ADOPTED | FY19 REVISED | EXPENDITURE DETAIL  | FY20 PROPOSED | FY20 APPROVED | FY20 ADOPTED |
|-------------|-------------|--------------|--------------|---|---------------|---------------|--------------|
| 182,963     | 97,747      | 570,000      | 570,000      | 60550 - Capital Equipment - Expenditure                   | 780,000       | 0             | 0            |
| -3,151      | -8,756      | 0            | 0            | 93009 - Assess Capital                                    | 0             | 0             | 0            |
| 179,812     | 88,991      | 570,000      | 570,000      | TOTAL Capital Outlay                                      | 780,000       | 0             | 0            |
| 0           | 0           | 12,000       | 12,000       | 60150 - County Match & Sharing                            | 12,000        | 0             | 0            |
| 624,820     | 565,419     | 1,077,978    |              | 60155 - Direct Client Assistance                          | 491,820       | 0             | 0            |
| 33,985,447  | 31,500,305  | 35,962,088   | 35,962,088   | 60160 - Pass-Through & Program Support                    | 37,267,416    | 0             | 0            |
| 5,173,626   | 3,878,274   | 2,044,080    | 2,023,945    | 60170 - Professional Services                             | 2,131,757     | 0             | 0            |
| -467,039    | -54,641     | 0            | 0            | 91002 - Assess Passthru/Supp                              | 0             | 0             | 0            |
| 39,316,854  | 35,889,356  | 39,096,146   | 39,076,011   | TOTAL Contractual Services                                | 39,902,993    | 0             | 0            |
| 1,492,039   | 1,419,149   | 1,487,710    | 1,489,428    | 60350 - Indirect Expense                                  | 6,773,274     | 0             | 0            |
| 673,380     | 697,182     | 526,149      | 526,149      | 60370 - Internal Service Telecommunications               | 663,776       | 0             | 0            |
| 7,261,103   | 6,876,482   | 6,039,282    | 6,039,282    | 60380 - Internal Service Data Processing                  | 8,347,806     | 0             | 0            |
| 163,799     | 159,830     | 82,798       | •            | 60410 - Internal Service Fleet Services                   | 213,783       | 0             | 0            |
| 3,887,913   | 3,371,148   | 2,726,531    | 2,726,531    | 60430 - Internal Service Facilities & Property Management | 2,629,326     | 0             | 0            |
| 0           | 0           | 0            | 0            | 60432 - Internal Service Enhanced Building Services       | 512,737       | 0             | C            |
| 0           | 0           | 0            | 0            | 60435 - Internal Service Facilities Service Requests      | 163,684       | 0             | 0            |
| 126,107     | 120,558     | 0            | 0            | 60440 - Internal Service Other                            | 0             | 0             | C            |
| 558,955     | 410,390     | 436,225      |              | 60460 - Internal Service Distribution & Records           | 448,613       | 0             | C            |
| 5,335,896   | 4,962,627   | 5,212,296    |              | 6O355 - Dept Indirect                                     | 0             | 0             | 0            |
| -5,958,300  | -687,014    | 0            |              | 93007 - Assess Int Svc Expenses                           | 0             | 0             | C            |
| 1,461,418   | 1,475,674   | 0            |              | 95430 - Settle Bldg Mgmt Svc                              | 0             | 0             | С            |
| 15,002,307  | 18,806,026  | 16,510,991   | 16,513,946   | TOTAL Internal Services                                   | 19,752,999    | 0             | 0            |
| 359,524     | 351,269     | 188,798      | 188,798      | 60180 - Printing  | 0             | 0             | 0            |
| 57,656      | 13,076      | 31,416       | 31,416       | 60200 - Communications                                    | 41,291        | 0             | 0            |
| 18,651      | 19,785      | 8,549        | 8,549        | 60210 - Rentals   | 11,530        | 0             | C            |
| 32,000      | 36,111      | 275,637      | 275,637      | 60220 - Repairs & Maintenance                             | 104,349       | 0             | C            |
| 5,461       | 12,297      | 8,975        | ,            | 60230 - Postage   | 0             | 0             | 0            |
| 786,107     | 735,594     | 695,073      | •            | 60240 - Supplies  | 795,651       | 0             | 0            |
| 3,494       | 929         | 0            |              | 60245 - Library Books & Materials                         | 0             | 0             | C            |
| 1,940,560   | 1,836,866   | 1,142,274    |              | 60246 - Medical & Dental Supplies                         | 1,365,605     | 0             | 0            |
| 0           | 31          | 7,259        |              | 60250 - Food  | 0             | 0             | 0            |
| 551,447     | 431,704     | 380,492      |              | 60260 - Training & Non-Local Travel                       | 377,220       | 0             | 0            |
| 174,181     | 142,008     | 124,800      | ,            | 60270 - Local Travel                                      | 112,667       | 0             | 0            |
| 271,757     | 342,702     | 83,521       | 83,521       | 60290 - Software, Subscription Computing,<br>Maintenance  | 118,067       | 0             | 0            |
| 13,814,147  | 12,430,758  | 11,035,183   |              | 60310 - Pharmaceuticals                                   | 14,235,499    |               | 0            |
| 68,219      | 103,193     | 65,577       |              | 60340 - Dues & Subscriptions                              | 47,120        | 0             | 0            |
| 444         | 191         | 0            |              | 60660 - Goods Issue                                       | 0             | 0             | 0            |
| -984        | -984        | 0            | 0            | 60680 - Cash Discounts Taken                              | 0             | 0             | 0            |
| 72          | 0           | 0            | 0            | 92002 - Equipment Use                                     | 0             | 0             | 0            |
| -5,577,225  | -4,623,452  | 0            | 0            | 93001 - Assess Matrl & Svcs                               | 0             | 0             | 0            |
| -212        | 0           | 0            | 0            | 93010 - Assess Inv Accnt                                  | 0             | 0             | 0            |

### **Health Department**

| FY17 ACTUAL | FY18 ACTUAL | FY19 ADOPTED | FY19 REVISED | EXPENDITURE DETAIL                          | FY20 PROPOSED | FY20 APPROVED | FY20 ADOPTED |
|-------------|-------------|--------------|--------------|---|---------------|---------------|--------------|
| -3,449      | -238        | 0            | 0            | 93015 - Assess Lib Bks & Mat                | 0             | 0             | 0            |
| -998,930    | -1,374,860  | 0            | 0            | 93016 - Assess Med Supplies                 | 0             | 0             | 0            |
| -216        | 0           | 0            | 0            | 93018 - Assess Clin Support                 | 0             | 0             | 0            |
| 11,502,705  | 10,456,981  | 14,047,554   | 14,044,182   | TOTAL Materials & Supplies                  | 17,208,999    | 0             | 0            |
| 64,731,692  | 61,080,515  | 36,342,892   | 36,313,750   | 60000 - Permanent                           | 39,919,317    | 0             | 0            |
| 3,745,578   | 3,476,226   | 1,223,018    | 1,266,006    | 60100 - Temporary                           | 1,184,999     | 0             | 0            |
| 542,238     | 576,456     | 227,991      | 227,991      | 60110 - Overtime                            | 196,275       | 0             | 0            |
| 935,787     | 911,252     | 569,075      | 569,075      | 60120 - Premium                             | 595,139       | 0             | 0            |
| 20,881,752  | 20,659,282  | 12,986,802   | 12,969,315   | 60130 - Salary Related                      | 15,061,010    | 0             | 0            |
| 723,903     | 629,247     | 331,131      | 354,132      | 60135 - Non Base Fringe                     | 308,045       | 0             | 0            |
| 19,449,762  | 18,266,496  | 12,061,435   | 12,059,443   | 60140 - Insurance Benefits                  | 12,830,314    | 0             | 0            |
| 129,467     | 102,332     | 159,488      | 162,672      | 60145 - Non Base Insurance                  | 35,475        | 0             | 0            |
| -1,523,627  | -1,416,921  | 0            | 0            | 90001 - ATYP Posting (CATS)                 | 0             | 0             | 0            |
| -1,083,584  | -847,862    | 0            | 0            | 90002 - ATYP On Call (CATS)                 | 0             | 0             | 0            |
| -41,909,911 | -41,644,045 | 0            | 0            | 93002 - Assess Labor                        | 0             | 0             | 0            |
| 2,034       | 5,642       | 0            | 0            | 95200 - ATYP Clean Up (Cent)                | 0             | 0             | 0            |
| 66,625,091  | 61,798,618  | 63,901,832   | 63,922,384   | TOTAL Personnel                             | 70,130,574    | 0             | 0            |
| 132,626,770 | 127,039,972 | 134,126,523  | 134,126,523  | TOTAL FUND 1505: Federal/State Program Fund | 147,775,565   | 0             | 0            |

|       | IDLIANTIVIL |       |           |       |           | _                                      |       |       |        |           | 130  | 5: Federal/S | tate Pi | ograffi Fullu |
|-------|-------------|-------|-----------|-------|-----------|--|-------|-------|--------|-----------|------|--------------|---------|---------------|
| FY17  | ADOPTED     | FY18  | ADOPTED   | FY19  | ADOPTED   |  | Sal   | lary  | FY20 F | PROPOSED  | FY20 | APPROVED     | FY20    | ADOPTED       |
| FTE   | BASE AMT    | FTE   | BASE AMT  | FTE   | BASE AMT  | POSITION DETAIL                        | MIN   | MAX   | FTE    | BASE AMT  | FTE  | BASE AMT     | FTE     | BASE AMT      |
| 73.81 | 2,758,485   | 68.24 | 2,685,719 | 89.53 | 3,719,080 | 6001-Office Assistant 2                | 18.47 | 22.57 | 73.25  | 3,203,660 | 0.00 | 0            | 0.00    | 0             |
| 19.25 | 876,526     | 19.98 | 942,306   | 23.58 | 1,159,060 | 6002-Office Assistant/Sr               | 21.30 | 26.08 | 23.95  | 1,237,130 | 0.00 | 0            | 0.00    | 0             |
| 0.00  | 0           | 1.00  | 53,157    | 1.24  | 70,695    | 6003-Clerical Unit Coordinator         | 23.94 | 29.26 | 0.70   | 42,930    | 0.00 | 0            | 0.00    | 0             |
| 2.80  | 122,946     | 4.89  | 218,733   | 0.00  | 0         | 6005-Administrative Specialist         | 24.62 | 30.16 | 0.00   | 0         | 0.00 | 0            | 0.00    | 0             |
| 0.00  | 0           | 0.00  | 0         | 4.56  | 232,831   | 6005-Executive Specialist              | 24.62 | 30.16 | 4.24   | 236,061   | 0.00 | 0            | 0.00    | 0             |
| 48.66 | 2,074,880   | 29.79 | 1,313,552 | 65.19 | 2,987,712 | 6012-Clinic Medical Assistant          | 20.10 | 24.62 | 71.19  | 3,490,361 | 0.00 | 0            | 0.00    | 0             |
| 1.00  | 52,490      | 0.00  | 0         | 0.00  | 0         | 6013-Community Information Spec        | 22.57 | 27.62 | 0.00   | 0         | 0.00 | 0            | 0.00    | 0             |
| 0.40  | 22,904      | 0.40  | 23,890    | 0.40  | 25,457    | 6015-Contract Specialist               | 28.45 | 34.90 | 0.40   | 27,501    | 0.00 | 0            | 0.00    | 0             |
| 2.00  | 99,014      | 1.30  | 65,171    | 3.00  | 136,142   | 6020-Program Technician                | 21.30 | 26.08 | 3.85   | 200,655   | 0.00 | 0            | 0.00    | 0             |
| 10.41 | 662,738     | 10.92 | 679,208   | 10.07 | 647,086   | 6021-Program Specialist                | 28.45 | 34.90 | 14.10  | 912,345   | 0.00 | 0            | 0.00    | 0             |
| 3.21  | 191,840     | 5.14  | 304,333   | 6.75  | 407,333   | 6022-Program Coordinator               | 28.45 | 34.90 | 8.20   | 512,312   | 0.00 | 0            | 0.00    | 0             |
| 2.22  | 116,453     | 4.17  | 205,181   | 7.87  | 406,043   | 6024-Disease Intervention Specialist   | 23.94 | 29.26 | 8.00   | 433,253   | 0.00 | 0            | 0.00    | 0             |
| 0.00  | 0           | 1.00  | 43,572    | 1.00  | 42,984    | 6027-Finance Technician                | 21.30 | 26.08 | 0.45   | 21,083    | 0.00 | 0            | 0.00    | 0             |
| 1.00  | 46,647      | 1.00  | 48,903    | 1.00  | 52,119    | 6029-Finance Specialist 1              | 25.34 | 31.03 | 1.00   | 56,547    | 0.00 | 0            | 0.00    | 0             |
| 0.00  | 0           | 0.00  | 0         | 0.80  | 46,644    | 6030-Finance Specialist 2              | 29.26 | 35.90 | 0.80   | 51,915    | 0.00 | 0            | 0.00    | 0             |
| 1.00  | 63,785      | 0.00  | 0         | 0.00  | 0         | 6032-Finance Specialist/Sr             | 34.90 | 42.90 | 0.00   | 0         | 0.00 | 0            | 0.00    | 0             |
| 1.18  | 71,264      | 1.18  | 71,300    | 1.28  | 83,504    | 6033-Administrative Analyst            | 29.26 | 35.90 | 0.78   | 56,525    | 0.00 | 0            | 0.00    | 0             |
| 2.85  | 111,300     | 0.00  | 0         | 0.00  | 0         | 6046-Community Health Specialist 1     | 19.53 | 23.94 | 0.00   | 0         | 0.00 | 0            | 0.00    | 0             |
| 19.99 | 873,713     | 17.39 | 783,571   | 20.90 | 981,024   | 6047-Community Health Specialist 2     | 21.92 | 26.85 | 20.12  | 1,011,031 | 0.00 | 0            | 0.00    | 0             |
| 2.30  | 190,586     | 3.59  | 281,975   | 4.40  | 368,787   | 6063-Project Manager                   | 36.97 | 45.51 | 2.96   | 255,429   | 0.00 | 0            | 0.00    | 0             |
| 2.05  | 123,922     | 0.87  | 52,186    | 0.96  | 60,145    | 6073-Data Analyst                      | 29.26 | 35.90 | 0.76   | 54,500    | 0.00 | 0            | 0.00    | 0             |
| 1.45  | 69,946      | 0.55  | 29,496    | 1.55  | 80,990    | 6074-Data Technician                   | 23.25 | 28.45 | 1.30   | 75,781    | 0.00 | 0            | 0.00    | 0             |
| 2.98  | 158,245     | 3.25  | 163,899   | 1.80  | 91,460    | 6085-Research/Evaluation Analyst 1     | 23.25 | 28.45 | 1.00   | 48,732    | 0.00 | 0            | 0.00    | 0             |
| 4.34  | 261,971     | 1.64  | 108,113   | 1.60  | 97,817    | 6086-Research/Evaluation Analyst 2     | 29.26 | 35.90 | 2.90   | 193,097   | 0.00 | 0            | 0.00    | 0             |
| 3.27  | 253,821     | 3.25  | 246,599   | 3.50  | 283,737   | 6087-Research/Evaluation Analyst/Sr    | 36.97 | 45.51 | 3.25   | 290,106   | 0.00 | 0            | 0.00    | 0             |
| 9.84  | 706,377     | 13.13 | 952,136   | 14.91 | 1,141,854 | 6088-Program Specialist/Sr             | 33.84 | 41.65 | 12.80  | 1,039,853 | 0.00 | 0            | 0.00    | 0             |
| 26.05 | 1,122,413   | 25.25 | 1,111,498 | 22.80 | 1,032,841 | 6119-Pharmacy Technician               | 20.10 | 24.62 | 23.00  | 1,106,464 | 0.00 | 0            | 0.00    | 0             |
| 0.50  | 27,060      | 0.30  | 17,088    | 0.70  | 46,932    | 6178-Program Communications Specialist | 28.45 | 34.90 | 0.90   | 60,427    | 0.00 | 0            | 0.00    | 0             |
| 1.00  | 40,421      | 1.00  | 42,177    | 1.00  | 44,957    | 6270-Peer Support Specialist           | 20.10 | 24.62 | 1.00   | 48,973    | 0.00 | 0            | 0.00    | 0             |
| 1.23  | 46,435      | 2.15  | 84,179    | 1.95  | 81,597    | 6293-Health Assistant 1                | 17.96 | 21.92 | 2.82   | 118,136   | 0.00 | 0            | 0.00    | 0             |
| 17.68 | 1,148,894   | 15.58 | 1,050,678 | 18.61 | 1,296,047 | 6295-Clinical Services Specialist      | 31.03 | 38.11 | 18.76  | 1,391,921 | 0.00 | 0            | 0.00    | 0             |
| 0.00  | 0           | 0.00  | 0         | 0.00  | 0         | 6296-Case Manager/Sr                   | 27.62 | 33.84 | 2.00   | 134,109   | 0.00 | 0            | 0.00    | 0             |
|       |             |       |           |       |           |  |       |       |        |           |      |              |         |               |

| HEALIF | DEPARTIVIE | IN I  |           |       |           | _  |       |        |        |           | 150    | 5: Federal/S | tate Pr | ogram Fund |
|--------|------------|-------|-----------|-------|-----------|--|-------|--------|--------|-----------|--------|--------------|---------|------------|
| FY17   | ADOPTED    | FY18  | ADOPTED   | FY19  | ADOPTED   |  | Sal   | lary   | FY20 F | PROPOSED  | FY20 / | APPROVED     | FY20    | ADOPTED    |
| FTE    | BASE AMT   | FTE   | BASE AMT  | FTE   | BASE AMT  | POSITION DETAIL                              | MIN   | MAX    | FTE    | BASE AMT  | FTE    | BASE AMT     | FTE     | BASE AMT   |
| 4.90   | 265,906    | 6.90  | 367,413   | 5.00  | 270,397   | 6297-Case Manager 2                          | 25.34 | 31.03  | 7.00   | 405,407   | 0.00   | 0            | 0.00    | 0          |
| 16.36  | 764,530    | 16.07 | 779,254   | 13.80 | 691,544   | 6300-Eligibility Specialist                  | 21.92 | 26.85  | 12.06  | 671,892   | 0.00   | 0            | 0.00    | 0          |
| 7.29   | 403,532    | 10.52 | 604,931   | 12.44 | 741,845   | 6303-Licensed Comm Practical Nurse           | 24.11 | 31.43  | 8.59   | 562,036   | 0.00   | 0            | 0.00    | 0          |
| 6.73   | 730,883    | 6.47  | 751,356   | 7.35  | 900,571   | 6314-Nurse Practitioner                      | 50.61 | 64.73  | 11.47  | 1,430,303 | 0.00   | 0            | 0.00    | 0          |
| 51.92  | 4,073,255  | 41.69 | 3,377,490 | 35.87 | 3,115,901 | 6315-Community Health Nurse                  | 37.50 | 48.21  | 33.94  | 3,121,064 | 0.00   | 0            | 0.00    | 0          |
| 3.00   | 349,115    | 0.72  | 84,838    | 1.60  | 192,718   | 6316-Physician Assistant                     | 50.61 | 64.74  | 1.60   | 204,988   | 0.00   | 0            | 0.00    | 0          |
| 19.28  | 3,510,166  | 9.48  | 1,750,361 | 4.33  | 838,546   | 6317-Physician                               | 86.80 | 113.26 | 3.95   | 835,637   | 0.00   | 0            | 0.00    | 0          |
| 4.10   | 312,442    | 1.15  | 101,091   | 0.15  | 14,066    | 6318-Clinical Psychologist                   | 38.11 | 46.92  | 0.15   | 14,752    | 0.00   | 0            | 0.00    | 0          |
| 0.16   | 8,300      | 0.16  | 8,504     | 0.16  | 8,799     | 6321-Health Information Technician           | 22.57 | 27.62  | 0.16   | 7,990     | 0.00   | 0            | 0.00    | 0          |
| 0.20   | 11,481     | 0.20  | 11,625    | 0.20  | 12,029    | 6322-Health Information Technician/Sr        | 24.62 | 30.16  | 0.20   | 12,643    | 0.00   | 0            | 0.00    | 0          |
| 7.00   | 406,829    | 5.60  | 306,083   | 4.00  | 238,600   | 6333-Medical Laboratory Technician           | 25.34 | 31.03  | 8.00   | 494,875   | 0.00   | 0            | 0.00    | 0          |
| 4.00   | 206,788    | 6.00  | 326,953   | 6.00  | 343,772   | 6335-Medical Technologist                    | 26.08 | 31.94  | 6.00   | 363,465   | 0.00   | 0            | 0.00    | 0          |
| 2.00   | 121,876    | 4.00  | 255,135   | 3.55  | 233,403   | 6340-Dietitian (Nutritionist)                | 29.26 | 35.90  | 3.60   | 246,294   | 0.00   | 0            | 0.00    | 0          |
| 14.00  | 657,318    | 14.00 | 676,543   | 12.80 | 644,413   | 6342-Nutrition Assistant                     | 20.68 | 25.34  | 11.05  | 577,129   | 0.00   | 0            | 0.00    | 0          |
| 34.04  | 1,535,108  | 35.33 | 1,604,191 | 18.50 | 863,035   | 6346-Dental Assistant/Efda                   | 20.68 | 25.34  | 37.50  | 1,865,804 | 0.00   | 0            | 0.00    | 0          |
| 2.93   | 211,973    | 2.25  | 165,978   | 1.79  | 146,597   | 6348-Dental Hygienist                        | 33.84 | 41.65  | 1.00   | 87,298    | 0.00   | 0            | 0.00    | 0          |
| 9.56   | 526,487    | 5.39  | 306,349   | 3.71  | 213,213   | 6352-Health Educator                         | 26.85 | 32.88  | 4.80   | 310,752   | 0.00   | 0            | 0.00    | 0          |
| 0.74   | 48,447     | 0.74  | 47,940    | 0.17  | 11,675    | 6356-Environmental Health Specialist         | 29.26 | 35.90  | 0.16   | 11,872    | 0.00   | 0            | 0.00    | 0          |
| 0.25   | 16,641     | 0.10  | 6,741     | 0.10  | 6,974     | 6359-Nuisance Enforcement Officer            | 28.45 | 34.90  | 0.10   | 7,315     | 0.00   | 0            | 0.00    | 0          |
| 0.00   | 0          | 1.00  | 61,651    | 2.00  | 135,873   | 6360-Epidemiologist                          | 31.94 | 39.26  | 2.50   | 179,470   | 0.00   | 0            | 0.00    | 0          |
| 0.00   | 0          | 0.00  | 0         | 1.00  | 83,245    | 6361-Epidemiologist Senior                   | 36.97 | 45.51  | 0.00   | 0         | 0.00   | 0            | 0.00    | 0          |
| 0.00   | 0          | 0.00  | 0         | 6.00  | 484,896   | 6363-Pre-Commitment Investigator             | 32.88 | 40.45  | 6.00   | 501,030   | 0.00   | 0            | 0.00    | 0          |
| 48.46  | 3,360,091  | 47.20 | 3,340,081 | 39.22 | 2,867,519 | 6365-Mental Health Consultant                | 31.03 | 38.11  | 45.69  | 3,470,003 | 0.00   | 0            | 0.00    | 0          |
| 3.20   | 257,560    | 3.40  | 264,314   | 3.20  | 250,729   | 6456-Data Analyst/Sr                         | 34.90 | 42.90  | 1.80   | 156,286   | 0.00   | 0            | 0.00    | 0          |
| 0.00   | 0          | 0.00  | 0         | 1.00  | 58,764    | 6500-Operations Process Specialist           | 29.26 | 35.90  | 0.85   | 60,147    | 0.00   | 0            | 0.00    | 0          |
| 1.10   | 84,347     | 1.20  | 98,551    | 1.19  | 92,675    | 6501-Business Process Consultant             | 35.90 | 44.20  | 1.00   | 84,575    | 0.00   | 0            | 0.00    | 0          |
| 0.87   | 59,751     | 0.00  | 0         | 0.00  | 0         | 9006-Administrative Analyst                  | 26.48 | 39.71  | 0.00   | 0         | 0.00   | 0            | 0.00    | 0          |
| 9.48   | 556,996    | 7.05  | 423,693   | 4.05  | 255,745   | 9025-Operations Supervisor                   | 25.72 | 36.01  | 4.84   | 303,258   | 0.00   | 0            | 0.00    | 0          |
| 0.20   | 19,858     | 1.10  | 94,200    | 0.30  | 30,811    | 9041-Research Scientist                      | 37.13 | 55.70  | 0.95   | 102,877   | 0.00   | 0            | 0.00    | 0          |
| 0.00   | 0          | 0.00  | 0         | 0.00  | 0         | 9063-Project Manager                         | 34.45 | 48.24  | 1.00   | 100,716   | 0.00   | 0            | 0.00    | 0          |
| 25.70  | 3,087,044  | 25.73 | 3,182,038 | 24.23 |           | 9355-Pharmacist                              | 46.34 | 69.51  | 24.33  | 3,349,538 | 0.00   | 0            | 0.00    |            |
| 1.00   | 149,002    | 1.00  | 155,999   | 1.00  | 166,221   | 9357-Pharmacy & Clinic Sup Services Director | 56.13 | 89.81  | 1.00   | 168,029   | 0.00   | 0            | 0.00    | 0          |

1505: Federal/State Program Fund

| FY17   | ADOPTED    | FY18   | ADOPTED    | FY19   | ADOPTED    |                                     | Sal   | ary    | FY20 F | PROPOSED   | FY20 / | APPROVED | FY20 | ADOPTED  |
|--------|------------|--------|------------|--------|------------|-------------------------------------|-------|--------|--------|------------|--------|----------|------|----------|
| FTE    | BASE AMT   | FTE    | BASE AMT   | FTE    | BASE AMT   | POSITION DETAIL                     | MIN   | MAX    | FTE    | BASE AMT   | FTE    | BASE AMT | FTE  | BASE AMT |
| 13.88  | 1,061,396  | 12.53  | 1,014,301  | 13.64  | 1,134,124  | 9361-Program Supervisor             | 29.77 | 45.94  | 13.90  | 1,202,876  | 0.00   | 0        | 0.00 | 0        |
| 0.14   | 14,625     | 1.18   | 98,447     | 0.25   | 27,914     | 9364-Manager 2                      | 37.13 | 55.70  | 0.49   | 57,334     | 0.00   | 0        | 0.00 | 0        |
| 3.60   | 390,765    | 2.44   | 247,511    | 1.85   | 201,224    | 9365-Manager, Sr                    | 39.73 | 59.60  | 2.10   | 217,025    | 0.00   | 0        | 0.00 | 0        |
| 0.10   | 11,368     | 0.10   | 11,555     | 0.10   | 11,954     | 9366-Quality Manager                | 39.73 | 59.60  | 0.10   | 12,444     | 0.00   | 0        | 0.00 | 0        |
| 1.75   | 262,587    | 1.50   | 239,677    | 0.18   | 30,018     | 9390-Dentist                        | 51.98 | 83.16  | 0.00   | 0          | 0.00   | 0        | 0.00 | 0        |
| 3.21   | 594,828    | 3.46   | 652,755    | 0.69   | 154,914    | 9490-Site Medical Director          | 74.71 | 119.54 | 1.18   | 280,315    | 0.00   | 0        | 0.00 | 0        |
| 0.78   | 177,852    | 0.90   | 208,599    | 0.66   | 160,542    | 9491-Psychiatrist                   | 74.71 | 119.54 | 0.86   | 195,940    | 0.00   | 0        | 0.00 | 0        |
| 1.00   | 80,560     | 0.50   | 62,397     | 0.90   | 123,267    | 9493-Nurse Practitioner Manager     | 48.13 | 77.00  | 1.15   | 161,339    | 0.00   | 0        | 0.00 | 0        |
| 0.00   | 0          | 0.55   | 95,776     | 0.00   | 0          | 9501-Deputy Dental Director         | 56.13 | 89.81  | 0.00   | 0          | 0.00   | 0        | 0.00 | 0        |
| 4.98   | 486,565    | 7.26   | 682,648    | 2.33   | 242,231    | 9517-Nursing Supervisor             | 34.70 | 52.05  | 1.30   | 137,246    | 0.00   | 0        | 0.00 | 0        |
| 0.10   | 6,619      | 0.00   | 0          | 0.00   | 0          | 9518-Nursing Development Consultant | 34.70 | 52.05  | 0.00   | 0          | 0.00   | 0        | 0.00 | 0        |
| 1.30   | 211,298    | 1.30   | 221,219    | 1.30   | 235,715    | 9540-Deputy Health Officer          | 74.71 | 119.54 | 1.30   | 252,742    | 0.00   | 0        | 0.00 | 0        |
| 0.20   | 44,340     | 0.20   | 46,372     | 0.35   | 86,440     | 9550-Health Officer                 | 82.18 | 131.50 | 0.25   | 66,207     | 0.00   | 0        | 0.00 | 0        |
| 0.34   | 41,742     | 0.34   | 42,431     | 0.34   | 44,530     | 9601-Division Director 1            | 42.91 | 64.37  | 0.34   | 45,694     | 0.00   | 0        | 0.00 | 0        |
| 10.47  | 958,514    | 11.52  | 1,125,916  | 9.44   | 917,124    | 9615-Program Manager 1              | 34.45 | 53.19  | 9.30   | 953,613    | 0.00   | 0        | 0.00 | 0        |
| 0.00   | 0          | 0.00   | 0          | 0.00   | 0          | 9720-Operations Administrator       | 28.36 | 39.71  | 1.00   | 68,480     | 0.00   | 0        | 0.00 | 0        |
| 0.34   | 49,936     | 0.34   | 51,132     | 0.34   | 52,511     | 9744-Mental Health Director         | 48.13 | 77.00  | 0.34   | 54,664     | 0.00   | 0        | 0.00 | 0        |
| 0.25   | 33,145     | 0.26   | 35,042     | 0.15   | 20,916     | 9797-Principal Investigator Manager | 46.34 | 69.51  | 0.28   | 40,641     | 0.00   | 0        | 0.00 | 0        |
| 2.29   | 241,495    | 2.23   | 244,168    | 1.41   | 158,965    | 9798-Principal Investigator         | 42.91 | 64.37  | 1.17   | 154,475    | 0.00   | 0        | 0.00 | 0        |
| 0.00   | 0          | 0.00   | 0          | 0.00   | 0          | SALARY/ACTG ADJUSTMENTS             | N/A   | N/A    | 0.00   | 0          | 0.00   | 0        | 0.00 | 0        |
| 585.67 | 38,698,437 | 538.02 | 35,811,869 | 559.59 | 36,342,892 | TOTAL BUDGET                        |       |        | 580.83 | 39,919,317 | 0.00   | 0        | 0.00 | 0        |

www.multco.us/budget•Legal Detail 113

| FY17 ACTUAL           | FY18 ACTUAL           | FY19 ADOPTED          | FY19 REVISED                          | EXPENDITURE DETAIL  | FY20 PROPOSED | FY20 APPROVED | FY20 ADOPTED |
|-----------------------|-----------------------|-----------------------|---------------------------------------|---|---------------|---------------|--------------|
| 11,187                | 221,437               | 348,710               |                                       | 60155 - Direct Client Assistance  | 235,710       |               | 0            |
|                       |                       |                       | · · · · · · · · · · · · · · · · · · · |   | 1             | 0             | ٥            |
| 20,581,608<br>726,235 | 19,585,278<br>585,643 | 29,845,696<br>791,235 |                                       | 60160 - Pass-Through & Program Support<br>60170 - Professional Services | 20,931,337    | 0             | ٥            |
|                       |                       | ·                     |                                       | TOTAL Contractual Services  | 754,374       | 0             | 0            |
| 21,319,029            | 20,392,359            | 30,985,641            | 30,969,620                            | TOTAL Contractual Services  | 21,921,421    | ١             | ď            |
| 232,675               | 268,846               | 374,801               | 375,200                               | 60350 - Indirect Expense  | 1,730,901     | 0             | 0            |
| 110,702               | 103,731               | 89,776                | 89,776                                | 60370 - Internal Service Telecommunications                             | 116,877       | 0             | 0            |
| 857,272               | 433,553               | 1,061,039             |                                       | 60380 - Internal Service Data Processing                                | 1,187,359     | 0             | 0            |
| 52,004                | 49,687                | 110,992               | 110,992                               | 60410 - Internal Service Fleet Services                                 | 86,294        | 0             | 0            |
| 456,186               | 515,866               | 891,975               | 891,975                               | 60430 - Internal Service Facilities & Property Management               | 985,563       | 0             | 0            |
| 0                     | 0                     | 0                     | 0                                     | 60432 - Internal Service Enhanced Building Services                     | 192,608       | 0             | 0            |
| 0                     | 0                     | 0                     | 0                                     | 60435 - Internal Service Facilities Service Requests                    | 14,883        | 0             | 0            |
| 57,162                | 0                     | 0                     | 0                                     | 60440 - Internal Service Other  | 0             | 0             | 0            |
| 30,474                | 12,644                | 15,323                |                                       | 60460 - Internal Service Distribution & Records                         | 35,750        |               | 0            |
| 833,751               | 946,457               | 1,313,143             |                                       | 6O355 - Dept Indirect   | 0             | 0             | 0            |
| 92,177                | 129,852               | 0                     |                                       | 95430 - Settle Bldg Mgmt Svc  | 0             | 0             | 0            |
| 2,722,402             | 2,460,636             | 3,857,049             | 3,858,843                             | TOTAL Internal Services   | 4,350,235     | 0             | 0            |
| 50,148                | 6,570                 | 9,600                 | 9,600                                 | 60180 - Printing  | 0             | 0             | 0            |
| 2,302                 | 2,836                 | 0                     | 0                                     | 60200 - Communications  | 0             | 0             | 0            |
| 230                   | 500                   | 0                     | _                                     | 60210 - Rentals   | 0             | 0             | 0            |
| 0                     | 65                    | 8,141                 |                                       | 60220 - Repairs & Maintenance   | 8,129         |               | 0            |
| 17,007                | 21                    | 0                     |                                       | 60230 - Postage   | 0             | 0             | 0            |
| 40,043                | 69,959                | 21,720                | · · · · · · · · · · · · · · · · · · · | 60240 - Supplies  | 50,738        |               | 0            |
| 166                   | 539                   | 0                     |                                       | 60245 - Library Books & Materials                                       | 0             | 0             | 0            |
| 202                   | 2                     | 0                     |                                       | 60246 - Medical & Dental Supplies                                       | 0             | 0             | 0            |
| 359                   | 0                     | 0                     |                                       | 60250 - Food  | 0             | 0             | 0            |
| 22,511                | 18,765                | 33,000                |                                       | 60260 - Training & Non-Local Travel                                     | 41,000        | 0             | 0            |
| 8,982                 | 12,821                | 7,346                 |                                       | 60270 - Local Travel  | 7,346         |               | 0            |
| 196,861               | 182,803               | 252,241               |                                       | 60290 - Software, Subscription Computing, Maintenance                   | 278,273       | 0             | 0            |
| 549                   | 412                   | 58,005                | 58,005                                | 60340 - Dues & Subscriptions  | 58,005        | 0             | 0            |
| 339,361               | 295,293               | 390,053               | 390,053                               | TOTAL Materials & Supplies  | 443,491       | 0             | 0            |
| 5,248,618             | 5,661,428             | 7,967,937             | 7,961,191                             | 60000 - Permanent   | 8,752,950     | 0             | 0            |
| 177,259               | 513,592               | 130,993               | 147,927                               | 60100 - Temporary   | 287,926       | 0             | 0            |
| 50,098                | 74,780                | 0                     | 0                                     | 60110 - Overtime  | 0             | 0             | 0            |
| 40,292                | 56,060                | 44,350                | 44,350                                | 60120 - Premium   | 48,398        | 0             | 0            |
| 1,661,987             | 1,889,039             | 2,725,780             | 2,721,065                             | 60130 - Salary Related  | 3,191,572     | 0             | 0            |
| 39,042                | 77,359                | 34,798                | 42,855                                | 60135 - Non Base Fringe   | 24,244        | 0             | 0            |
| 1,603,997             | 1,709,416             | 2,502,049             | 2,501,585                             | 60140 - Insurance Benefits  | 2,624,698     | 0             | 0            |
| 5,521                 | 10,721                | 5,544                 |                                       | 60145 - Non Base Insurance  | 4,607         | 0             | 0            |
| 48                    | 1,824                 | 0                     |                                       | 90001 - ATYP Posting (CATS)   | 0             | 0             | 0            |
| 0                     | 30                    | 0                     |                                       | 90002 - ATYP On Call (CATS)   | 0             | 0             | 0            |
| -12,148               | 0                     | 0                     | 0                                     | 93002 - Assess Labor  | 0             | 0             | 0            |

### **Health Department**

| FY17 ACTUAL | FY18 ACTUAL | FY19 ADOPTED | FY19 REVISED | EXPENDITURE DETAIL                                   | FY20 PROPOSED | FY20 APPROVED | FY20 ADOPTED |
|-------------|-------------|--------------|--------------|--|---------------|---------------|--------------|
| -1,280      | 16          | 0            | 0            | 95200 - ATYP Clean Up (Cent)                         | 0             | 0             | 0            |
| 8,813,434   | 9,994,266   | 13,411,451   | 13,425,678   | TOTAL Personnel                                      | 14,934,395    | 0             | 0            |
| 33,194,226  | 33,142,554  | 48,644,194   | , ,          | TOTAL FUND 3002: Behavioral Health Managed Care Fund | 41,649,542    | 0             | 0            |

3002: Behavioral Health Managed Care Fund

| FY17  | ADOPTED   | FY18  | ADOPTED   | FY19   | ADOPTED   |                                       | Sal   | ary    | FY20 F | PROPOSED  | FY20 / | APPROVED | FY20 | ADOPTED  |
|-------|-----------|-------|-----------|--------|-----------|---------------------------------------|-------|--------|--------|-----------|--------|----------|------|----------|
| FTE   | BASE AMT  | FTE   | BASE AMT  | FTE    | BASE AMT  | POSITION DETAIL                       | MIN   | MAX    | FTE    | BASE AMT  | FTE    | BASE AMT | FTE  | BASE AMT |
| 4.55  | 176,762   | 3.75  | 156,875   | 5.45   | 225,011   | 6001-Office Assistant 2               | 18.47 | 22.57  | 4.95   | 219,882   | 0.00   | 0        | 0.00 | 0        |
| 1.85  | 86,636    | 1.10  | 51,430    | 1.10   | 54,754    | 6002-Office Assistant/Sr              | 21.30 | 26.08  | 1.10   | 55,171    | 0.00   | 0        | 0.00 | 0        |
| 0.33  | 14,968    | 1.33  | 65,611    | 0.00   | 0         | 6005-Administrative Specialist        | 24.62 | 30.16  | 0.00   | 0         | 0.00   | 0        | 0.00 | 0        |
| 0.00  | 0         | 0.00  | 0         | 1.33   | 70,338    | 6005-Executive Specialist             | 24.62 | 30.16  | 1.33   | 76,587    | 0.00   | 0        | 0.00 | 0        |
| 0.60  | 34,356    | 0.60  | 35,835    | 0.60   | 38,185    | 6015-Contract Specialist              | 28.45 | 34.90  | 0.60   | 41,251    | 0.00   | 0        | 0.00 | 0        |
| 1.60  | 94,218    | 0.80  | 51,796    | 2.65   | 161,961   | 6021-Program Specialist               | 28.45 | 34.90  | 3.95   | 266,357   | 0.00   | 0        | 0.00 | 0        |
| 0.66  | 39,690    | 0.66  | 40,289    | 0.66   | 44,076    | 6033-Administrative Analyst           | 29.26 | 35.90  | 0.66   | 48,910    | 0.00   | 0        | 0.00 | 0        |
| 3.93  | 240,252   | 2.98  | 192,153   | 2.98   | 203,739   | 6073-Data Analyst                     | 29.26 | 35.90  | 2.48   | 181,309   | 0.00   | 0        | 0.00 | 0        |
| 2.15  | 106,129   | 2.20  | 114,182   | 2.25   | 118,699   | 6074-Data Technician                  | 23.25 | 28.45  | 1.50   | 81,980    | 0.00   | 0        | 0.00 | 0        |
| 0.00  | 0         | 0.00  | 0         | 0.00   | 0         | 6086-Research/Evaluation Analyst 2    | 29.26 | 35.90  | 0.00   | 0         | 0.00   | 0        | 0.00 | 0        |
| 0.00  | 0         | 0.50  | 37,828    | 0.50   | 40,219    | 6087-Research/Evaluation Analyst/Sr   | 36.97 | 45.51  | 0.50   | 43,440    | 0.00   | 0        | 0.00 | 0        |
| 8.65  | 644,146   | 11.58 | 849,201   | 13.30  | 1,000,593 | 6088-Program Specialist/Sr            | 33.84 | 41.65  | 14.10  | 1,133,912 | 0.00   | 0        | 0.00 | 0        |
| 8.00  | 499,550   | 14.00 | 882,442   | 24.00  | 1,542,034 | 6295-Clinical Services Specialist     | 31.03 | 38.11  | 25.00  | 1,759,193 | 0.00   | 0        | 0.00 | 0        |
| 1.00  | 48,051    | 3.00  | 155,830   | 5.00   | 266,762   | 6297-Case Manager 2                   | 25.34 | 31.03  | 3.00   | 180,575   | 0.00   | 0        | 0.00 | 0        |
| 0.48  | 24,899    | 0.48  | 25,513    | 0.48   | 26,397    | 6321-Health Information Technician    | 22.57 | 27.62  | 0.48   | 23,970    | 0.00   | 0        | 0.00 | 0        |
| 0.60  | 34,442    | 0.60  | 34,876    | 0.60   | 36,086    | 6322-Health Information Technician/Sr | 24.62 | 30.16  | 0.60   | 37,929    | 0.00   | 0        | 0.00 | 0        |
| 34.18 | 2,260,860 | 27.85 | 1,872,288 | 37.96  | 2,625,125 | 6365-Mental Health Consultant         | 31.03 | 38.11  | 39.94  | 2,914,603 | 0.00   | 0        | 0.00 | 0        |
| 1.60  | 121,631   | 2.00  | 151,313   | 2.00   | 158,463   | 6456-Data Analyst/Sr                  | 34.90 | 42.90  | 1.84   | 158,044   | 0.00   | 0        | 0.00 | 0        |
| 0.60  | 42,115    | 0.60  | 51,221    | 0.60   | 52,997    | 6501-Business Process Consultant      | 35.90 | 44.20  | 0.00   | 0         | 0.00   | 0        | 0.00 | 0        |
| 6.34  | 470,446   | 6.84  | 547,442   | 8.84   | 678,097   | 9361-Program Supervisor               | 29.77 | 45.94  | 10.44  | 912,526   | 0.00   | 0        | 0.00 | 0        |
| 0.00  | 0         | 0.00  | 0         | 0.00   | 0         | 9364-Manager 2                        | 37.13 | 55.70  | 0.25   | 29,268    | 0.00   | 0        | 0.00 | 0        |
| 1.50  | 128,108   | 1.50  | 170,333   | 1.50   | 159,386   | 9365-Manager, Sr                      | 39.73 | 59.60  | 1.50   | 186,660   | 0.00   | 0        | 0.00 | 0        |
| 0.80  | 90,942    | 0.80  | 92,442    | 0.80   | 95,632    | 9366-Quality Manager                  | 39.73 | 59.60  | 0.80   | 99,552    | 0.00   | 0        | 0.00 | 0        |
| 0.12  | 27,362    | 0.24  | 55,626    | 0.48   | 116,759   | 9491-Psychiatrist                     | 74.71 | 119.54 | 0.48   | 119,809   | 0.00   | 0        | 0.00 | 0        |
| 0.33  | 40,514    | 0.33  | 41,183    | 0.33   | 43,220    | 9601-Division Director 1              | 42.91 | 64.37  | 0.33   | 44,350    | 0.00   | 0        | 0.00 | 0        |
| 0.85  | 84,562    | 0.85  | 85,641    | 1.85   | 158,437   | 9615-Program Manager 1                | 34.45 | 53.19  | 0.85   | 84,614    | 0.00   | 0        | 0.00 | 0        |
| 0.33  | 48,468    | 0.33  | 49,629    | 0.33   | 50,967    | 9744-Mental Health Director           | 48.13 | 77.00  | 0.33   | 53,057    | 0.00   | 0        | 0.00 | 0        |
| 0.00  | 0         | 0.00  | 0         | 0.00   | 0         | SALARY/ACTG ADJUSTMENTS               | N/A   | N/A    | 0.00   | 1         | 0.00   | 0        | 0.00 | 0        |
| 81.05 | 5,359,107 | 84.92 | 5,810,979 | 115.59 | 7,967,937 | TOTAL BUDGET                          |       |        | 117.01 | 8,752,950 | 0.00   | 0        | 0.00 | 0        |

Library Fund

| FY17 ACTUAL | FY18 ACTUAL | FY19 ADOPTED | FY19 REVISED | EXPENDITURE DETAIL   | FY20 PROPOSED | FY20 APPROVED | FY20 ADOPTED |
|-------------|-------------|--------------|--------------|--|---------------|---------------|--------------|
| 108,438     | 300         | 20,000       | 20,000       | 60550 - Capital Equipment - Expenditure                      | 20,000        | 0             | 0            |
| 108,438     | 300         | 20,000       |              | TOTAL Capital Outlay   | 20,000        | 0             | 0            |
| 1,678,364   | 1,282,687   | 1,712,517    | 2.146.925    | 60170 - Professional Services                                | 1,586,709     | 0             | 0            |
| 1,678,364   | 1,282,687   | 1,712,517    |              | TOTAL Contractual Services                                   | 1,586,709     | 0             | 0            |
|             |             |              |              |  |               |               |              |
| 1,249,302   | 1,322,777   | 1,508,328    |              | 60350 - Indirect Expense                                     | 1,494,865     | 0             | 0            |
| 149,180     | 197,834     | 271,827      |              | 60370 - Internal Service Telecommunications                  | 241,825       | 0             | 0            |
| 5,467,851   | 7,092,284   | 6,911,043    |              | 60380 - Internal Service Data Processing                     | 7,199,657     | 0             | 0            |
| 101,988     | 116,742     | 122,829      | •            | 60410 - Internal Service Fleet Services                      | 133,715       | 0             | 0            |
| 5,626,261   | 6,110,554   | 6,960,821    |              | 60430 - Internal Service Facilities & Property<br>Management | 8,000,148     | 0             | 0            |
| 0           | 0           | 0            |              | 60432 - Internal Service Enhanced Building Services          | 369,680       | 0             | 0            |
| 0           | 0           | 0            | 1,568,970    | 60435 - Internal Service Facilities Service Requests         | 512,134       | 0             | 0            |
| 492,316     | 294,777     | 279,979      | 279,979      | 60440 - Internal Service Other                               | 298,177       | 0             | 0            |
| 125,000     | 0           | 0            | 0            | 60450 - Internal Service Capital Debt Retirement Fund        | 0             | 0             | 0            |
| 12,300      | 12,756      | 15,989       | 15,989       | 60460 - Internal Service Distribution & Records              | 33,268        | 0             | 0            |
| 0           | 0           | 0            | 0            | 93007 - Assess Int Svc Expenses                              | 0             | 0             | 0            |
| 757,864     | 908,230     | 0            | 0            | 95430 - Settle Bldg Mgmt Svc                                 | 0             | 0             | 0            |
| 13,982,062  | 16,055,954  | 16,070,816   | 16,567,231   | TOTAL Internal Services                                      | 18,283,469    | 0             | 0            |
| 259,013     | 260,189     | 332,059      | 0            | 60180 - Printing   | 0             | 0             | 0            |
| 36,824      | 17,489      | 22,882       | 22,882       | 60200 - Communications                                       | 19,257        | 0             | 0            |
| 24,393      | 19,753      | 21,935       | 21,935       | 60210 - Rentals  | 126,430       | 0             | 0            |
| 68,554      | 67,704      | 634,848      | 139,453      | 60220 - Repairs & Maintenance                                | 142,900       | 0             | 0            |
| 111,672     | 133,754     | 164,299      | 0            | 60230 - Postage  | 0             | 0             | 0            |
| 1,281,624   | 1,380,202   | 2,053,213    | 2,077,718    | 60240 - Supplies   | 1,757,329     | 0             | 0            |
| 7,272,515   | 7,527,893   | 7,010,000    |              | 60245 - Library Books & Materials                            | 7,052,600     | 0             | 0            |
| 268         | 461         | 0            | 0            | 60246 - Medical & Dental Supplies                            | 0             | 0             | 0            |
| 145,294     | 205,254     | 312,256      |              | 60260 - Training & Non-Local Travel                          | 355,872       | 0             | 0            |
| 51,581      | 50,648      | 75,100       |              | 60270 - Local Travel   | 69,450        | 0             | 0            |
| 140         | 0           | 0            |              | 60280 - Insurance  | 0             | 0             | 0            |
| 553,345     | 588,619     | 1,744,286    | 1,744,286    | 60290 - Software, Subscription Computing,<br>Maintenance     | 1,773,136     | 0             | 0            |
| 0           | 851         | 0            | 0            | 60310 - Pharmaceuticals                                      | 0             | 0             | 0            |
| 35          | 0           | 0            |              | 60330 - Claims Paid  | 0             | 0             | 0            |
| 43,955      | 48,252      | 57,185       | 57,185       | 60340 - Dues & Subscriptions                                 | 53,797        | 0             | 0            |
| 948         | 0           | 0            | 0            | 60660 - Goods Issue  | 0             | 0             | 0            |
| -419        | -470        | 0            | 0            | 60680 - Cash Discounts Taken                                 | 0             | 0             | 0            |
| 54          | 0           | 0            | 0            | 92002 - Equipment Use  | 0             | 0             | 0            |
| 174         | 198         | 0            | 0            | 93001 - Assess Matrl & Svcs                                  | 0             | 0             | 0            |
| 9,849,970   | 10,300,798  | 12,428,063   |              | TOTAL Materials & Supplies                                   | 11,350,771    | 0             | 0            |
| 27,311,325  | 28,060,964  | 29,534,208   | 29,549,089   | 60000 - Permanent  | 30,845,914    | 0             | 0            |
| 692,155     | 774,590     | 1,867,304    | 1,883,037    | 60100 - Temporary  | 1,436,753     | 0             | 0            |
| 27,851      | 27,294      |              |              | 60110 - Overtime   | 29,848        | 0             | 0            |

Library FUND 1510: Library Fund

| FY17 ACTUAL | FY18 ACTUAL | FY19 ADOPTED | FY19 REVISED | EXPENDITURE DETAIL            | FY20 PROPOSED | FY20 APPROVED | FY20 ADOPTED |
|-------------|-------------|--------------|--------------|-------------------------------|---------------|---------------|--------------|
| 241,969     | 337,142     | 393,634      | 393,634      | 60120 - Premium               | 411,236       | 0             | 0            |
| 9,156,573   | 9,818,206   | 10,760,448   | 10,765,330   | 60130 - Salary Related        | 11,890,074    | 0             | 0            |
| 142,326     | 146,873     | 160,000      | 160,000      | 60135 - Non Base Fringe       | 160,000       | 0             | 0            |
| 9,768,807   | 10,098,858  | 11,013,770   | 11,014,699   | 60140 - Insurance Benefits    | 11,113,621    | 0             | 0            |
| 14,320      | 13,116      | 100,000      | 100,000      | 60145 - Non Base Insurance    | 100,000       | 0             | 0            |
| -33,214     | -98,133     | 0            | 0            | 90001 - ATYP Posting (CATS)   | 0             | 0             | 0            |
| -79         | -1,562      | 0            | 0            | 90002 - ATYP On Call (CATS)   | 0             | 0             | 0            |
| 0           | 0           | 0            | 0            | 93002 - Assess Labor          | 0             | 0             | 0            |
| 0           | 0           | 0            | 0            | 95200 - ATYP Clean Up (Cent)  | 0             | 0             | 0            |
| 47,322,032  | 49,177,348  | 53,868,963   | 53,905,388   | TOTAL Personnel               | 55,987,446    | 0             | 0            |
| 72,940,866  | 76,817,086  | 84,100,359   | 84,100,359   | TOTAL FUND 1510: Library Fund | 87,228,395    | 0             | 0            |

| LIDKAK | . T       |        |           |        |           | _                                       |       |       |        |           |      |          | 1510: L | ibrary Fund |
|--------|-----------|--------|-----------|--------|-----------|---|-------|-------|--------|-----------|------|----------|---------|-------------|
| FY17   | ADOPTED   | FY18   | ADOPTED   | FY19   | ADOPTED   |   | Sa    | lary  | FY20 I | PROPOSED  | FY20 | APPROVED | FY20    | ADOPTED     |
| FTE    | BASE AMT  | FTE    | BASE AMT  | FTE    | BASE AMT  | POSITION DETAIL                         | MIN   | MAX   | FTE    | BASE AMT  | FTE  | BASE AMT | FTE     | BASE AMT    |
| 1.25   | 51,799    | 1.25   | 54,054    | 1.25   | 50,927    | 6001-Office Assistant 2                 | 18.47 | 22.57 | 1.25   | 59,133    | 0.00 | 0        | 0.00    | 0           |
| 6.70   | 299,190   | 16.70  | 716,756   | 17.20  | 781,177   | 6002-Office Assistant/Sr                | 21.30 | 26.08 | 18.50  | 890,560   | 0.00 | 0        | 0.00    | 0           |
| 3.00   | 142,915   | 3.00   | 139,542   | 0.00   | 0         | 6005-Administrative Specialist          | 24.62 | 30.16 | 0.00   | 0         | 0.00 | 0        | 0.00    | 0           |
| 0.00   | 0         | 0.00   | 0         | 3.00   | 155,145   | 6005-Executive Specialist               | 24.62 | 30.16 | 3.00   | 168,358   | 0.00 | 0        | 0.00    | 0           |
| 1.00   | 68,169    | 1.00   | 71,075    | 1.00   | 75,766    | 6017-Facilities Specialist 2            | 31.94 | 39.26 | 2.00   | 164,176   | 0.00 | 0        | 0.00    | 0           |
| 2.00   | 99,014    | 1.00   | 50,131    | 1.00   | 42,136    | 6020-Program Technician                 | 21.30 | 26.08 | 1.00   | 54,664    | 0.00 | 0        | 0.00    | 0           |
| 0.00   | 0         | 0.00   | 0         | 1.75   | 117,592   | 6021-Program Specialist                 | 28.45 | 34.90 | 2.75   | 197,987   | 0.00 | 0        | 0.00    | 0           |
| 9.25   | 561,960   | 12.00  | 758,440   | 10.25  | 659,403   | 6022-Program Coordinator                | 28.45 | 34.90 | 10.25  | 706,953   | 0.00 | 0        | 0.00    | 0           |
| 1.00   | 70,894    | 1.00   | 73,628    | 1.00   | 78,850    | 6026-Budget Analyst                     | 33.84 | 41.65 | 1.00   | 85,202    | 0.00 | 0        | 0.00    | 0           |
| 0.00   | 0         | 1.00   | 40,419    | 1.00   | 44,399    | 6027-Finance Technician                 | 21.30 | 26.08 | 0.00   | 0         | 0.00 | 0        | 0.00    | 0           |
| 1.00   | 52,625    | 1.00   | 54,933    | 1.00   | 58,458    | 6029-Finance Specialist 1               | 25.34 | 31.03 | 1.00   | 54,405    | 0.00 | 0        | 0.00    | 0           |
| 1.00   | 64,559    | 1.00   | 65,373    | 1.00   | 70,391    | 6030-Finance Specialist 2               | 29.26 | 35.90 | 1.00   | 75,248    | 0.00 | 0        | 0.00    | 0           |
| 4.00   | 261,172   | 4.00   | 270,817   | 3.00   | 215,175   | 6033-Administrative Analyst             | 29.26 | 35.90 | 3.00   | 225,738   | 0.00 | 0        | 0.00    | 0           |
| 0.00   | 0         | 0.00   | 0         | 2.00   | 151,362   | 6063-Project Manager                    | 36.97 | 45.51 | 2.00   | 179,133   | 0.00 | 0        | 0.00    | 0           |
| 2.00   | 142,886   | 2.00   | 148,983   | 4.00   | 302,359   | 6088-Program Specialist/Sr              | 33.84 | 41.65 | 5.00   | 387,923   | 0.00 | 0        | 0.00    | 0           |
| 1.00   | 46,647    | 1.00   | 47,235    | 1.00   | 48,874    | 6109-Inventory/Stores Specialist 1      | 20.10 | 24.62 | 1.00   | 51,604    | 0.00 | 0        | 0.00    | 0           |
| 1.00   | 68,499    | 1.00   | 71,420    | 1.00   | 76,148    | 6111-Procurement Analyst/Sr             | 31.03 | 38.11 | 1.00   | 79,879    | 0.00 | 0        | 0.00    | 0           |
| 0.50   | 21,999    | 0.00   | 0         | 0.00   | 0         | 6115-Procurement Associate              | 23.25 | 28.45 | 1.00   | 49,696    | 0.00 | 0        | 0.00    | 0           |
| 4.00   | 158,352   | 6.00   | 251,846   | 11.00  | 486,257   | 6117-Library Safety Officer             | 21.30 | 26.08 | 11.00  | 524,469   | 0.00 | 0        | 0.00    | 0           |
| 5.00   | 207,694   | 5.00   | 204,366   | 5.00   | 213,680   | 6124-Driver                             | 18.47 | 22.57 | 5.00   | 228,804   | 0.00 | 0        | 0.00    | 0           |
| 1.00   | 60,449    | 1.00   | 63,034    | 1.00   | 66,174    | 6178-Program Communications Specialist  | 28.45 | 34.90 | 1.00   | 71,484    | 0.00 | 0        | 0.00    | 0           |
| 3.00   | 235,062   | 3.00   | 242,675   | 3.00   | 254,516   | 6200-Program Communications Coordinator | 34.90 | 42.90 | 3.00   | 269,536   | 0.00 | 0        | 0.00    | 0           |
| 2.00   | 190,979   | 2.00   | 202,716   | 2.00   | 216,116   | 6406-Development Analyst/Sr             | 46.92 | 57.68 | 2.00   | 233,421   | 0.00 | 0        | 0.00    | 0           |
| 1.00   | 78,510    | 1.00   | 81,875    | 1.00   | 85,742    | 6456-Data Analyst/Sr                    | 34.90 | 42.90 | 1.00   | 89,918    | 0.00 | 0        | 0.00    | 0           |
| 110.25 | 4,424,267 | 97.00  | 3,962,477 | 90.00  | 3,910,765 | 7202-Library Clerk                      | 18.47 | 22.57 | 82.75  | 3,851,191 | 0.00 | 0        | 0.00    | 0           |
| 1.00   | 56,683    | 1.00   | 58,127    | 1.00   | 60,143    | 7209-Printing Specialist                | 24.62 | 30.16 | 1.00   | 63,215    | 0.00 | 0        | 0.00    | 0           |
| 102.75 | 4,926,529 | 101.00 | 4,940,547 | 101.25 | 5,136,864 | 7211-Library Assistant                  | 21.92 | 26.85 | 102.25 | 5,499,962 | 0.00 | 0        | 0.00    | 0           |
| 118.50 | 3,894,355 | 122.50 | 4,111,077 | 126.50 | 4,450,572 | 7212-Access Services Assistant          | 16.11 | 19.53 | 127.00 | 4,793,239 | 0.00 | 0        | 0.00    | 0           |
| 70.50  | 4,652,180 | 70.50  | 4,739,937 | 67.50  | 4,641,581 | 7222-Librarian                          | 29.26 | 35.90 | 64.50  | 4,714,527 | 0.00 | 0        | 0.00    | 0           |
| 11.00  | 676,896   | 9.25   | 571,985   | 9.25   | 594,862   | 7223-Library Outreach Specialist        | 26.85 | 32.88 | 5.75   | 364,043   | 0.00 | 0        | 0.00    | 0           |
| 0.50   | 20,108    | 0.50   | 20,362    | 0.50   | 21,068    | 7230-Production Assistant               | 17.45 | 21.30 | 0.50   | 22,322    | 0.00 | 0        | 0.00    | 0           |
| 1.00   | 66,568    | 1.00   | 67,407    | 1.00   | 69,745    | 7232-Creative Media Coordinator         | 28.45 | 34.90 | 1.00   | 73,150    | 0.00 | 0        | 0.00    | 0           |
|        |           |        |           |        |           |   |       |       |        |           |      |          |         |             |

LIBRARY 1510: Library Fund

| FY17   | ADOPTED    | FY18   | ADOPTED    | FY19   | ADOPTED    |   | Sal   | ary   | FY20 F | PROPOSED   | FY20 | APPROVED | FY20 | ADOPTED  |
|--------|------------|--------|------------|--------|------------|---|-------|-------|--------|------------|------|----------|------|----------|
| FTE    | BASE AMT   | FTE    | BASE AMT   | FTE    | BASE AMT   | POSITION DETAIL                             | MIN   | MAX   | FTE    | BASE AMT   | FTE  | BASE AMT | FTE  | BASE AMT |
| 1.00   | 65,191     | 1.00   | 68,253     | 1.00   | 51,586     | 9006-Administrative Analyst                 | 26.48 | 39.71 | 1.00   | 68,805     | 0.00 | 0        | 0.00 | 0        |
| 1.00   | 49,621     | 1.00   | 51,952     | 1.00   | 55,357     | 9061-Human Resources Technician             | 22.23 | 31.12 | 0.00   | 0          | 0.00 | 0        | 0.00 | 0        |
| 2.00   | 130,678    | 3.00   | 186,810    | 3.00   | 199,798    | 9080-Human Resources Analyst 1              | 25.77 | 36.08 | 3.00   | 195,983    | 0.00 | 0        | 0.00 | 0        |
| 1.00   | 77,036     | 1.00   | 88,718     | 1.00   | 94,531     | 9152-Library Safety and Security Manager    | 34.70 | 52.05 | 1.00   | 101,359    | 0.00 | 0        | 0.00 | 0        |
| 1.00   | 92,794     | 1.00   | 94,325     | 1.00   | 97,579     | 9335-Finance Supervisor                     | 32.43 | 48.65 | 1.00   | 101,580    | 0.00 | 0        | 0.00 | 0        |
| 4.00   | 322,188    | 4.00   | 331,979    | 3.00   | 236,752    | 9361-Program Supervisor                     | 29.77 | 45.94 | 1.00   | 87,671     | 0.00 | 0        | 0.00 | 0        |
| 0.00   | 0          | 1.00   | 113,510    | 1.00   | 118,824    | 9601-Division Director 1                    | 42.91 | 64.37 | 1.00   | 127,407    | 0.00 | 0        | 0.00 | 0        |
| 1.00   | 173,629    | 1.00   | 181,782    | 1.00   | 193,694    | 9613-Department Director 2                  | 61.75 | 98.80 | 1.00   | 206,285    | 0.00 | 0        | 0.00 | 0        |
| 2.00   | 191,073    | 1.00   | 103,119    | 1.00   | 106,677    | 9615-Program Manager 1                      | 34.45 | 53.19 | 1.00   | 111,051    | 0.00 | 0        | 0.00 | 0        |
| 1.00   | 145,267    | 1.00   | 149,295    | 1.00   | 134,663    | 9619-Deputy Director                        | 48.13 | 77.00 | 1.00   | 144,390    | 0.00 | 0        | 0.00 | 0        |
| 1.00   | 122,770    | 1.00   | 124,796    | 1.00   | 126,576    | 9621-Human Resources Manager 2              | 42.91 | 64.37 | 1.00   | 134,394    | 0.00 | 0        | 0.00 | 0        |
| 1.00   | 72,130     | 1.00   | 73,320     | 1.00   | 75,850     | 9677-Production Supervisor                  | 27.01 | 37.82 | 1.00   | 78,959     | 0.00 | 0        | 0.00 | 0        |
| 1.00   | 92,005     | 1.00   | 93,523     | 1.00   | 96,749     | 9710-Management Assistant                   | 34.45 | 48.24 | 1.00   | 102,740    | 0.00 | 0        | 0.00 | 0        |
| 2.00   | 211,378    | 2.00   | 215,984    | 2.00   | 222,275    | 9715-Human Resources Manager 1              | 37.13 | 55.70 | 2.00   | 232,596    | 0.00 | 0        | 0.00 | 0        |
| 4.00   | 337,221    | 4.00   | 374,528    | 4.00   | 357,789    | 9748-Human Resources Analyst, Senior        | 32.43 | 48.65 | 4.00   | 406,320    | 0.00 | 0        | 0.00 | 0        |
| 0.00   | 0          | 0.00   | 0          | 0.00   | 0          | 9773-Cataloging Administrator               | N/A   | N/A   | 0.00   | 0          | 0.00 | 0        | 0.00 | 0        |
| 19.00  | 1,512,421  | 19.00  | 1,582,851  | 20.00  | 1,692,283  | 9776-Library Administrator                  | 32.43 | 48.65 | 20.00  | 1,760,607  | 0.00 | 0        | 0.00 | 0        |
| 5.00   | 455,208    | 5.00   | 444,109    | 8.00   | 719,723    | 9780-Library Manager/Branch                 | 34.70 | 52.05 | 10.00  | 912,417    | 0.00 | 0        | 0.00 | 0        |
| 6.00   | 692,825    | 7.00   | 801,075    | 6.00   | 718,828    | 9782-Library Manager, Senior                | 42.91 | 64.37 | 6.00   | 751,934    | 0.00 | 0        | 0.00 | 0        |
| 1.00   | 91,705     | 1.00   | 124,986    | 1.00   | 133,176    | 9783-Library Director of Digital Strategies | 48.13 | 77.00 | 1.00   | 142,796    | 0.00 | 0        | 0.00 | 0        |
| 14.00  | 899,589    | 15.00  | 982,225    | 13.00  | 868,422    | 9784-Library Supervisor                     | 26.47 | 39.71 | 12.00  | 840,514    | 0.00 | 0        | 0.00 | 0        |
| 1.00   | 90,429     | 1.00   | 94,675     | 1.00   | 100,879    | 9790-Public Relations Coordinator           | 37.99 | 53.19 | 1.00   | 108,166    | 0.00 | 0        | 0.00 | 0        |
| 0.00   | 166,338    | 0.00   | 32,891     | 0.00   | -4,050     | SALARY/ACTG ADJUSTMENTS                     | N/A   | N/A   | 0.00   | 0          | 0.00 | 0        | 0.00 | 0        |
| 535.20 | 27,592,456 | 539.70 | 28,395,943 | 542.45 | 29,534,208 | TOTAL BUDGET                                |       |       | 532.50 | 30,845,914 | 0.00 | 0        | 0.00 | 0        |

Nondepartmental FUND 1000: General Fund

| FY17 ACTUAL | FY18 ACTUAL | FY19 ADOPTED | FY19 REVISED | EXPENDITURE DETAIL  | FY20 PROPOSED | FY20 APPROVED | FY20 ADOPTED |
|-------------|-------------|--------------|--------------|---|---------------|---------------|--------------|
| 0           | 0           | 5,000,000    | 5,000,000    | 60540 - Other Improvements - Expenditure                  | 0             | 0             | 0            |
| 9,380       | 11,848      | 0            | 0            | 60550 - Capital Equipment - Expenditure                   | 0             | 0             | 0            |
| 9,380       | 11,848      | 5,000,000    | 5,000,000    | TOTAL Capital Outlay                                      | 0             | 0             | 0            |
| 273,844     | 3,228       | 991,604      | 991,604      | 60155 - Direct Client Assistance                          | 0             | 0             | 0            |
| 23,857,624  | 29,935,735  | 31,829,539   | 31,829,539   | 60160 - Pass-Through & Program Support                    | 31,887,255    | 0             | 0            |
| 447,681     | 1,278,757   | 675,851      | 675,851      | 60170 - Professional Services                             | 700,963       | 0             | 0            |
| 24,579,149  | 31,217,721  | 33,496,994   | 33,496,994   | TOTAL Contractual Services                                | 32,588,218    | 0             | 0            |
| 1,070       | 0           | 0            | 0            | 60350 - Indirect Expense                                  | 0             | 0             | 0            |
| 72,880      | 83,039      | 126,718      | 126,718      | 60370 - Internal Service Telecommunications               | 124,420       | 0             | 0            |
| 1,409,794   | 1,611,856   | 1,754,999    | 1,754,999    | 60380 - Internal Service Data Processing                  | 2,009,722     | 0             | 0            |
| 37,505      | 38,224      | 34,650       | 34,650       | 60410 - Internal Service Fleet Services                   | 42,885        | 0             | 0            |
| 5,621,128   | 6,175,155   | 9,812,841    | 9,689,704    | 60430 - Internal Service Facilities & Property Management | 9,654,786     | 0             | 0            |
| 0           | 0           | 0            | 123.137      | 60432 - Internal Service Enhanced Building Services       | 173,798       | 0             | 0            |
| 0           | 0           | 0            |              | 60435 - Internal Service Facilities Service Requests      | 236,680       |               | 0            |
| 7,423       | 7,793       | 640          | 640          | 60440 - Internal Service Other                            | 0             | 0             | 0            |
| 24,359      | 27,119      | 32,512       | 32,512       | 60460 - Internal Service Distribution & Records           | 35,895        | 0             | 0            |
| 0           | 4           | 0            | 0            | 95107 - Settle Int Svc Expenses                           | 0             | 0             | 0            |
| 487,527     | 321,894     | 0            | 0            | 95430 - Settle Bldg Mgmt Svc                              | 0             | 0             | 0            |
| 7,661,686   | 8,265,084   | 11,762,360   | 12,102,525   | TOTAL Internal Services                                   | 12,278,186    | 0             | 0            |
| 48,362      | 51,508      | 45,710       | 0            | 60180 - Printing  | 540           | 0             | 0            |
| 0           | 344         | 0            | 0            | 60190 - Utilities   | 0             | 0             | 0            |
| 29,918      | 38,068      | 63,913       | 63,913       | 60200 - Communications                                    | 67,918        | 0             | 0            |
| 1,625       | 21,713      | 25,880       | ,            | 60210 - Rentals   | 67,056        |               | 0            |
| 44,615      | 15,491      | 340,765      |              | 60220 - Repairs & Maintenance                             | 99,819        | 0             | 0            |
| 278         | 986         | 440          |              | 60230 - Postage   | 0             | 0             | 0            |
| 439,069     | 271,783     | 348,357      |              | 60240 - Supplies  | 368,552       | 0             | 0            |
| 166,402     | 119,983     | 188,497      |              | 60260 - Training & Non-Local Travel                       | 233,990       |               | 0            |
| 14,443      | 16,846      | 38,220       | •            | 60270 - Local Travel                                      | 39,486        |               | 0            |
| 64,850      | 52,314      | 39,550       | 39,550       | 60290 - Software, Subscription Computing, Maintenance     | 48,850        | 0             | 0            |
| 171,433     | 175,452     | 210,560      | 210,560      | 60340 - Dues & Subscriptions                              | 220,525       | 0             | 0            |
| 15          | 31          | 0            |              | 60660 - Goods Issue                                       | 0             | 0             | 0            |
| 783         | -5,053      | 0            | 0            | 93001 - Assess Matrl & Svcs                               | 0             | 0             | 0            |
| 0           | 5,943       | 0            | 0            | 95101 - Settle Matrl & Svcs                               | 0             | 0             | 0            |
| 981,792     | 765,409     | 1,301,892    | 955,489      | TOTAL Materials & Supplies                                | 1,146,736     | 0             | 0            |
| 6,015,942   | 6,303,412   | 7,624,973    | , ,          | 60000 - Permanent   | 8,981,214     | 0             | 0            |
| 266,107     | 228,637     | 338,936      | 338,335      | 60100 - Temporary   | 243,422       | 0             | 0            |
| 34,672      | 35,162      | 1,100        | 1,100        | 60110 - Overtime  | 0             | 0             | 0            |
| 3,430       | 3,535       | 35,875       |              | 60120 - Premium   | 5,900         | 0             | 0            |
| 1,853,289   | 2,075,227   | 2,593,383    |              | 60130 - Salary Related                                    | 3,249,814     | 0             | 0            |
| 51,218      | 38,580      | 39,190       | 39,190       | 60135 - Non Base Fringe                                   | 17,470        | 0             | 0            |

Nondepartmental FUND 1000: General Fund

| FY17 ACTUAL | FY18 ACTUAL | FY19 ADOPTED | FY19 REVISED | EXPENDITURE DETAIL               | FY20 PROPOSED | FY20 APPROVED | FY20 ADOPTED |
|-------------|-------------|--------------|--------------|----------------------------------|---------------|---------------|--------------|
| 1,495,587   | 1,581,802   | 1,924,538    | 1,924,841    | 60140 - Insurance Benefits       | 2,204,149     | 0             | 0            |
| 22,877      | 4,498       | 25,706       | 25,700       | 60145 - Non Base Insurance       | 3,509         | 0             | 0            |
| -101,302    | -17,195     | 0            | 0            | 90001 - ATYP Posting (CATS)      | 0             | 0             | 0            |
| 2,670       | -761        | 0            | 0            | 90002 - ATYP On Call (CATS)      | 0             | 0             | 0            |
| 0           | 6,703       | 0            | 0            | 92001 - Sheriff Office OT (CATS) | 0             | 0             | 0            |
| -27,695     | -21,853     | 0            | 0            | 93002 - Assess Labor             | 0             | 0             | 0            |
| 0           | 11,038      | 0            | 0            | 95102 - Settle Labor             | 0             | 0             | 0            |
| 0           | -38,553     | 0            | 0            | 95200 - ATYP Clean Up (Cent)     | 0             | 0             | 0            |
| 9,616,794   | 10,210,232  | 12,583,701   | 12,589,939   | TOTAL Personnel                  | 14,705,478    | 0             | 0            |
| 42,848,800  | 50,470,293  | 64,144,947   | 64,144,947   | TOTAL FUND 1000: General Fund    | 60,718,618    | 0             | 0            |

| 1101101 | .FAITHVILIVI |       |           |       |           | _   |       |       |        |           |               |          | .000: G | eneral Fund |
|---------|--------------|-------|-----------|-------|-----------|---|-------|-------|--------|-----------|---------------|----------|---------|-------------|
| FY17    | ADOPTED      | FY18  | ADOPTED   | FY19  | ADOPTED   |   | Sal   | lary  | FY20 F | PROPOSED  | FY20 APPROVED |          | FY20    | ADOPTED     |
| FTE     | BASE AMT     | FTE   | BASE AMT  | FTE   | BASE AMT  | POSITION DETAIL                             | MIN   | MAX   | FTE    | BASE AMT  | FTE           | BASE AMT | FTE     | BASE AMT    |
| 1.00    | 66,252       | 1.00  | 69,362    | 1.00  | 73,018    | 1096-Tax Supr/Budget Analyst                | N/A   | N/A   | 1.00   | 77,380    | 0.00          | 0        | 0.00    | 0           |
| 1.00    | 109,629      | 1.00  | 114,745   | 1.00  | 118,703   | 3005-Tax Supr/Admin Officer                 | N/A   | N/A   | 1.00   | 123,570   | 0.00          | 0        | 0.00    | 0           |
| 1.00    | 153,115      | 1.00  | 173,594   | 1.00  | 179,582   | 5001-County Chair                           | N/A   | N/A   | 1.00   | 186,945   | 0.00          | 0        | 0.00    | 0           |
| 4.00    | 406,177      | 4.00  | 412,868   | 4.00  | 427,104   | 5010-County Commissioner                    | N/A   | N/A   | 4.00   | 468,828   | 0.00          | 0        | 0.00    | 0           |
| 1.00    | 101,815      | 1.00  | 108,621   | 1.00  | 109,709   | 5014-County Auditor                         | N/A   | N/A   | 1.00   | 118,257   | 0.00          | 0        | 0.00    | 0           |
| 0.00    | 0            | 1.00  | 38,376    | 0.00  | 0         | 6001-Office Assistant 2                     | 18.47 | 22.57 | 0.00   | 0         | 0.00          | 0        | 0.00    | 0           |
| 0.00    | 0            | 0.00  | 0         | 1.00  | 63,488    | 6015-Contract Specialist                    | 28.45 | 34.90 | 0.00   | 0         | 0.00          | 0        | 0.00    | 0           |
| 1.00    | 42,073       | 2.00  | 84,622    | 0.00  | 0         | 6020-Program Technician                     | 21.30 | 26.08 | 1.55   | 69,199    | 0.00          | 0        | 0.00    | 0           |
| 3.76    | 231,561      | 2.45  | 153,142   | 1.45  | 96,241    | 6021-Program Specialist                     | 28.45 | 34.90 | 2.77   | 181,695   | 0.00          | 0        | 0.00    | 0           |
| 0.00    | 0            | 0.00  | 0         | 1.00  | 56,703    | 6022-Program Coordinator                    | 28.45 | 34.90 | 0.00   | 0         | 0.00          | 0        | 0.00    | 0           |
| 0.00    | 0            | 0.00  | 0         | 0.32  | 18,657    | 6030-Finance Specialist 2                   | 29.26 | 35.90 | 0.00   | 0         | 0.00          | 0        | 0.00    | 0           |
| 0.00    | 0            | 0.00  | 0         | 0.00  | 0         | 6031-Contract Specialist/Sr                 | 33.84 | 41.65 | 1.00   | 80,280    | 0.00          | 0        | 0.00    | 0           |
| 0.00    | 0            | 0.00  | 0         | 1.00  | 72,970    | 6032-Finance Specialist/Sr                  | 34.90 | 42.90 | 1.00   | 78,880    | 0.00          | 0        | 0.00    | 0           |
| 0.00    | 0            | 1.00  | 56,376    | 0.00  | 0         | 6073-Data Analyst                           | 29.26 | 35.90 | 0.50   | 30,664    | 0.00          | 0        | 0.00    | 0           |
| 8.00    | 566,514      | 9.50  | 697,985   | 11.82 | 886,911   | 6088-Program Specialist/Sr                  | 33.84 | 41.65 | 11.22  | 910,507   | 0.00          | 0        | 0.00    | 0           |
| 6.00    | 488,755      | 6.00  | 497,683   | 7.00  | 618,032   | 6089-Public Affairs Coordinator             | 36.97 | 45.51 | 8.00   | 715,140   | 0.00          | 0        | 0.00    | 0           |
| 0.00    | 0            | 0.00  | 0         | 1.00  | 59,224    | 6178-Program Communications Specialist      | 28.45 | 34.90 | 1.00   | 64,127    | 0.00          | 0        | 0.00    | 0           |
| 1.00    | 70,023       | 1.00  | 73,076    | 1.00  | 76,148    | 6201-Multimedia/Video Production Specia     | 31.03 | 38.11 | 1.00   | 79,879    | 0.00          | 0        | 0.00    | 0           |
| 0.00    | 0            | 1.00  | 48,657    | 0.00  | 0         | 7207-Graphic Designer                       | N/A   | N/A   | 0.00   | 0         | 0.00          | 0        | 0.00    | 0           |
| 1.00    | 67,768       | 0.00  | 0         | 0.00  | 0         | 9001-Legislative/Admin Secretary            | N/A   | N/A   | 0.00   | 0         | 0.00          | 0        | 0.00    | 0           |
| 0.00    | 0            | 1.00  | 72,037    | 0.00  | 0         | 9010-Management (Performance) Auditor       | N/A   | N/A   | 0.00   | 0         | 0.00          | 0        | 0.00    | 0           |
| 1.00    | 81,672       | 1.00  | 85,458    | 1.00  | 91,058    | 9043-Research/Evaluation Analyst, Senior Nr | 34.70 | 52.05 | 1.00   | 97,636    | 0.00          | 0        | 0.00    | 0           |
| 0.00    | 0            | 0.00  | 0         | 0.00  | 0         | 9061-Human Resources Technician             | 22.23 | 31.12 | 1.00   | 64,977    | 0.00          | 0        | 0.00    | 0           |
| 1.00    | 99,289       | 1.00  | 95,000    | 1.00  | 69,607    | 9117-Communications Analyst, Sr             | 34.70 | 52.05 | 0.00   | 0         | 0.00          | 0        | 0.00    | 0           |
| 1.88    | 202,186      | 1.88  | 211,680   | 1.88  | 225,552   | 9279-Management (Performance) Auditor,      | N/A   | N/A   | 1.88   | 241,844   | 0.00          | 0        | 0.00    | 0           |
| 4.90    | 401,717      | 4.80  | 412,496   | 5.70  | 518,547   | 9280-Management (Performance) Auditor, Sr   | N/A   | N/A   | 4.91   | 488,840   | 0.00          | 0        | 0.00    | 0           |
| 1.00    | 75,784       | 1.00  | 114,585   | 1.00  | 119,539   | 9336-Finance Manager                        | 39.73 | 59.60 | 1.00   | 124,441   | 0.00          | 0        | 0.00    | 0           |
| 35.30   | 2,787,140    | 36.30 | 3,017,800 | 39.00 | 3,437,860 | 9400-Staff Assistant                        | N/A   | N/A   | 39.60  | 3,623,986 | 0.00          | 0        | 0.00    | 0           |
| 2.00    | 154,667      | 1.00  | 95,734    | 1.61  | 161,495   | 9615-Program Manager 1                      | 34.45 | 53.19 | 1.50   | 160,115   | 0.00          | 0        | 0.00    | 0           |
| 0.00    | 0            | 0.00  | 0         | 0.00  | 0         | 9621-Human Resources Manager 2              | 42.91 | 64.37 | 1.00   | 134,394   | 0.00          | 0        | 0.00    | 0           |
| 0.00    | 0            | 0.00  | 0         | 0.00  | 0         | 9670-Human Resources Analyst 2              | 28.33 | 42.49 | 2.00   | 149,991   | 0.00          | 0        | 0.00    | 0           |
| 0.00    | 0            | 0.00  | 0         | 0.10  | 9,000     | 9710-Management Assistant                   | 34.45 | 48.24 | 1.00   | 90,338    | 0.00          | 0        | 0.00    | 0           |
|         |              |       |           |       |           |   |       |       |        |           |               |          |         |             |

### NONDEPARTMENTAL 1000: General Fund

| FY17  | ADOPTED   | FY18  | ADOPTED   | FY19  | ADOPTED   |                                      | Salary |       | FY20 PROPOSED |           | FY20 APPROVED |          | D FY20 ADOPTE |          |
|-------|-----------|-------|-----------|-------|-----------|--------------------------------------|--------|-------|---------------|-----------|---------------|----------|---------------|----------|
| FTE   | BASE AMT  | FTE   | BASE AMT  | FTE   | BASE AMT  | POSITION DETAIL                      | MIN    | MAX   | FTE           | BASE AMT  | FTE           | BASE AMT | FTE           | BASE AMT |
| 0.00  | 0         | 0.00  | 0         | 0.00  | 0         | 9715-Human Resources Manager 1       | 37.13  | 55.70 | 2.00          | 193,832   | 0.00          | 0        | 0.00          | 0        |
| 2.00  | 185,588   | 1.00  | 75,829    | 1.00  | 80,798    | 9748-Human Resources Analyst, Senior | 32.43  | 48.65 | 4.00          | 391,374   | 0.00          | 0        | 0.00          | 0        |
| 1.00  | 74,792    | 1.00  | 86,160    | 1.00  | 91,806    | 9749-AA/EEO Specialist               | 32.43  | 48.65 | 1.00          | 80,000    | 0.00          | 0        | 0.00          | 0        |
| 0.00  | -27,907   | 0.00  | -44,745   | 0.00  | -36,779   | SALARY/ACTG ADJUSTMENTS              | N/A    | N/A   | 0.00          | -45,905   | 0.00          | 0        | 0.00          | 0        |
| 78 84 | 6 338 610 | 81 93 | 6 751 141 | 86 88 | 7 624 973 | TOTAL BUDGET                         |        |       | 97 93         | 8 981 214 | 0.00          | 0        | 0.00          | 0        |

| FY17 ACTUAL | EV40 ACTUAL | FY19 ADOPTED | EV40 DEVICED | EVENDITURE RETAIL   | EVAN DRODOSED | FY20 APPROVED | FY20 ADOPTED |
|-------------|-------------|--------------|--------------|---|---------------|---------------|--------------|
| FTIT ACTUAL | FY18 ACTUAL | FT19 ADOPTED | FY19 REVISED | EXPENDITURE DETAIL  | F120 PROPOSED | F120 APPROVED | F120 ADOPTED |
| 0           | 0           | 1,250,000    |              | 60540 - Other Improvements - Expenditure                  | 0             | 0             | 0            |
| 0           | 26,078      | 0            |              | 60550 - Capital Equipment - Expenditure                   | 0             | 0             | 0            |
| 0           | 26,078      | 1,250,000    | 1,250,000    | TOTAL Capital Outlay                                      | 0             | 0             | 0            |
| 232,810     | 254,227     | 1,398,094    | 1,398,094    | 60155 - Direct Client Assistance                          | 0             | 0             | 0            |
| 26,173,452  | 32,783,363  | 36,262,565   | 36,262,565   | 60160 - Pass-Through & Program Support                    | 38,062,179    | 0             | 0            |
| 2,291,115   | 831,425     | 329,500      | 574,500      | 60170 - Professional Services                             | 411,500       | 0             | 0            |
| 28,697,377  | 33,869,015  | 37,990,159   | 38,235,159   | TOTAL Contractual Services                                | 38,473,679    | 0             | 0            |
| 22,761      | 26,313      | 41,834       | 44,281       | 60350 - Indirect Expense                                  | 29,620        | 0             | 0            |
| 3,069       | 8,236       | 2,598        | 2,598        | 60370 - Internal Service Telecommunications               | 5,030         | 0             | 0            |
| 211,715     | 112,984     | 0            | 0            | 60380 - Internal Service Data Processing                  | 44,709        | 0             | 0            |
| 1,013       | 558         | 578          | 578          | 60410 - Internal Service Fleet Services                   | 600           | 0             | 0            |
| 286,086     | 653,074     | 406,524      | 406,115      | 60430 - Internal Service Facilities & Property Management | 677,284       | 0             | 0            |
| 0           | 0           | 0            | 409          | 60432 - Internal Service Enhanced Building Services       | 2,518         | 0             | 0            |
| 0           | 0           | 0            | 188,233      | 60435 - Internal Service Facilities Service Requests      | 5,000         | 0             | 0            |
| 1,010       | 0           | 0            | 0            | 60440 - Internal Service Other                            | 0             | 0             | 0            |
| 462         | 4,217       | 212          | 212          | 60460 - Internal Service Distribution & Records           | 249           | 0             | 0            |
| 510,222     | 316,315     | 0            | 0            | 95430 - Settle Bldg Mgmt Svc                              | 0             | 0             | 0            |
| 1,036,337   | 1,121,698   | 451,746      | 642,426      | TOTAL Internal Services                                   | 765,010       | 0             | 0            |
| 1,992       | 4,424       | 0            | 0            | 60180 - Printing  | 0             | 0             | 0            |
| 1,185       | 1,343       | 1,760        | 1,760        | 60200 - Communications                                    | 4,840         | 0             | 0            |
| 300         | 19,265      | 0            | 0            | 60210 - Rentals   | 0             | 0             | 0            |
| 0           | 0           | 188,233      | 0            | 60220 - Repairs & Maintenance                             | 31,398        | 0             | 0            |
| 0           | 87          | 0            | 0            | 60230 - Postage   | 0             | 0             | 0            |
| 43,365      | 119,202     | 84,274       | 169,194      | 60240 - Supplies  | 167,680       | 0             | 0            |
| 18,130      | 32,690      | 34,000       | 34,000       | 60260 - Training & Non-Local Travel                       | 59,105        | 0             | 0            |
| 183         | 198         | 2,246        | 2,246        | 60270 - Local Travel                                      | 2,500         | 0             | 0            |
| 1,083       | 12,223      | 0            | 0            | 60290 - Software, Subscription Computing,<br>Maintenance  | 0             | 0             | 0            |
| 0           | 0           | 500          | 500          | 60340 - Dues & Subscriptions                              | 500           | 0             | 0            |
| 66,238      | 189,431     | 311,013      | 207,700      | TOTAL Materials & Supplies                                | 266,023       | 0             | 0            |
| 942,232     | 1,041,419   | 1,130,151    | 1,152,172    | 60000 - Permanent   | 1,506,984     | 0             | o            |
| 44,884      | 15,250      | 203,320      | 231,439      | 60100 - Temporary   | 232,770       | 0             | 0            |
| 2,131       | 8,888       | 0            | 0            | 60110 - Overtime  | 0             | 0             | 0            |
| 0           | 15          | 0            | 0            | 60120 - Premium   | 0             | 0             | 0            |
| 284,465     | 329,950     | 396,489      | 413,406      | 60130 - Salary Related                                    | 613,695       | 0             | 0            |
| 12,584      | 502         | 47,713       | 47,713       | 60135 - Non Base Fringe                                   | 0             | 0             | 0            |
| 242,371     | 261,981     | 333,309      | 350,025      | 60140 - Insurance Benefits                                | 483,574       | 0             | 0            |
| 1,493       | 86          | 38,967       | 38,967       | 60145 - Non Base Insurance                                | 0             | 0             | 0            |
| 0           | 12,483      | 0            | 0            | 90001 - ATYP Posting (CATS)                               | 0             | 0             | 0            |
| 0           | 978         | 0            |              | 90002 - ATYP On Call (CATS)                               | 0             | 0             | 0            |
| 0           | -8          | 0            | 0            | 93002 - Assess Labor                                      | 0             | 0             | 0            |

Nondepartmental FUND 1505: Federal/State Program Fund

| FY17 ACTUAL | FY18 ACTUAL | FY19 ADOPTED | FY19 REVISED | EXPENDITURE DETAIL                          | FY20 PROPOSED | FY20 APPROVED | FY20 ADOPTED |
|-------------|-------------|--------------|--------------|---|---------------|---------------|--------------|
| 0           | 0           | 0            | 0            | 95200 - ATYP Clean Up (Cent)                | 0             | 0             | 0            |
| 1,530,160   | 1,671,544   | 2,149,949    | 2,233,722    | TOTAL Personnel                             | 2,837,023     | 0             | 0            |
| 31,330,112  | 36,877,766  | 42,152,867   | 42,569,007   | TOTAL FUND 1505: Federal/State Program Fund | 42,341,735    | 0             | 0            |

#### NONDEPARTMENTAL

1505: Federal/State Program Fund

| FY17  | ADOPTED  | FY18  | ADOPTED  | FY19  | ADOPTED   | ED                         |       | ary   | FY20 PROPOSED |           | FY20 APPROVED |          | FY20 ADOPTE |          |
|-------|----------|-------|----------|-------|-----------|----------------------------|-------|-------|---------------|-----------|---------------|----------|-------------|----------|
| FTE   | BASE AMT | FTE   | BASE AMT | FTE   | BASE AMT  | POSITION DETAIL            | MIN   | MAX   | FTE           | BASE AMT  | FTE           | BASE AMT | FTE         | BASE AMT |
| 1.00  | 33,740   | 0.00  | 0        | 1.00  | 36,371    | 6001-Office Assistant 2    | 18.47 | 22.57 | 1.00          | 39,992    | 0.00          | 0        | 0.00        | 0        |
| 0.00  | 0        | 0.00  | 0        | 1.00  | 47,501    | 6002-Office Assistant/Sr   | 21.30 | 26.08 | 0.00          | 0         | 0.00          | 0        | 0.00        | 0        |
| 0.00  | 0        | 0.00  | 0        | 0.00  | 0         | 6005-Executive Specialist  | 24.62 | 30.16 | 1.00          | 56,278    | 0.00          | 0        | 0.00        | 0        |
| 0.00  | 0        | 0.00  | 0        | 1.00  | 44,511    | 6020-Program Technician    | 21.30 | 26.08 | 1.45          | 64,735    | 0.00          | 0        | 0.00        | 0        |
| 2.74  | 163,974  | 2.35  | 140,594  | 1.55  | 94,950    | 6021-Program Specialist    | 28.45 | 34.90 | 3.73          | 244,411   | 0.00          | 0        | 0.00        | 0        |
| 0.00  | 0        | 0.00  | 0        | 0.68  | 39,647    | 6030-Finance Specialist 2  | 29.26 | 35.90 | 0.00          | 0         | 0.00          | 0        | 0.00        | 0        |
| 0.00  | 0        | 0.00  | 0        | 0.00  | 0         | 6073-Data Analyst          | 29.26 | 35.90 | 0.50          | 30,664    | 0.00          | 0        | 0.00        | 0        |
| 3.00  | 207,246  | 3.50  | 249,940  | 3.18  | 225,433   | 6088-Program Specialist/Sr | 33.84 | 41.65 | 3.78          | 295,512   | 0.00          | 0        | 0.00        | 0        |
| 0.00  | 0        | 0.00  | 0        | 1.00  | 69,745    | 6456-Data Analyst/Sr       | 34.90 | 42.90 | 1.00          | 75,808    | 0.00          | 0        | 0.00        | 0        |
| 3.00  | 228,261  | 3.00  | 239,016  | 4.00  | 344,530   | 9400-Staff Assistant       | N/A   | N/A   | 4.00          | 366,870   | 0.00          | 0        | 0.00        | 0        |
| 1.00  | 65,716   | 2.00  | 191,517  | 1.39  | 140,116   | 9615-Program Manager 1     | 34.45 | 53.19 | 2.50          | 233,860   | 0.00          | 0        | 0.00        | 0        |
| 0.00  | 0        | 0.00  | 0        | 0.90  | 81,000    | 9710-Management Assistant  | 34.45 | 48.24 | 1.00          | 100,716   | 0.00          | 0        | 0.00        | 0        |
| 0.00  | 87,684   | 0.00  | 89,942   | 0.00  | 6,347     | SALARY/ACTG ADJUSTMENTS    | N/A   | N/A   | 0.00          | -1,862    | 0.00          | 0        | 0.00        | 0        |
| 10.74 | 786,621  | 10.85 | 911,009  | 15.70 | 1,130,151 | TOTAL BUDGET               |       |       | 19.96         | 1,506,984 | 0.00          | 0        | 0.00        | 0        |

Nondepartmental FUND 1506: County School Fund

| FY17 ACTUAL | FY18 ACTUAL | FY19 ADOPTED | FY19 REVISED | EXPENDITURE DETAIL                     | FY20 PROPOSED | FY20 APPROVED | FY20 ADOPTED |
|-------------|-------------|--------------|--------------|--|---------------|---------------|--------------|
| 28,607      | 54,715      | 80,300       | 80,300       | 60160 - Pass-Through & Program Support | 80,300        | 0             | 0            |
| 0           | 0           | 0            | 0            | 60170 - Professional Services          | 0             | 0             | 0            |
| 28,608      | 54,715      | 80,300       | 80,300       | TOTAL Contractual Services             | 80,300        | 0             | 0            |
| 0           | 16          | 0            | 0            | 60240 - Supplies                       | 0             | 0             | 0            |
| 0           | 16          | 0            | 0            | TOTAL Materials & Supplies             | 0             | 0             | 0            |
| 28,608      | 54,732      | 80,300       | 80,300       | TOTAL FUND 1506: County School Fund    | 80,300        | 0             | 0            |

Nondepartmental FUND 1511: Special Excise Taxes Fund

|   | FY17 ACTUAL | FY18 ACTUAL | FY19 ADOPTED | FY19 REVISED | EXPENDITURE DETAIL                         | FY20 PROPOSED | FY20 APPROVED | FY20 ADOPTED |
|---|-------------|-------------|--------------|--------------|--|---------------|---------------|--------------|
|   | 40,186,262  | 39,928,369  | 48,228,593   | 48,228,593   | 60160 - Pass-Through & Program Support     | 44,094,044    | 0             | 0            |
|   | 40,186,262  | 39,928,369  | 48,228,593   | 48,228,593   | TOTAL Contractual Services                 | 44,094,044    | 0             | 0            |
| r | 40,186,262  | 39,928,369  | 48,228,593   | 48,228,593   | TOTAL FUND 1511: Special Excise Taxes Fund | 44,094,044    | 0             | 0            |

| FY17 ACTUAL | FY18 ACTUAL | FY19 ADOPTED | FY19 REVISED | EXPENDITURE DETAIL                                      | FY20 PROPOSED | FY20 APPROVED | FY20 ADOPTED |
|-------------|-------------|--------------|--------------|---|---------------|---------------|--------------|
| 2,814,950   | 3,049,862   | 3,233,321    | 3,233,321    | 60160 - Pass-Through & Program Support                  | 3,453,288     | 0             | 0            |
| 2,814,950   | 3,049,862   | 3,233,321    | 3,233,321    | TOTAL Contractual Services                              | 3,453,288     | 0             | 0            |
| 7,500       | 7,500       | 7,500        | 7,500        | 60350 - Indirect Expense                                | 7,500         | 0             | 0            |
| 7,500       | 7,500       | 7,500        | 7,500        | TOTAL Internal Services                                 | 7,500         | 0             | 0            |
| 2,822,450   | 3,057,362   | 3,240,821    |              | TOTAL FUND 1518: Oregon Historical Society<br>Levy Fund | 3,460,788     | 0             | 0            |

Nondepartmental FUND 1519: Video Lottery Fund

| FY17 ACTUAL | FY18 ACTUAL | FY19 ADOPTED | FY19 REVISED | EXPENDITURE DETAIL   | FY20 PROPOSED | FY20 APPROVED | FY20 ADOPTED |
|-------------|-------------|--------------|--------------|--|---------------|---------------|--------------|
| 1,370,606   | 150,969     | 849,784      | 849,784      | 60160 - Pass-Through & Program Support                       | 2,525,700     | 0             | 0            |
| 1,072,500   | 1,160,814   | 1,540,950    | 1,540,950    | 60170 - Professional Services                                | 1,503,360     | 0             | 0            |
| 2,443,106   | 1,311,782   | 2,390,734    | 2,390,734    | TOTAL Contractual Services                                   | 4,029,060     | 0             | 0            |
| 0           | 0           | 0            | 0            | 60370 - Internal Service Telecommunications                  | 495           | 0             | 0            |
| 900         | 116,454     | 0            | 0            | 60430 - Internal Service Facilities & Property<br>Management | 161,000       | 0             | 0            |
| 0           | 0           | 0            | 154,000      | 60435 - Internal Service Facilities Service Requests         | 0             | 0             | 0            |
| 60          | 0           | 0            | 0            | 60440 - Internal Service Other                               | 0             | 0             | 0            |
| 415,186     | 414,224     | 414,993      | 414,993      | 60450 - Internal Service Capital Debt Retirement Fund        | 414,993       | 0             | 0            |
| 416,146     | 530,678     | 414,993      | 568,993      | TOTAL Internal Services                                      | 576,488       | 0             | 0            |
| 0           | 0           | 154,000      | 0            | 60220 - Repairs & Maintenance                                | 78,230        | 0             | 0            |
| 17,220      | 15,891      | 0            | 0            | 60240 - Supplies   | 23,097        | 0             | 0            |
| 0           | 5,019       | 0            | 0            | 60260 - Training & Non-Local Travel                          | 0             | 0             | 0            |
| 17,220      | 20,910      | 154,000      | 0            | TOTAL Materials & Supplies                                   | 101,327       | 0             | 0            |
| 37,669      | 39,740      | 0            | 0            | 60000 - Permanent  | 74,984        | 0             | 0            |
| 1,488       | 0           | 0            | 0            | 60100 - Temporary  | 0             | 0             | 0            |
| 0           | 1,500       | 0            | 0            | 60110 - Overtime   | 0             | 0             | 0            |
| 11,611      | 12,626      | 0            | 0            | 60130 - Salary Related                                       | 26,357        | 0             | 0            |
| 125         | 0           | 0            | 0            | 60135 - Non Base Fringe                                      | 0             | 0             | 0            |
| 13,050      | 13,511      | 0            | 0            | 60140 - Insurance Benefits                                   | 21,707        | 0             | 0            |
| 25          | 0           | 0            | 0            | 60145 - Non Base Insurance                                   | 0             | 0             | 0            |
| 63,967      | 67,377      | 0            | 0            | TOTAL Personnel  | 123,048       | 0             | 0            |
| 2,940,439   | 1,930,747   | 2,959,727    | 2,959,727    | TOTAL FUND 1519: Video Lottery Fund                          | 4,829,923     | 0             | 0            |

# NONDEPARTMENTAL 1519: Video Lottery Fund

| FY17 | ADOPTED  | FY18 | ADOPTED  | FY19 | ADOPTED  |                         |     | Salary |      | FY20 PROPOSED |      | FY20 APPROVED |      | ADOPTED  |
|------|----------|------|----------|------|----------|-------------------------|-----|--------|------|---------------|------|---------------|------|----------|
| FTE  | BASE AMT | FTE  | BASE AMT | FTE  | BASE AMT | POSITION DETAIL         | MIN | MAX    | FTE  | BASE AMT      | FTE  | BASE AMT      | FTE  | BASE AMT |
| 0.70 | 35,894   | 0.70 | 38,704   | 0.00 | 0        | 9400-Staff Assistant    | N/A | N/A    | 1.00 | 74,984        | 0.00 | 0             | 0.00 | 0        |
| 0.00 | 56,606   | 0.00 | 29,796   | 0.00 | 0        | SALARY/ACTG ADJUSTMENTS | N/A | N/A    | 0.00 | 0             | 0.00 | 0             | 0.00 | 0        |
| 0.70 | 92,500   | 0.70 | 68,500   | 0.00 | 0        | TOTAL BUDGET            |     |        | 1.00 | 74,984        | 0.00 | 0             | 0.00 | 0        |

Nondepartmental FUND 1521: Supportive Housing Fund

| FY17 ACTUAL | FY18 ACTUAL | FY19 ADOPTED | FY19 REVISED                          | EXPENDITURE DETAIL   | FY20 PROPOSED | FY20 APPROVED | FY20 ADOPTED |
|-------------|-------------|--------------|---------------------------------------|--|---------------|---------------|--------------|
| 0           | 0           | 542,196      | 4,542,196                             | 60160 - Pass-Through & Program Support                       | 540,000       | 0             | 0            |
| 0           | 0           | 542,196      | 4,542,196                             | TOTAL Contractual Services                                   | 540,000       | 0             | 0            |
| 0           | 0           | 207,804      | · · · · · · · · · · · · · · · · · · · | 60430 - Internal Service Facilities & Property<br>Management | 210,000       | 0             | 0            |
| 0           | 0           | 207,804      | 207,804                               | TOTAL Internal Services                                      | 210,000       | 0             | 0            |
| 0           | 0           | 750,000      | 4,750,000                             | TOTAL FUND 1521: Supportive Housing Fund                     | 750,000       | 0             | 0            |

Nondepartmental FUND 2002: Capital Debt Retirement Fund

| FY17 ACTUAL | FY18 ACTUAL | FY19 ADOPTED | FY19 REVISED | EXPENDITURE DETAIL                            | FY20 PROPOSED | FY20 APPROVED | FY20 ADOPTED |
|-------------|-------------|--------------|--------------|---|---------------|---------------|--------------|
| 1,000       | 1,000       | 3,000        | 3,000        | 60170 - Professional Services                 | 3,000         | 0             | 0            |
| 1,000       | 1,000       | 3,000        | 3,000        | TOTAL Contractual Services                    | 3,000         | 0             | 0            |
| 10,953,013  | 13,410,392  | 17,983,754   | 17,983,754   | 60490 - Principal                             | 19,944,732    | 0             | 0            |
| 6,448,082   | 9,326,927   | 13,131,431   | 13,131,431   | 60500 - Interest Expense                      | 12,360,034    | 0             | 0            |
| 17,401,094  | 22,737,319  | 31,115,185   | 31,115,185   | TOTAL Debt Service                            | 32,304,766    | 0             | 0            |
| 17,402,094  | 22,738,319  | 31,118,185   | 31,118,185   | TOTAL FUND 2002: Capital Debt Retirement Fund | 32,307,766    | 0             | 0            |

|   | FY17 ACTUAL | FY18 ACTUAL | FY19 ADOPTED | FY19 REVISED | EXPENDITURE DETAIL                                    | FY20 PROPOSED | FY20 APPROVED | FY20 ADOPTED |
|---|-------------|-------------|--------------|--------------|---|---------------|---------------|--------------|
| ŀ | 5,905,000   | 0           | 0            | 0            | 60490 - Principal                                     | 0             | 0             | 0            |
|   | 118,100     | 0           | 0            | 0            | 60500 - Interest Expense                              | 0             | 0             | 0            |
|   | 6,023,100   | 0           | 0            | 0            | TOTAL Debt Service                                    | 0             | 0             | 0            |
| _ |             |             |              |              |   |               |               |              |
|   | 6,023,100   | 0           | 0            |              | TOTAL FUND 2003: General Obligation Bond Sinking Fund | 0             | 0             | 0            |

Nondepartmental FUND 2004: PERS Bond Sinking Fund

| FY17 ACTUAL | FY18 ACTUAL | FY19 ADOPTED | FY19 REVISED | EXPENDITURE DETAIL                      | FY20 PROPOSED | FY20 APPROVED | FY20 ADOPTED |
|-------------|-------------|--------------|--------------|---|---------------|---------------|--------------|
| 25,000,000  | 25,000,000  | 25,000,000   | 25,000,000   | 60160 - Pass-Through & Program Support  | 25,450,000    | 0             | 0            |
| 450         | 1,450       | 10,450       | 10,450       | 60170 - Professional Services           | 11,450        | 0             | 0            |
| 25,000,450  | 25,001,450  | 25,010,450   | 25,010,450   | TOTAL Contractual Services              | 25,461,450    | 0             | 0            |
| 16,985,000  | 19,470,000  | 22,200,000   | 22,200,000   | 60490 - Principal                       | 5,319,168     | 0             | 0            |
| 4,358,067   | 3,096,081   | 1,649,460    | 1,649,460    | 60500 - Interest Expense                | 19,875,832    | 0             | 0            |
| 21,343,067  | 22,566,081  | 23,849,460   | 23,849,460   | TOTAL Debt Service                      | 25,195,000    | 0             | 0            |
| 0           | -39         | 0            | 0            | 60130 - Salary Related                  | 0             | 0             | 0            |
| 0           | -39         | 0            | 0            | TOTAL Personnel                         | 0             | 0             | 0            |
| 46,343,517  | 47,567,492  | 48,859,910   | 48,859,910   | TOTAL FUND 2004: PERS Bond Sinking Fund | 50,656,450    | 0             | 0            |

Nondepartmental FUND 3500: Risk Management Fund

| FY17 ACTUAL | FY18 ACTUAL | FY19 ADOPTED | FY19 REVISED | EXPENDITURE DETAIL  | FY20 PROPOSED | FY20 APPROVED | FY20 ADOPTED |
|-------------|-------------|--------------|--------------|---|---------------|---------------|--------------|
| 29,184      | 23,059      | 35,000       | 35,000       | 60170 - Professional Services                             | 272,401       | 0             | 0            |
| 29,184      | 23,059      | 35,000       | 35,000       | TOTAL Contractual Services                                | 272,401       | 0             | 0            |
| 40.004      | 10.111      | 40.004       | 10.004       |   | 40.005        |               |              |
| 10,201      | 10,114      | 16,904       | •            | 60370 - Internal Service Telecommunications               | 16,935        |               | 0            |
| 153,379     | 195,693     | 204,784      | •            | 60380 - Internal Service Data Processing                  | 240,845       |               | 0            |
| 1,125       | 1,352       | 2,161        | ·            | 60410 - Internal Service Fleet Services                   | 2,400         | 0             | 0            |
| 308,270     | 317,580     | 352,501      |              | 60430 - Internal Service Facilities & Property Management | 347,671       | 0             | 0            |
| 0           | 0           | 0            |              | 60432 - Internal Service Enhanced Building Services       | 12,850        |               | 0            |
| 0           | 0           | 0            |              | 60435 - Internal Service Facilities Service Requests      | 10,000        | 0             | 0            |
| 140         | 60          | 0            | 0            | 60440 - Internal Service Other                            | 0             | 0             | 0            |
| 32,893      | 35,038      | 38,828       | 38,828       | 60460 - Internal Service Distribution & Records           | 46,338        | 0             | 0            |
| 11,088      | 12,722      | 0            | 0            | 95430 - Settle Bldg Mgmt Svc                              | 0             | 0             | 0            |
| 517,096     | 572,559     | 615,178      | 625,178      | TOTAL Internal Services                                   | 677,039       | 0             | 0            |
| 6,996       | 6,085       | 5,000        | 0            | 60180 - Printing  | 0             | 0             | 0            |
| 6,475       | 8,001       | 10,000       |              | 60200 - Communications                                    | 10,250        | 0             | 0            |
| 0           | 0           | 0            | •            | 60210 - Rentals   | 5,130         |               | 0            |
| 0           | 0           | 10,000       | 0            | 60220 - Repairs & Maintenance                             | 0             | 0             | 0            |
| 285         | 155         | 4,851        |              | 60230 - Postage   | 0             | 0             | 0            |
| 13,997      | 11,534      | 30,000       | 25,796       | 60240 - Supplies  | 26,450        | 0             | 0            |
| 16,158      | 14,803      | 35,000       |              | 60260 - Training & Non-Local Travel                       | 35,880        | 0             | 0            |
| 1,923       | 690         | 4,000        | 4,000        | 60270 - Local Travel                                      | 4,100         | 0             | 0            |
| 56,841      | 55,754      | 70,000       | 70,000       | 60290 - Software, Subscription Computing,<br>Maintenance  | 71,750        | 0             | 0            |
| 27,155      | 34,487      | 70,000       | 70,000       | 60340 - Dues & Subscriptions                              | 71,750        | 0             | 0            |
| 129,830     | 131,508     | 238,851      |              | TOTAL Materials & Supplies                                | 225,310       | 0             | 0            |
| 2,807,785   | 2,905,781   | 3,187,715    | 3,194,176    | 60000 - Permanent   | 3,391,491     | 0             | o            |
| 0           | 0           | 8,260        | 8,260        | 60100 - Temporary   | 0             | 0             | 0            |
| 112         | 0           | 0            | 0            | 60110 - Overtime  | 0             | 0             | 0            |
| 0           | 407         | 0            | 0            | 60120 - Premium   | 0             | 0             | o            |
| 880,672     | 952,423     | 1,132,308    | 1,134,492    | 60130 - Salary Related                                    | 1,280,335     | 0             | 0            |
| 547,219     | 552,212     | 634,388      | 634,798      | 60140 - Insurance Benefits                                | 655,954       | 0             | 0            |
| 0           | 810         | 0            | 0            | 90001 - ATYP Posting (CATS)                               | 0             | 0             | 0            |
| 4,235,788   | 4,411,633   | 4,962,671    | 4,971,726    | TOTAL Personnel   | 5,327,780     | 0             | 0            |
| 4,911,899   | 5,138,759   | 5,851,700    | 5,851,700    | TOTAL FUND 3500: Risk Management Fund                     | 6,502,530     | 0             | 0            |

# NONDEPARTMENTAL 3500: Risk Management Fund

| FY17  | ADOPTED   | FY18  | ADOPTED   | FY19  | ADOPTED   |                                   | Salary |        | FY20 PROPOSED |           | FY20 APPROVED |          | FY20 ADOPTED |          |
|-------|-----------|-------|-----------|-------|-----------|-----------------------------------|--------|--------|---------------|-----------|---------------|----------|--------------|----------|
| FTE   | BASE AMT  | FTE   | BASE AMT  | FTE   | BASE AMT  | POSITION DETAIL                   | MIN    | MAX    | FTE           | BASE AMT  | FTE           | BASE AMT | FTE          | BASE AMT |
| 0.00  | 0         | 0.00  | 0         | 1.00  | 60,152    | 6005-Executive Specialist         | 24.62  | 30.16  | 1.00          | 63,215    | 0.00          | 0        | 0.00         | 0        |
| 1.00  | 54,768    | 1.00  | 56,376    | 0.00  | 0         | 6054-Administrative Assistant     | N/A    | N/A    | 0.00          | 0         | 0.00          | 0        | 0.00         | 0        |
| 1.00  | 47,071    | 1.00  | 49,303    | 1.00  | 52,533    | 9002-Legal Assistant 1/NR         | 21.04  | 29.45  | 1.00          | 56,328    | 0.00          | 0        | 0.00         | 0        |
| 1.00  | 56,434    | 0.00  | 0         | 0.00  | 0         | 9003-Legal Assistant 2/NR         | 24.09  | 33.72  | 0.00          | 0         | 0.00          | 0        | 0.00         | 0        |
| 3.00  | 177,021   | 4.00  | 259,355   | 3.00  | 199,897   | 9004-Legal Assistant, SR/NR       | 25.77  | 36.08  | 3.00          | 205,058   | 0.00          | 0        | 0.00         | 0        |
| 0.80  | 55,061    | 0.80  | 55,969    | 1.80  | 130,275   | 9054-Paralegal                    | 26.48  | 39.71  | 2.00          | 159,665   | 0.00          | 0        | 0.00         | 0        |
| 1.00  | 100,416   | 1.00  | 100,928   | 1.00  | 104,410   | 9060-Asst County Attorney 1       | 34.70  | 52.05  | 1.00          | 104,978   | 0.00          | 0        | 0.00         | 0        |
| 3.00  | 334,720   | 3.00  | 335,039   | 3.00  | 343,693   | 9190-Asst County Attorney 2       | 39.73  | 59.60  | 2.00          | 240,346   | 0.00          | 0        | 0.00         | 0        |
| 13.00 | 1,721,729 | 13.00 | 1,759,516 | 13.00 | 1,896,387 | 9440-Asst County Attorney, Senior | 51.98  | 83.16  | 14.00         | 2,138,240 | 0.00          | 0        | 0.00         | 0        |
| 1.00  | 197,414   | 1.00  | 206,678   | 1.00  | 220,222   | 9510-County Attorney              | 74.71  | 119.54 | 1.00          | 236,129   | 0.00          | 0        | 0.00         | 0        |
| 1.00  | 171,311   | 1.00  | 161,000   | 1.00  | 180,146   | 9631-Deputy County Attorney       | 56.13  | 89.81  | 1.00          | 187,532   | 0.00          | 0        | 0.00         | 0        |
| 25.80 | 2,915,945 | 25.80 | 2,984,164 | 25.80 | 3,187,715 | TOTAL BUDGET                      |        |        | 26.00         | 3,391,491 | 0.00          | 0        | 0.00         | 0        |

Overall County FUND 1000: General Fund

| FY17 ACTUAL | FY18 ACTUAL | FY19 ADOPTED | FY19 REVISED | EXPENDITURE DETAIL            | FY20 PROPOSED | FY20 APPROVED | FY20 ADOPTED |
|-------------|-------------|--------------|--------------|-------------------------------|---------------|---------------|--------------|
| 0           | 197,005     | 0            | 0            | 60170 - Professional Services | 0             | 0             | 0            |
| 0           | 197,005     | 0            | 0            | TOTAL Contractual Services    | 0             | 0             | 0            |
| 0           | 0           | 0            | 0            | 60350 - Indirect Expense      | 0             | 0             | 0            |
| 0           | 0           | 0            | 0            | TOTAL Internal Services       | 0             | 0             | 0            |
| 0           | 0           | 0            | 0            | 60240 - Supplies              | 0             | 0             | 0            |
| 0           | 8,100       | 0            | 0            | 60280 - Insurance             | 0             | 0             | 0            |
| 0           | 8,100       | 0            | 0            | TOTAL Materials & Supplies    | 0             | 0             | 0            |
| 0           | 205,105     | 0            | 0            | TOTAL FUND 1000: General Fund | 0             | 0             | 0            |

Overall County FUND 1512: Land Corner Preservation Fund

| FY17 ACTUAL | FY18 ACTUAL | FY19 ADOPTED | FY19 REVISED | EXPENDITURE DETAIL                             | FY20 PROPOSED | FY20 APPROVED | FY20 ADOPTED |
|-------------|-------------|--------------|--------------|--|---------------|---------------|--------------|
| 0           | 1,182       | 0            | 0            | 92002 - Equipment Use                          | 0             | 0             | 0            |
| 0           | 19,825      | 0            | 0            | 93001 - Assess Matrl & Svcs                    | 0             | 0             | 0            |
| 0           | -19,825     | 0            | 0            | 95101 - Settle Matrl & Svcs                    | 0             | 0             | 0            |
| 0           | -1,182      | 0            | 0            | 95112 - Settle Equip Use                       | 0             | 0             | 0            |
| 0           | 0           | 0            | 0            | TOTAL Materials & Supplies                     | 0             | 0             | 0            |
| 0           | 42,332      | 0            | 0            | 90001 - ATYP Posting (CATS)                    | 0             | 0             | 0            |
| 0           | -42,332     | 0            | 0            | 95102 - Settle Labor                           | 0             | 0             | 0            |
| 0           | 0           | 0            | 0            | TOTAL Personnel                                | 0             | 0             | 0            |
| 0           | 0           | 0            | -            | TOTAL FUND 1512: Land Corner Preservation Fund | 0             | 0             | 0            |

Overall County FUND 3500: Risk Management Fund

| 0       1,500,000       0       0       60565 - Internal Loans Remittances       0       0         0       1,500,000       0       TOTAL Debt Service       0       0 | FY17 ACTUAL | FY18 ACTUAL | Y17 ACTUAL | FY19 ADOPTED | FY19 REVISED | EXPENDITURE DETAIL                    | FY20 PROPOSED | FY20 APPROVED | FY20 ADOPTE |
|---|-------------|-------------|------------|--------------|--------------|---------------------------------------|---------------|---------------|-------------|
| 0 1,500,000 0 TOTAL Debt Service 0 0  | 0           | 1,500,000   | 0          | 0            | 0            | 60565 - Internal Loans Remittances    | 0             | 0             |             |
|   | 0           | 1,500,000   | 0          | 0            | 0            | TOTAL Debt Service                    | 0             | 0             |             |
| 0 1,500,000 0 0 TOTAL FUND 3500: Risk Management Fund 0 0   | 0           | 1,500,000   | 0          | 0            | 0            | TOTAL FUND 3500: Risk Management Fund | 0             | 0             |             |

Sheriff FUND 1000: General Fund

| FY17 ACTUAL | FY18 ACTUAL | FY19 ADOPTED | FY19 REVISED | EXPENDITURE DETAIL  | FY20 PROPOSED | FY20 APPROVED | FY20 ADOPTED |
|-------------|-------------|--------------|--------------|---|---------------|---------------|--------------|
| 306,387     | 316,275     | 609,095      | 609,095      | 60550 - Capital Equipment - Expenditure                   | 624,323       | 0             | 0            |
| 306,387     | 316,275     | 609,095      |              | TOTAL Capital Outlay                                      | 624,323       | 0             | 0            |
| 0           | 0           | 52,470       | 52,470       | 60160 - Pass-Through & Program Support                    | 7,002         | 0             | 0            |
| 921,417     | 779,775     | 731,435      |              | 60170 - Professional Services                             | 604,695       | 0             | 0            |
| 921,417     | 779,775     | 783,905      | 891,421      | TOTAL Contractual Services                                | 611,697       | 0             | 0            |
| 109,488     | 206,320     | 228,711      | 228,711      | 60370 - Internal Service Telecommunications               | 243,678       | 0             | 0            |
| 2,952,868   | 4,464,293   | 4,632,163    | 4,632,163    | 60380 - Internal Service Data Processing                  | 5,045,613     | 0             | 0            |
| 2,267,198   | 2,381,366   | 2,671,663    | 2,671,663    | 60410 - Internal Service Fleet Services                   | 3,039,227     | 0             | 0            |
| 8,833,156   | 9,359,232   | 10,369,030   | 10,300,026   | 60430 - Internal Service Facilities & Property Management | 10,752,429    | 0             | 0            |
| 0           | 0           | 0            | 69,004       | 60432 - Internal Service Enhanced Building Services       | 73,940        | 0             | 0            |
| 0           | 0           | 0            | 565,368      | 60435 - Internal Service Facilities Service Requests      | 500,000       | 0             | 0            |
| 20,285      | 24,343      | 0            | 0            | 60440 - Internal Service Other                            | 0             | 0             | 0            |
| 167,455     | 154,109     | 211,422      | ,            | 60460 - Internal Service Distribution & Records           | 253,501       | 0             | 0            |
| 0           | -448        | 0            | 0            | 95107 - Settle Int Svc Expenses                           | 0             | 0             | 0            |
| 619,504     | 510,483     | 0            |              | 95430 - Settle Bldg Mgmt Svc                              | 0             | 0             | 0            |
| 14,969,954  | 17,099,698  | 18,112,989   | 18,678,357   | TOTAL Internal Services                                   | 19,908,388    | 0             | 0            |
| 188,356     | 177,311     | 171,463      | 0            | 60180 - Printing  | 0             | 0             | 0            |
| 11,757      | 11,321      | 1,345        | 1,345        | 60190 - Utilities   | 1,379         | 0             | 0            |
| 2,520,308   | 1,255,553   | 1,212,016    | 1,212,016    | 60200 - Communications                                    | 1,245,617     | 0             | 0            |
| 53,732      | 79,147      | 103,203      | 103,203      | 60210 - Rentals   | 192,256       | 0             | 0            |
| 37,094      | 45,378      | 694,097      | 128,729      | 60220 - Repairs & Maintenance                             | 220,086       | 0             | 0            |
| 3,156       | 3,035       | 3,951        |              | 60230 - Postage   | 0             | 0             | 0            |
| 1,887,969   | 1,350,147   | 2,221,901    |              | 60240 - Supplies  | 2,413,484     | 0             | 0            |
| 0           | 39          | 0            | 0            | 60246 - Medical & Dental Supplies                         | 0             | 0             | 0            |
| 2,533,856   | 2,589,272   | 2,885,969    |              | 60250 - Food  | 2,958,117     | 0             | 0            |
| 152,674     | 142,962     | 263,562      |              | 60260 - Training & Non-Local Travel                       | 280,150       | 0             | 0            |
| 2,184       | 1,575       | 49,460       |              | 60270 - Local Travel                                      | 50,423        | 0             | 0            |
| 308,714     | 352,102     | 266,391      |              | 60290 - Software, Subscription Computing,<br>Maintenance  | 280,050       | 0             | 0            |
| 2,861       | 0           | 0            | 0            | 60320 - Refunds   | 0             | 0             | 0            |
| 15,175      | 19,249      | 11,436       | ·            | 60340 - Dues & Subscriptions                              | 11,722        | 0             | 0            |
| 78          | 0           | 0            |              | 60610 - Loss-Inv Revaluation                              | 0             | 0             | 0            |
| 12          | 0           | 0            |              | 60615 - Physical Inventory Adjustment                     | 0             | 0             | 0            |
| 83          | 0           | 0            |              | 60620 - Inventory Cost (Price) Difference                 | 0             | 0             | 0            |
| 1,598       | 910         | 0            |              | 60660 - Goods Issue                                       | 0             | 0             | 0            |
| 80          | 480         | 0            |              | 92002 - Equipment Use                                     | 0             | 0             | 0            |
| 2,244       | 6,616       | 0            | 0            | 93001 - Assess Matrl & Svcs                               | 0             | 0             | 0            |
| -5,136      | -6,115      | 0            | 0            | 95101 - Settle Matri & Svcs                               | 0             | 0             | 0            |
| 0           | 0           | 0            |              | 95110 - Settle Inv Accnt                                  | ]             | 0             | 0            |
| 0           | 0           | 0            |              | 95112 - Settle Equip Use                                  | 0             | 0             | 0            |
| 7,716,795   | 6,028,982   | 7,884,794    | 7,211,910    | TOTAL Materials & Supplies                                | 7,653,284     | 0             | 0            |

Sheriff FUND 1000: General Fund

| FY17 ACTUAL | FY18 ACTUAL | FY19 ADOPTED | FY19 REVISED | EXPENDITURE DETAIL               | FY20 PROPOSED | FY20 APPROVED | FY20 ADOPTED |
|-------------|-------------|--------------|--------------|----------------------------------|---------------|---------------|--------------|
| 50,795,998  | 51,636,714  | 56,114,305   | 56,114,305   | 60000 - Permanent                | 57,707,430    | 0             | 0            |
| 483,676     | 372,049     | 230,986      | 230,986      | 60100 - Temporary                | 245,539       | 0             | 0            |
| 6,168,699   | 9,230,518   | 5,388,713    | 5,388,713    | 60110 - Overtime                 | 5,682,493     | 0             | 0            |
| 1,713,745   | 1,858,990   | 1,275,017    | 1,275,017    | 60120 - Premium                  | 1,629,051     | 0             | 0            |
| 21,545,892  | 24,471,333  | 25,806,406   | 25,806,406   | 60130 - Salary Related           | 28,489,906    | 0             | 0            |
| 70,155      | 53,215      | 19,428       | 19,428       | 60135 - Non Base Fringe          | 20,674        | 0             | 0            |
| 15,653,481  | 16,248,835  | 17,246,069   | 17,246,069   | 60140 - Insurance Benefits       | 17,504,087    | 0             | 0            |
| 22,412      | 16,916      | 7,509        | 7,509        | 60145 - Non Base Insurance       | 7,982         | 0             | 0            |
| -422,612    | -344,157    | 0            | 0            | 90001 - ATYP Posting (CATS)      | 0             | 0             | 0            |
| 0           | 0           | 0            | 0            | 90002 - ATYP On Call (CATS)      | 0             | 0             | 0            |
| -167,013    | -103,393    | 0            | 0            | 92001 - Sheriff Office OT (CATS) | 0             | 0             | 0            |
| 47,061      | 40,397      | 0            | 0            | 95102 - Settle Labor             | 0             | 0             | 0            |
| 25,649      | 21,489      | 0            | 0            | 95200 - ATYP Clean Up (Cent)     | 0             | 0             | 0            |
| 95,937,142  | 103,502,907 | 106,088,433  | 106,088,433  | TOTAL Personnel                  | 111,287,162   | 0             | 0            |
| 119,851,696 | 127,727,636 | 133,479,216  | 133,479,216  | TOTAL FUND 1000: General Fund    | 140,084,854   | 0             | 0            |

| SHERIF | ı          |        |            |        |            |  |       |       |        |            |        |          | .000. G | enerai Fund |
|--------|------------|--------|------------|--------|------------|--|-------|-------|--------|------------|--------|----------|---------|-------------|
| FY17   | ADOPTED    | FY18   | ADOPTED    | FY19   | ADOPTED    |  | Sal   | lary  | FY20 F | PROPOSED   | FY20 / | APPROVED | FY20    | ADOPTED     |
| FTE    | BASE AMT   | FTE    | BASE AMT   | FTE    | BASE AMT   | POSITION DETAIL                        | MIN   | MAX   | FTE    | BASE AMT   | FTE    | BASE AMT | FTE     | BASE AMT    |
| 18.37  | 1,848,094  | 18.37  | 1,802,160  | 20.00  | 2,101,233  | 2005-Sergeant                          | 44.37 | 54.67 | 19.00  | 2,082,219  | 0.00   | 0        | 0.00    | 0           |
| 79.85  | 6,246,186  | 78.85  | 6,102,088  | 87.85  | 7,174,088  | 2025-Deputy Sheriff                    | 31.05 | 42.74 | 83.85  | 7,231,024  | 0.00   | 0        | 0.00    | 0           |
| 341.14 | 25,704,012 | 337.00 | 25,906,107 | 336.10 | 26,419,405 | 2029-Corrections Officer               | 30.90 | 42.50 | 334.60 | 27,623,581 | 0.00   | 0        | 0.00    | 0           |
| 33.10  | 3,185,473  | 33.10  | 3,149,482  | 34.10  | 3,380,898  | 4055-Corrections Sergeant              | 40.31 | 53.03 | 34.10  | 3,459,135  | 0.00   | 0        | 0.00    | 0           |
| 1.00   | 156,852    | 1.00   | 173,594    | 1.00   | 179,582    | 5004-Sheriff                           | N/A   | N/A   | 1.00   | 186,945    | 0.00   | 0        | 0.00    | 0           |
| 6.00   | 242,163    | 5.00   | 200,986    | 5.00   | 187,058    | 6001-Office Assistant 2                | 18.47 | 22.57 | 5.00   | 210,821    | 0.00   | 0        | 0.00    | 0           |
| 7.90   | 356,774    | 8.90   | 405,217    | 8.90   | 426,093    | 6002-Office Assistant/Sr               | 21.30 | 26.08 | 7.90   | 399,387    | 0.00   | 0        | 0.00    | 0           |
| 4.00   | 252,656    | 4.00   | 251,062    | 4.00   | 263,418    | 6022-Program Coordinator               | 28.45 | 34.90 | 4.00   | 271,447    | 0.00   | 0        | 0.00    | 0           |
| 1.00   | 59,124     | 0.00   | 0          | 1.00   | 70,724     | 6026-Budget Analyst                    | 33.84 | 41.65 | 0.00   | 0          | 0.00   | 0        | 0.00    | 0           |
| 4.00   | 177,980    | 4.00   | 182,750    | 4.00   | 185,062    | 6027-Finance Technician                | 21.30 | 26.08 | 3.00   | 153,824    | 0.00   | 0        | 0.00    | 0           |
| 1.00   | 46,881     | 0.00   | 0          | 0.00   | 0          | 6029-Finance Specialist 1              | 25.34 | 31.03 | 0.00   | 0          | 0.00   | 0        | 0.00    | 0           |
| 1.00   | 59,566     | 2.00   | 117,182    | 2.00   | 126,624    | 6030-Finance Specialist 2              | 29.26 | 35.90 | 2.00   | 136,851    | 0.00   | 0        | 0.00    | 0           |
| 2.00   | 133,753    | 2.00   | 137,277    | 2.00   | 152,923    | 6032-Finance Specialist/Sr             | 34.90 | 42.90 | 2.00   | 165,289    | 0.00   | 0        | 0.00    | 0           |
| 1.00   | 55,675     | 1.00   | 58,998     | 0.00   | 0          | 6033-Administrative Analyst            | 29.26 | 35.90 | 0.00   | 0          | 0.00   | 0        | 0.00    | 0           |
| 3.00   | 248,698    | 3.00   | 254,123    | 3.00   | 248,250    | 6087-Research/Evaluation Analyst/Sr    | 36.97 | 45.51 | 3.00   | 266,618    | 0.00   | 0        | 0.00    | 0           |
| 21.70  | 1,151,389  | 21.70  | 1,155,750  | 22.70  | 1,252,346  | 6107-Equipment/Property Technician     | 23.94 | 29.26 | 22.70  | 1,303,179  | 0.00   | 0        | 0.00    | 0           |
| 3.00   | 167,025    | 3.00   | 159,770    | 3.00   | 166,707    | 6108-Logistics Evidence Tech           | 23.94 | 29.26 | 3.00   | 177,063    | 0.00   | 0        | 0.00    | 0           |
| 1.00   | 72,711     | 1.00   | 73,628     | 1.00   | 76,148     | 6111-Procurement Analyst/Sr            | 31.03 | 38.11 | 1.00   | 79,879     | 0.00   | 0        | 0.00    | 0           |
| 0.67   | 32,845     | 0.67   | 34,269     | 0.67   | 36,495     | 6115-Procurement Associate             | 23.25 | 28.45 | 0.67   | 39,564     | 0.00   | 0        | 0.00    | 0           |
| 47.00  | 2,243,852  | 47.00  | 2,284,169  | 48.00  | 2,414,050  | 6150-Mcso Records Technician           | 21.92 | 26.85 | 48.00  | 2,540,851  | 0.00   | 0        | 0.00    | 0           |
| 6.00   | 353,127    | 6.00   | 360,845    | 7.00   | 427,558    | 6151-Mcso Records Coordinator          | 26.08 | 31.94 | 7.00   | 442,828    | 0.00   | 0        | 0.00    | 0           |
| 0.00   | 0          | 0.00   | 0          | 1.00   | 58,171     | 6178-Program Communications Specialist | 28.45 | 34.90 | 1.00   | 59,631     | 0.00   | 0        | 0.00    | 0           |
| 1.00   | 60,891     | 1.00   | 61,658     | 1.00   | 63,797     | 6182-Fleet Maintenance Technician 3    | 26.08 | 31.94 | 1.00   | 66,946     | 0.00   | 0        | 0.00    | 0           |
| 1.00   | 40,216     | 1.00   | 40,723     | 1.00   | 43,409     | 6245-Sewing Specialist                 | 17.96 | 21.92 | 1.00   | 45,951     | 0.00   | 0        | 0.00    | 0           |
| 2.00   | 116,218    | 2.00   | 127,169    | 3.00   | 192,230    | 6248-Background Investigator           | 28.45 | 34.90 | 3.00   | 212,443    | 0.00   | 0        | 0.00    | 0           |
| 39.10  | 1,792,804  | 39.10  | 1,983,582  | 36.10  | 1,917,916  | 6258-Facility Security Officer         | 23.25 | 28.45 | 34.10  | 1,921,185  | 0.00   | 0        | 0.00    | 0           |
| 3.00   | 191,316    | 3.00   | 194,856    | 3.00   | 198,273    | 6259-Civil Deputy                      | 26.38 | 33.74 | 3.00   | 212,187    | 0.00   | 0        | 0.00    | 0           |
| 2.00   | 145,422    | 2.00   | 147,256    | 2.00   | 152,296    | 6264-Corrections Hearings Officer      | 31.03 | 38.11 | 2.00   | 159,758    | 0.00   | 0        | 0.00    | 0           |
| 4.00   | 216,480    | 4.00   | 219,208    | 4.00   | 216,207    | 6266-Corrections Technician            | 23.25 | 28.45 | 4.00   | 227,625    | 0.00   | 0        | 0.00    | 0           |
| 15.00  | 981,947    | 15.00  | 1,001,762  | 15.00  | 1,046,863  | 6268-Corrections Counselor             | 29.26 | 35.90 | 15.00  | 1,047,817  | 0.00   | 0        | 0.00    | 0           |
| 2.00   | 90,582     | 2.00   | 97,521     | 2.00   |            | 6280-Investigative Technician          | 23.25 | 28.45 | 2.00   | 112,696    | 0.00   |          | 0.00    |             |
| 1.00   | 74,888     | 0.00   | 0          | 0.00   | 0          | 6405-Development Analyst               | 39.26 | 48.29 | 0.00   | 0          | 0.00   | 0        | 0.00    | 0           |

|      |           |       |                                      | _     | Calam.    |                                     |         |       |        |           | <u></u> | eneral Fund |      |          |
|------|-----------|-------|--------------------------------------|-------|-----------|-------------------------------------|---------|-------|--------|-----------|---------|-------------|------|----------|
| FY17 | ADOPTED   | FY18  | ADOPTED                              | FY19  | ADOPTED   |                                     | Sal     | ary   | FY20 F | PROPOSED  | FY20 /  | APPROVED    | FY20 | ADOPTED  |
| FTE  | BASE AMT  | FTE   | BASE AMT                             | FTE   | BASE AMT  | POSITION DETAIL                     | MIN     | MAX   | FTE    | BASE AMT  | FTE     | BASE AMT    | FTE  | BASE AMT |
| 1.00 | 93,754    | 1.00  | 97,779                               | 1.00  | 104,221   | 6406-Development Analyst/Sr         | 46.92   | 57.68 | 1.00   | 112,580   | 0.00    | 0           | 0.00 | 0        |
| 1.00 | 110,006   | 1.00  | 111,393                              | 1.00  | 115,256   | 6412-Systems Administrator/Sr       | 46.92   | 57.68 | 1.00   | 120,897   | 0.00    | 0           | 0.00 | 0        |
| 5.00 | 450,209   | 5.00  | 463,800                              | 5.00  | 485,302   | 6414-Systems Administrator          | 40.45   | 49.75 | 5.00   | 514,907   | 0.00    | 0           | 0.00 | 0        |
| 2.00 | 148,634   | 1.00  | 77,807                               | 0.00  | 0         | 9001-Legislative/Admin Secretary    | N/A     | N/A   | 0.00   | 0         | 0.00    | 0           | 0.00 | 0        |
| 1.00 | 75,738    | 1.00  | 76,988                               | 1.00  | 79,644    | 9005-Administrative Analyst, Senior | 28.33   | 42.49 | 1.00   | 87,958    | 0.00    | 0           | 0.00 | 0        |
| 1.00 | 65,417    | 1.00  | 66,497                               | 1.00  | 68,791    | 9007-Chaplain                       | 24.50   | 34.30 | 1.50   | 98,684    | 0.00    | 0           | 0.00 | 0        |
| 1.00 | 66,193    | 0.00  | 0                                    | 0.00  | 0         | 9041-Research Scientist             | 37.13   | 55.70 | 0.00   | 0         | 0.00    | 0           | 0.00 | 0        |
| 2.00 | 90,938    | 1.00  | 43,096                               | 1.00  | 47,298    | 9061-Human Resources Technician     | 22.23   | 31.12 | 1.00   | 47,803    | 0.00    | 0           | 0.00 | 0        |
| 1.00 | 68,826    | 2.00  | 124,567                              | 2.00  | 127,960   | 9080-Human Resources Analyst 1      | 25.77   | 36.08 | 2.00   | 130,773   | 0.00    | 0           | 0.00 | 0        |
| 1.00 | 90,059    | 0.00  | 0                                    | 0.00  | 0         | 9202-MCSO Corrections Program Admin | N/A     | N/A   | 0.00   | 0         | 0.00    | 0           | 0.00 | 0        |
| 0.00 | 0         | 1.00  | 93,327                               | 1.00  | 97,579    | 9335-Finance Supervisor             | 32.43   | 48.65 | 2.00   | 196,164   | 0.00    | 0           | 0.00 | 0        |
| 1.00 | 113,677   | 1.00  | 115,553                              | 1.00  | 119,539   | 9336-Finance Manager                | 39.73   | 59.60 | 1.00   | 124,441   | 0.00    | 0           | 0.00 | 0        |
| 4.00 | 290,328   | 4.00  | 314,655                              | 4.00  | 332,509   | 9361-Program Supervisor             | 29.77   | 45.94 | 4.00   | 331,362   | 0.00    | 0           | 0.00 | 0        |
| 1.00 | 97,602    | 1.00  | 102,185                              | 1.00  | 108,881   | 9364-Manager 2                      | 37.13   | 55.70 | 1.00   | 116,298   | 0.00    | 0           | 0.00 | 0        |
| 0.00 | 0         | 0.00  | 0                                    | 1.00  | 79,692    | 9365-Manager, Sr                    | 39.73   | 59.60 | 1.00   | 82,959    | 0.00    | 0           | 0.00 | 0        |
| 0.00 | 0         | 1.00  | 77,034                               | 1.00  | 96,966    | 9366-Quality Manager                | 39.73   | 59.60 | 1.00   | 103,970   | 0.00    | 0           | 0.00 | 0        |
| 1.00 | 89,141    | 1.00  | 131,647                              | 2.00  | 223,179   | 9400-Staff Assistant                | N/A     | N/A   | 3.00   | 299,894   | 0.00    | 0           | 0.00 | 0        |
| 1.00 | 121,791   | 1.00  | 124,796                              | 0.00  | 0         | 9452-IT Manager 1                   | 42.91   | 64.37 | 0.00   | 0         | 0.00    | 0           | 0.00 | 0        |
| 0.00 | 0         | 0.00  | 0                                    | 1.00  | 136,964   | 9453-IT Manager 2                   | 48.13   | 77.00 | 1.00   | 149,708   | 0.00    | 0           | 0.00 | 0        |
| 0.00 | 0         | 1.00  | 89,853                               | 0.00  | 0         | 9602-Division Director 2            | 46.34   | 69.51 | 0.00   | 0         | 0.00    | 0           | 0.00 | 0        |
| 0.00 | 0         | 1.00  | 84,105                               | 1.00  | 69,105    | 9615-Program Manager 1              | 34.45   | 53.19 | 1.00   | 71,938    | 0.00    | 0           | 0.00 | 0        |
| 0.00 | 0         | 0.00  | 0                                    | 0.00  | 0         | 9619-Deputy Director                | 48.13   | 77.00 | 1.00   | 160,000   | 0.00    | 0           | 0.00 | 0        |
| 1.00 | 120,390   | 1.00  | 124,796                              | 1.00  | 129,101   | 9621-Human Resources Manager 2      | 42.91   | 64.37 | 1.00   | 134,394   | 0.00    | 0           | 0.00 | 0        |
| 3.00 | 468,850   | 2.00  | 322,476                              | 4.00  | 605,619   | 9625-Chief Deputy                   | 56.13   | 89.81 | 3.00   | 528,641   | 0.00    | 0           | 0.00 | 0        |
| 1.00 | 158,621   | 1.00  | 100,774                              | 0.00  | 0         | 9626-Undersheriff                   | 56.13   | 89.81 | 0.00   | 0         | 0.00    | 0           | 0.00 | 0        |
| 8.00 | 1,040,552 | 9.00  | 1,283,865                            | 9.00  | 1,330,360 | 9627-Captain                        | 51.98   | 83.16 | 9.00   | 1,400,420 | 0.00    | 0           | 0.00 | 0        |
| 1.00 | 53,403    | 2.00  | 104,025                              | 2.00  | 101,734   | 9634-Administrative Specialist/Nr   | 24.09   | 33.72 | 2.00   | 115,681   | 0.00    | 0           | 0.00 | 0        |
| 0.00 | 0         | 14.00 | 1,529,026                            | 14.00 | 1,647,720 | 9647-Lieutenant                     | 46.34   | 69.51 | 13.00  | 1,711,260 | 0.00    | 0           | 0.00 | 0        |
| 8.00 | 956,969   | 0.00  | 0                                    | 0.00  | 0         | 9647-Lieutenant/Corrections         | 46.34   | 69.51 | 0.00   | 0         | 0.00    | 0           | 0.00 | 0        |
| 3.00 | 219,426   | 2.00  | 142,404                              | 2.00  | 143,863   | 9670-Human Resources Analyst 2      | 28.33   | 42.49 | 2.00   | 128,374   | 0.00    | 0           | 0.00 | 0        |
| 5.00 | 532,004   | 0.00  | 0                                    | 0.00  | 0         | 9705-Lieutenant                     | N/A     | N/A   | 0.00   | 0         | 0.00    | 0           | 0.00 | 0        |
| 0.00 |           |       | 9748-Human Resources Analyst, Senior | 32.43 | 48.65     | 1.00                                | 101,580 | 0.00  | 0      | 0.00      | 0       |             |      |          |

### SHERIFF 1000: General Fund

| FY17 | FY17 ADOPTED FY18 ADOPTED FY19 ADOPTE |      | ADOPTED                |      | Salary   |                         | FY20 PROPOSED |     | FY20 APPROVED |          | FY20 ADOPTED |          |      |          |
|------|---------------------------------------|------|------------------------|------|----------|-------------------------|---------------|-----|---------------|----------|--------------|----------|------|----------|
| FTE  | BASE AMT                              | FTE  | E BASE AMT FTE BASE AM |      | BASE AMT | POSITION DETAIL         | MIN           | MAX | FTE           | BASE AMT | FTE          | BASE AMT | FTE  | BASE AMT |
| 0.00 | 125,797                               | 0.00 | 62,857                 | 0.00 | 486,400  | SALARY/ACTG ADJUSTMENTS | N/A           | N/A | 0.00          | 0        | 0.00         | 0        | 0.00 | 0        |

707.83 52,153,925 703.69 52,637,599 717.42 56,114,305 TOTAL BUDGET 707.42 57,707,430 0.00 0 0.00 0

#### Sheriff

| FY17 ACTUAL | FY18 ACTUAL | FY19 ADOPTED | FY19 REVISED | EXPENDITURE DETAIL                              | FY20 PROPOSED | FY20 APPROVED | FY20 ADOPTED |
|-------------|-------------|--------------|--------------|---|---------------|---------------|--------------|
| 152,007     | 216,747     | 227,990      | 227,990      | 60550 - Capital Equipment - Expenditure         | 50,000        | 0             | 0            |
| 152,007     | 216,747     | 227,990      | 227,990      | TOTAL Capital Outlay                            | 50,000        | 0             | 0            |
| 40.000      | 10.440      | 70.000       | 70.000       | 00470 Bustanda O anda                           | 00.000        |               |              |
| 18,390      | 48,112      | 79,303       | •            | 60170 - Professional Services                   | 30,000        | 0             | 0            |
| 18,390      | 48,112      | 79,303       | 79,303       | TOTAL Contractual Services                      | 30,000        | 0             | U            |
| 261,498     | 261,330     | 284,700      | 1,110,321    | 60350 - Indirect Expense                        | 1,190,132     | 0             | 0            |
| 0           | 0           | 37,736       | 37,736       | 60410 - Internal Service Fleet Services         | 0             | 0             | 0            |
| 0           | 52,314      | 52,198       | 52,198       | 60430 - Internal Service Facilities & Property  | 0             | 0             | 0            |
|             |             |              |              | Management                                      |               |               |              |
| 0           | 4,321       | 5,259        | -,           | 60460 - Internal Service Distribution & Records | 0             | 0             | 0            |
| 661,670     | 830,620     | 825,621      |              | 6O355 - Dept Indirect                           | 0             | 0             | 0            |
| 9,367       | 0           | 0            |              | 95430 - Settle Bldg Mgmt Svc                    | 0             | 0             | 0            |
| 932,536     | 1,148,585   | 1,205,514    | 1,205,514    | TOTAL Internal Services                         | 1,190,132     | 0             | 0            |
| 2,190       | 2,389       | 0            | 0            | 60200 - Communications                          | 0             | 0             | 0            |
| 10,127      | 0           | 0            | _            | 60220 - Repairs & Maintenance                   | 0             | o o           | 0            |
| 232         | 235         | 0            |              | 60230 - Postage                                 | 0             | 0             | 0            |
| 56,878      | 54,913      | 157,801      |              | 60240 - Supplies                                | 178,560       | 0             | 0            |
| 23,919      | 3,913       | 0            | 0            | 60260 - Training & Non-Local Travel             | 10,000        | 0             | 0            |
| 2,450       | 0           | 0            | 0            | 60290 - Software, Subscription Computing,       | 0             | 0             | 0            |
|             |             |              |              | Maintenance                                     |               |               |              |
| 7,650       | 0           | 0            | _            | 60310 - Pharmaceuticals                         | 0             | 0             | 0            |
| 13          | 0           | 0            | 0            | 60340 - Dues & Subscriptions                    | 0             | 0             | 0            |
| 103,459     | 61,449      | 157,801      | 157,801      | TOTAL Materials & Supplies                      | 188,560       | 0             | 0            |
| 5,402,169   | 5,625,882   | 5,839,699    | 5,839,699    | 60000 - Permanent                               | 6,010,885     | 0             | 0            |
| 916,368     | 391,414     | 594,559      | 594,559      | 60110 - Overtime                                | 151,987       | 0             | 0            |
| 3,590       | 1,823       | 0            | 0            | 60120 - Premium                                 | 0             | 0             | 0            |
| 2,501,573   | 2,584,987   | 2,841,361    | 2,841,361    | 60130 - Salary Related                          | 2,942,265     | 0             | 0            |
| 1,580,637   | 1,613,881   | 1,670,508    | 1,670,508    | 60140 - Insurance Benefits                      | 1,654,330     | 0             | 0            |
| 148,963     | 111,940     | 0            |              | 90001 - ATYP Posting (CATS)                     | 0             | 0             | 0            |
| 228,973     | 300,173     | 0            | 0            | 92001 - Sheriff Office OT (CATS)                | 0             | 0             | 0            |
| -72,430     | -74,294     | 0            |              | 95102 - Settle Labor                            | 0             | 0             | 0            |
| -20,049     | -2,834      | 0            |              | 95200 - ATYP Clean Up (Cent)                    | 0             | 0             | 0            |
| 10,689,796  | 10,552,972  | 10,946,127   | 10,946,127   | TOTAL Personnel                                 | 10,759,467    | 0             | 0            |
| 11,896,187  | 12,027,866  | 12,616,735   | 12,616,735   | TOTAL FUND 1505: Federal/State Program Fund     | 12,218,159    | 0             | 0            |

#### SHERIFF

1505: Federal/State Program Fund

| FY17  | ADOPTED   | FY18  | ADOPTED   | FY19  | ADOPTED   |                                     | Salary |       | FY20 PROPOSED |           | FY20 APPROVED |          | FY20 ADOPTED |          |
|-------|-----------|-------|-----------|-------|-----------|-------------------------------------|--------|-------|---------------|-----------|---------------|----------|--------------|----------|
| FTE   | BASE AMT  | FTE   | BASE AMT  | FTE   | BASE AMT  | POSITION DETAIL                     | MIN    | MAX   | FTE           | BASE AMT  | FTE           | BASE AMT | FTE          | BASE AMT |
| 9.55  | 783,740   | 9.55  | 796,499   | 10.55 | 905,429   | 2025-Deputy Sheriff                 | 31.05  | 42.74 | 9.55          | 831,051   | 0.00          | 0        | 0.00         | 0        |
| 50.30 | 4,048,025 | 50.30 | 4,095,947 | 50.30 | 4,241,904 | 2029-Corrections Officer            | 30.90  | 42.50 | 50.30         | 4,449,062 | 0.00          | 0        | 0.00         | 0        |
| 6.00  | 611,892   | 6.00  | 620,202   | 6.00  | 607,024   | 4055-Corrections Sergeant           | 40.31  | 53.03 | 6.00          | 645,772   | 0.00          | 0        | 0.00         | 0        |
| 1.00  | 62,593    | 1.00  | 88,283    | 0.00  | 0         | 9202-MCSO Corrections Program Admin | N/A    | N/A   | 0.00          | 0         | 0.00          | 0        | 0.00         | 0        |
| 0.00  | 0         | 0.00  | 0         | 1.00  | 85,342    | 9361-Program Supervisor             | 29.77  | 45.94 | 1.00          | 85,000    | 0.00          | 0        | 0.00         | 0        |
| 66.85 | 5,506,250 | 66.85 | 5,600,931 | 67.85 | 5,839,699 | TOTAL BUDGET                        |        |       | 66.85         | 6,010,885 | 0.00          | 0        | 0.00         | 0        |

Sheriff FUND 1513: Inmate Welfare Fund

| FY17 ACTUAL | FY18 ACTUAL | FY19 ADOPTED | FY19 REVISED   | EXPENDITURE DETAIL                              | FY20 PROPOSED | FY20 APPROVED | FY20 ADOPTED |
|-------------|-------------|--------------|----------------|---|---------------|---------------|--------------|
| 37,395      | 18,879      | 0            | 0              | 60170 - Professional Services                   | 5,000         | 0             | 0            |
| 37,395      | 18,879      | 0            | 0              | TOTAL Contractual Services                      | 5,000         | 0             | 0            |
| 7,038       | 8,583       | 10,769       | <i>4</i> 1 999 | 60350 - Indirect Expense                        | 55,263        | 0             | 0            |
| 5,766       | 11,066      | ,            | ·              | 60370 - Internal Service Telecommunications     | 11,928        |               | ٥            |
| 35,490      | 35,400      | 35,000       | , -            | 60440 - Internal Service Other                  | 35,000        |               | ا            |
| 1,229       | 1,183       | 1,496        | ,              | 60460 - Internal Service Distribution & Records | 1,470         |               | ام           |
| 17,808      | 27,279      | 31,230       | ,              | 6O355 - Dept Indirect                           | 0             | 0             | 0            |
| 0           | 0           | 0.,200       |                | 95107 - Settle Int Svc Expenses                 | ا             | 0             | 0            |
| 0           | 1,171       | 0            |                | 95430 - Settle Bldg Mgmt Svc                    | 0             | 0             | 0            |
| 67,330      | 84,682      | 90,762       |                | TOTAL Internal Services                         | 103,661       | 0             | 0            |
| 4,081       | 4,012       | 6,500        | n              | 60180 - Printing                                | 0             | 0             | 0            |
| 5,072       | 1,561       | 0,000        |                | 60190 - Utilities                               | ا ،           | 0             | ٥            |
| 995         | 1,057       | 1,100        |                | 60200 - Communications                          | 100           | 0             | 0            |
| 749         | 749         | 0            | •              | 60210 - Rentals                                 | 0             | 0             | 0            |
| 0           | 0           | 3,000        | 3,000          | 60220 - Repairs & Maintenance                   | 1,000         | 0             | 0            |
| 24,215      | 23,888      | 5,000        |                | 60230 - Postage                                 | 0             | 0             | o            |
| 75,901      | 73,547      | 159,372      | 170,872        | 60240 - Supplies                                | 130,572       | 0             | o            |
| 417,106     | 514,210     | 399,730      | 399,730        | 60250 - Food                                    | 595,109       | 0             | 0            |
| 3,888       | 4,901       | 0            | 0              | 60340 - Dues & Subscriptions                    | 0             | 0             | 0            |
| 0           | 0           | 0            | 0              | 95101 - Settle Matrl & Svcs                     | 0             | 0             | 0            |
| 532,006     | 623,925     | 574,702      | 574,702        | TOTAL Materials & Supplies                      | 726,781       | 0             | 0            |
| 138,349     | 168,041     | 209,176      | 209,176        | 60000 - Permanent                               | 248,060       | 0             | 0            |
| 0           | 0           | 4,255        | 4,255          | 60100 - Temporary                               | 4,255         | 0             | 0            |
| 2,838       | 3,233       | 4,255        | 4,255          | 60110 - Overtime                                | 4,255         |               | 0            |
| 5,311       | 4,276       | 5,000        | 5,000          | 60120 - Premium                                 | 5,000         | 0             | 0            |
| 50,345      | 62,487      | 80,888       |                | 60130 - Salary Related                          | 99,598        |               | 0            |
| 0           | 0           | 358          |                | 60135 - Non Base Fringe                         | 358           |               | 0            |
| 55,017      | 65,294      | 80,538       | •              | 60140 - Insurance Benefits                      | 93,554        |               | 0            |
| 0           | 0           | 138          |                | 60145 - Non Base Insurance                      | 138           | 0             | 0            |
| 14,723      | 15,725      | 0            |                | 90001 - ATYP Posting (CATS)                     | 0             | 0             | 0            |
| 266,581     | 319,054     | 384,608      | 384,608        | TOTAL Personnel                                 | 455,218       | 0             | 0            |
| 903,313     | 1,046,540   | 1,050,072    | 1,050,072      | TOTAL FUND 1513: Inmate Welfare Fund            | 1,290,660     | 0             | 0            |

## SHERIFF 1513: Inmate Welfare Fund

| FY17 | ADOPTED  | FY18 | ADOPTED  | FY19 | ADOPTED  |                                    | Salary |       | FY20 PROPOSED |          | FY20 APPROVED |          | FY20 ADOPTED |          |
|------|----------|------|----------|------|----------|------------------------------------|--------|-------|---------------|----------|---------------|----------|--------------|----------|
| FTE  | BASE AMT | FTE  | BASE AMT | FTE  | BASE AMT | POSITION DETAIL                    | MIN    | MAX   | FTE           | BASE AMT | FTE           | BASE AMT | FTE          | BASE AMT |
| 0.10 | 4,239    | 0.10 | 4,423    | 0.10 | 4,715    | 6002-Office Assistant/Sr           | 21.30  | 26.08 | 0.10          | 5,125    | 0.00          | 0        | 0.00         | 0        |
| 3.30 | 175,167  | 3.30 | 178,813  | 3.30 | 186,486  | 6107-Equipment/Property Technician | 23.94  | 29.26 | 3.30          | 197,873  | 0.00          | 0        | 0.00         | 0        |
| 0.33 | 16,177   | 0.33 | 16,879   | 0.33 | 17,975   | 6115-Procurement Associate         | 23.25  | 28.45 | 0.33          | 19,487   | 0.00          | 0        | 0.00         | 0        |
| 0.00 | 0        | 0.00 | 0        | 0.00 | 0        | 9007-Chaplain                      | 24.50  | 34.30 | 0.50          | 25,575   | 0.00          | 0        | 0.00         | 0        |
| 3.73 | 195.583  | 3.73 | 200.115  | 3.73 | 209.176  | TOTAL BUDGET                       |        |       | 4.23          | 248.060  | 0.00          | 0        | 0.00         | 0        |

| FY17 ACTUAL | FY18 ACTUAL | FY19 ADOPTED | FY19 REVISED                          | EXPENDITURE DETAIL  | FY20 PROPOSED | FY20 APPROVED | FY20 ADOPTED |
|-------------|-------------|--------------|---------------------------------------|---|---------------|---------------|--------------|
| 44,102      | 42,124      | 60,000       | 60,000                                | 60550 - Capital Equipment - Expenditure                   | 324,647       | 0             | 0            |
| 44,102      | 42,124      | 60,000       | 60,000                                | TOTAL Capital Outlay                                      | 324,647       | 0             | 0            |
| 166,020     | 78,537      | 183,837      | 183,837                               | 60160 - Pass-Through & Program Support                    | 113,403       | 0             | 0            |
| 56,260      | 99,269      | 336,390      | 336,390                               | 60170 - Professional Services                             | 232,146       | 0             | 0            |
| 222,280     | 177,807     | 520,227      | 520,227                               | TOTAL Contractual Services                                | 345,549       | 0             | 0            |
| 79,134      | 84,233      | 102,734      | 400,662                               | 60350 - Indirect Expense                                  | 497,454       | 0             | 0            |
| 0           | 0           | 0            | 0                                     | 60370 - Internal Service Telecommunications               | 3,408         | 0             | 0            |
| 0           | 1,963       | 0            |                                       | 60410 - Internal Service Fleet Services                   | 0             | 0             | 0            |
| 7,737       | 6,219       | 30,437       | 30,437                                | 60430 - Internal Service Facilities & Property Management | 30,220        | 0             | 0            |
| 0           | 0           | 0            | 300                                   | 60435 - Internal Service Facilities Service Requests      | 0             | 0             | 0            |
| 19,364      | 17,790      | 13,805       | 13,805                                | 60460 - Internal Service Distribution & Records           | 11,939        | 0             | 0            |
| 200,233     | 267,730     | 297,928      |                                       | 6O355 - Dept Indirect                                     | 0             | 0             | 0            |
| 0           | 448         | 0            | 0                                     | 95107 - Settle Int Svc Expenses                           | 0             | 0             | 0            |
| 578         | 2,119       | 0            | 0                                     | 95430 - Settle Bldg Mgmt Svc                              | 0             | 0             | 0            |
| 307,046     | 380,502     | 444,904      | 445,204                               | TOTAL Internal Services                                   | 543,021       | 0             | 0            |
| 7,467       | 7,274       | 16,714       | 0                                     | 60180 - Printing  | 0             | 0             | 0            |
| 0           | 0           | 5,000        | 5,000                                 | 60190 - Utilities   | 5,000         | 0             | 0            |
| 6,259       | 11,813      | 10,190       | 10,190                                | 60200 - Communications                                    | 10,190        | 0             | 0            |
| 6,313       | 4,659       | 500          | 500                                   | 60210 - Rentals   | 3,000         | 0             | 0            |
| 18,367      | 1,150       | 15,825       |                                       | 60220 - Repairs & Maintenance                             | 10,045        | 0             | 0            |
| 631         | 717         | 80,717       | 0                                     | 60230 - Postage   | 0             | 0             | 0            |
| 21,318      | 32,839      | 322,288      | 419,719                               | 60240 - Supplies  | 121,577       | 0             | 0            |
| 13,742      | 31,873      | 49,806       |                                       | 60260 - Training & Non-Local Travel                       | 34,806        | 0             | 0            |
| 5,854       | 5,854       | 0            |                                       | 60280 - Insurance   | 0             | 0             | 0            |
| 3,595       | 17,219      | 70,000       | 70,000                                | 60290 - Software, Subscription Computing, Maintenance     | 28,000        | 0             | 0            |
| 531         | 0           | 0            |                                       | 60320 - Refunds   | 0             | 0             | 0            |
| 600         | 240         | 660          |                                       | 60340 - Dues & Subscriptions                              | 660           | 0             | 0            |
| 5,136       | 6,115       | 0            |                                       | 95101 - Settle Matrl & Svcs                               | 0             | 0             | 0            |
| 89,812      | 119,753     | 571,700      | 571,400                               | TOTAL Materials & Supplies                                | 213,278       | 0             | 0            |
| 1,647,259   | 1,648,810   | 1,975,595    | ' '                                   | 60000 - Permanent   | 2,226,014     | 0             | 0            |
| 322         | 7,354       | 47,911       | 47,911                                | 60100 - Temporary   | 27,911        | 0             | 0            |
| 158,565     | 305,917     | 135,412      | 135,412                               | 60110 - Overtime  | 116,764       | 0             | 0            |
| 34,748      | 44,106      | 25,000       |                                       | 60120 - Premium   | 25,000        | 0             | 0            |
| 676,963     | 784,724     | 850,748      |                                       | 60130 - Salary Related                                    | 998,854       | 0             | 0            |
| 27          | 2,843       | 4,029        |                                       | 60135 - Non Base Fringe                                   | 2,347         | 0             | 0            |
| 544,653     | 548,579     | 628,820      | · · · · · · · · · · · · · · · · · · · | 60140 - Insurance Benefits                                | 699,830       | 0             | 0            |
| 14          | 307         | 1,557        | · · · · · · · · · · · · · · · · · · · | 60145 - Non Base Insurance                                | 907           | 0             | 0            |
| -46,058     | -14,206     | 0            |                                       | 90001 - ATYP Posting (CATS)                               | 0             | 0             | 0            |
| -72,238     | -205,431    | 0            |                                       | 92001 - Sheriff Office OT (CATS)                          | 0             | 0             | 0            |
| 25,369      | 29,440      | 0            | 0                                     | 95102 - Settle Labor                                      | 0             | 0             | 0            |

#### Sheriff

| FY17 ACTUAL | FY18 ACTUAL | FY19 ADOPTED | FY19 REVISED | EXPENDITURE DETAIL                                    | FY20 PROPOSED | FY20 APPROVED | FY20 ADOPTED |
|-------------|-------------|--------------|--------------|---|---------------|---------------|--------------|
| 32,784      | -18,656     | 0            | 0            | 95200 - ATYP Clean Up (Cent)                          | 0             | 0             | 0            |
| 3,002,408   | 3,133,785   | 3,669,072    | 3,669,072    | TOTAL Personnel                                       | 4,097,627     | 0             | 0            |
| 3,665,648   | 3,853,971   | 5,265,903    | , ,          | TOTAL FUND 1516: Justice Services Special Ops<br>Fund | 5,524,122     | 0             | 0            |

#### SHERIFF

1516: Justice Services Special Ops Fund

| FY17  | ADOPTED   | FY18  | ADOPTED   | FY19  | ADOPTED   |                                  | Salary |       | FY20 PROPOSED |           | FY20 APPROVED |          | FY20 ADOPTED |          |
|-------|-----------|-------|-----------|-------|-----------|----------------------------------|--------|-------|---------------|-----------|---------------|----------|--------------|----------|
| FTE   | BASE AMT  | FTE   | BASE AMT  | FTE   | BASE AMT  | POSITION DETAIL                  | MIN    | MAX   | FTE           | BASE AMT  | FTE           | BASE AMT | FTE          | BASE AMT |
| 1.00  | 74,733    | 1.00  | 104,966   | 1.00  | 109,193   | 2005-Sergeant                    | 44.37  | 54.67 | 1.00          | 114,594   | 0.00          | 0        | 0.00         | 0        |
| 4.85  | 398,025   | 7.85  | 644,746   | 7.85  | 670,187   | 2025-Deputy Sheriff              | 31.05  | 42.74 | 7.85          | 682,024   | 0.00          | 0        | 0.00         | 0        |
| 7.00  | 567,567   | 7.00  | 574,292   | 7.00  | 594,510   | 2029-Corrections Officer         | 30.90  | 42.50 | 8.50          | 754,132   | 0.00          | 0        | 0.00         | 0        |
| 0.50  | 48,460    | 0.50  | 51,072    | 0.50  | 53,001    | 4055-Corrections Sergeant        | 40.31  | 53.03 | 0.50          | 55,574    | 0.00          | 0        | 0.00         | 0        |
| 0.50  | 16,870    | 0.50  | 17,576    | 0.50  | 18,186    | 6001-Office Assistant 2          | 18.47  | 22.57 | 0.50          | 21,419    | 0.00          | 0        | 0.00         | 0        |
| 3.00  | 137,292   | 3.00  | 143,182   | 3.00  | 150,959   | 6002-Office Assistant/Sr         | 21.30  | 26.08 | 4.00          | 206,956   | 0.00          | 0        | 0.00         | 0        |
| 1.00  | 55,675    | 1.00  | 56,376    | 1.00  | 58,304    | 6035-Alarm Ordinance Coordinator | 23.94  | 29.26 | 1.00          | 50,178    | 0.00          | 0        | 0.00         | 0        |
| 6.00  | 297,042   | 6.00  | 328,848   | 6.00  | 321,255   | 6258-Facility Security Officer   | 23.25  | 28.45 | 6.00          | 341,137   | 0.00          | 0        | 0.00         | 0        |
| 0.00  | 28,163    | 0.00  | 0         | 0.00  | 0         | SALARY/ACTG ADJUSTMENTS          | N/A    | N/A   | 0.00          | 0         | 0.00          | 0        | 0.00         | 0        |
| 23.85 | 1,623,827 | 26.85 | 1,921,058 | 26.85 | 1,975,595 | TOTAL BUDGET                     |        | ·     | 29.35         | 2,226,014 | 0.00          | 0        | 0.00         | 0        |

# **Table of Contents**

| Fund 1000 | General Fund  | . 1 |
|-----------|---|-----|
| Fund 1501 | Road Fund   | 11  |
| Fund 1503 | Bicycle Path Construction Fund                      | 14  |
| Fund 1504 | Recreation Fund                                     | 15  |
| Fund 1505 | Federal/State Fund                                  | 16  |
| Fund 1506 | County School Fund                                  | 22  |
| Fund 1508 | Animal Control Fund                                 | 23  |
| Fund 1509 | Willamette River Bridge Fund                        | 25  |
|           | Library Fund  |     |
| Fund 1511 | Special Excise Taxes Fund                           | 29  |
| Fund 1512 | Land Corner Preservation Fund                       | 30  |
|           | Inmate Welfare Fund                                 |     |
| Fund 1516 | Justice Services Special Operations Fund            | 34  |
| Fund 1518 | Oregon Historical Society Local Option Levy Fund    | 37  |
| Fund 1519 | Video Lottery Fund                                  | 38  |
| Fund 1521 | Supportive Housing Fund                             | 40  |
|           | Capital Debt Retirement Fund                        |     |
| Fund 2003 | General Obligation Bond Sinking Fund (History Only) | 43  |
|           | PERS Bond Sinking Fund                              |     |
| Fund 2500 | Downtown Courthouse Capital Fund                    | 45  |
| Fund 2503 | Asset Replacement Revolving Fund                    | 47  |
| Fund 2504 | Financed Projects Fund                              | 49  |
| Fund 2506 | Library Capital Construction Fund                   | 50  |
| Fund 2507 | Capital Improvement Fund                            | 51  |
|           | Information Technology Capital Fund                 |     |
| Fund 2509 | Asset Preservation Fund                             | 55  |
| Fund 2510 | Health Headquarters Capital Fund                    | 57  |
|           | Sellwood Bridge Replacement Fund                    |     |
|           | Hansen Building Replacement Fund                    |     |
| Fund 2513 | ERP Project Fund                                    | 62  |
|           | Burnside Bridge Fund                                |     |
| Fund 3002 | Behavioral Health Managed Care Fund                 | 65  |
|           | Risk Management Fund                                |     |
| Fund 3501 | Fleet Management Fund                               | 70  |
| Fund 3502 | Fleet Asset Replacement Fund                        | 72  |
| Fund 3503 | Information Technology Fund                         | 73  |
| Fund 3504 | Mail Distribution Fund                              | 75  |
| Fund 3505 | Facilities Management Fund                          | 77  |

# Financial Summary - All Funds

fy2020 **proposed** budget

(this page intentionally left blank)

#### **FUND 1000: GENERAL FUND**

| FY17 ACTUAL | FY18 ACTUAL | FY19 ADOPTED | FY19 REVISED | REVENUE BY CATEGORY AND CLASS   | FY20 PROPOSED | FY20 APPROVED | FY20 ADOPTED |
|-------------|-------------|--------------|--------------|---------------------------------|---------------|---------------|--------------|
| 110,388,479 | 99,524,817  | 81,173,058   | 81,173,058   | TOTAL BEGINNING WORKING CAPITAL | 94,944,472    | 0             | 0            |
|             |             |              |              | TAXES                           |               |               |              |
| 568,226     | 614,841     | 274,129      | 274,129      | In Lieu of Taxes                | 69,300        | 0             | 0            |
| 84,459,203  | 93,411,019  | 85,000,000   | 85,000,000   | Income Taxes                    | 90,537,500    | 0             | 0            |
| 28,862,742  | 29,868,286  | 30,911,997   | 30,911,997   | Motor Vehicle Rental Tax        | 31,680,495    | 0             | 0            |
| 1,707,934   | 1,598,484   | 1,810,267    | 1,810,267    | Penalty & Interest              | 1,738,577     | 0             | C            |
| 3,406,209   | 10,727,278  | 4,087,562    | 4,087,562    | Prior Year Taxes                | 4,098,243     | 0             | 0            |
| 275,126,484 | 287,068,277 | 298,325,657  | 298,325,657  | Property Taxes                  | 306,995,651   | 0             | C            |
| 37,847      | 45,698      | 0            | 0            | Transient Lodging Tax           | 0             | 0             | C            |
| 394,168,646 | 423,333,883 | 420,409,612  | 420,409,612  |                                 | 435,119,766   | 0             | C            |
|             |             |              |              | INTERGOVERNMENTAL               |               |               |              |
| 5,066,115   | 8,104,196   | 7,082,354    | 7,082,354    | Federal & State Sources         | 7,322,058     | 0             | С            |
| 0           | 0           | 0            | 0            | Federal Sources                 | 0             | 0             | C            |
| 4,243,831   | 4,486,509   | 4,042,282    | 4,042,282    | Local Sources                   | 3,711,767     | 0             | 0            |
| 3,814,458   | 3,669,966   | 3,883,154    | 3,883,154    | State Sources                   | 3,703,108     | 0             | C            |
| 13,124,404  | 16,260,671  | 15,007,790   | 15,007,790   |                                 | 14,736,933    | 0             | (            |
|             |             |              |              | LICENSES & PERMITS              |               |               |              |
| 13,657,533  | 13,888,416  | 14,349,385   | 14,349,385   | Licenses                        | 14,177,543    | 0             | C            |
| 248,958     | 229,996     | 210,500      | 210,500      | Permits                         | 197,900       | 0             | C            |
| 13,906,490  | 14,118,412  | 14,559,885   | 14,559,885   |                                 | 14,375,443    | 0             | C            |
|             |             |              |              | SERVICE CHARGES                 |               |               |              |
| 578,634     | 930,099     | 1,230,678    | 1,230,678    | Elections                       | 1,192,471     | 0             | 0            |
| 35,159      | 24,868      | 0            | 0            | Facilities Management           | 0             | 0             | C            |
| 49,562,676  | 55,095,980  | 59,617,836   | 59,617,836   | IG Charges for Services         | 55,255,361    | 0             | 0            |
| -505,366    | -578,283    | 0            | 0            | Miscellaneous                   | 0             | 0             | 0            |
| 1,470,248   | 877,180     | 461,933      | 461,933      | Services Charges                | 469,350       | 0             | 0            |
| 51,141,351  | 56,349,845  | 61,310,447   | 61,310,447   |                                 | 56,917,182    | 0             | 0            |
| 1,127,250   | 1,551,131   | 1,638,978    | 1,638,978    | TOTAL INTEREST                  | 3,621,600     | 0             | 0            |

#### **FUND 1000: GENERAL FUND**

| FY17 ACTUAL | FY18 ACTUAL | FY19 ADOPTED                          | FY19 REVISED | REVENUE BY CATEGORY AND CLASS | FY20 PROPOSED | FY20 APPROVED | FY20 ADOPTED |
|-------------|-------------|---------------------------------------|--------------|-------------------------------|---------------|---------------|--------------|
|             |             | · · · · · · · · · · · · · · · · · · · |              | OTHER                         |               |               | ,            |
| 610,435     | 724,077     | 428,718                               | 428,718      | Dividends/Refunds             | 440,030       | 0             | 0            |
| 787,480     | 920,572     | 761,180                               | 791,180      | Fines/Forfeitures             | 624,656       | 0             | 0            |
| 3,990,037   | 4,983,881   | 159,200                               | 159,200      | Miscellaneous                 | 500           | 0             | 0            |
| 7,267,643   | 6,942,816   | 7,092,519                             | 7,092,519    | Nongovernmental Grants        | 6,850,001     | 0             | 0            |
| -10,659     | 48,183      | 0                                     | 0            | Other Miscellaneous           | 0             | 0             | 0            |
| 2,342,553   | 2,178,920   | 1,456,200                             | 1,456,200    | Sales                         | 2,226,624     | 0             | 0            |
| 28,551,737  | 31,014,283  | 35,514,204                            | 35,529,022   | Service Reimbursements        | 36,640,093    | 0             | 0            |
| 9,999       | 3,947       | 0                                     | 0            | Trusts                        | 0             | 0             | 0            |
| 43,549,225  | 46,816,678  | 45,412,021                            | 45,456,839   |                               | 46,781,904    | 0             | 0            |
|             |             |                                       |              |                               |               |               |              |
| 1,657,427   | 2,168,060   | 2,002,500                             | 2,002,500    | TOTAL FINANCING SOURCES       | 2,157,300     | 0             | 0            |
| 629,063,271 | 660,123,497 | 641,514,291                           | 641,559,109  | FUND TOTAL                    | 668,654,600   | 0             | 0            |
|             |             |                                       |              | FUND 1000: GENERAL FUND       |               |               |              |
| FY17 ACTUAL | FY18 ACTUAL | FY19 ADOPTED                          | FY19 REVISED | EXPENDITURES BY DEPARTMENT    | FY20 PROPOSED | FY20 APPROVED | FY20 ADOPTED |
|             |             | I                                     |              | COUNTY HUMAN SERVICES         |               |               |              |
| 13,880,037  | 16,456,293  | 17,213,924                            | 17,227,285   | Personnel                     | 18,126,249    | 0             | 0            |
| 27,960,901  | 27,463,795  | 31,848,461                            | 31,955,305   | Contractual Services          | 32,183,127    | 0             | 0            |
| 3,194,205   | 4,548,492   | 4,127,969                             | 4,114,608    | Materials & Supplies          | 4,417,220     | 0             | 0            |
| 8,491       | 0           | 0                                     | 0            | Capital Outlay                | 0             | 0             | 0            |
| 45,043,634  | 48,468,581  | 53,190,354                            | 53,297,198   |                               | 54,726,596    | 0             | 0            |
|             |             |                                       |              | HEALTH DEPARTMENT             |               |               |              |
| 91,873,042  | 91,987,128  | 101,520,027                           | 101,623,328  | Personnel                     | 102,933,828   | 0             | 0            |
| 18,789,310  | 16,815,167  | 18,992,536                            | 18,931,783   | Contractual Services          | 18,558,776    | 0             | 0            |
| 30,273,989  | 31,095,204  | 31,754,032                            | 31,714,116   | Materials & Supplies          | 29,248,898    | 0             | 0            |
| 32,903      | 26,153      | 0                                     | 0            | Capital Outlay                | 0             | 0             | 0            |
| 140,969,245 | 139,923,652 | 152,266,595                           | 152,269,227  |                               | 150,741,502   | 0             | 0            |
|             |             |                                       |              | COMMUNITY JUSTICE             |               |               |              |
| 36,618,243  | 39,348,224  | 40,327,558                            | 40,327,558   | Personnel                     | 43,266,697    | 0             | 0            |
| 9,978,786   | 11,139,728  | 12,982,848                            | 13,064,172   | Contractual Services          | 12,888,582    | 0             | o            |
| 13,521,441  | 14,930,094  | 15,593,645                            | 15,570,625   | Materials & Supplies          | 16,778,587    | 0             | o            |
| 14,470      | 0           | 11,000                                | 11,000       | Capital Outlay                | 825,000       | 0             | 0            |
| 60,132,939  | 65,418,047  | 68,915,051                            | 68,973,355   |                               | 73,758,866    | 0             | 0            |
|             |             |                                       |              |                               |               |               |              |

|             |                 |              |              | FUND 1000: GENERAL FUND    |               |               |              |  |  |  |  |
|-------------|-----------------|--------------|--------------|----------------------------|---------------|---------------|--------------|--|--|--|--|
| FY17 ACTUAL | FY18 ACTUAL     | FY19 ADOPTED | FY19 REVISED | EXPENDITURES BY DEPARTMENT | FY20 PROPOSED | FY20 APPROVED | FY20 ADOPTED |  |  |  |  |
|             |                 |              |              | DISTRICT ATTORNEY          |               |               | ,            |  |  |  |  |
| 20,185,125  | 20,673,487      | 21,749,458   | 22,311,337   | Personnel                  | 24,049,378    | 0             | 0            |  |  |  |  |
| 373,474     | 367,246         | 311,217      | 326,847      | Contractual Services       | 401,100       | 0             | 0            |  |  |  |  |
| 2,915,966   | 3,599,399       | 3,626,375    | 3,610,745    | Materials & Supplies       | 3,897,963     | 0             | 0            |  |  |  |  |
| 20,641      | 15,322          | 40,000       | 40,000       | Capital Outlay             | 45,000        | 0             | 0            |  |  |  |  |
| 23,495,206  | 24,655,453      | 25,727,050   | 26,288,929   |                            | 28,393,441    | 0             | 0            |  |  |  |  |
|             |                 |              |              | SHERIFF                    |               |               |              |  |  |  |  |
| 95,937,142  | 103,502,907     | 106,088,433  | 106,088,433  | Personnel                  | 111,287,162   | 0             | 0            |  |  |  |  |
| 921,417     | 779,775         | 783,905      | 891,421      | Contractual Services       | 611,697       | 0             | 0            |  |  |  |  |
| 22,686,750  | 23,128,679      | 25,997,783   | 25,890,267   | Materials & Supplies       | 27,561,672    | 0             | 0            |  |  |  |  |
| 306,387     | 316,275         | 609,095      | 609,095      | Capital Outlay             | 624,323       | 0             | 0            |  |  |  |  |
| 119,851,696 | 127,727,636     | 133,479,216  | 133,479,216  |                            | 140,084,854   | 0             | 0            |  |  |  |  |
|             | NONDEPARTMENTAL |              |              |                            |               |               |              |  |  |  |  |
| 9,616,794   | 10,210,232      | 12,583,701   | 12,589,939   | Personnel                  | 14,705,478    | 0             | 0            |  |  |  |  |
| 24,579,149  | 31,217,721      | 33,496,994   | 33,496,994   | Contractual Services       | 32,588,218    | 0             | 0            |  |  |  |  |
| 8,643,478   | 9,030,492       | 13,064,252   | 13,058,014   | Materials & Supplies       | 13,424,922    | 0             | 0            |  |  |  |  |
| 9,380       | 11,848          | 5,000,000    | 5,000,000    | Capital Outlay             | 0             | 0             | 0            |  |  |  |  |
| 42,848,800  | 50,470,293      | 64,144,947   | 64,144,947   |                            | 60,718,618    | 0             | 0            |  |  |  |  |
|             |                 |              |              | OVERALL COUNTY             |               |               |              |  |  |  |  |
| 0           | 197,005         | 0            | 0            | Contractual Services       | 0             | 0             | 0            |  |  |  |  |
| 0           | 8,100           | 0            | 0            | Materials & Supplies       | 0             | 0             | 0            |  |  |  |  |
| 0           | 205,105         | 0            | 0            |                            | 0             | 0             | 0            |  |  |  |  |
|             |                 |              |              | COUNTY MANAGEMENT          |               |               |              |  |  |  |  |
| 24,163,378  | 26,352,855      | 29,694,131   | 29,736,113   | Personnel                  | 33,842,962    | 0             | 0            |  |  |  |  |
| 7,301,804   | 2,863,896       | 3,464,087    | 3,557,008    | Contractual Services       | 4,185,649     | 0             | 0            |  |  |  |  |
| 7,471,236   | 6,683,092       | 7,484,161    | 7,349,258    | Materials & Supplies       | 7,783,720     | 0             | 0            |  |  |  |  |
| 1,114,425   | 25,979          | 0            | 0            | Capital Outlay             | 0             | 0             | 0            |  |  |  |  |
| 70,000      | 121             | 0            | 0            | Debt Service               | 0             | 0             | 0            |  |  |  |  |
| 40,120,844  | 35,925,942      | 40,642,379   | 40,642,379   |                            | 45,812,331    | 0             | 0            |  |  |  |  |
|             |                 |              |              | COMMUNITY SERVICES         |               |               |              |  |  |  |  |
| 9,540,222   | 9,898,294       | 11,012,617   | 11,065,370   | Personnel                  | 11,606,186    | 0             | 0            |  |  |  |  |
| 761,629     | 686,278         | 828,215      | 1,559,370    | Contractual Services       | 1,741,411     | 0             | 0            |  |  |  |  |
| 4,860,611   | 4,866,180       | 5,255,912    | 4,486,759    | Materials & Supplies       | 4,518,215     | 0             | 0            |  |  |  |  |
| 12,312      | 290,715         | 0            | 0            | Capital Outlay             | 0             | 0             | 0            |  |  |  |  |
| 15,174,773  | 15,741,465      | 17,096,744   | 17,111,499   |                            | 17,865,812    | 0             | 0            |  |  |  |  |

|             |             |              |              | FUND 1000: GENERAL FUND                  |               |               |              |
|-------------|-------------|--------------|--------------|--|---------------|---------------|--------------|
| FY17 ACTUAL | FY18 ACTUAL | FY19 ADOPTED | FY19 REVISED | EXPENDITURES BY DEPARTMENT               | FY20 PROPOSED | FY20 APPROVED | FY20 ADOPTED |
| •           | •           | '            |              | COUNTY ASSETS                            |               |               |              |
| 5,394,093   | 5,748,511   | 6,644,829    | 6,651,329    | Personnel                                | 7,112,118     | 0             | 0            |
| 157,689     | 258,698     | 139,341      | 132,841      | Contractual Services                     | 120,643       | 0             | 0            |
| 759,596     | 974,941     | 1,029,347    | 1,029,347    | Materials & Supplies                     | 1,105,866     | 0             | 0            |
| 6,311,378   | 6,982,149   | 7,813,517    | 7,813,517    |  | 8,338,627     | 0             | 0            |
|             |             |              |              | CASH TRANSFERS TO                        |               |               |              |
| 0           | 0           | 250,000      | 250,000      | Animal Control Fund                      | 0             | 0             | 0            |
| 0           | 8,068,986   | 786,209      | 786,209      | Capital Debt Retirement Fund             | 0             | 0             | 0            |
| 6,850,000   | 3,819,155   | 1,986,728    | 1,986,728    | Capital Improvement Fund                 | 0             | 0             | 0            |
| 0           | 0           | 0            | 0            | Cash Transfers Out                       | 0             | 0             | 0            |
| 19,900,000  | 18,000,000  | 14,000,000   | 14,000,000   | Downtown Courthouse Capital Fund         | 0             | 0             | 0            |
| 697,250     | 200,000     | 287,215      | 287,215      | Facilities Fund                          | 185,000       | 0             | 0            |
| 0           | 0           | 0            | 0            | General Fund                             | 0             | 0             | 0            |
| 3,000,000   | 0           | 0            | 0            | Hansen Building Replacement Fund         | 0             | 0             | 0            |
| 0           | 7,000,000   | 0            | 0            | Health HQ Capital Fund                   | 0             | 0             | 0            |
| 1,479,456   | 300,000     | 300,000      | 300,000      | IT Capital Fund                          | 2,000,000     | 0             | 0            |
| 0           | 0           | 0            | 0            | PERS Bond Sinking Fund                   | 8,325,664     | 0             | 0            |
| 0           | 0           | 5,000,000    | 5,000,000    | Supportive Housing Fund                  | 0             | 0             | 0            |
| 31,926,706  | 37,388,141  | 22,610,152   | 22,610,152   |  | 10,510,664    | 0             | 0            |
|             |             |              |              | CONTINGENCY                              |               |               |              |
| 0           | 0           | 12,092,271   | 11,392,675   | CONTINGENCY                              | 29,803,750    | 0             | 0            |
| 0           | 0           | 12,092,271   | 11,392,675   |  | 29,803,750    | 0             | 0            |
|             |             |              |              | UNAPPROPRIATED BALANCE                   |               |               |              |
| 103,188,050 | 107,217,032 | 43,536,015   | 43,536,015   | UNAPPROPRIATED BALANCE                   | 47,899,539    | 0             | 0            |
| 103,188,050 | 107,217,032 | 43,536,015   | 43,536,015   |  | 47,899,539    | 0             | 0            |
| 629,063,271 | 660,123,497 | 641,514,291  | 641,559,109  | FUND TOTAL                               | 668,654,600   | 0             | 0            |
|             |             |              |              | FUND 1000: GENERAL FUND                  |               |               |              |
| FY17 ACTUAL | FY18 ACTUAL | FY19 ADOPTED | FY19 REVISED | REVENUE DETAIL                           | FY20 PROPOSED | FY20 APPROVED | FY20 ADOPTED |
|             | 1           | 1 221132     | 1            | COUNTY HUMAN SERVICES                    |               | 1             | 1            |
| 77,447      | 131,744     | 1 0          | 1            | 0 50220 - Licenses & Fees                |               | ) (           |              |
| 1,235       |             | 0            |              | 4 50310 - Internal Service Reimbursement | 6,769,556     |               |              |
| 14,848      |             | 1            | 1            | 0 50350 - Write Off Revenue              | 1,113,000     |               | )            |
| 1,855       |             | 1            |              | 0 50360 - Miscellaneous Revenue          |               | 1             |              |
| 2,888,864   |             | 1            |              | 2 50370 - Dept Indirect Rev              |               |               |              |
| 2,984,250   | 1           | 1            |              |  | 6,769,556     | 5 (           | ) (          |

|             |             |              |              | FUND 1000: GENERAL FUND                          |               |               |              |
|-------------|-------------|--------------|--------------|--|---------------|---------------|--------------|
| FY17 ACTUAL | FY18 ACTUAL | FY19 ADOPTED | FY19 REVISED | REVENUE DETAIL                                   | FY20 PROPOSED | FY20 APPROVED | FY20 ADOPTED |
| ·           |             |              |              | HEALTH DEPARTMENT                                |               |               |              |
| 6,247,326   | 1,848,494   | 263,961      | 263,961      | 50000 - Beginning Working Capital                | 1,568,533     | 0             | C            |
| 69,645      | 86,826      | 0            | 0            | 50180 - Intergovernmental, Direct State          | 0             | 0             | (            |
| 0           | 0           | 0            | 0            | 50190 - Intergovernmental, Federal through State | 0             | 0             | (            |
| 67,279      | 72,613      | 280,055      | 280,055      | 50200 - Intergovernmental, Direct Other          | 72,194        | 0             | (            |
| 7,229,038   | 6,902,883   | 7,092,519    | 7,092,519    | 50210 - Non-governmental Grants, Operating       | 6,850,001     | 0             | (            |
| 6,136,412   | 6,969,968   | 7,193,135    | 7,193,135    | 50220 - Licenses & Fees                          | 8,254,246     | 0             | (            |
| 1,767       | 1,304       | 500          | 500          | 50230 - Permits                                  | 500           | 0             | (            |
| 926,854     | 204,703     | 111,433      | 111,433      | 50235 - Charges for Services                     | 85,000        | 0             | (            |
| 40,787,701  | 43,387,080  | 48,062,844   | 48,062,844   | 50236 - Charges for Services, Intergovernmental  | 42,599,511    | 0             | (            |
| 14,891      | 21,993      | 0            | 0            | 50240 - Property and Space Rentals               | 0             | 0             | (            |
| 2,250       | 0           | 0            | 0            | 50250 - Sales to the Public                      | 0             | 0             | (            |
| 190,670     | 38,950      | 121,000      | 121,000      | 50280 - Fines and Forfeitures                    | 1,000         | 0             | (            |
| 151,325     | 282,839     | 0            | 0            | 50290 - Dividends & Rebates                      | 0             | 0             | (            |
| 200         | 60          | 0            | 0            | 50300 - Donations, Restricted, Operating         | 0             | 0             | (            |
| 3,875       | 5,093       | 0            | 0            | 50302 - Donations, Unrestricted, Operating       | 0             | 0             | (            |
| 178,545     | 179,337     | 0            | 0            | 50310 - Internal Service Reimbursement           | 10,183,020    | 0             |              |
| 0           | 750         | 0            | 0            | 50340 - Proceeds from Capital Asset Sales        | 0             | 0             | (            |
| 18,483      | 10,375      | 0            | 0            | 50350 - Write Off Revenue                        | 0             | 0             |              |
| 61,394      | 53,636      | 0            | 0            | 50360 - Miscellaneous Revenue                    | 0             | 0             | (            |
| 9,535,912   | 9,075,384   | 10,751,502   | 10,754,134   | 50370 - Dept Indirect Rev                        | 0             | 0             | (            |
| -505,366    | -578,283    | 0            | 0            | 50400 - Returns & Discounts Contra Revenue       | 0             | 0             | (            |
| 1,541       | 58,183      | 0            | 0            | 95104 - Settle All Revenue                       | 0             | 0             | (            |
| 71,119,744  | 68,622,185  | 73,876,949   | 73,879,581   |  | 69,614,005    | 0             | (            |
|             |             |              |              | COMMUNITY JUSTICE                                |               |               |              |
| 176         | 2,962       | 0            | 0            | 50190 - Intergovernmental, Federal through State | 0             | 0             | (            |
| 3,399,239   | 3,648,296   | 3,749,127    | 3,749,127    | 50200 - Intergovernmental, Direct Other          | 3,627,195     | 0             |              |
| 16,517      | 19,812      | 0            | 0            | 50210 - Non-governmental Grants, Operating       | 0             | 0             | (            |
| 25          | -20         | 0            | 0            | 50220 - Licenses & Fees                          | 0             | 0             |              |
| 210,582     | 65,743      | 76,885       | 76,885       | 50236 - Charges for Services, Intergovernmental  | 76,674        | 0             |              |
| 125,142     | 137,184     | 198,800      | 198,800      | 50250 - Sales to the Public                      | 214,000       | 0             | (            |
| 0           | 326         | 0            | 0            | 50270 - Interest Earnings                        | 0             | 0             | (            |
| 322,699     | 325,299     | 319,180      | 319,180      | 50280 - Fines and Forfeitures                    | 318,056       | 0             | (            |
| 79,872      | 83,806      | 2,300        |              | 50310 - Internal Service Reimbursement           | 2,922,812     | 0             | (            |
| 29,342      | -185,569    | 0            |              | 50350 - Write Off Revenue                        | 0             | 0             | (            |
| 7,214       | 12          | 0            | 0            | 50360 - Miscellaneous Revenue                    | 0             | 0             | (            |
| 2,388,851   | 2,268,942   | 2,874,757    |              | 50370 - Dept Indirect Rev                        | 0             | o             | (            |
| 0           | 0           | 0            |              | 95104 - Settle All Revenue                       | 0             | 0             | (            |
| 6,579,659   | 6,366,792   | 7,221,049    | 7,229,353    |  | 7,158,737     | 0             | (            |

|             | FUND 1000: GENERAL FUND |              |              |   |               |               |              |  |  |  |  |
|-------------|-------------------------|--------------|--------------|---|---------------|---------------|--------------|--|--|--|--|
| FY17 ACTUAL | FY18 ACTUAL             | FY19 ADOPTED | FY19 REVISED | REVENUE DETAIL                                  | FY20 PROPOSED | FY20 APPROVED | FY20 ADOPTED |  |  |  |  |
|             |                         |              |              | DISTRICT ATTORNEY                               |               |               |              |  |  |  |  |
| 320,701     | 329,376                 | 325,000      | 325,000      | 50235 - Charges for Services                    | 370,000       | 0             | 0            |  |  |  |  |
| 49,302      | 55,556                  | 70,000       | 70,000       | 50280 - Fines and Forfeitures                   | 25,000        | 0             | 0            |  |  |  |  |
| 6,294       | 768                     | 0            | 0            | 50300 - Donations, Restricted, Operating        | 0             | 0             | 0            |  |  |  |  |
| 15,200      | 15,200                  | 0            | 473,208      | 50310 - Internal Service Reimbursement          | 591,376       | 0             | 0            |  |  |  |  |
| 1,642       | -2                      | 0            | 0            | 50350 - Write Off Revenue                       | 0             | 0             | 0            |  |  |  |  |
| 2           | -1                      | 0            | 0            | 50360 - Miscellaneous Revenue                   | 0             | 0             | 0            |  |  |  |  |
| 380,540     | 389,868                 | 473,208      | 0            | 50370 - Dept Indirect Rev                       | 0             | 0             | 0            |  |  |  |  |
| 773,681     | 790,765                 | 868,208      | 868,208      |   | 986,376       | 0             | C            |  |  |  |  |
|             | SHERIFF                 |              |              |   |               |               |              |  |  |  |  |
| 0           | 0                       | 0            | 0            | 50180 - Intergovernmental, Direct State         | 0             | 0             | 0            |  |  |  |  |
| 243,672     | 0                       | 0            | 0            | 50200 - Intergovernmental, Direct Other         | 0             | 0             | 0            |  |  |  |  |
| 396,610     | 244,303                 | 270,000      | 270,000      | 50220 - Licenses & Fees                         | 204,183       | 0             | 0            |  |  |  |  |
| 143,107     | 273,531                 | 19,500       | 19,500       | 50235 - Charges for Services                    | 14,350        | 0             | 0            |  |  |  |  |
| 8,393,602   | 11,418,416              | 11,256,607   | 11,256,607   | 50236 - Charges for Services, Intergovernmental | 12,373,526    | 0             | C            |  |  |  |  |
| 1,525       | 1,525                   | 0            | 0            | 50240 - Property and Space Rentals              | 0             | 0             | 0            |  |  |  |  |
| 37,233      | 31,962                  | 32,500       | 32,500       | 50250 - Sales to the Public                     | 66,624        | 0             | 0            |  |  |  |  |
| 0           | 9                       | 0            | 0            | 50270 - Interest Earnings                       | 0             | 0             | 0            |  |  |  |  |
| 1,202       | 709                     | 1,000        | 1,000        | 50280 - Fines and Forfeitures                   | 600           | 0             | 0            |  |  |  |  |
| 3,506       | 3,119                   | 0            | 0            | 50300 - Donations, Restricted, Operating        | 0             | 0             | 0            |  |  |  |  |
| 0           | 250                     | 0            | 0            | 50302 - Donations, Unrestricted, Operating      | 0             | 0             | 0            |  |  |  |  |
| 508,543     | 303,510                 | 290,895      | 1,445,674    | 50310 - Internal Service Reimbursement          | 1,669,561     | 0             | 0            |  |  |  |  |
| 2,377       | -3,917                  | 0            | 0            | 50350 - Write Off Revenue                       | 0             | 0             | 0            |  |  |  |  |
| 4,147       | 2,216                   | 0            | 0            | 50360 - Miscellaneous Revenue                   | 0             | 0             | 0            |  |  |  |  |
| 879,710     | 1,125,630               | 1,154,779    | 0            | 50370 - Dept Indirect Rev                       | 0             | 0             | 0            |  |  |  |  |
| -12,200     | -10,000                 | 0            | 0            | 95104 - Settle All Revenue                      | 0             | 0             | 0            |  |  |  |  |
| 10,603,034  | 13,391,260              | 13,025,281   | 13,025,281   |   | 14,328,844    | 0             | 0            |  |  |  |  |

|             |             |              | 1            | FUND 1000: GENERAL FUND                         |               |               |              |
|-------------|-------------|--------------|--------------|---|---------------|---------------|--------------|
| FY17 ACTUAL | FY18 ACTUAL | FY19 ADOPTED | FY19 REVISED | REVENUE DETAIL                                  | FY20 PROPOSED | FY20 APPROVED | FY20 ADOPTED |
|             | •           |              |              | NONDEPARTMENTAL                                 |               |               |              |
| 130,317     | 5,025,717   | 4,325,000    | 4,325,000    | 50000 - Beginning Working Capital               | 4,150,000     | 0             | 0            |
| 281,364     | 205,807     | 205,807      | 205,807      | 50116 - Payments in Lieu of Taxes, Unrestricted | 0             | 0             | 0            |
| 2,025       | 0           | 0            | 0            | 50200 - Intergovernmental, Direct Other         | 0             | 0             | 0            |
| 0           | 1,500       | 0            | 0            | 50210 - Non-governmental Grants, Operating      | 0             | 0             | 0            |
| 912,601     | 910,756     | 995,000      | 995,000      | 50220 - Licenses & Fees                         | 1,000,000     | 0             | 0            |
| 0           | 60,000      | 0            | 0            | 50236 - Charges for Services, Intergovernmental | 0             | 0             | 0            |
| 33          | 1,264       | 0            | 0            | 50250 - Sales to the Public                     | 0             | 0             | 0            |
| 0           | 2,500       | 0            | 0            | 50290 - Dividends & Rebates                     | 5,000         | 0             | 0            |
| 18,032      | 1,945       | 0            | 0            | 50302 - Donations, Unrestricted, Operating      | 0             | 0             | 0            |
| 0           | 0           | 0            | 0            | 50328 - External Loans Proceeds                 | 150,000       | 0             | 0            |
| 3,810,733   | 0           | 0            | 0            | 50340 - Proceeds from Capital Asset Sales       | 0             | 0             | 0            |
| -949        | 282         | 0            | 0            | 50350 - Write Off Revenue                       | 0             | 0             | 0            |
| 1,122       | 1,419       | 0            | 0            | 50360 - Miscellaneous Revenue                   | 0             | 0             | 0            |
| 5,155,277   | 6,211,190   | 5,525,807    | 5,525,807    |   | 5,305,000     | 0             | 0            |

|             |             |              |              | FUND 1000: GENERAL FUND                         |               |               |              |
|-------------|-------------|--------------|--------------|---|---------------|---------------|--------------|
| FY17 ACTUAL | FY18 ACTUAL | FY19 ADOPTED | FY19 REVISED | REVENUE DETAIL                                  | FY20 PROPOSED | FY20 APPROVED | FY20 ADOPTED |
| '           |             |              |              | OVERALL COUNTY                                  |               |               |              |
| 100,620,327 | 92,424,853  | 76,434,097   | 76,434,097   | 50000 - Beginning Working Capital               | 88,804,823    | 0             | 0            |
| 275,126,484 | 287,068,277 | 298,325,657  | 298,325,657  | 50100 - Property Taxes, Current Year Levy       | 306,995,651   | 0             | C            |
| 3,406,209   | 10,727,278  | 4,087,562    | 4,087,562    | 50101 - Property Taxes, Prior Year Levies       | 4,098,243     | 0             | C            |
| 806,557     | 801,255     | 791,691      | 791,691      | 50102 - Property Taxes, Penalties               | 823,523       | 0             | C            |
| 901,377     | 797,229     | 1,018,576    | 1,018,576    | 50103 - Property Taxes, Interest                | 915,054       | 0             | C            |
| 5,065,939   | 8,091,292   | 7,082,354    | 7,082,354    | 50112 - Government Shared, Unrestricted         | 7,322,058     | 0             | C            |
| 268,929     | 384,348     | 60,000       | 60,000       | 50116 - Payments in Lieu of Taxes, Unrestricted | 60,000        | 0             | C            |
| 0           | 14,108      | 0            | 0            | 50117 - Payments in Lieu of Taxes, Restricted   | 0             | 0             | C            |
| 37,847      | 45,698      | 0            | 0            | 50120 - Transient Lodging Tax                   | 0             | 0             | C            |
| 28,862,742  | 29,868,286  | 30,911,997   | 30,911,997   | 50130 - Motor Vehicle Rental Tax                | 31,530,237    | 0             | C            |
| 84,450,000  | 93,400,000  | 85,000,000   | 85,000,000   | 50160 - Business Income Tax                     | 90,537,500    | 0             | (            |
| 9,203       | 11,019      | 0            | 0            | 50165 - Personal Income Tax                     | 0             | 0             | (            |
| 531,615     | 750,000     | 0            | 0            | 50200 - Intergovernmental, Direct Other         | 0             | 0             | (            |
| 130,778     | 355,193     | 0            | 0            | 50220 - Licenses & Fees                         | 0             | 0             | C            |
| 73,504      | 69,540      | 0            | 0            | 50235 - Charges for Services                    | 0             | 0             | (            |
| 12,320      | 9,593       | 0            | 0            | 50236 - Charges for Services, Intergovernmental | 0             | 0             | (            |
| 4,258       | 5,624       | 0            | 0            | 50250 - Sales to the Public                     | 0             | 0             | (            |
| 1,015,038   | 1,520,241   | 1,637,310    | 1,637,310    | 50270 - Interest Earnings                       | 3,620,000     | 0             | (            |
| 223,607     | 498,259     | 250,000      | 250,000      | 50280 - Fines and Forfeitures                   | 250,000       | 0             | C            |
| 0           | 7           | 0            | 0            | 50290 - Dividends & Rebates                     | 0             | 0             | (            |
| 60          | 11,333      | 0            | 0            | 50302 - Donations, Unrestricted, Operating      | 0             | 0             | (            |
| 6,463,279   | 6,572,427   | 6,403,516    | 6,415,799    | 50310 - Internal Service Reimbursement          | 6,713,938     | 0             | (            |
| 0           | 133,358     | 0            | 0            | 50320 - Cash Transfers In                       | 0             | 0             | (            |
| О           | 150,000     | 0            | 0            | 50328 - External Loans Proceeds                 | 0             | 0             | (            |
| o           | 5,000,000   | 150,000      | 150,000      | 50340 - Proceeds from Capital Asset Sales       | 0             | 0             | (            |
| О           | -79         | 0            |              | 50350 - Write Off Revenue                       | 0             | 0             | C            |
| 18,647      | 26,490      | 0            | 0            | 50360 - Miscellaneous Revenue                   | 0             | 0             | (            |
| 0           | 0           | 0            | 0            | 50370 - Dept Indirect Rev                       | 0             | 0             | (            |
| 508,028,721 | 538,735,631 | 512,152,760  | 512,165,043  |   | 541,671,027   | 0             | (            |

|             |             |              |              | FUND 1000: GENERAL FUND                                       |               |               |              |
|-------------|-------------|--------------|--------------|---|---------------|---------------|--------------|
| FY17 ACTUAL | FY18 ACTUAL | FY19 ADOPTED | FY19 REVISED | REVENUE DETAIL  | FY20 PROPOSED | FY20 APPROVED | FY20 ADOPTED |
| •           |             |              |              | COUNTY MANAGEMENT   | _             |               |              |
| 3,390,508   | 225,753     | 150,000      | 150,000      | 50000 - Beginning Working Capital                             | 421,116       | 0             |              |
| 0           | 0           | 0            | 0            | 50100 - Property Taxes, Current Year Levy                     | 0             | 0             |              |
| 0           | 0           | 0            | 0            | 50101 - Property Taxes, Prior Year Levies                     | 0             | 0             |              |
| 14,932      | 10,578      | 8,322        | 8,322        | 50110 - Tax Title   | 9,300         | 0             |              |
| 3,668,951   | 3,513,014   | 3,808,154    | 3,808,154    | 50111 - County Assessment Function Funding Assistance (CAFFA) | 3,627,108     | 0             |              |
| 0           | 0           | 0            | 0            | 50130 - Motor Vehicle Rental Tax                              | 150,258       | 0             |              |
| 0           | 0           | 0            | 0            | 50170 - Intergovernmental, Direct Federal                     | 0             | 0             |              |
| 0           | 0           | 0            | 0            | 50180 - Intergovernmental, Direct State                       | 1,000         | 0             |              |
| 0           | 0           | 0            | 0            | 50190 - Intergovernmental, Federal through State              | 0             | 0             |              |
| 0           | 0           | 0            | 0            | 50195 - Intergovernmental, Federal through Other              | 0             | 0             |              |
| 0           | 0           | 0            | 0            | 50200 - Intergovernmental, Direct Other                       | 0             | 0             |              |
| 0           | 0           | 0            | 0            | 50210 - Non-governmental Grants, Operating                    | 0             | 0             |              |
| 6,003,659   | 5,278,633   | 5,891,250    | 5,891,250    | 50220 - Licenses & Fees                                       | 4,719,114     | 0             |              |
| 0           | 0           | 0            | 0            | 50221 - Photocopy Charges                                     | 0             | 0             |              |
| 0           | 0           | 0            | 0            | 50222 - Printer Charges                                       | 0             | 0             |              |
| 0           | 0           | 0            | 0            | 50230 - Permits   | 0             | 0             |              |
| 6,250       | 30          | 0            | 0            | 50235 - Charges for Services                                  | 0             | 0             |              |
| 158,471     | 155,148     | 219,000      | 219,000      | 50236 - Charges for Services, Intergovernmental               | 199,000       | 0             |              |
| 17,419      | 0           | 0            | 0            | 50240 - Property and Space Rentals                            | 0             | 0             |              |
| 2,124,118   | 1,977,270   | 1,194,400    | 1,194,400    | 50250 - Sales to the Public                                   | 1,946,000     | 0             |              |
| 112,212     | 30,556      | 1,668        | 1,668        | 50270 - Interest Earnings                                     | 1,600         | 0             |              |
| 0           | 0           | 0            | 30,000       | 50280 - Fines and Forfeitures                                 | 30,000        | 0             |              |
| 456,558     | 438,570     | 428,718      | 428,718      | 50290 - Dividends & Rebates                                   | 435,030       | 0             |              |
| 0           | 0           | 0            | 0            | 50300 - Donations, Restricted, Operating                      | 0             | 0             |              |
| 45,958      | 34,845      | 117,180      | 87,180       | 50310 - Internal Service Reimbursement                        | 87,180        | 0             |              |
| 1,500       | 0           | 0            | 0            | 50340 - Proceeds from Capital Asset Sales                     | 0             | 0             |              |
| -3,421      | -194        | 0            | 0            | 50350 - Write Off Revenue                                     | 0             | 0             |              |
| 7,479       | 3,601       | 500          | 500          | 50360 - Miscellaneous Revenue                                 | 500           | 0             |              |
| 16,004,595  | 11,667,804  | 11,819,192   | 11,819,192   |   | 11,627,206    | 0             |              |

|             |             |              |              | FUND 1000: GENERAL FUND                          |               |               |              |
|-------------|-------------|--------------|--------------|--|---------------|---------------|--------------|
| FY17 ACTUAL | FY18 ACTUAL | FY19 ADOPTED | FY19 REVISED | REVENUE DETAIL                                   | FY20 PROPOSED | FY20 APPROVED | FY20 ADOPTED |
|             |             |              |              | COMMUNITY SERVICES                               |               |               |              |
| 3,000       | 0           | 0            | 0            | 50116 - Payments in Lieu of Taxes, Unrestricted  | 0             | 0             | 0            |
| 75,862      | 70,126      | 75,000       | 75,000       | 50180 - Intergovernmental, Direct State          | 75,000        | 0             | 0            |
| 0           | 9,942       | 0            | 0            | 50190 - Intergovernmental, Federal through State | 0             | 0             | 0            |
| 0           | 15,600      | 13,100       | 13,100       | 50200 - Intergovernmental, Direct Other          | 12,378        | 0             | 0            |
| 0           | -2,161      | 0            | 0            | 50220 - Licenses & Fees                          | 0             | 0             | 0            |
| 247,191     | 228,692     | 210,000      | 210,000      | 50230 - Permits                                  | 197,400       | 0             | 0            |
| -168        | 0           | 6,000        | 6,000        | 50235 - Charges for Services                     | 0             | 0             | 0            |
| 0           | 0           | 2,500        | 2,500        | 50236 - Charges for Services, Intergovernmental  | 6,650         | 0             | 0            |
| 1,323       | 1,351       | 0            | 0            | 50240 - Property and Space Rentals               | 0             | 0             | 0            |
| 49,519      | 25,617      | 30,500       | 30,500       | 50250 - Sales to the Public                      | 0             | 0             | 0            |
| 578,634     | 930,099     | 1,230,678    | 1,230,678    | 50260 - Election Reimbursement                   | 1,192,471     | 0             | 0            |
| 0           | 1,800       | 0            | 0            | 50280 - Fines and Forfeitures                    | 0             | 0             | 0            |
| 122         | 0           | 0            | 0            | 50302 - Donations, Unrestricted, Operating       | 0             | 0             | 0            |
| 3,106       | 1,870       | 0            | 1,400,257    | 50310 - Internal Service Reimbursement           | 1,377,925     | 0             | 0            |
| 1,657,427   | 1,884,702   | 2,002,500    | 2,002,500    | 50320 - Cash Transfers In                        | 2,007,300     | 0             | 0            |
| 0           | 500         | 0            | 0            | 50340 - Proceeds from Capital Asset Sales        | 0             | 0             | 0            |
| 5,379       | -1          | 0            | 0            | 50350 - Write Off Revenue                        | 0             | 0             | 0            |
| 7,572       | 63,385      | 8,700        | 8,700        | 50360 - Miscellaneous Revenue                    | 0             | 0             | 0            |
| 686,094     | 817,020     | 1,385,502    | 0            | 50370 - Dept Indirect Rev                        | 0             | 0             | 0            |
| 3,315,061   | 4,048,543   | 4,964,480    | 4,979,235    |  | 4,869,124     | 0             | 0            |
|             |             |              |              | COUNTY ASSETS                                    |               |               |              |
| 2,552       | 161         | 0            | 0            | 50290 - Dividends & Rebates                      | 0             | 0             | 0            |
| 4,496,025   | 5,064,142   | 5,826,173    | 5,826,173    | 50310 - Internal Service Reimbursement           | 6,324,725     | 0             | 0            |
| 0           | 1,317       | 0            | 0            | 50350 - Write Off Revenue                        | 0             | 0             | 0            |
| 673         | 1,738       | 0            | 0            | 50360 - Miscellaneous Revenue                    | 0             | 0             | 0            |
| 4,499,251   | 5,067,357   | 5,826,173    | 5,826,173    |  | 6,324,725     | 0             | 0            |
| 629,063,271 | 660,123,497 | 641,514,291  | 641,559,109  | FUND TOTAL                                       | 668,654,600   | 0             | 0            |

#### **FUND 1501: ROAD FUND**

| FY17 ACTUAL | FY18 ACTUAL | FY19 ADOPTED | FY19 REVISED | REVENUE BY CATEGORY AND CLASS   | FY20 PROPOSED | FY20 APPROVED | FY20 ADOPTED |
|-------------|-------------|--------------|--------------|---------------------------------|---------------|---------------|--------------|
| 4,243,771   | 6,199,448   | 2,868,038    | 2 868 038    | TOTAL BEGINNING WORKING CAPITAL | 2,490,152     | 0             | (            |
| 4,243,771   | 0,133,440   | 2,000,030    | 2,000,030    | TAXES                           | 2,430,132     | · ·           | ·            |
| 7,046,531   | 6,970,058   | 7,000,000    | 7,000,000    | County Gas Tax                  | 7,000,000     | 0             | 1            |
| 40,400      | 128,634     | 40,000       | 40,000       | In Lieu of Taxes                | 50,000        | 0             |              |
| 7,086,932   | 7,098,692   | 7,040,000    | 7,040,000    |                                 | 7,050,000     | 0             | ı            |
|             |             |              |              | INTERGOVERNMENTAL               |               |               |              |
| 810,043     | 2,158,433   | 14,465,000   | 14,465,000   | Federal & State Sources         | 5,937,404     | 0             |              |
| 211,377     | 422,469     | 1,600,000    | 1,600,000    | Local Sources                   | 1,121,202     | 0             |              |
| 36,003,132  | 39,283,246  | 52,368,577   | 52,368,577   | State Sources                   | 51,808,555    | 0             |              |
| 37,024,552  | 41,864,148  | 68,433,577   | 68,433,577   |                                 | 58,867,161    | 0             |              |
|             |             |              |              | LICENSES & PERMITS              |               |               |              |
| 66,571      | 95,374      | 70,000       | 70,000       | Permits                         | 70,000        | 0             |              |
| 66,571      | 95,374      | 70,000       | 70,000       |                                 | 70,000        | 0             |              |
|             |             |              |              | SERVICE CHARGES                 |               |               |              |
| 0           | 0           | 0            | 0            | IG Charges for Services         | 50            | 0             |              |
| 161,505     | 8,874       | 132,500      | 132,500      | Services Charges                | 157,500       | 0             |              |
| 161,505     | 8,874       | 132,500      | 132,500      |                                 | 157,550       | 0             |              |
| 136,619     | 206,817     | 200,000      | 200,000      | TOTAL INTEREST                  | 250,000       | 0             |              |
|             |             |              |              | OTHER                           |               |               |              |
| 8,821       | 79,959      | 21,500       | 21,500       | Dividends/Refunds               | 21,500        | 0             |              |
| 276         | 25          | 0            | 0            | Miscellaneous                   | 0             | 0             |              |
| 0           | 0           | 75,000       | 75,000       | Nongovernmental Grants          | 0             | 0             |              |
| 0           | 0           | 0            |              | Other Miscellaneous             | 0             | 0             |              |
| 1,343       | 370         | 0            |              | Sales                           | 0             | 0             |              |
| 0           | 0           | 249,520      |              | Service Reimbursements          | 366,140       | 0             |              |
| 10,441      | 80,354      | 346,020      | 346,020      |                                 | 387,640       | 0             |              |
| 92,675      | 250,000     | 0            | 0            | TOTAL FINANCING SOURCES         | 0             | 0             |              |
| 48,823,066  | 55,803,707  | 79,090,135   | 79,090,135   | FUND TOTAL                      | 69,272,503    | 0             |              |
|             |             |              |              |                                 |               |               |              |

|             | FUND 1501: ROAD FUND |              |              |   |               |               |              |  |  |  |  |
|-------------|----------------------|--------------|--------------|---|---------------|---------------|--------------|--|--|--|--|
| FY17 ACTUAL | FY18 ACTUAL          | FY19 ADOPTED | FY19 REVISED | EXPENDITURES BY DEPARTMENT                    | FY20 PROPOSED | FY20 APPROVED | FY20 ADOPTED |  |  |  |  |
| •           | '                    |              | •            | COMMUNITY SERVICES                            |               |               |              |  |  |  |  |
| 6,213,761   | 6,987,321            | 8,253,793    | 8,412,948    | Personnel                                     | 9,384,146     | 0             | 0            |  |  |  |  |
| 31,585,037  | 37,005,136           | 41,508,336   | 41,647,928   | Contractual Services                          | 45,381,258    | 0             | 0            |  |  |  |  |
| 4,377,076   | 4,422,215            | 6,495,406    | 6,318,846    | Materials & Supplies                          | 6,372,099     | 0             | 0            |  |  |  |  |
| 447,744     | 2,349,799            | 22,832,600   | 22,710,413   | Capital Outlay                                | 8,135,000     | 0             | 0            |  |  |  |  |
| 42,623,618  | 50,764,470           | 79,090,135   | 79,090,135   |   | 69,272,503    | 0             | 0            |  |  |  |  |
|             | CASH TRANSFERS TO    |              |              |   |               |               |              |  |  |  |  |
| 0           | 0                    | 0            | 0            | Cash Transfers Out                            | 0             | 0             | 0            |  |  |  |  |
| 0           | 0                    | 0            | 0            |   | 0             | 0             | 0            |  |  |  |  |
|             |                      |              |              | UNAPPROPRIATED BALANCE                        |               |               |              |  |  |  |  |
| 6,199,448   | 5,039,237            | 0            | 0            | UNAPPROPRIATED BALANCE                        | 0             | 0             | 0            |  |  |  |  |
| 6,199,448   | 5,039,237            | 0            | 0            |   | 0             | 0             | 0            |  |  |  |  |
| 48,823,066  | 55,803,707           | 79,090,135   | 79,090,135   | FUND TOTAL                                    | 69,272,503    | 0             | 0            |  |  |  |  |
|             |                      |              |              | FUND 1501: ROAD FUND                          |               |               |              |  |  |  |  |
| FY17 ACTUAL | FY18 ACTUAL          | FY19 ADOPTED | FY19 REVISED | REVENUE DETAIL                                | FY20 PROPOSED | FY20 APPROVED | FY20 ADOPTED |  |  |  |  |
|             | •                    | •            | •            | OVERALL COUNTY                                |               | •             | •            |  |  |  |  |
| 4,243,771   | 6,143,377            | 2,660,038    | 2,660,038    | 50000 - Beginning Working Capital             | C             | 0             | 0            |  |  |  |  |
| 0           | 0                    | 40,000       | 40,000       | 50117 - Payments in Lieu of Taxes, Restricted |               | o <b> </b> c  | 0            |  |  |  |  |
| 72,986      | 96,661               | 200,000      | 200,000      | 50270 - Interest Earnings                     | C             | o c           | 0            |  |  |  |  |
| 4,316,757   | 6,240,038            | 2,900,038    | 2,900,038    |   | C             | ) 0           | 0            |  |  |  |  |

|             |             |              |              | FUND 1501: ROAD FUND                             |               |               |              |
|-------------|-------------|--------------|--------------|--|---------------|---------------|--------------|
| FY17 ACTUAL | FY18 ACTUAL | FY19 ADOPTED | FY19 REVISED | REVENUE DETAIL                                   | FY20 PROPOSED | FY20 APPROVED | FY20 ADOPTED |
| ,           |             |              |              | COMMUNITY SERVICES                               | -             |               |              |
| 0           | 56,070      | 208,000      | 208,000      | 50000 - Beginning Working Capital                | 2,490,152     | 0             | 0            |
| 25,999      | 0           | 0            | 0            | 50113 - Government Shared, Restricted            | 0             | 0             | 0            |
| 0           | 130         | 0            | 0            | 50116 - Payments in Lieu of Taxes, Unrestricted  | 0             | 0             | 0            |
| 40,400      | 128,504     | 0            | 0            | 50117 - Payments in Lieu of Taxes, Restricted    | 50,000        | 0             | 0            |
| 7,046,531   | 6,970,058   | 7,000,000    | 7,000,000    | 50140 - County Gas Tax                           | 7,000,000     | 0             | 0            |
| 36,003,132  | 39,283,246  | 52,368,577   | 52,368,577   | 50180 - Intergovernmental, Direct State          | 51,808,555    | 0             | 0            |
| 784,044     | 2,158,433   | 14,465,000   | 14,465,000   | 50190 - Intergovernmental, Federal through State | 5,937,404     | 0             | 0            |
| 211,377     | 422,469     | 1,600,000    | 1,600,000    | 50200 - Intergovernmental, Direct Other          | 1,121,202     | 0             | 0            |
| 0           | 0           | 75,000       | 75,000       | 50210 - Non-governmental Grants, Operating       | 0             | 0             | 0            |
| 66,571      | 95,374      | 70,000       | 70,000       | 50230 - Permits                                  | 70,000        | 0             | 0            |
| 161,505     | 8,874       | 132,500      | 132,500      | 50235 - Charges for Services                     | 157,500       | 0             | 0            |
| 0           | 0           | 0            | 0            | 50236 - Charges for Services, Intergovernmental  | 50            | 0             | 0            |
| 1,343       | 370         | 0            | 0            | 50250 - Sales to the Public                      | 0             | 0             | 0            |
| 63,634      | 110,156     | 0            | 0            | 50270 - Interest Earnings                        | 250,000       | 0             | 0            |
| 8,821       | 79,959      | 21,500       | 21,500       | 50290 - Dividends & Rebates                      | 21,500        | 0             | 0            |
| 0           | 0           | 249,520      | 249,520      | 50310 - Internal Service Reimbursement           | 366,140       | 0             | 0            |
| 0           | 250,000     | 0            | 0            | 50320 - Cash Transfers In                        | 0             | 0             | 0            |
| 92,675      | 0           | 0            | 0            | 50330 - Proceeds from New Debt Issuance          | 0             | 0             | 0            |
| 0           | 0           | 0            | 0            | 50340 - Proceeds from Capital Asset Sales        | 0             | 0             | 0            |
| 251         | 0           | 0            | 0            | 50350 - Write Off Revenue                        | 0             | 0             | 0            |
| 25          | 25          | 0            | 0            | 50360 - Miscellaneous Revenue                    | 0             | 0             | 0            |
| 0           | 0           | 0            | 0            | 95104 - Settle All Revenue                       | 0             | 0             | 0            |
| 44,506,309  | 49,563,669  | 76,190,097   | 76,190,097   |  | 69,272,503    | 0             | 0            |
| 48,823,066  | 55,803,707  | 79,090,135   | 79,090,135   | FUND TOTAL                                       | 69,272,503    | 0             | 0            |

# **FUND 1503: BICYCLE PATH CONSTRUCTION FUND**

|             |             |              | 10110 1303   | . DICTULE FATTI CONSTRUCTION TOND                  |               |               |              |
|-------------|-------------|--------------|--------------|--|---------------|---------------|--------------|
| FY17 ACTUAL | FY18 ACTUAL | FY19 ADOPTED | FY19 REVISED | REVENUE BY CATEGORY AND CLASS                      | FY20 PROPOSED | FY20 APPROVED | FY20 ADOPTED |
| 421 722     | 160.165     | 252 500      | 252 500      | TOTAL DECINING WORKING CADITAL                     | 262 122       | 0             | 0            |
| 431,732     | 160,165     | 253,500      | 253,500      | TOTAL BEGINNING WORKING CAPITAL  INTERGOVERNMENTAL | 362,133       | 0             | 0            |
| o           | 90,705      | 100,500      | 100 500      | State Sources                                      | 108,602       | ol            | 0            |
| 0           | 90,705      | 100,500      | 100,500      | State Sources                                      | 108,602       | 0             | 0            |
| •           | 30,703      | 200,500      | 100,500      |  | 100,001       | · ·           | J            |
| 3,433       | 2,094       | 2,400        | 2,400        | TOTAL INTEREST                                     | 5,000         | 0             | 0            |
| 435,165     | 252,964     | 356,400      | 356,400      | FUND TOTAL   | 475,735       | 0             | 0            |
|             |             |              | FUND 1503    | : BICYCLE PATH CONSTRUCTION FUND                   |               |               |              |
| FY17 ACTUAL | FY18 ACTUAL | FY19 ADOPTED | FY19 REVISED | EXPENDITURES BY DEPARTMENT                         | FY20 PROPOSED | FY20 APPROVED | FY20 ADOPTED |
| Į.          |             |              |              | COMMUNITY SERVICES                                 |               |               |              |
| 275,000     | 0           | 0            | 0            | Contractual Services                               | 0             | 0             | 0            |
| 0           | 0           | 356,400      | 356,400      | Capital Outlay                                     | 475,735       | 0             | 0            |
| 275,000     | 0           | 356,400      | 356,400      |  | 475,735       | 0             | 0            |
|             |             |              |              | UNAPPROPRIATED BALANCE                             |               |               |              |
| 160,165     | 252,964     | 0            | 0            | UNAPPROPRIATED BALANCE                             | 0             | 0             | 0            |
| 160,165     | 252,964     | 0            | 0            |  | 0             | 0             | 0            |
| 435,165     | 252,964     | 356,400      | 356,400      | FUND TOTAL   | 475,735       | 0             | 0            |
|             |             |              | FUND 150     | 3: BICYCLE PATH CONSTRUCTION FUND                  |               |               |              |
| FY17 ACTUAL | FY18 ACTUAL | FY19 ADOPTED | FY19 REVISED | REVENUE DETAIL                                     | FY20 PROPOSED | FY20 APPROVED | FY20 ADOPTED |
|             |             | •            | •            | OVERALL COUNTY                                     |               | •             | •            |
| 3,433       | 2,094       | 0            |              | 0 50270 - Interest Earnings                        | C             | 0             | 0            |
| 3,433       | 2,094       | 0            | )            | 0  | O             | ) 0           | 0            |
|             |             |              |              | COMMUNITY SERVICES                                 |               |               |              |
| 431,732     | 160,165     | 253,500      | 253,500      | 50000 - Beginning Working Capital                  | 362,133       | 0             | 0            |
| 0           | 90,705      | 100,500      | 100,500      | 50180 - Intergovernmental, Direct State            | 108,602       | 2 0           | 0            |
| 0           | 0           | 2,400        | 2,400        | 50270 - Interest Earnings                          | 5,000         | 0             | 0            |
| 431,732     | 250,870     | 356,400      | 356,400      | 0  | 475,735       | 0             | 0            |
| 435,165     | 252,964     | 356,400      | 356,400      | 0 FUND TOTAL                                       | 475,735       | 0             | 0            |

# **FUND 1504: RECREATION FUND**

|             |             |                                       | _            |                                   |               |               |              |
|-------------|-------------|---------------------------------------|--------------|-----------------------------------|---------------|---------------|--------------|
| FY17 ACTUAL | FY18 ACTUAL | FY19 ADOPTED                          | FY19 REVISED | REVENUE BY CATEGORY AND CLASS     | FY20 PROPOSED | FY20 APPROVED | FY20 ADOPTED |
| 0           | 1,016       | 0                                     | 0            | TOTAL BEGINNING WORKING CAPITAL   | 0             | 0             | 0            |
| •           | _,          | •                                     | _            | TAXES                             | •             | •             | •            |
| 39,485      | 31,158      | 51,400                                |              | County Gas Tax                    | 51,400        | 0             | 0            |
| 39,485      | 31,158      | 51,400                                | 51,400       |                                   | 51,400        | 0             | 0            |
| 39,485      | 32,174      | 51,400                                | 51,400       | FUND TOTAL                        | 51,400        | 0             | 0            |
|             |             |                                       | FU           | ND 1504: RECREATION FUND          |               |               |              |
| FY17 ACTUAL | FY18 ACTUAL | FY19 ADOPTED                          | FY19 REVISED | EXPENDITURES BY DEPARTMENT        | FY20 PROPOSED | FY20 APPROVED | FY20 ADOPTED |
| <u> </u>    |             | · · · · · · · · · · · · · · · · · · · |              | COUNTY MANAGEMENT                 |               |               |              |
| 38,469      | 32,174      | 50,000                                | 50,000       | Contractual Services              | 50,000        | 0             | 0            |
| 0           | 0           | 1,400                                 | 1,400        | Materials & Supplies              | 1,400         | 0             | 0            |
| 38,469      | 32,174      | 51,400                                | 51,400       |                                   | 51,400        | 0             | 0            |
|             |             |                                       |              | UNAPPROPRIATED BALANCE            |               |               |              |
| 1,016       | 0           | 0                                     | 0            | UNAPPROPRIATED BALANCE            | 0             | 0             | 0            |
| 1,016       | 0           | 0                                     | 0            |                                   | 0             | 0             | 0            |
| 39,485      | 32,174      | 51,400                                | 51,400       | FUND TOTAL                        | 51,400        | 0             | 0            |
|             |             |                                       | F            | UND 1504: RECREATION FUND         |               |               |              |
| FY17 ACTUAL | FY18 ACTUAL | FY19 ADOPTED                          | FY19 REVISED | REVENUE DETAIL                    | FY20 PROPOSED | FY20 APPROVED | FY20 ADOPTED |
|             | •           | •                                     | •            | COUNTY MANAGEMENT                 | -             | •             | •            |
| 0           | 1,016       | 0                                     | C            | 50000 - Beginning Working Capital | C             | 0             | 0            |
| 39,485      | 31,158      | 51,400                                | 51,400       | 50150 - County Marine Fuel Tax    | 51,400        | 0             | 0            |
| 39,485      | 32,174      | 51,400                                | 51,400       | •                                 | 51,400        | 0             | 0            |
| 39,485      | 32,174      | 51,400                                | 51,400       | FUND TOTAL                        | 51,400        | 0             | 0            |

# **FUND 1505: FEDERAL/STATE PROGRAM FUND**

|             |             |              | 1 0110 13    | os. IEDERAL/STATE FROGRAMITOND  |               |               |              |
|-------------|-------------|--------------|--------------|---------------------------------|---------------|---------------|--------------|
| FY17 ACTUAL | FY18 ACTUAL | FY19 ADOPTED | FY19 REVISED | REVENUE BY CATEGORY AND CLASS   | FY20 PROPOSED | FY20 APPROVED | FY20 ADOPTED |
| 5,347,186   | 5,029,802   | 2,346,639    | 2.346.639    | TOTAL BEGINNING WORKING CAPITAL | 3,755,806     | 0             | C            |
| 3,3 17,200  | 3,023,002   | 2,3 10,003   | 2,0 .0,003   | INTERGOVERNMENTAL               | 3,733,333     | · ·           | `            |
| 92,429,021  | 94,918,248  | 103,459,354  | 103,812,654  | Federal & State Sources         | 106,581,612   | 0             | (            |
| 27,190,132  | 27,495,342  | 25,546,994   |              | Federal Sources                 | 26,954,449    | 0             | (            |
| 30,712,890  | 34,442,969  | 41,631,099   | 41,631,099   | Local Sources                   | 41,169,904    | 0             | (            |
| 96,878,440  | 97,218,206  | 106,252,559  | 106,335,399  | State Sources                   | 104,469,242   | 0             | 1            |
| 247,210,482 | 254,074,765 | 276,890,006  | 277,476,942  |                                 | 279,175,207   | 0             |              |
|             |             |              |              | LICENSES & PERMITS              |               |               |              |
| 1,302,886   | 1,256,145   | 1,305,210    | 1,305,210    | Licenses                        | 1,248,898     | 0             |              |
| 1,302,886   | 1,256,145   | 1,305,210    | 1,305,210    |                                 | 1,248,898     | 0             |              |
|             |             |              |              | SERVICE CHARGES                 |               |               |              |
| 202,455     | 203,553     | 203,552      | 203,552      | Facilities Management           | 207,990       | 0             |              |
| 65,055,256  | 62,012,134  | 51,954,720   | 51,954,720   | IG Charges for Services         | 63,186,002    | 0             |              |
| -12,976,994 | -12,959,797 | 0            | 0            | Miscellaneous                   | 0             | 0             |              |
| 2,864,934   | 2,871,971   | 3,002,552    | 3,002,552    | Services Charges                | 2,827,774     | 0             |              |
| 55,145,651  | 52,127,861  | 55,160,824   | 55,160,824   |                                 | 66,221,766    | 0             |              |
| 772         | 974         | 0            | 0            | TOTAL INTEREST                  | 0             | 0             |              |
|             |             |              |              | OTHER                           |               |               |              |
| 8,100       | 4,300       | 10,000       | 10,000       | Dividends/Refunds               | 10,000        | 0             |              |
| 44,574      | 305,675     | 180,288      | 180,288      | Miscellaneous                   | 188,025       | 0             |              |
| 5,677,502   | 6,142,016   | 5,215,814    | 5,323,067    | Nongovernmental Grants          | 5,102,682     | 0             |              |
| 0           | 0           | 0            | 0            | Other Miscellaneous             | 0             | 0             |              |
| 60          | 0           | 0            | 0            | Sales                           | 0             | 0             |              |
| 55,623      | 0           | 0            | _            | Service Reimbursements          | 0             | 0             |              |
| 1,347       | 791         | 2,000        | 2,000        | Trusts                          | 2,000         | 0             | 1            |
| 5,787,206   | 6,452,783   | 5,408,102    | 5,515,355    |                                 | 5,302,707     | 0             |              |
| 1,258,228   | 391,669     | 1,000,000    | 1,000,000    | TOTAL FINANCING SOURCES         | 500,000       | 0             |              |
| 316,052,412 | 319,333,998 | 342,110,781  | 342,804,970  | FUND TOTAL                      | 356,204,384   | 0             |              |
|             |             |              |              |                                 |               |               |              |

|             | FUND 1505: FEDERAL/STATE PROGRAM FUND |              |              |                            |               |               |              |  |  |  |  |  |
|-------------|---------------------------------------|--------------|--------------|----------------------------|---------------|---------------|--------------|--|--|--|--|--|
| FY17 ACTUAL | FY18 ACTUAL                           | FY19 ADOPTED | FY19 REVISED | EXPENDITURES BY DEPARTMENT | FY20 PROPOSED | FY20 APPROVED | FY20 ADOPTED |  |  |  |  |  |
|             |                                       | Į.           |              | COUNTY HUMAN SERVICES      |               |               |              |  |  |  |  |  |
| 51,041,713  | 51,684,767                            | 56,252,344   | 56,311,861   | Personnel                  | 59,405,833    | 0             | 0            |  |  |  |  |  |
| 28,089,953  | 28,241,224                            | 32,653,379   | 32,675,740   | Contractual Services       | 32,460,563    | 0             | 0            |  |  |  |  |  |
| 15,439,217  | 17,713,324                            | 21,182,422   | 21,207,797   | Materials & Supplies       | 21,893,580    | 0             | 0            |  |  |  |  |  |
| 13,254      | 11,600                                | 0            | 0            | Capital Outlay             | 0             | 0             | 0            |  |  |  |  |  |
| 94,584,136  | 97,650,915                            | 110,088,145  | 110,195,398  |                            | 113,759,976   | 0             | 0            |  |  |  |  |  |
|             |                                       |              |              | HEALTH DEPARTMENT          |               |               |              |  |  |  |  |  |
| 66,625,091  | 61,798,618                            | 63,901,832   | 63,922,384   | Personnel                  | 70,130,574    | 0             | 0            |  |  |  |  |  |
| 39,316,854  | 35,889,356                            | 39,096,146   | 39,076,011   | Contractual Services       | 39,902,993    | 0             | 0            |  |  |  |  |  |
| 26,505,012  | 29,263,007                            | 30,558,545   | 30,558,128   | Materials & Supplies       | 36,961,998    | 0             | 0            |  |  |  |  |  |
| 179,812     | 88,991                                | 570,000      | 570,000      | Capital Outlay             | 780,000       | 0             | 0            |  |  |  |  |  |
| 132,626,770 | 127,039,972                           | 134,126,523  | 134,126,523  |                            | 147,775,565   | 0             | 0            |  |  |  |  |  |
|             |                                       |              |              | COMMUNITY JUSTICE          |               |               |              |  |  |  |  |  |
| 18,953,478  | 18,676,506                            | 21,058,888   | 21,119,725   | Personnel                  | 20,357,847    | 0             | 0            |  |  |  |  |  |
| 8,596,908   | 7,553,487                             | 8,543,684    | 8,611,896    | Contractual Services       | 8,752,276     | 0             | 0            |  |  |  |  |  |
| 2,946,853   | 2,855,849                             | 3,568,219    | 3,609,966    | Materials & Supplies       | 3,524,116     | 0             | 0            |  |  |  |  |  |
| 30,497,239  | 29,085,842                            | 33,170,791   | 33,341,587   |                            | 32,634,239    | 0             | 0            |  |  |  |  |  |
|             |                                       |              |              | DISTRICT ATTORNEY          |               |               |              |  |  |  |  |  |
| 5,855,067   | 6,111,705                             | 6,663,638    | 6,663,638    | Personnel                  | 5,013,907     | 0             | 0            |  |  |  |  |  |
| 1,544,421   | 1,469,648                             | 1,204,685    | 1,214,413    | Contractual Services       | 725,664       | 0             | 0            |  |  |  |  |  |
| 739,052     | 1,154,930                             | 1,052,397    | 1,042,669    | Materials & Supplies       | 1,200,139     | 0             | 0            |  |  |  |  |  |
| 18,610      | 0                                     | 0            | 0            | Capital Outlay             | 0             | 0             | 0            |  |  |  |  |  |
| 8,157,151   | 8,736,283                             | 8,920,720    | 8,920,720    |                            | 6,939,710     | 0             | 0            |  |  |  |  |  |
|             |                                       |              |              | SHERIFF                    |               |               |              |  |  |  |  |  |
| 10,689,796  | 10,552,972                            | 10,946,127   | 10,946,127   | Personnel                  | 10,759,467    | 0             | 0            |  |  |  |  |  |
| 18,390      | 48,112                                | 79,303       | 79,303       | Contractual Services       | 30,000        | 0             | 0            |  |  |  |  |  |
| 1,035,995   | 1,210,034                             | 1,363,315    | 1,363,315    | Materials & Supplies       | 1,378,692     | 0             | 0            |  |  |  |  |  |
| 152,007     | 216,747                               | 227,990      | 227,990      | Capital Outlay             | 50,000        | 0             | 0            |  |  |  |  |  |
| 11,896,187  | 12,027,866                            | 12,616,735   | 12,616,735   |                            | 12,218,159    | 0             | 0            |  |  |  |  |  |
|             |                                       |              |              | NONDEPARTMENTAL            |               |               |              |  |  |  |  |  |
| 1,530,160   | 1,671,544                             | 2,149,949    | 2,233,722    | Personnel                  | 2,837,023     | 0             | 0            |  |  |  |  |  |
| 28,697,377  | 33,869,015                            | 37,990,159   | 38,235,159   | Contractual Services       | 38,473,679    | 0             | 0            |  |  |  |  |  |
| 1,102,575   | 1,311,129                             | 762,759      | 850,126      | Materials & Supplies       | 1,031,033     | 0             | 0            |  |  |  |  |  |
| 0           | 26,078                                | 1,250,000    | 1,250,000    | Capital Outlay             | 0             | 0             | 0            |  |  |  |  |  |
| 31,330,112  | 36,877,766                            | 42,152,867   | 42,569,007   |                            | 42,341,735    | 0             | 0            |  |  |  |  |  |

| FUND 1505: FEDERAL/STATE PROGRAM FUND   |             |              |              |  |               |               |              |  |  |  |  |  |
|---|-------------|--------------|--------------|--|---------------|---------------|--------------|--|--|--|--|--|
| FY17 ACTUAL   | FY18 ACTUAL | FY19 ADOPTED | FY19 REVISED | EXPENDITURES BY DEPARTMENT                       | FY20 PROPOSED | FY20 APPROVED | FY20 ADOPTED |  |  |  |  |  |
|   | ļ.          |              | ļ.           | COMMUNITY SERVICES                               |               | <u>.</u>      |              |  |  |  |  |  |
| 58,148  | 86,917      | 0            | 0            | Personnel  | 0             | 0             | (            |  |  |  |  |  |
| 1,844,904   | 908,106     | 1,035,000    | 1,035,000    | Contractual Services                             | 534,834       | 0             | (            |  |  |  |  |  |
| 27,962  | 18,732      | 0            | 0            | Materials & Supplies                             | 166           | 0             | (            |  |  |  |  |  |
| 1,931,014   | 1,013,755   | 1,035,000    | 1,035,000    |  | 535,000       | 0             |              |  |  |  |  |  |
|   |             |              |              | UNAPPROPRIATED BALANCE                           |               |               |              |  |  |  |  |  |
| 5,029,802   | 6,901,600   | 0            | 0            | UNAPPROPRIATED BALANCE                           | 0             | 0             |              |  |  |  |  |  |
| 5,029,802   | 6,901,600   | 0            | 0            |  | 0             | 0             |              |  |  |  |  |  |
| 316,052,412   | 319,333,998 | 342,110,781  | 342,804,970  | FUND TOTAL                                       | 356,204,384   | 0             | (            |  |  |  |  |  |
| FUND 1505: FEDERAL/STATE PROGRAM FUND   |             |              |              |  |               |               |              |  |  |  |  |  |
| FY17 ACTUAL FY18 ACTUAL FY19 ADOPTED FY19 REVISED REVENUE DETAIL FY20 PROPOSED FY20 APPROVED FY20 ADOPTED |             |              |              |  |               |               |              |  |  |  |  |  |
|   | <u> </u>    |              |              | COUNTY HUMAN SERVICES                            |               |               |              |  |  |  |  |  |
| 1,106,751   | 999,892     | 986,285      | 986,285      | 50000 - Beginning Working Capital                | 968,394       | 0             |              |  |  |  |  |  |
| 2,545,739   | 2,725,788   | 3,402,811    |              | 50170 - Intergovernmental, Direct Federal        | 3,596,819     | o o           |              |  |  |  |  |  |
| 13,218,199  | 12,191,063  | 15,448,576   | 15,448,576   | 50180 - Intergovernmental, Direct State          | 14,101,071    | . 0           |              |  |  |  |  |  |
| 72,648,516  | 75,845,346  | 83,307,517   | 83,307,517   | 50190 - Intergovernmental, Federal through State | 86,928,239    | 0             |              |  |  |  |  |  |
| 221,152   | 180,101     | 0            | С            | 50195 - Intergovernmental, Federal through Other |               | 0             |              |  |  |  |  |  |
| 2,879,627   | 3,375,737   | 3,805,163    | 3,805,163    | 50200 - Intergovernmental, Direct Other          | 4,909,228     | 0             |              |  |  |  |  |  |
| 2,316,668   | 2,659,233   | 2,526,941    | 2,634,194    | 50210 - Non-governmental Grants, Operating       | 2,654,170     | 0             |              |  |  |  |  |  |
| 394,355   | 391,818     | 354,830      | 354,830      | 50220 - Licenses & Fees                          | 354,830       | 0             |              |  |  |  |  |  |
| 689   | 364         | 0            | С            | 50221 - Photocopy Charges                        |               | 0             |              |  |  |  |  |  |
| 23,330  | 14,776      | 40,470       | 40,470       | 50235 - Charges for Services                     | 27,235        | 0             |              |  |  |  |  |  |
| 202,455   | 203,553     | 203,552      | 203,552      | 50240 - Property and Space Rentals               | 207,990       | 0             |              |  |  |  |  |  |
| 60  | 0           | 0            | C            | 50250 - Sales to the Public                      |               | 0             |              |  |  |  |  |  |
| 772   | 974         | 0            | С            | 50270 - Interest Earnings                        |               | 0             |              |  |  |  |  |  |
| 6,805   | 4,300       | 10,000       | 10,000       | 50290 - Dividends & Rebates                      | 10,000        | 0             |              |  |  |  |  |  |
| 1,038   | 791         | 2,000        | 2,000        | 50300 - Donations, Restricted, Operating         | 2,000         | 0             |              |  |  |  |  |  |
| 490   | 0           | 0            | c            | 50310 - Internal Service Reimbursement           |               | 0             |              |  |  |  |  |  |
| 5,288   | 38,342      | 0            | c            | 50350 - Write Off Revenue                        |               | 0             |              |  |  |  |  |  |
| 12,094  | 2,126       | 0            | c            | 50360 - Miscellaneous Revenue                    | 0             | 0             |              |  |  |  |  |  |
| 95,584,028  | 98,634,202  | 110,088,145  | 110,195,398  |  | 113,759,976   | 5 0           |              |  |  |  |  |  |

|             | FUND 1505: FEDERAL/STATE PROGRAM FUND |              |              |  |               |               |              |  |  |  |  |  |
|-------------|---------------------------------------|--------------|--------------|--|---------------|---------------|--------------|--|--|--|--|--|
| FY17 ACTUAL | FY18 ACTUAL                           | FY19 ADOPTED | FY19 REVISED | REVENUE DETAIL   | FY20 PROPOSED | FY20 APPROVED | FY20 ADOPTED |  |  |  |  |  |
| <u>.</u>    |                                       |              |              | HEALTH DEPARTMENT  |               |               |              |  |  |  |  |  |
| 1,251,094   | 2,882,006                             | 215,067      | 215,067      | 50000 - Beginning Working Capital                                    | 1,420,827     | 0             |              |  |  |  |  |  |
| 21,259,926  | 21,611,680                            | 17,985,897   | 17,985,897   | 50170 - Intergovernmental, Direct Federal                            | 19,003,117    | 0             |              |  |  |  |  |  |
| 41,665,895  | 38,547,845                            | 44,007,701   | 44,007,701   | 50180 - Intergovernmental, Direct State                              | 44,956,368    | 0             |              |  |  |  |  |  |
| 10,712,803  | 10,215,691                            | 11,535,512   | 11,535,512   | 50190 - Intergovernmental, Federal through State                     | 11,666,777    | 0             |              |  |  |  |  |  |
| 474,833     | 371,691                               | 243,525      | 243,525      | 50195 - Intergovernmental, Federal through Other                     | 188,523       | 0             |              |  |  |  |  |  |
| 2,036,399   | 2,791,147                             | 3,926,320    | 3,926,320    | 50200 - Intergovernmental, Direct Other                              | 2,791,768     | 0             |              |  |  |  |  |  |
| 2,829,718   | 2,473,679                             | 1,315,722    | 1,315,722    | 50210 - Non-governmental Grants, Operating                           | 1,739,602     | 0             |              |  |  |  |  |  |
| 878,021     | 834,865                               | 950,380      | 950,380      | 50220 - Licenses & Fees  | 894,068       | 0             |              |  |  |  |  |  |
| 2,841,604   | 2,853,945                             | 2,962,082    | 2,962,082    | 50235 - Charges for Services   | 2,800,539     | 0             |              |  |  |  |  |  |
| 64,442,143  | 61,249,513                            | 50,804,029   | 50,804,029   | 50236 - Charges for Services, Intergovernmental                      | 62,125,951    | 0             |              |  |  |  |  |  |
| 0           | 0                                     | 0            | 0            | 50240 - Property and Space Rentals                                   | 0             | 0             |              |  |  |  |  |  |
| 1,295       | 0                                     | 0            | 0            | 50290 - Dividends & Rebates  | 0             | 0             |              |  |  |  |  |  |
| 51,802      | 0                                     | 0            | 0            | 50310 - Internal Service Reimbursement                               | 0             | 0             |              |  |  |  |  |  |
| 0           | 0                                     | 0            | 0            | 50316 - Internal Service Reimbursement, Medical & Dental             | 0             | 0             |              |  |  |  |  |  |
| 0           | 0                                     | 0            | 0            | 50317 - Internal Service Reimbursement, Life Insurance               | 0             | 0             |              |  |  |  |  |  |
| 0           | 0                                     | 0            | 0            | 50318 - Internal Service Reimbursement, Employer-<br>paid Disability | 0             | 0             |              |  |  |  |  |  |
| 0           | 0                                     | 0            | 0            | 50321 - Internal Service Reimbursement, Benefits<br>Administration   | 0             | 0             |              |  |  |  |  |  |
| О           | 0                                     | 0            | 0            | 50340 - Proceeds from Capital Asset Sales                            | 0             | 0             |              |  |  |  |  |  |
| 5,443       | 1,579                                 | 0            | 0            | 50350 - Write Off Revenue  | 0             | o             |              |  |  |  |  |  |
| 35,484      | 33,230                                | 180,288      | 180,288      | 50360 - Miscellaneous Revenue  | 188,025       | 0             |              |  |  |  |  |  |
| -12,977,683 | -12,960,161                           | 0            | 0            | 50400 - Returns & Discounts Contra Revenue                           | 0             | 0             |              |  |  |  |  |  |
| 0           | 0                                     | 0            | 0            | 93004 - Assess All Revenue   | 0             | 0             |              |  |  |  |  |  |
| 135,508,776 | 130,906,710                           | 134,126,523  | 134,126,523  |  | 147,775,565   | 0             |              |  |  |  |  |  |

|             |             |              | FUND 150     | 05: FEDERAL/STATE PROGRAM FUND                   |               |               |              |
|-------------|-------------|--------------|--------------|--|---------------|---------------|--------------|
| FY17 ACTUAL | FY18 ACTUAL | FY19 ADOPTED | FY19 REVISED | REVENUE DETAIL                                   | FY20 PROPOSED | FY20 APPROVED | FY20 ADOPTED |
| •           |             |              |              | COMMUNITY JUSTICE                                | _             | •             |              |
| 1,836,268   | 171,245     | 931,402      | 931,402      | 50000 - Beginning Working Capital                | 1,138,748     | 0             | C            |
| 1,037,131   | 1,009,503   | 1,490,542    | 1,641,338    | 50170 - Intergovernmental, Direct Federal        | 1,490,549     | 0             | C            |
| 25,681,221  | 26,885,101  | 27,737,447   | 27,757,447   | 50180 - Intergovernmental, Direct State          | 28,268,605    | 0             | C            |
| 960,353     | 807,101     | 688,291      | 688,291      | 50190 - Intergovernmental, Federal through State | 223,682       | 0             | C            |
| 90,897      | 0           | 0            | 0            | 50195 - Intergovernmental, Federal through Other | 38,619        | 0             | C            |
| 449,165     | 500,151     | 473,785      | 473,785      | 50200 - Intergovernmental, Direct Other          | 474,747       | 0             | C            |
| 107,686     | 470,230     | 791,426      | 791,426      | 50210 - Non-governmental Grants, Operating       | 30,380        | 0             | (            |
| 0           | 3,250       | 0            | 0            | 50235 - Charges for Services                     | 0             | 0             | (            |
| 529,662     | 637,226     | 1,057,898    | 1,057,898    | 50236 - Charges for Services, Intergovernmental  | 968,909       | 0             | (            |
| 0           | 0           | 0            | 0            | 50270 - Interest Earnings                        | 0             | 0             | C            |
| 3,331       | 0           | 0            | 0            | 50310 - Internal Service Reimbursement           | 0             | 0             | C            |
| -27,229     | 187,072     | 0            | 0            | 50350 - Write Off Revenue                        | 0             | 0             | 0            |
| 0           | 0           | 0            | 0            | 95104 - Settle All Revenue                       | 0             | 0             | C            |
| 30,668,484  | 30,670,879  | 33,170,791   | 33,341,587   |  | 32,634,239    | 0             | O            |
|             |             |              |              | DISTRICT ATTORNEY                                |               |               |              |
| 66,637      | 30,511      | 30,510       | 30,510       | 50000 - Beginning Working Capital                | 44,462        | 0             | C            |
| 0           | 0           | 23,860       |              | 50170 - Intergovernmental, Direct Federal        | 47,720        | 0             | C            |
| 3,501,462   | 3,501,610   | 4,012,726    | 4,012,726    | 50180 - Intergovernmental, Direct State          | 2,338,560     | 0             | C            |
| 2,959,476   | 3,550,236   | 3,668,511    | 3,668,511    | 50190 - Intergovernmental, Federal through State | 3,710,082     | 0             | C            |
| 243,135     | 196,686     | 24,000       | 24,000       | 50195 - Intergovernmental, Federal through Other | 0             | 0             | (            |
| 1,082,961   | 1,197,233   | 849,388      | 849,388      | 50200 - Intergovernmental, Direct Other          | 464,356       | 0             | (            |
| 302,934     | 306,405     | 311,725      | 311,725      | 50210 - Non-governmental Grants, Operating       | 334,530       | 0             | C            |
| 30,510      | 29,462      | 0            |              | 50220 - Licenses & Fees                          | 0             | 0             | (            |
| 309         | 0           | 0            | 0            | 50300 - Donations, Restricted, Operating         | 0             | 0             | C            |
| 239         | 2           | 0            |              | 50350 - Write Off Revenue                        | 0             | 0             | C            |
| 8,187,661   | 8,812,146   | 8,920,720    | 8,920,720    |  | 6,939,710     | 0             | C            |
|             |             |              |              | SHERIFF  |               |               |              |
| 662,819     | 200,739     | 183,375      | 183,375      | 50000 - Beginning Working Capital                | 183,375       | 0             | C            |
| 382,640     | 68,358      | 89,630       |              | 50170 - Intergovernmental, Direct Federal        | 92,244        | 0             | C            |
| 9,776,135   | 10,458,064  | 10,810,344   |              | 50180 - Intergovernmental, Direct State          | 10,867,578    | 0             | C            |
| 1,041,118   | 1,134,302   | 1,252,075    |              | 50190 - Intergovernmental, Federal through State | 943,820       | 0             | C            |
| 131,362     | 112,240     | 158,518      |              | 50195 - Intergovernmental, Federal through Other | 0             | 0             |              |
| 6,401       | 28,334      | 30,000       |              | 50210 - Non-governmental Grants, Operating       | 40,000        | 0             |              |
| 83,451      | 125,395     | 92,793       |              | 50236 - Charges for Services, Intergovernmental  | 91,142        | 0             |              |
| 13,000      | 16,750      | 0            |              | 50340 - Proceeds from Capital Asset Sales        | 0             | 0             | (            |
| 0           | 3,859       | o            |              | 50350 - Write Off Revenue                        | 0             | 0             |              |
| 1           | 0           | 0            |              | 50360 - Miscellaneous Revenue                    | 0             | 0             |              |
| 12,096,926  | 12,148,041  | 12,616,735   | 12,616,735   |  | 12,218,159    | 0             | (            |

|             | FUND 1505: FEDERAL/STATE PROGRAM FUND |              |              |  |               |               |              |  |  |  |  |  |
|-------------|---------------------------------------|--------------|--------------|--|---------------|---------------|--------------|--|--|--|--|--|
| FY17 ACTUAL | FY18 ACTUAL                           | FY19 ADOPTED | FY19 REVISED | REVENUE DETAIL                                   | FY20 PROPOSED | FY20 APPROVED | FY20 ADOPTED |  |  |  |  |  |
| •           |                                       | ,            |              | NONDEPARTMENTAL                                  |               |               |              |  |  |  |  |  |
| 423,617     | 230,909                               | 0            | 0            | 50000 - Beginning Working Capital                | 0             | 0             | C            |  |  |  |  |  |
| 0           | 0                                     | 143,000      | 143,000      | 50113 - Government Shared, Restricted            | 100,000       | 0             | C            |  |  |  |  |  |
| 1,964,696   | 2,080,013                             | 2,554,254    | 2,554,254    | 50170 - Intergovernmental, Direct Federal        | 2,724,000     | 0             | (            |  |  |  |  |  |
| 2,898,780   | 5,599,524                             | 4,235,765    | 4,298,605    | 50180 - Intergovernmental, Direct State          | 3,937,060     | 0             | (            |  |  |  |  |  |
| 421,466     | 510,284                               | 398,455      | 751,755      | 50190 - Intergovernmental, Federal through State | 744,970       | 0             | (            |  |  |  |  |  |
| 2,472,580   | 1,930,972                             | 2,039,950    | 2,039,950    | 50195 - Intergovernmental, Federal through Other | 2,036,900     | 0             | (            |  |  |  |  |  |
| 23,265,555  | 26,544,786                            | 32,541,443   | 32,541,443   | 50200 - Intergovernmental, Direct Other          | 32,494,805    | 0             | (            |  |  |  |  |  |
| 112,993     | 194,072                               | 240,000      | 240,000      | 50210 - Non-governmental Grants, Operating       | 304,000       | 0             | (            |  |  |  |  |  |
| 1,102       | 1,076                                 | 0            | 0            | 50302 - Donations, Unrestricted, Operating       | 0             | 0             | C            |  |  |  |  |  |
| 0           | 21,649                                | 0            | 0            | 50350 - Write Off Revenue                        | 0             | 0             | (            |  |  |  |  |  |
| 230         | 1,066                                 | 0            | 0            | 50360 - Miscellaneous Revenue                    | 0             | 0             | (            |  |  |  |  |  |
| 31,561,020  | 37,114,351                            | 42,152,867   | 42,569,007   |  | 42,341,735    | 0             | (            |  |  |  |  |  |
|             |                                       |              |              | OVERALL COUNTY                                   |               |               |              |  |  |  |  |  |
| 0           | 0                                     | 0            | 0            | 50000 - Beginning Working Capital                | 0             | 0             | (            |  |  |  |  |  |
| 0           | 0                                     | 0            | 0            |  | 0             | 0             | (            |  |  |  |  |  |
|             |                                       |              |              | COUNTY MANAGEMENT                                |               |               |              |  |  |  |  |  |
| 0           | 0                                     | 0            | 0            | 50350 - Write Off Revenue                        | 0             | 0             | (            |  |  |  |  |  |
| 0           | 0                                     | 0            | 0            |  | 0             | 0             | C            |  |  |  |  |  |
|             |                                       |              |              | COMMUNITY SERVICES                               |               |               |              |  |  |  |  |  |
| 0           | 514,501                               | 0            | 0            | 50000 - Beginning Working Capital                | 0             | 0             | (            |  |  |  |  |  |
| 136,749     | 35,000                                | 0            | 0            | 50180 - Intergovernmental, Direct State          | 0             | 0             | (            |  |  |  |  |  |
| 51,330      | 63,598                                | 0            | 0            | 50190 - Intergovernmental, Federal through State | 0             | 0             | (            |  |  |  |  |  |
| 999,183     | 33,915                                | 35,000       | 35,000       | 50200 - Intergovernmental, Direct Other          | 35,000        | 0             | (            |  |  |  |  |  |
| 0           | 8,987                                 | 0            | 0            | 50210 - Non-governmental Grants, Operating       | 0             | 0             | (            |  |  |  |  |  |
| 0           | 0                                     | 0            | 0            | 50220 - Licenses & Fees                          | 0             | 0             | (            |  |  |  |  |  |
| 1,258,228   | 391,669                               | 1,000,000    | 1,000,000    | 50330 - Proceeds from New Debt Issuance          | 500,000       | 0             | (            |  |  |  |  |  |
| 25          | 0                                     | 0            | 0            | 50350 - Write Off Revenue                        | 0             | 0             |              |  |  |  |  |  |
| 2,445,515   | 1,047,670                             | 1,035,000    | 1,035,000    |  | 535,000       | 0             |              |  |  |  |  |  |
| 316,052,412 | 319,333,998                           | 342,110,781  | 342,804,970  | FUND TOTAL                                       | 356,204,384   | 0             | (            |  |  |  |  |  |

# **FUND 1506: COUNTY SCHOOL FUND**

|             |             |              | 1014         | J 1500. COOM I SCHOOL I GIAD                    |               |                     |                     |
|-------------|-------------|--------------|--------------|---|---------------|---------------------|---------------------|
| FY17 ACTUAL | FY18 ACTUAL | FY19 ADOPTED | FY19 REVISED | REVENUE BY CATEGORY AND CLASS                   | FY20 PROPOSED | FY20 APPROVED       | FY20 ADOPTED        |
| 41          | 27          | 200          | 200          | TOTAL BEGINNING WORKING CAPITAL                 | 200           | 0                   | 0                   |
|             |             | 200          | 100          | TAXES   | 200           | · ·                 | ·                   |
| 13,467      | 42,894      | 0            | 0            | In Lieu of Taxes                                | 0             | 0                   | 0                   |
| 13,467      | 42,894      | 0            | 0            |   | 0             | 0                   | 0                   |
|             |             |              |              | INTERGOVERNMENTAL                               |               |                     |                     |
| 15,053      | 11,685      | 80,000       | 80,000       | Federal & State Sources                         | 80,000        | 0                   | 0                   |
| 15,053      | 11,685      | 80,000       | 80,000       |   | 80,000        | 0                   | 0                   |
| 74          | 162         | 100          | 100          | TOTAL INTEREST                                  | 100           | 0                   | 0                   |
| 28,634      | 54,768      | 80,300       | 80,300       | FUND TOTAL                                      | 80,300        | 0                   | 0                   |
|             |             |              | FUNI         | D 1506: COUNTY SCHOOL FUND                      |               |                     |                     |
| FY17 ACTUAL | FY18 ACTUAL | FY19 ADOPTED | FY19 REVISED | EXPENDITURES BY DEPARTMENT                      | FY20 PROPOSED | FY20 APPROVED       | FY20 ADOPTED        |
| •           | •           |              |              | NONDEPARTMENTAL                                 | •             | •                   |                     |
| 28,608      | 54,715      | 80,300       | 80,300       | Contractual Services                            | 80,300        | 0                   | 0                   |
| 0           | 16          | 0            | 0            | Materials & Supplies                            | 0             | 0                   | 0                   |
| 28,608      | 54,732      | 80,300       | 80,300       |   | 80,300        | 0                   | 0                   |
|             |             |              |              | UNAPPROPRIATED BALANCE                          |               |                     |                     |
| 27          | 36          | 0            | 0            | UNAPPROPRIATED BALANCE                          | 0             | 0                   | 0                   |
| 27          | 36          | 0            | 0            |   | 0             | 0                   | 0                   |
| 28,634      | 54,768      | 80,300       | 80,300       | FUND TOTAL                                      | 80,300        | 0                   | 0                   |
|             |             |              | FUN          | ID 1506: COUNTY SCHOOL FUND                     |               |                     |                     |
| FY17 ACTUAL | FY18 ACTUAL | FY19 ADOPTED | FY19 REVISED | REVENUE DETAIL                                  | FY20 PROPOSED | FY20 APPROVED       | FY20 ADOPTED        |
|             |             |              |              | NONDEPARTMENTAL                                 |               |                     |                     |
| 41          | C           | 200          | 1            | 50000 - Beginning Working Capital               | 200           |                     |                     |
| 15,053      | 11,685      | 80,000       | 80,000       | 50112 - Government Shared, Unrestricted         | 80,000        |                     |                     |
| 0           | 60          | 0            |              | 50116 - Payments in Lieu of Taxes, Unrestricted |               |                     |                     |
| 13,467      | 42,835      | 0            |              | 50117 - Payments in Lieu of Taxes, Restricted   |               |                     |                     |
| 0           | C           | 100          | 100          | 50270 - Interest Earnings                       | 100           |                     |                     |
| 28,560      | 54,579      | 80,300       | 80,300       | )   | 80,300        | ) (                 | )                   |
|             |             |              |              | OVERALL COUNTY                                  |               |                     |                     |
| 0           |             | 1            | 1            | 50000 - Beginning Working Capital               |               |                     |                     |
| 74          | •           | •            |              | 50270 - Interest Earnings                       |               |                     | <u> </u>            |
| 74          | 189         | 0            | ) (          | )   |               | ) (                 | )                   |
| 28,634      | 54,768      | 80,300       | 80,300       | FUND TOTAL                                      | 80,300        |                     |                     |
|             |             |              |              |   |               | variate multon un/h | udget . Eineneiel C |

# **FUND 1508: ANIMAL CONTROL FUND**

|             |             |              | 1011         | J 1500. AITHMAL CONTINOL I OND  |               |               |              |
|-------------|-------------|--------------|--------------|---------------------------------|---------------|---------------|--------------|
| FY17 ACTUAL | FY18 ACTUAL | FY19 ADOPTED | FY19 REVISED | REVENUE BY CATEGORY AND CLASS   | FY20 PROPOSED | FY20 APPROVED | FY20 ADOPTED |
| E22.060     | EE / 691    | 474 417      | 474 417      | TOTAL PEGINNING WORKING CARITAL | 901 EE1       | 0             | 0            |
| 533,060     | 554,681     | 474,417      | 474,417      | TOTAL BEGINNING WORKING CAPITAL | 891,551       | U             | U            |
| 4 650 202   | 4 004 760   | 4 005 000    | 4.005.000    | LICENSES & PERMITS              | 1 005 500     |               |              |
| 1,658,282   | 1,884,768   | 1,995,000    | 1,995,000    |                                 | 1,996,500     | 0             | 0            |
| 1,658,282   | 1,884,768   | 1,995,000    | 1,995,000    |                                 | 1,996,500     | 0             | 0            |
|             |             |              |              | SERVICE CHARGES                 |               |               |              |
| 7,913       | 20,292      | 8,500        | 8,500        | Services Charges                | 17,000        | 0             | 0            |
| 7,913       | 20,292      | 8,500        | 8,500        |                                 | 17,000        | 0             | 0            |
| 4,315       | 5,135       | 0            | 0            | TOTAL INTEREST                  | 0             | 0             | 0            |
|             |             |              |              | OTHER                           |               |               |              |
| 43,078      | 17,487      | 40,000       | 40,000       | Fines/Forfeitures               | 35,500        | 0             | 0            |
| 0           | 0           | 0            | 0            | Miscellaneous                   | 0             | 0             | 0            |
| 2,177       | 37,181      | 5,000        | 5,000        | Nongovernmental Grants          | 1,500         | 0             | 0            |
| 0           | 0           | 0            | 0            | Other Miscellaneous             | 0             | 0             | 0            |
| 239,694     | 155,928     | 117,500      | 117,500      | Trusts                          | 113,000       | 0             | 0            |
| 284,948     | 210,596     | 162,500      | 162,500      |                                 | 150,000       | 0             | 0            |
| 0           | 0           | 250,000      | 250,000      | TOTAL FINANCING SOURCES         | 0             | 0             | 0            |
| 2,488,518   | 2,675,471   | 2,890,417    | 2,890,417    | FUND TOTAL                      | 3,055,051     | 0             | 0            |
|             |             |              | FUNI         | D 1508: ANIMAL CONTROL FUND     |               |               |              |
| FY17 ACTUAL | FY18 ACTUAL | FY19 ADOPTED | FY19 REVISED | EXPENDITURES BY DEPARTMENT      | FY20 PROPOSED | FY20 APPROVED | FY20 ADOPTED |
| •           | -           | -            |              | COMMUNITY SERVICES              |               |               |              |
| 99,770      | 36,083      | 131,325      | 131,325      | Personnel                       | 132,500       | 0             | 0            |
| 138,585     | 84,690      | 480,623      | 480,623      | Contractual Services            | 500,975       | 0             | 0            |
| 38,055      | 11,559      | 42,200       | 42,200       | Materials & Supplies            | 183,405       | 0             | 0            |
| 276,410     | 132,332     | 654,148      | 654,148      |                                 | 816,880       | 0             | 0            |
|             |             |              |              | CASH TRANSFERS TO               |               |               |              |
| 0           | 0           | 0            | 0            | Cash Transfers Out              | 0             | 0             | 0            |
| 1,657,427   | 1,884,702   | 2,002,500    | 2,002,500    | General Fund                    | 2,007,300     | 0             | 0            |
| 1,657,427   | 1,884,702   | 2,002,500    | 2,002,500    |                                 | 2,007,300     | 0             | 0            |
|             |             |              |              | CONTINGENCY                     |               |               |              |
| 0           | 0           | 233,769      | 233,769      | CONTINGENCY                     | 230,871       | 0             | 0            |
| 0           | 0           | 233,769      | 233,769      |                                 | 230,871       | 0             | 0            |
|             |             |              |              |                                 |               |               |              |

|                                | FUND 1508: ANIMAL CONTROL FUND  |              |   |  |               |               |              |  |  |  |  |  |
|--------------------------------|---|--------------|---|--|---------------|---------------|--------------|--|--|--|--|--|
| FY17 ACTUAL                    | FY18 ACTUAL   | FY19 ADOPTED | FY19 REVISED                            | EXPENDITURES BY DEPARTMENT                 | FY20 PROPOSED | FY20 APPROVED | FY20 ADOPTED |  |  |  |  |  |
| Į.                             | 1   | L            | ,,,,,,,,,,,,,,,,,,,,,,,,,,,,,,,,,,,,,,, | UNAPPROPRIATED BALANCE                     | ·             |               |              |  |  |  |  |  |
| 554,681                        | 658,437   | 0            | 0                                       | UNAPPROPRIATED BALANCE                     | 0             | 0             | 0            |  |  |  |  |  |
| 554,681                        | 658,437   | 0            | 0                                       |  | 0             | 0             | 0            |  |  |  |  |  |
| 2,488,518                      | 2,675,471   | 2,890,417    | 2,890,417                               | FUND TOTAL                                 | 3,055,051     | 0             | 0            |  |  |  |  |  |
| FUND 1508: ANIMAL CONTROL FUND |   |              |   |  |               |               |              |  |  |  |  |  |
| FY17 ACTUAL                    | FY17 ACTUAL FY18 ACTUAL FY19 ADOPTED FY19 REVISED REVENUE DETAIL FY20 PROPOSED FY20 APPROVED FY20 ADOPTED |              |   |  |               |               |              |  |  |  |  |  |
|                                | l   |              | Į.                                      | OVERALL COUNTY                             |               | ·             |              |  |  |  |  |  |
| 7,648                          | 0   | 0            | 0                                       | 50000 - Beginning Working Capital          |               | 0             |              |  |  |  |  |  |
| 0                              | 0   | 0            | 0                                       | 50270 - Interest Earnings                  |               | 0             |              |  |  |  |  |  |
| 7,648                          | 0   | 0            | 0                                       |  | C             | 0             |              |  |  |  |  |  |
|                                |   |              |   | COMMUNITY SERVICES                         |               |               |              |  |  |  |  |  |
| 525,412                        | 554,681   | 474,417      | 474,417                                 | 50000 - Beginning Working Capital          | 891,551       | . 0           |              |  |  |  |  |  |
| 1,658,282                      | 1,884,768   | 1,995,000    | 1,995,000                               | 50220 - Licenses & Fees                    | 1,996,500     | 0             |              |  |  |  |  |  |
| 7,913                          | 20,292  | 8,500        | 8,500                                   | 50235 - Charges for Services               | 17,000        | 0             |              |  |  |  |  |  |
| 4,315                          | 5,135   | 0            | 0                                       | 50270 - Interest Earnings                  |               | 0             |              |  |  |  |  |  |
| 43,078                         | 17,487  | 40,000       | 40,000                                  | 50280 - Fines and Forfeitures              | 35,500        | 0             |              |  |  |  |  |  |
| 239,694                        | 155,928   | 117,500      | 117,500                                 | 50300 - Donations, Restricted, Operating   | 113,000       | 0             |              |  |  |  |  |  |
| 2,177                          | 5,843   | 5,000        | 5,000                                   | 50301 - Donations, Restricted, Capital     | 1,500         | 0             |              |  |  |  |  |  |
| 0                              | 31,339  | 0            | 0                                       | 50302 - Donations, Unrestricted, Operating |               | 0             |              |  |  |  |  |  |
| 0                              | 0   | 250,000      | 250,000                                 | 50320 - Cash Transfers In                  |               | 0             |              |  |  |  |  |  |
| 0                              | 0   | 0            | 0                                       | 50340 - Proceeds from Capital Asset Sales  |               | 0             |              |  |  |  |  |  |
| 0                              | 0   | 0            | 0                                       | 95104 - Settle All Revenue                 | (             | 0             |              |  |  |  |  |  |
| 2,480,870                      | 2,675,471   | 2,890,417    | 2,890,417                               |  | 3,055,051     | . 0           |              |  |  |  |  |  |
| 2,488,518                      | 2,675,471   | 2,890,417    | 2,890,417                               | FUND TOTAL                                 | 3,055,051     | . 0           |              |  |  |  |  |  |

# **FUND 1509: WILLAMETTE RIVER BRIDGE FUND**

| FY17 ACTUAL | FY18 ACTUAL | FY19 ADOPTED | FY19 REVISED | REVENUE BY CATEGORY AND CLASS    | FY20 PROPOSED | FY20 APPROVED | FY20 ADOPTED |
|-------------|-------------|--------------|--------------|----------------------------------|---------------|---------------|--------------|
| TITI ACTUAL | TITOACTOAL  | TTIS ADOFTED | TTIS KEVISED | REVENUE BY CATEGORY AND CLASS    | TIZOTROFOSED  | TIZOAFFILOVED | TIZO ADOFIED |
|             |             |              |              |                                  |               | _             | _            |
| 8,352,973   | 6,277,924   | 3,890,966    | 3,890,966    | TOTAL BEGINNING WORKING CAPITAL  | 2,731,821     | 0             | 0            |
|             |             |              |              | INTERGOVERNMENTAL                | 1             |               |              |
| 4,707,630   | 7,145,276   | 4,461,892    |              | Federal & State Sources          | 2,041,358     | 0             | 0            |
| 0           | 20,383      | 0            |              | Local Sources                    | 0             | 0             | 0            |
| 5,977,204   | 5,875,517   | 6,016,179    |              | State Sources                    | 6,383,681     | 0             | 0            |
| 10,684,834  | 13,041,176  | 10,478,071   | 10,478,071   |                                  | 8,425,039     | 0             | 0            |
|             |             |              |              | LICENSES & PERMITS               |               |               |              |
| 0           | 0           | 0            | 0            | Licenses                         | 350,000       | 0             | 0            |
| 102,876     | 3,454       | 0            | 0            | Permits                          | 0             | 0             | 0            |
| 102,876     | 3,454       | 0            | 0            |                                  | 350,000       | 0             | 0            |
|             |             |              |              | SERVICE CHARGES                  |               |               |              |
| 50,000      | 58,329      | 0            | 0            | Services Charges                 | 0             | 0             | 0            |
| 50,000      | 58,329      | 0            | 0            |                                  | 0             | 0             | 0            |
|             |             |              |              |                                  |               |               |              |
| 0           | 0           | 29,898       | 29,898       | TOTAL INTEREST                   | 0             | 0             | 0            |
|             |             |              |              | OTHER                            |               |               |              |
| 4,545       | 27,733      | 0            | 0            | Dividends/Refunds                | 0             | 0             | 0            |
| 19,871      | 0           | 0            | 0            | Miscellaneous                    | 0             | 0             | 0            |
| 0           | 0           | 0            | 0            | Other Miscellaneous              | 0             | 0             | 0            |
| 2,454       | 6,695       | 0            | 0            | Sales                            | 0             | 0             | 0            |
| 0           | 0           | 309,580      | 309,580      | Service Reimbursements           | 640,730       | 0             | 0            |
| 26,870      | 34,428      | 309,580      | 309,580      |                                  | 640,730       | 0             | 0            |
|             |             |              |              |                                  |               |               |              |
| 0           | 0           | 1,025,000    | 1,025,000    | TOTAL FINANCING SOURCES          | 0             | 0             | 0            |
| 19,217,553  | 19,415,311  | 15,733,515   | 15,733,515   | FUND TOTAL                       | 12,147,590    | 0             | 0            |
| , ,         | . ,         |              |              |                                  |               |               |              |
|             |             |              | FUND 150     | 99: WILLAMETTE RIVER BRIDGE FUND |               |               |              |
| FY17 ACTUAL | FY18 ACTUAL | FY19 ADOPTED | FY19 REVISED | EXPENDITURES BY DEPARTMENT       | FY20 PROPOSED | FY20 APPROVED | FY20 ADOPTED |
|             | Į.          | Į.           |              | COMMUNITY SERVICES               | -             | Į.            |              |
| 4,343,215   | 4,854,645   | 5,298,252    | 5,436,135    | Personnel                        | 5,280,656     | 0             | 0            |
| 6,783,777   | 1,709,318   | 2,911,076    |              | Contractual Services             | 2,388,847     | 0             | 0            |
| 1,165,662   | 1,629,098   | 2,347,860    |              | Materials & Supplies             | 2,484,548     | 0             | 0            |
| 595,424     | 7,486,287   | 3,441,200    |              | Capital Outlay                   | 1,484,760     | 0             | 0            |
| 16,551      | 0           | 16,200       |              | Debt Service                     | 0             | 0             | 0            |
| 12,904,629  | 15,679,348  | 14,014,588   | 14,160,471   |                                  | 11,638,811    | 0             | 0            |

|   | FUND 1509: WILLAMETTE RIVER BRIDGE FUND  |   |   |   |   |               |  |  |  |  |  |
|---|--|---|---|---|---|---------------|--|--|--|--|--|
| FY17 ACTUAL   | FY18 ACTUAL  | FY19 ADOPTED  | FY19 REVISED  | EXPENDITURES BY DEPARTMENT  | FY20 PROPOSED                                       | FY20 APPROVED | FY20 ADOPTED   |  |  |  |  |
|   | ,  |   |   | CASH TRANSFERS TO   |   |               |  |  |  |  |  |
| 35,000  | 35,351   | 0   | 0   | Asset Replacement Revolving Fund  | 0   | 0             | 0  |  |  |  |  |
| 0   | 0  | 0   | 0   | Burnside Bridge Fund  | 508,779   | 0             | 0  |  |  |  |  |
| 0   | 0  | 0   | 0   | Cash Transfers Out  | 0   | 0             | 0  |  |  |  |  |
| 0   | 16,200   | 0   | 0   | Risk Fund   | 0   | 0             | 0  |  |  |  |  |
| 35,000  | 51,551   | 0   | 0   |   | 508,779   | 0             | 0  |  |  |  |  |
|   |  |   |   | CONTINGENCY   |   |               |  |  |  |  |  |
| 0   | 0  | 1,718,927   | 1,573,044   | CONTINGENCY   | 0   | 0             | 0  |  |  |  |  |
| 0   | 0  | 1,718,927   | 1,573,044   |   | 0   | 0             | 0  |  |  |  |  |
|   |  |   |   | UNAPPROPRIATED BALANCE  |   |               |  |  |  |  |  |
| 6,277,924   | 3,684,412  | 0   | 0   | UNAPPROPRIATED BALANCE  | 0   | 0             | 0  |  |  |  |  |
| 6,277,924   | 3,684,412  | 0   | 0   |   | 0   | 0             | 0  |  |  |  |  |
| 19,217,553  | 19,415,311   | 15,733,515  | 15,733,515  | FUND TOTAL  | 12,147,590  | 0             | 0  |  |  |  |  |
|   |  |   | FUND 15   | 09: WILLAMETTE RIVER BRIDGE FUND  |   |               |  |  |  |  |  |
| FY17 ACTUAL   | FY18 ACTUAL  | FY19 ADOPTED  | FY19 REVISED  | REVENUE DETAIL  | FY20 PROPOSED                                       | FY20 APPROVED | FY20 ADOPTED   |  |  |  |  |
|   |  | 1   | ı   | OVERALL COUNTY  |   | ı             | ļ  |  |  |  |  |
|   |  |   |   |   |   |               |  |  |  |  |  |
| 1,264,253   | 1,443,999  |   |   | 50000 - Beginning Working Capital   |   | 0             | o  |  |  |  |  |
| 1,264,253<br>0  | 1,443,999<br>0   | 29,898  | 1   | 50000 - Beginning Working Capital<br>50270 - Interest Earnings  | 0   |               |  |  |  |  |  |
| 1,264,253<br>0<br>1,264,253   | 1,443,999<br>0<br><b>1,443,999</b>   | 29,898  | 29,898  | 50270 - Interest Earnings   | 1   | 0             | 0  |  |  |  |  |
| 0   | 0  | 29,898  | 29,898  | 50270 - Interest Earnings   | C   | 0             | 0  |  |  |  |  |
| 0   | 0<br><b>1,443,999</b>  | 29,898<br><b>29,898</b>   | 29,898<br>2 <b>9,898</b>  | 50270 - Interest Earnings   | C   | 0 0           | 0  |  |  |  |  |
| <b>1,264,253</b>  | 0<br><b>1,443,999</b>  | 29,898<br><b>29,898</b><br>3,890,966                                  | 29,898<br>29,898<br>3,890,966   | 50270 - Interest Earnings  COMMUNITY SERVICES   |   | 0 0           | 0  |  |  |  |  |
| 7,088,720   | 0<br>1,443,999<br>4,833,925<br>5,875,517   | 29,898<br>29,898<br>3,890,966<br>6,016,179                            | 29,898<br>29,898<br>3,890,966<br>6,016,179  | 50270 - Interest Earnings  COMMUNITY SERVICES  50000 - Beginning Working Capital  | 2,731,821   | 0 0           | 0  |  |  |  |  |
| 7,088,720<br>5,977,204  | 0<br>1,443,999<br>4,833,925<br>5,875,517   | 29,898<br><b>29,898</b><br>3,890,966<br>6,016,179                     | 29,898<br>29,898<br>3,890,966<br>6,016,179<br>4,461,892                           | COMMUNITY SERVICES  50000 - Beginning Working Capital 50180 - Intergovernmental, Direct State   | 2,731,821<br>6,383,681                              | 0 0           | 0  |  |  |  |  |
| 7,088,720<br>5,977,204  | 0<br>1,443,999<br>4,833,925<br>5,875,517<br>7,145,276  | 29,898<br><b>29,898</b><br>3,890,966<br>6,016,179                     | 29,898<br>29,898<br>3,890,966<br>6,016,179<br>4,461,892                           | COMMUNITY SERVICES  50000 - Beginning Working Capital 50180 - Intergovernmental, Direct State 50190 - Intergovernmental, Federal through State  | 2,731,821<br>6,383,681                              | 0 0 0         | 0  |  |  |  |  |
| 7,088,720<br>5,977,204  | 0<br>1,443,999<br>4,833,925<br>5,875,517<br>7,145,276<br>20,383<br>0   | 29,898<br>29,898<br>3,890,966<br>6,016,179<br>4,461,892               | 29,898<br>29,898<br>3,890,966<br>6,016,179<br>4,461,892                           | COMMUNITY SERVICES  50000 - Beginning Working Capital 50180 - Intergovernmental, Direct State 50190 - Intergovernmental, Federal through State 50200 - Intergovernmental, Direct Other  | 2,731,821<br>6,383,681<br>2,041,358                 | 0 0 0         | 0  |  |  |  |  |
| 7,088,720<br>5,977,204<br>4,707,630<br>0  | 0<br>1,443,999<br>4,833,925<br>5,875,517<br>7,145,276<br>20,383<br>0   | 29,898<br>29,898<br>3,890,966<br>6,016,179<br>4,461,892               | 29,898<br>29,898<br>3,890,966<br>6,016,179<br>4,461,892                           | COMMUNITY SERVICES  50000 - Beginning Working Capital 50180 - Intergovernmental, Direct State 50190 - Intergovernmental, Federal through State 50200 - Intergovernmental, Direct Other 50220 - Licenses & Fees  | 2,731,821<br>6,383,681<br>2,041,358                 | 0 0 0         | 0  |  |  |  |  |
| 7,088,720<br>5,977,204<br>4,707,630<br>0<br>0   | 0<br>1,443,999<br>4,833,925<br>5,875,517<br>7,145,276<br>20,383<br>0<br>3,454<br>58,329                              | 29,898<br>29,898<br>3,890,966<br>6,016,179<br>4,461,892               | 29,898<br>29,898<br>3,890,966<br>6,016,179<br>4,461,892                           | COMMUNITY SERVICES  50000 - Beginning Working Capital 50180 - Intergovernmental, Direct State 50190 - Intergovernmental, Federal through State 50200 - Intergovernmental, Direct Other 50220 - Licenses & Fees 50230 - Permits  | 2,731,821<br>6,383,681<br>2,041,358                 | 0 0 0         | 0  |  |  |  |  |
| 7,088,720<br>5,977,204<br>4,707,630<br>0<br>102,876<br>50,000                                       | 0<br>1,443,999<br>4,833,925<br>5,875,517<br>7,145,276<br>20,383<br>0<br>3,454<br>58,329<br>6,695                     | 29,898<br>29,898<br>3,890,966<br>6,016,179<br>4,461,892               | 29,898<br>29,898<br>3,890,966<br>6,016,179<br>4,461,892                           | COMMUNITY SERVICES  5 50000 - Beginning Working Capital 50180 - Intergovernmental, Direct State 50190 - Intergovernmental, Federal through State 50200 - Intergovernmental, Direct Other 50220 - Licenses & Fees 50230 - Permits 50235 - Charges for Services   | 2,731,821<br>6,383,681<br>2,041,358                 | 0 0 0         | 0  |  |  |  |  |
| 7,088,720<br>5,977,204<br>4,707,630<br>0<br>102,876<br>50,000<br>2,454                              | 0<br>1,443,999<br>4,833,925<br>5,875,517<br>7,145,276<br>20,383<br>0<br>3,454<br>58,329<br>6,695                     | 29,898<br>29,898<br>3,890,966<br>6,016,179<br>4,461,892               | 29,898 29,898 3,890,966 6,016,179 4,461,892                                       | COMMUNITY SERVICES  50000 - Beginning Working Capital 50180 - Intergovernmental, Direct State 50190 - Intergovernmental, Federal through State 50200 - Intergovernmental, Direct Other 50220 - Licenses & Fees 50230 - Permits 50235 - Charges for Services 50250 - Sales to the Public   | 2,731,821<br>6,383,681<br>2,041,358                 |               | 0  |  |  |  |  |
| 7,088,720<br>5,977,204<br>4,707,630<br>0<br>102,876<br>50,000<br>2,454                              | 0<br>1,443,999<br>4,833,925<br>5,875,517<br>7,145,276<br>20,383<br>0<br>3,454<br>58,329<br>6,695                     | 29,898 29,898 3,890,966 6,016,179 4,461,892 0 0 0 0                   | 29,898 29,898 3,890,966 6,016,179 4,461,892 0 0 0 0 0 0 309,580                   | COMMUNITY SERVICES  50000 - Beginning Working Capital 50180 - Intergovernmental, Direct State 50190 - Intergovernmental, Federal through State 50200 - Intergovernmental, Direct Other 50220 - Licenses & Fees 50230 - Permits 50235 - Charges for Services 50250 - Sales to the Public 50290 - Dividends & Rebates   | 2,731,821<br>6,383,681<br>2,041,358<br>0<br>350,000 |               | 0  |  |  |  |  |
| 7,088,720<br>5,977,204<br>4,707,630<br>0<br>102,876<br>50,000<br>2,454                              | 0<br>1,443,999<br>4,833,925<br>5,875,517<br>7,145,276<br>20,383<br>0<br>3,454<br>58,329<br>6,695                     | 29,898 29,898 3,890,966 6,016,179 4,461,892 0 0 0 0 0 309,580         | 29,898 29,898 3,890,966 6,016,179 4,461,892 0 0 0 0 0 0 0 0 0 0 0 0 0 0 0 0 0 0 0 | COMMUNITY SERVICES  5 50000 - Beginning Working Capital 50180 - Intergovernmental, Direct State 50190 - Intergovernmental, Federal through State 50200 - Intergovernmental, Direct Other 50220 - Licenses & Fees 50230 - Permits 50235 - Charges for Services 50250 - Sales to the Public 50290 - Dividends & Rebates 50310 - Internal Service Reimbursement  | 2,731,821<br>6,383,681<br>2,041,358<br>0<br>350,000 |               | 0<br>0<br>0<br>0<br>0<br>0<br>0<br>0<br>0<br>0           |  |  |  |  |
| 7,088,720<br>5,977,204<br>4,707,630<br>0<br>102,876<br>50,000<br>2,454<br>4,545<br>0                | 0<br>1,443,999<br>4,833,925<br>5,875,517<br>7,145,276<br>20,383<br>0<br>3,454<br>58,329<br>6,695<br>27,733<br>0<br>0 | 29,898 29,898 3,890,966 6,016,179 4,461,892 0 0 0 0 0 309,580         | 29,898 29,898 3,890,966 6,016,179 4,461,892 0 0 0 0 0 0 309,580 1,025,000         | COMMUNITY SERVICES  5 50000 - Beginning Working Capital 50180 - Intergovernmental, Direct State 50190 - Intergovernmental, Federal through State 50200 - Intergovernmental, Direct Other 50220 - Licenses & Fees 50230 - Permits 50235 - Charges for Services 50250 - Sales to the Public 50290 - Dividends & Rebates 50310 - Internal Service Reimbursement 50320 - Cash Transfers In  | 2,731,821<br>6,383,681<br>2,041,358<br>0<br>350,000 |               | 0<br>0<br>0<br>0<br>0<br>0<br>0<br>0<br>0<br>0           |  |  |  |  |
| 7,088,720<br>5,977,204<br>4,707,630<br>0<br>102,876<br>50,000<br>2,454<br>4,545<br>0<br>0<br>19,871 | 0 1,443,999 4,833,925 5,875,517 7,145,276 20,383 0 3,454 58,329 6,695 27,733 0 0 0                                   | 29,898 29,898 3,890,966 6,016,179 4,461,892 0 0 0 0 309,580 1,025,000 | 29,898 29,898 3,890,966 6,016,179 4,461,892 0 0 0 0 0 0 0 0 0 0 0 0 0 0 0 0 0 0 0 | COMMUNITY SERVICES  5 50000 - Beginning Working Capital 50180 - Intergovernmental, Direct State 50190 - Intergovernmental, Federal through State 50200 - Intergovernmental, Direct Other 50220 - Licenses & Fees 50230 - Permits 50235 - Charges for Services 50250 - Sales to the Public 50290 - Dividends & Rebates 50310 - Internal Service Reimbursement 50320 - Cash Transfers In 50350 - Write Off Revenue 95104 - Settle All Revenue | 2,731,821<br>6,383,681<br>2,041,358<br>0<br>350,000 |               | 0<br>0<br>0<br>0<br>0<br>0<br>0<br>0<br>0<br>0<br>0<br>0 |  |  |  |  |

## **FUND 1510: LIBRARY FUND**

| TAXES   S.904  |                  |             |              |              |                               |               |               |              |
|--|------------------|-------------|--------------|--------------|-------------------------------|---------------|---------------|--------------|
| TAXES  | FY17 ACTUAL      | FY18 ACTUAL | FY19 ADOPTED | FY19 REVISED | REVENUE BY CATEGORY AND CLASS | FY20 PROPOSED | FY20 APPROVED | FY20 ADOPTED |
| TAXES  | <b>-</b> 044 600 | 404.047     |              |              |                               |               |               |              |
| 28,354   | 7,244,602        | 484,217     | 0            | 0            |                               | 0             | 0             | 0            |
| 7.926   597,773   0   0   Prior Year Taxes   0   0   0   0   0   0   0   0   0   |                  |             | ۰            | _            |                               | 1             |               |              |
| 36,280   |                  |             |              |              | l '                           | 1             |               | 0            |
| Material                     |             |              |              |                               | -             |               | 0            |
| 66,074,383   77,381,364   84,065,359   84, | 36,280           | 606,677     | U            | U            |                               | 0             | Ü             | Ü            |
| B4,065,359   | 66.074.303       | 77 204 264  | 04.005.350   | 04.005.350   |                               | 00,022,557    | ٥             |              |
|  |                  |             |              |              |                               |               |               | 0            |
| Color  | 66,074,383       | 77,381,364  | 84,065,359   | 84,065,359   |                               | 88,922,557    | 0             | 0            |
| Color  |                  | ا           | ا            |              | •                             | 1             |               |              |
|  |                  |             |              |              | •                             | ·             |               |              |
|  | 0                | 0           | 0            | 0            |                               | 0             | 0             | 0            |
|  | 26.065           | -17.894     | 0            | 0            | TOTAL INTEREST                | 0             | 0             | 0            |
| Solid  | 20,003           | 17,054      | · ·          | ŭ            |                               | · ·           | · ·           | · ·          |
| Nonpoternmental Grants   O   O   O   O   O   O   O   O   O   | 50               | n           | n            | 0            |                               | l ol          | 0             | 0            |
| R,722  |                  | 0           |              |              |                               |               |               | 0            |
| Sales   Sale | 8.722            | 56          | -            |              |                               |               | 0             | 0            |
| Sales   O  |                  | 0           | 0            |              |                               | 0             | 0             | 0            |
| 43,754   35,056   35,000   35,000   35,000   0   0   0   0   0   0   0   0   0   | 32               | 0           | 0            | 0            | Sales                         | 0             | 0             | 0            |
| 73,425,083         78,489,420         84,100,359         84,100,359         FUND TOTAL         88,957,557         0 <th< td=""><td>35,000</td><td>35,000</td><td>35,000</td><td>35,000</td><td>Service Reimbursements</td><td>35,000</td><td>0</td><td>0</td></th<>  | 35,000           | 35,000      | 35,000       | 35,000       | Service Reimbursements        | 35,000        | 0             | 0            |
| FY17 ACTUAL   FY18 ACTUAL   FY19 ADOPTED   FY19 REVISED   EXPENDITURES BY DEPARTMENT   FY20 PROPOSED   FY20 APPROVED   FY20 ADOPTED  | 43,754           | 35,056      | 35,000       | 35,000       |                               | 35,000        | 0             | 0            |
| FY17 ACTUAL         FY18 ACTUAL         FY19 ADOPTED         FY19 REVISED         EXPENDITURES BY DEPARTMENT         FY20 PROPOSED         FY20 APPROVED         FY20 ADOPTED           LIBRARY           47,322,032         49,177,348         53,868,963         53,905,388         Personnel         55,987,446         0   | 73,425,083       | 78,489,420  | 84,100,359   | 84,100,359   | FUND TOTAL                    | 88,957,557    | 0             | 0            |
| A7,322,032   |                  |             |              |              | FUND 1510: LIBRARY FUND       |               |               |              |
| 47,322,032       49,177,348       53,868,963       53,905,388       Personnel       55,987,446       0       0         1,678,364       1,282,687       1,712,517       2,146,925       Contractual Services       1,586,709       0       0         23,832,032       26,356,752       28,498,879       28,028,046       Materials & Supplies       29,634,240       0       0         108,438       300       20,000       20,000       Capital Outlay       20,000       0       0         CASH TRANSFERS TO         CASH TRANSFERS TO         0       0       0       0       0       0       0         0       0       0       0       0       0       0       0         0       0       0       0       0       0       0       0       0         0       0       0       0       0       0       0       0       0       0  | FY17 ACTUAL      | FY18 ACTUAL | FY19 ADOPTED | FY19 REVISED | EXPENDITURES BY DEPARTMENT    | FY20 PROPOSED | FY20 APPROVED | FY20 ADOPTED |
| 1,678,364       1,282,687       1,712,517       2,146,925       Contractual Services       1,586,709       0        0  |                  |             |              |              | LIBRARY                       |               |               |              |
| 1,678,364       1,282,687       1,712,517       2,146,925       Contractual Services       1,586,709       0        0  | 47,322,032       | 49,177,348  | 53,868,963   | 53,905,388   | Personnel                     | 55,987,446    | 0             | 0            |
| 23,832,032       26,356,752       28,498,879       28,028,046       Materials & Supplies       29,634,240          |                  |             |              |              |                               | 1             | 0             | 0            |
| 72,940,866         76,817,086         84,100,359         84,100,359         84,100,359         84,100,359         87,228,395         0         0           CASH TRANSFERS TO           0   |                  |             |              | 28,028,046   | Materials & Supplies          | I .           | 0             | 0            |
| CASH TRANSFERS TO           0         0         0         0         Library Fund         0 <td>108,438</td> <td>300</td> <td>20,000</td> <td>20,000</td> <td>Capital Outlay</td> <td>20,000</td> <td>0</td> <td>0</td>   | 108,438          | 300         | 20,000       | 20,000       | Capital Outlay                | 20,000        | 0             | 0            |
| 0 0 0 0 Library Fund 0 0 0 0 0 0 0 0 0 0 0 0 0 0 0 0 0 0 0   | 72,940,866       | 76,817,086  | 84,100,359   | 84,100,359   |                               | 87,228,395    | 0             | 0            |
| 0 0 0 PERS Bond Sinking Fund 1,729,162 0 0   |                  |             |              |              | CASH TRANSFERS TO             |               |               |              |
|  | 0                | 0           | 0            | 0            | Library Fund                  | 0             | 0             | 0            |
| 0 0 0 0 1,729,162 0 0  | 0                | 0           | 0            | 0            | PERS Bond Sinking Fund        | 1,729,162     | 0             | 0            |
|  | 0                | 0           | 0            | 0            |                               | 1,729,162     | 0             | 0            |

|             | FUND 1510: LIBRARY FUND |              |              |  |               |               |              |  |  |  |  |  |
|-------------|-------------------------|--------------|--------------|--|---------------|---------------|--------------|--|--|--|--|--|
| FY17 ACTUAL | FY18 ACTUAL             | FY19 ADOPTED | FY19 REVISED | EXPENDITURES BY DEPARTMENT                 | FY20 PROPOSED | FY20 APPROVED | FY20 ADOPTED |  |  |  |  |  |
|             | UNAPPROPRIATED BALANCE  |              |              |  |               |               |              |  |  |  |  |  |
| 484,217     | 1,672,334               | 0            | 0            | UNAPPROPRIATED BALANCE                     | 0             | 0             | 0            |  |  |  |  |  |
| 484,217     | 1,672,334               | 0            | 0            |  | 0             | 0             | 0            |  |  |  |  |  |
| 73,425,083  | 78,489,420              | 84,100,359   | 84,100,359   | FUND TOTAL                                 | 88,957,557    | 0             | 0            |  |  |  |  |  |
|             |                         |              |              | FUND 1510: LIBRARY FUND                    |               |               |              |  |  |  |  |  |
| FY17 ACTUAL | FY18 ACTUAL             | FY19 ADOPTED | FY19 REVISED | REVENUE DETAIL                             | FY20 PROPOSED | FY20 APPROVED | FY20 ADOPTED |  |  |  |  |  |
|             | !                       | ļ.           | ļ            | LIBRARY                                    |               | Į.            |              |  |  |  |  |  |
| 7,926       | 597,773                 | 0            | 0            | 50101 - Property Taxes, Prior Year Levies  |               | 0             |              |  |  |  |  |  |
| 28,354      | 8,904                   | 0            | 0            | 50103 - Property Taxes, Interest           |               | 0             |              |  |  |  |  |  |
| 66,074,383  | 77,381,364              | 84,065,359   | 84,065,359   | 50200 - Intergovernmental, Direct Other    | 88,922,557    | <b>7</b>      |              |  |  |  |  |  |
| -50         | 0                       | 0            | 0            | 50210 - Non-governmental Grants, Operating |               | 0             | )            |  |  |  |  |  |
| 0           | 0                       | 0            | 0            | 50220 - Licenses & Fees                    |               | 0             |              |  |  |  |  |  |
| 32          | 0                       | 0            | 0            | 50250 - Sales to the Public                |               | 0             |              |  |  |  |  |  |
| 0           | 0                       | 0            | 0            | 50280 - Fines and Forfeitures              |               | 0             |              |  |  |  |  |  |
| 50          | 0                       | 0            | 0            | 50290 - Dividends & Rebates                |               | 0             | )            |  |  |  |  |  |
| 35,000      | 35,000                  | 35,000       | 35,000       | 50310 - Internal Service Reimbursement     | 35,000        | 0             | )            |  |  |  |  |  |
| 8,722       | 57                      | 0            | 0            | 50350 - Write Off Revenue                  |               | o <b> </b>    |              |  |  |  |  |  |
| 0           | -1                      | . 0          | 0            | 50360 - Miscellaneous Revenue              | (             | 0             | )            |  |  |  |  |  |
| 66,154,416  | 78,023,097              | 84,100,359   | 84,100,359   |  | 88,957,557    | , 0           |              |  |  |  |  |  |
|             |                         |              |              | OVERALL COUNTY                             |               |               |              |  |  |  |  |  |
| 7,244,602   | 484,217                 | 0            | 0            | 50000 - Beginning Working Capital          |               | 0             | )            |  |  |  |  |  |
| 26,065      | -17,894                 | 0            | 0            | 50270 - Interest Earnings                  | (             | 0             |              |  |  |  |  |  |
| 7,270,667   | 466,324                 | 0            | 0            |  | (             | 0             |              |  |  |  |  |  |
| 73,425,083  | 78,489,420              | 84,100,359   | 84,100,359   | FUND TOTAL                                 | 88,957,557    | , 0           | 1            |  |  |  |  |  |

# **FUND 1511: SPECIAL EXCISE TAXES FUND**

| FY17 ACTUAL | FY18 ACTUAL | FY19 ADOPTED | FY19 REVISED | REVENUE BY CATEGORY AND CLASS          | FY20 PROPOSED | FY20 APPROVED | FY20 ADOPTED |
|-------------|-------------|--------------|--------------|--|---------------|---------------|--------------|
| 20 200      | 20 120      | 20 120       | 20 120       | TOTAL PECIANNAL WORKING CARITAL        | 27 201        | 0             | 0            |
| 38,389      | 38,128      | 38,128       | 38,128       | TOTAL BEGINNING WORKING CAPITAL  TAXES | 37,381        | U             | ŭ            |
| 4,976,335   | 5,149,705   | 5,590,912    | 5,590,912    | Motor Vehicle Rental Tax               | 5,730,591     | 0             | 0            |
| 35,199,631  | 34,760,156  | 42,591,553   | 42,591,553   | Transient Lodging Tax                  | 38,323,072    | 0             | 0            |
| 40,175,966  | 39,909,860  | 48,182,465   | 48,182,465   |  | 44,053,663    | 0             | 0            |
| 10,036      | 17,761      | 8,000        | 8,000        | TOTAL INTEREST                         | 3,000         | 0             | 0            |
| 40,224,391  | 39,965,750  | 48,228,593   | 48,228,593   | FUND TOTAL                             | 44,094,044    | 0             | 0            |
|             |             |              | FUND :       | 1511: SPECIAL EXCISE TAXES FUND        |               |               |              |
| FY17 ACTUAL | FY18 ACTUAL | FY19 ADOPTED | FY19 REVISED | EXPENDITURES BY DEPARTMENT             | FY20 PROPOSED | FY20 APPROVED | FY20 ADOPTED |
| •           | •           | •            |              | NONDEPARTMENTAL                        |               |               |              |
| 40,186,262  | 39,928,369  | 48,228,593   | 48,228,593   | Contractual Services                   | 44,094,044    | 0             | 0            |
| 40,186,262  | 39,928,369  | 48,228,593   | 48,228,593   |  | 44,094,044    | 0             | 0            |
|             |             |              |              | UNAPPROPRIATED BALANCE                 |               |               |              |
| 38,128      | 37,381      | 0            | 0            | UNAPPROPRIATED BALANCE                 | 0             | 0             | 0            |
| 38,128      | 37,381      | 0            | 0            |  | 0             | 0             | 0            |
| 40,224,391  | 39,965,750  | 48,228,593   | 48,228,593   | FUND TOTAL                             | 44,094,044    | 0             | 0            |
|             |             |              | FUND         | 1511: SPECIAL EXCISE TAXES FUND        |               |               |              |
| FY17 ACTUAL | FY18 ACTUAL | FY19 ADOPTED | FY19 REVISED | REVENUE DETAIL                         | FY20 PROPOSED | FY20 APPROVED | FY20 ADOPTED |
|             |             | •            | •            | NONDEPARTMENTAL                        |               | •             | •            |
| 38,389      | 38,128      | 38,128       | 38,12        | 8 50000 - Beginning Working Capital    | 37,381        | . C           |              |
| 35,199,631  | 34,760,156  | 42,591,553   | 42,591,55    | 3 50120 - Transient Lodging Tax        | 38,323,072    | . c           | 1            |
| 4,976,335   | 5,149,705   | 5,590,912    | 5,590,91     | 2 50130 - Motor Vehicle Rental Tax     | 5,730,591     | . c           |              |
| 0           | 0           | 8,000        | 8,000        | 0 50270 - Interest Earnings            | 3,000         | o c           |              |
| 40,214,355  | 39,947,989  | 48,228,593   | 48,228,59    | 3                                      | 44,094,044    |               | 1            |
|             |             |              |              | OVERALL COUNTY                         |               |               |              |
| 10,036      | 17,761      | . 0          |              | 0 50270 - Interest Earnings            | C             | 0             |              |
| 10,036      | 17,761      | . 0          | ) (          | 0                                      | O             | ) 0           |              |
| 40,224,391  | 39,965,750  | 48,228,593   | 48,228,59    | 3 FUND TOTAL                           | 44,094,044    | ·             | ) (          |
|             |             |              |              |  |               |               |              |

## **FUND 1512: LAND CORNER PRESERVATION FUND**

|             |             |              | . 0.115 2521 |   |               |               |              |
|-------------|-------------|--------------|--------------|---|---------------|---------------|--------------|
| FY17 ACTUAL | FY18 ACTUAL | FY19 ADOPTED | FY19 REVISED | REVENUE BY CATEGORY AND CLASS                       | FY20 PROPOSED | FY20 APPROVED | FY20 ADOPTED |
| 2,889,546   | 2,970,587   | 2,675,000    | 2,675,000    | TOTAL BEGINNING WORKING CAPITAL  LICENSES & PERMITS | 2,319,206     | 0             | 0            |
| 0           | 0           | 0            | 0            | Licenses  | 0             | 0             | 0            |
| 0           | 0           | 0            | 0            |   | 0             | 0             | 0            |
|             |             |              |              | SERVICE CHARGES                                     |               |               |              |
| 74,308      | 310,281     | 165,000      | 165,000      | Services Charges                                    | 225,000       | 0             | 0            |
| 74,308      | 310,281     | 165,000      | 165,000      |   | 225,000       | 0             | 0            |
| 23,876      | 38,721      | 35,000       | 35,000       | TOTAL INTEREST  OTHER                               | 60,000        | 0             | 0            |
| 275         | 0           | 0            | 0            | Miscellaneous                                       | I 0           | 0             | 0            |
| 0           | 0           | 0            |              | Other Miscellaneous                                 |               | 0             | 0            |
| 1,175,904   | 941,709     | 950,000      | 950,000      |   | 792,000       | 0             | 0            |
| 0           | Ó           | 150,000      | 150,000      | Service Reimbursements                              | 60,000        | 0             | 0            |
| 1,176,179   | 941,709     | 1,100,000    | 1,100,000    | •   | 852,000       | 0             | 0            |
| 4,163,909   | 4,261,297   | 3,975,000    | 3,975,000    | FUND TOTAL  | 3,456,206     | 0             | 0            |
|             |             |              | FUND 1512    | 2: LAND CORNER PRESERVATION FUND                    |               |               |              |
| FY17 ACTUAL | FY18 ACTUAL | FY19 ADOPTED | FY19 REVISED | EXPENDITURES BY DEPARTMENT                          | FY20 PROPOSED | FY20 APPROVED | FY20 ADOPTED |
|             |             |              |              | OVERALL COUNTY                                      | -             |               |              |
| 0           | 0           | 0            | 0            | Personnel   | 0             | 0             | 0            |
| 0           | 0           | 0            | 0            | Materials & Supplies                                | 0             | 0             | 0            |
| 0           | 0           | 0            | 0            |   | 0             | 0             | 0            |
|             |             |              |              | COMMUNITY SERVICES                                  |               |               |              |
| 963,639     | 1,060,477   | 1,310,260    | 1,310,260    | Personnel   | 1,479,496     | 0             | 0            |
| 1,216       | 667         | 2,000        | 9,500        | Contractual Services                                | 9,500         | 0             | 0            |
| 228,467     | 327,729     | 461,905      | 454,405      | Materials & Supplies                                | 509,288       | 0             | 0            |
| 0           | 51,696      | 60,000       | 60,000       | Capital Outlay                                      | 0             | 0             | 0            |
| 1,193,322   | 1,440,569   | 1,834,165    | 1,834,165    |   | 1,998,284     | 0             | 0            |
|             |             |              |              | UNAPPROPRIATED BALANCE                              |               |               |              |
| 2,970,587   | 2,820,728   | 2,140,835    | 2,140,835    | UNAPPROPRIATED BALANCE                              | 1,457,922     | 0             | 0            |
| 2,970,587   | 2,820,728   | 2,140,835    | 2,140,835    |   | 1,457,922     | 0             | 0            |
| 4,163,909   | 4,261,297   | 3,975,000    | 3,975,000    | FUND TOTAL  | 3,456,206     | 0             | 0            |

|             | FUND 1512: LAND CORNER PRESERVATION FUND |              |              |  |               |               |              |  |  |  |  |  |
|-------------|--|--------------|--------------|--|---------------|---------------|--------------|--|--|--|--|--|
| FY17 ACTUAL | FY18 ACTUAL                              | FY19 ADOPTED | FY19 REVISED | REVENUE DETAIL                         | FY20 PROPOSED | FY20 APPROVED | FY20 ADOPTED |  |  |  |  |  |
| •           | OVERALL COUNTY                           |              |              |  |               |               |              |  |  |  |  |  |
| 0           | 0  | 2,675,000    | 2,675,000    | 50000 - Beginning Working Capital      | 0             | 0             | C            |  |  |  |  |  |
| 0           | 62,534                                   | 0            | 0            | 50235 - Charges for Services           | 0             | 0             | (            |  |  |  |  |  |
| 23,876      | 38,721                                   | 35,000       | 35,000       | 50270 - Interest Earnings              | 0             | 0             | (            |  |  |  |  |  |
| 0           | -62,534                                  | 0            | 0            | 95104 - Settle All Revenue             | 0             | 0             | (            |  |  |  |  |  |
| 23,876      | 38,721                                   | 2,710,000    | 2,710,000    |  | 0             | 0             | (            |  |  |  |  |  |
|             |  |              |              | COMMUNITY SERVICES                     |               |               |              |  |  |  |  |  |
| 2,889,546   | 2,970,587                                | 0            | 0            | 50000 - Beginning Working Capital      | 2,319,206     | 0             | (            |  |  |  |  |  |
| 0           | 0  | 0            | 0            | 50220 - Licenses & Fees                | 0             | 0             | (            |  |  |  |  |  |
| 74,308      | 247,747                                  | 165,000      | 165,000      | 50235 - Charges for Services           | 225,000       | 0             | (            |  |  |  |  |  |
| 1,175,904   | 941,709                                  | 950,000      | 950,000      | 50250 - Sales to the Public            | 792,000       | 0             | (            |  |  |  |  |  |
| 0           | 0  | 0            | 0            | 50270 - Interest Earnings              | 60,000        | 0             | (            |  |  |  |  |  |
| 0           | 0  | 150,000      | 150,000      | 50310 - Internal Service Reimbursement | 60,000        | 0             | (            |  |  |  |  |  |
| 275         | 0  | 0            | 0            | 50350 - Write Off Revenue              | 0             | 0             | C            |  |  |  |  |  |
| 0           | 62,534                                   | 0            | 0            | 95104 - Settle All Revenue             | 0             | 0             | C            |  |  |  |  |  |
| 4,140,033   | 4,222,577                                | 1,265,000    | 1,265,000    |  | 3,456,206     | 0             | C            |  |  |  |  |  |
| 4,163,909   | 4,261,297                                | 3,975,000    | 3,975,000    | FUND TOTAL                             | 3,456,206     | 0             | C            |  |  |  |  |  |

# **FUND 1513: INMATE WELFARE FUND**

|             |             |              | 1011         | 7 1515. INIVIATE WELFARE FOIND                   |               |               |              |
|-------------|-------------|--------------|--------------|--|---------------|---------------|--------------|
| FY17 ACTUAL | FY18 ACTUAL | FY19 ADOPTED | FY19 REVISED | REVENUE BY CATEGORY AND CLASS                    | FY20 PROPOSED | FY20 APPROVED | FY20 ADOPTED |
| 27          | 66,502      | 0            | 0            | TOTAL BEGINNING WORKING CAPITAL  SERVICE CHARGES | 100,988       | 0             | 0            |
| 21,636      | 17,819      | 16,000       | 16,000       | Services Charges                                 | 17,500        | 0             | 0            |
| 21,636      | 17,819      | 16,000       | 16,000       |  | 17,500        | 0             | 0            |
| 152         | -40         | 0            | 0            | TOTAL INTEREST  OTHER                            | 0             | 0             | 0            |
| 8,205       | 5,017       | 2,500        | 2.500        | Fines/Forfeitures                                | 3,360         | 0             | 0            |
| 939,795     | 1,069,135   | 1,031,572    | 1,031,572    |  | 1,168,812     | 0             | 0            |
| 948,000     | 1,074,152   | 1,034,072    | 1,034,072    |  | 1,172,172     | 0             | 0            |
| 969,815     | 1,158,433   | 1,050,072    | 1,050,072    | FUND TOTAL                                       | 1,290,660     | 0             | 0            |
|             |             |              | FUNI         | D 1513: INMATE WELFARE FUND                      |               |               |              |
| FY17 ACTUAL | FY18 ACTUAL | FY19 ADOPTED | FY19 REVISED | EXPENDITURES BY DEPARTMENT                       | FY20 PROPOSED | FY20 APPROVED | FY20 ADOPTED |
|             |             |              |              | COMMUNITY JUSTICE                                |               |               |              |
| 0           | 0           | 0            | 0            | Materials & Supplies                             | 0             | 0             | 0            |
| 0           | 0           | 0            | 0            |  | 0             | 0             | 0            |
|             |             |              |              | SHERIFF  |               |               |              |
| 266,581     | 319,054     | 384,608      | 384,608      | Personnel  | 455,218       | 0             | 0            |
| 37,395      | 18,879      | 0            | 0            | Contractual Services                             | 5,000         | 0             | 0            |
| 599,336     | 708,607     | 665,464      | 665,464      | Materials & Supplies                             | 830,442       | 0             | 0            |
| 903,313     | 1,046,540   | 1,050,072    | 1,050,072    |  | 1,290,660     | 0             | 0            |
|             |             |              |              | UNAPPROPRIATED BALANCE                           |               |               |              |
| 66,502      | 111,893     | 0            | 0            | UNAPPROPRIATED BALANCE                           | 0             | 0             | 0            |
| 66,502      | 111,893     | 0            | 0            |  | 0             | 0             | 0            |
| 969,815     | 1,158,433   | 1,050,072    | 1,050,072    | FUND TOTAL                                       | 1,290,660     | 0             | 0            |
|             |             |              | FUN          | ID 1513: INMATE WELFARE FUND                     |               |               |              |
| FY17 ACTUAL | FY18 ACTUAL | FY19 ADOPTED | FY19 REVISED | REVENUE DETAIL                                   | FY20 PROPOSED | FY20 APPROVED | FY20 ADOPTED |
|             |             |              |              | SHERIFF  |               |               |              |
| 27          | 66,350      | 0            |              | 50000 - Beginning Working Capital                | 100,988       | 3 (           | 0            |
| 21,636      | 17,819      | 16,000       | 16,00        | 50235 - Charges for Services                     | 17,500        | ) (           | 0            |
| 939,795     | 1,069,135   | 1,031,572    | 1,031,57     | 2 50250 - Sales to the Public                    | 1,168,812     | 2             | o  0         |
| 8,205       | 5,017       | 2,500        | 2,50         | 50280 - Fines and Forfeitures                    | 3,360         |               | 0            |
| 969,663     | 1,158,321   | 1,050,072    | 1,050,07     | 2  | 1,290,660     | ) (           | ) (          |

|             | FUND 1513: INMATE WELFARE FUND |              |              |                                   |               |               |              |  |  |  |
|-------------|--------------------------------|--------------|--------------|-----------------------------------|---------------|---------------|--------------|--|--|--|
| FY17 ACTUAL | FY18 ACTUAL                    | FY19 ADOPTED | FY19 REVISED | REVENUE DETAIL                    | FY20 PROPOSED | FY20 APPROVED | FY20 ADOPTED |  |  |  |
|             | OVERALL COUNTY                 |              |              |                                   |               |               |              |  |  |  |
| 0           | 152                            | 0            | 0            | 50000 - Beginning Working Capital | 0             | 0             | 0            |  |  |  |
| 152         | -40                            | 0            | 0            | 50270 - Interest Earnings         | 0             | 0             | 0            |  |  |  |
| 152         | 112                            | 0            | 0            |                                   | 0             | 0             | 0            |  |  |  |
| 969,815     | 1,158,433                      | 1,050,072    | 1,050,072    | FUND TOTAL                        | 1,290,660     | 0             | 0            |  |  |  |

# **FUND 1516: JUSTICE SERVICES SPECIAL OPS FUND**

| EV17 ACTUAL | EV10 ACTUAL | EV10 ADODTED | EV10 DEV/ICED    | DEVENUE DV CATEGORY AND GLACE       | EV20 DDODOCED | EV30 ADDDOVED | EV20 ADODTED |
|-------------|-------------|--------------|------------------|-------------------------------------|---------------|---------------|--------------|
| FY17 ACTUAL | FY18 ACTUAL | FY19 ADOPTED | FY19 REVISED     | REVENUE BY CATEGORY AND CLASS       | FY20 PROPOSED | FY20 APPROVED | FY20 ADOPTED |
| 702,019     | 932,428     | 932,123      | 922 122          | TOTAL BEGINNING WORKING CAPITAL     | 857,123       | 0             | 0            |
| 702,019     | 332,420     | 332,123      | 332,123          | INTERGOVERNMENTAL                   | 637,123       | U             | U            |
| ol          | 0           | 0            | 0                | Federal & State Sources             | 0             | 0             | 0            |
| 0           | 0           | 0            |                  | Local Sources                       | 0             | 0             | 0            |
| 19,081      | 14,922      | 20,000       |                  | State Sources                       | 20,000        | 0             | 0            |
| 19,081      | 14,922      | 20,000       | 20,000           |                                     | 20,000        | 0             | 0            |
|             |             |              |                  | LICENSES & PERMITS                  |               |               |              |
| 2,144,449   | 1,956,711   | 2,261,212    | 2,261,212        | Licenses                            | 2,013,121     | 0             | С            |
| 647,568     | 570,156     | 594,650      | 594,650          | Permits                             | 513,110       | 0             | C            |
| 2,792,017   | 2,526,867   | 2,855,862    | 2,855,862        |                                     | 2,526,231     | 0             | O            |
|             |             |              |                  | SERVICE CHARGES                     |               |               |              |
| 1,801,294   | 2,055,826   | 2,332,787    | 2,332,787        | IG Charges for Services             | 2,785,582     | 0             | 0            |
| 17,220      | 9,345       | 66,476       | 66,476           | Services Charges                    | 104,100       | 0             | 0            |
| 1,818,514   | 2,065,171   | 2,399,263    | 2,399,263        |                                     | 2,889,682     | 0             | 0            |
|             |             |              |                  |                                     |               |               |              |
| 7,143       | 9,334       | 0            | 0                | TOTAL INTEREST                      | 0             | 0             | 0            |
|             |             |              |                  | OTHER                               |               |               |              |
| 7,720       | 3,712       | 0            |                  | Dividends/Refunds                   | 0             | 0             | 0            |
| 1,058,146   | 853,973     | 970,930      |                  | Fines/Forfeitures                   | 895,445       | 0             | 0            |
| 11,852      | -216,100    | 0            |                  | Miscellaneous                       | 0             | 0             | C            |
| 12,200      | 10,000      | 0            |                  | Other Miscellaneous                 | 0             | 0             | C            |
| 20,756      | 37,665      | 65,000       | 65,000           |                                     | 35,000        | 0             | C            |
| 270,865     | 257,670     | 287,320      |                  | Service Reimbursements              | 304,645       | 0             | C            |
| 100         | 0           | 0            |                  | Trusts                              | 4 225 222     | 0             | 0            |
| 1,381,638   | 946,919     | 1,323,250    | 1,323,250        |                                     | 1,235,090     | 0             | 0            |
| 6,720,412   | 6,495,641   | 7,530,498    | 7,530,498        | FUND TOTAL                          | 7,528,126     | 0             | 0            |
|             |             |              | <b>FUND 1516</b> | : JUSTICE SERVICES SPECIAL OPS FUND |               |               |              |
| FY17 ACTUAL | FY18 ACTUAL | FY19 ADOPTED | FY19 REVISED     | EXPENDITURES BY DEPARTMENT          | FY20 PROPOSED | FY20 APPROVED | FY20 ADOPTED |
| •           | •           |              |                  | COMMUNITY JUSTICE                   |               |               |              |
| 1,641,909   | 1,538,542   | 1,713,448    | 1,713,448        | Personnel                           | 1,533,584     | 0             | 0            |
| 126,598     | 122,353     | 156,487      | 158,276          | Contractual Services                | 96,076        | 0             | 0            |
| 353,829     | 294,320     | 387,537      | 385,748          | Materials & Supplies                | 367,221       | 0             | 0            |
| 2,122,336   | 1,955,215   | 2,257,472    | 2,257,472        |                                     | 1,996,881     | 0             | 0            |
|             |             |              |                  | DISTRICT ATTORNEY                   |               |               |              |
| 0           | 0           | 7,123        | 7,123            | Materials & Supplies                | 7,123         | 0             | 0            |
| 0           | 0           | 7,123        | 7,123            |                                     | 7,123         | 0             | 0            |
|             |             |              |                  |                                     |               |               |              |

| FUND 1516: JUSTICE SERVICES SPECIAL OPS FUND |             |              |              |   |               |               |              |  |  |  |
|--|-------------|--------------|--------------|---|---------------|---------------|--------------|--|--|--|
| FY17 ACTUAL                                  | FY18 ACTUAL | FY19 ADOPTED | FY19 REVISED | EXPENDITURES BY DEPARTMENT                      | FY20 PROPOSED | FY20 APPROVED | FY20 ADOPTED |  |  |  |
| · · · · · · · · · · · · · · · · · · ·        | · ·         | Ţ.           |              | SHERIFF   | -             |               |              |  |  |  |
| 3,002,408                                    | 3,133,785   | 3,669,072    | 3,669,072    | Personnel                                       | 4,097,627     | 0             | 0            |  |  |  |
| 222,280                                      | 177,807     | 520,227      | 520,227      | Contractual Services                            | 345,549       | 0             | 0            |  |  |  |
| 396,858                                      | 500,255     | 1,016,604    | 1,016,604    | Materials & Supplies                            | 756,299       | 0             | 0            |  |  |  |
| 44,102                                       | 42,124      | 60,000       | 60,000       | Capital Outlay                                  | 324,647       | 0             | 0            |  |  |  |
| 3,665,648                                    | 3,853,971   | 5,265,903    | 5,265,903    |   | 5,524,122     | 0             | 0            |  |  |  |
|  |             |              |              | UNAPPROPRIATED BALANCE                          |               |               |              |  |  |  |
| 932,428                                      | 686,455     | 0            | 0            | UNAPPROPRIATED BALANCE                          | 0             | 0             | 0            |  |  |  |
| 932,428                                      | 686,455     | 0            | 0            |   | 0             | 0             | 0            |  |  |  |
| 6,720,412                                    | 6,495,641   | 7,530,498    | 7,530,498    | FUND TOTAL                                      | 7,528,126     | 0             | 0            |  |  |  |
|  |             |              | FUND 1510    | 6: JUSTICE SERVICES SPECIAL OPS FUND            |               |               |              |  |  |  |
| FY17 ACTUAL                                  | FY18 ACTUAL | FY19 ADOPTED | FY19 REVISED | REVENUE DETAIL                                  | FY20 PROPOSED | FY20 APPROVED | FY20 ADOPTED |  |  |  |
|  | !           | !            | !            | COMMUNITY JUSTICE                               |               | ·!            |              |  |  |  |
| 0  | 0           | 0            | (            | 50200 - Intergovernmental, Direct Other         | (             | 0             | (            |  |  |  |
| 2,114,355                                    | 1,949,714   | 2,251,972    | 2,251,972    | 2 50220 - Licenses & Fees                       | 1,996,881     | . <b>o</b>    |              |  |  |  |
| 110  | 0           | 0            | (            | 50236 - Charges for Services, Intergovernmental |               | 0             |              |  |  |  |
| 50   | 175         | 5,500        | 5,500        | 50280 - Fines and Forfeitures                   |               | o <b>l</b> 0  |              |  |  |  |
| 7,720  | 3,712       | 0            | (            | 50290 - Dividends & Rebates                     |               | 0             |              |  |  |  |
| 137  | -54,580     | 0            | (            | 50350 - Write Off Revenue                       |               | o <b>l</b> 0  | (            |  |  |  |
| -35  | 0           | 0            | (            | 50360 - Miscellaneous Revenue                   | (             | 0             | (            |  |  |  |
| 2,122,336                                    | 1,899,020   | 2,257,472    | 2,257,472    | 2   | 1,996,881     | . 0           | (            |  |  |  |
|  |             |              |              | DISTRICT ATTORNEY                               |               |               |              |  |  |  |
| 1,285  | 7,123       | 7,123        | 7,123        | 50000 - Beginning Working Capital               | 7,123         | 3 0           | (            |  |  |  |
| 5,838  | 1 0         | 1 0          | l            | 50280 - Fines and Forfeitures                   |               | o <b>l</b> 0  |              |  |  |  |
| 5,030  |             |              |              |   |               | _             |              |  |  |  |

|             | FUND 1516: JUSTICE SERVICES SPECIAL OPS FUND |              |              |  |               |               |              |  |  |  |  |
|-------------|--|--------------|--------------|--|---------------|---------------|--------------|--|--|--|--|
| FY17 ACTUAL | FY18 ACTUAL                                  | FY19 ADOPTED | FY19 REVISED | REVENUE DETAIL                                   | FY20 PROPOSED | FY20 APPROVED | FY20 ADOPTED |  |  |  |  |
| •           |  |              |              | SHERIFF  | ,             |               | ,            |  |  |  |  |
| 700,734     | 918,162                                      | 925,000      | 925,000      | 50000 - Beginning Working Capital                | 850,000       | 0             | 0            |  |  |  |  |
| 19,081      | 14,922                                       | 20,000       | 20,000       | 50180 - Intergovernmental, Direct State          | 20,000        | 0             | 0            |  |  |  |  |
| 0           | 0  | 0            | 0            | 50190 - Intergovernmental, Federal through State | 0             | 0             | 0            |  |  |  |  |
| 30,094      | 6,997  | 9,240        | 9,240        | 50220 - Licenses & Fees                          | 16,240        | 0             | 0            |  |  |  |  |
| 647,568     | 570,156                                      | 594,650      | 594,650      | 50230 - Permits                                  | 513,110       | 0             | 0            |  |  |  |  |
| 17,220      | 9,345  | 66,476       | 66,476       | 50235 - Charges for Services                     | 104,100       | 0             | 0            |  |  |  |  |
| 1,801,184   | 2,055,826                                    | 2,332,787    | 2,332,787    | 50236 - Charges for Services, Intergovernmental  | 2,785,582     | 0             | 0            |  |  |  |  |
| 20,756      | 37,665                                       | 65,000       | 65,000       | 50250 - Sales to the Public                      | 35,000        | 0             | 0            |  |  |  |  |
| 1,052,258   | 853,798                                      | 965,430      | 965,430      | 50280 - Fines and Forfeitures                    | 895,445       | 0             | 0            |  |  |  |  |
| 100         | 0  | 0            | 0            | 50300 - Donations, Restricted, Operating         | 0             | 0             | 0            |  |  |  |  |
| 270,865     | 257,670                                      | 287,320      | 287,320      | 50310 - Internal Service Reimbursement           | 304,645       | 0             | 0            |  |  |  |  |
| 11,750      | 0  | 0            | 0            | 50340 - Proceeds from Capital Asset Sales        | 0             | 0             | 0            |  |  |  |  |
| 0           | -166,319                                     | 0            | 0            | 50350 - Write Off Revenue                        | 0             | 0             | 0            |  |  |  |  |
| 0           | 4,800  | 0            | 0            | 50360 - Miscellaneous Revenue                    | 0             | 0             | 0            |  |  |  |  |
| 12,200      | 10,000                                       | 0            | 0            | 95104 - Settle All Revenue                       | 0             | 0             | 0            |  |  |  |  |
| 4,583,810   | 4,573,021                                    | 5,265,903    | 5,265,903    |  | 5,524,122     | 0             | 0            |  |  |  |  |
|             |  |              |              | OVERALL COUNTY                                   |               |               |              |  |  |  |  |
| 0           | 7,143  | 0            | 0            | 50000 - Beginning Working Capital                | 0             | 0             | 0            |  |  |  |  |
| 7,143       | 9,334  | 0            | 0            | 50270 - Interest Earnings                        | 0             | 0             | 0            |  |  |  |  |
| 7,143       | 16,478                                       | 0            | 0            |  | 0             | 0             | 0            |  |  |  |  |
| 6,720,412   | 6,495,641                                    | 7,530,498    | 7,530,498    | FUND TOTAL                                       | 7,528,126     | 0             | 0            |  |  |  |  |

# **FUND 1518: OREGON HISTORICAL SOCIETY LEVY FUND**

| FY17 ACTUAL | FY18 ACTUAL | FY19 ADOPTED | FY19 REVISED | REVENUE BY CATEGORY AND CLASS             | FY20 PROPOSED | FY20 APPROVED | FY20 ADOPTED |
|-------------|-------------|--------------|--------------|---|---------------|---------------|--------------|
| •           | •           | •            |              |   |               | •             |              |
| 12,578      | 13,438      | 16,250       | 16,250       | TOTAL BEGINNING WORKING CAPITAL           | 75,000        | 0             | 0            |
|             |             |              |              | TAXES                                     |               |               |              |
| 6,957       | 6,547       | 8,000        | •            | Penalty & Interest                        | 8,000         | 0             | 0            |
| 27,412      | 73,959      | 49,928       | •            | Prior Year Taxes                          | 51,024        | 0             | 0            |
| 2,788,109   | 3,027,170   | 3,163,643    |              | Property Taxes                            | 3,323,764     | 0             | 0            |
| 2,822,478   | 3,107,676   | 3,221,571    | 3,221,571    |   | 3,382,788     | 0             | 0            |
| 833         | 1,666       | 3,000        | 3,000        | TOTAL INTEREST                            | 3,000         | 0             | 0            |
| 2,835,888   | 3,122,781   | 3,240,821    | 3,240,821    | FUND TOTAL                                | 3,460,788     | 0             | 0            |
|             |             |              | FUND 1518: 0 | REGON HISTORICAL SOCIETY LEVY FUND        |               |               |              |
| FY17 ACTUAL | FY18 ACTUAL | FY19 ADOPTED | FY19 REVISED | EXPENDITURES BY DEPARTMENT                | FY20 PROPOSED | FY20 APPROVED | FY20 ADOPTED |
|             |             |              |              | NONDEPARTMENTAL                           |               |               |              |
| 2,814,950   | 3,049,862   | 3,233,321    | 3,233,321    | Contractual Services                      | 3,453,288     | 0             | 0            |
| 7,500       | 7,500       | 7,500        | 7,500        | Materials & Supplies                      | 7,500         | 0             | 0            |
| 2,822,450   | 3,057,362   | 3,240,821    | 3,240,821    |   | 3,460,788     | 0             | 0            |
|             |             |              |              | UNAPPROPRIATED BALANCE                    |               |               |              |
| 13,438      | 65,418      | 0            | 0            | UNAPPROPRIATED BALANCE                    | 0             | 0             | 0            |
| 13,438      | 65,418      | 0            | 0            |   | 0             | 0             | 0            |
| 2,835,888   | 3,122,781   | 3,240,821    | 3,240,821    | FUND TOTAL                                | 3,460,788     | 0             | 0            |
|             |             |              | FUND 1518:   | OREGON HISTORICAL SOCIETY LEVY FUND       |               |               |              |
| FY17 ACTUAL | FY18 ACTUAL | FY19 ADOPTED | FY19 REVISED | REVENUE DETAIL                            | FY20 PROPOSED | FY20 APPROVED | FY20 ADOPTED |
|             | •           | •            | '            | NONDEPARTMENTAL                           |               | •             | •            |
| 12,578      | 13,438      | 16,250       | 16,250       | 50000 - Beginning Working Capital         | 75,000        | 0             | 0            |
| 2,788,109   | 3,027,170   | 3,163,643    | 3,163,643    | 50100 - Property Taxes, Current Year Levy | 3,323,764     | 0             | 0            |
| 27,412      | 73,959      | 49,928       | 49,928       | 50101 - Property Taxes, Prior Year Levies | 51,024        | 0             | 0            |
| 6,957       | 6,547       | 8,000        | 8,000        | 50103 - Property Taxes, Interest          | 8,000         | 0             | 0            |
| 833         | 1,666       | 3,000        | 3,000        | 50270 - Interest Earnings                 | 3,000         | 0             | 0            |
| 2,835,888   | 3,122,781   | 3,240,821    | 3,240,82     | 1   | 3,460,788     | . 0           | 0            |
| 2,835,888   | 3,122,781   | 3,240,821    | 3,240,82     | 1 FUND TOTAL                              | 3,460,788     | 0             | 0            |

# **FUND 1519: VIDEO LOTTERY FUND**

|             |             |              | 101          | VD 1313. VIDEO LOTTERT TOND     |               |                    |                      |
|-------------|-------------|--------------|--------------|---------------------------------|---------------|--------------------|----------------------|
| FY17 ACTUAL | FY18 ACTUAL | FY19 ADOPTED | FY19 REVISED | REVENUE BY CATEGORY AND CLASS   | FY20 PROPOSED | FY20 APPROVED      | FY20 ADOPTED         |
| 1,587,842   | 1,028,314   | 979,483      | 070 492      | TOTAL BEGINNING WORKING CAPITAL | 952,109       | 0                  | 0                    |
| 1,367,642   | 1,020,314   | 373,463      | 373,463      | INTERGOVERNMENTAL               | 332,103       | Ū                  | Ū                    |
| 5,392,905   | 5,088,610   | 5,125,000    | 5,125,000    | State Sources                   | 5,253,125     | 0                  | 0                    |
| 5,392,905   | 5,088,610   | 5,125,000    | 5,125,000    |                                 | 5,253,125     | 0                  | 0                    |
| 1,424       | 7,892       | 0            | 0            | TOTAL INTEREST                  | 0             | 0                  | 0                    |
| 6,982,170   | 6,124,816   | 6,104,483    |              | FUND TOTAL                      | 6,205,234     | 0                  | 0                    |
|             |             |              | FUN          | ND 1519: VIDEO LOTTERY FUND     |               |                    |                      |
| FY17 ACTUAL | FY18 ACTUAL | FY19 ADOPTED | FY19 REVISED | EXPENDITURES BY DEPARTMENT      | FY20 PROPOSED | FY20 APPROVED      | FY20 ADOPTED         |
| •           |             |              |              | COMMUNITY JUSTICE               |               |                    |                      |
| 2,240,145   | 1,943,487   | 2,005,838    | 2,005,838    | Personnel                       | 0             | 0                  | 0                    |
| 23,717      | 13,145      | 76,932       | 76,932       | Contractual Services            | 0             | 0                  | 0                    |
| 12,809      | 9,666       | 9,641        | 9,641        | Materials & Supplies            | 0             | 0                  | 0                    |
| 2,276,671   | 1,966,298   | 2,092,411    | 2,092,411    |                                 | 0             | 0                  | 0                    |
|             |             |              |              | NONDEPARTMENTAL                 |               |                    |                      |
| 63,967      | 67,377      | 0            | 0            | Personnel                       | 123,048       | 0                  | 0                    |
| 2,443,106   | 1,311,782   | 2,390,734    | 2,390,734    | Contractual Services            | 4,029,060     | 0                  | 0                    |
| 433,366     | 551,588     | 568,993      | 568,993      | Materials & Supplies            | 677,815       | 0                  | 0                    |
| 2,940,439   | 1,930,747   | 2,959,727    | 2,959,727    |                                 | 4,829,923     | 0                  | 0                    |
|             |             |              |              | COUNTY MANAGEMENT               |               |                    |                      |
| 97,715      | 124,111     | 143,626      | 143,626      | Personnel                       | 0             | 0                  | 0                    |
| 0           | 0           | 4,374        |              | Contractual Services            | 0             | 0                  | 0                    |
| 37,653      | 41,386      | 42,021       | 42,021       | Materials & Supplies            | 0             | 0                  | 0                    |
| 135,368     | 165,498     | 190,021      | 190,021      |                                 | 0             | 0                  | 0                    |
|             |             |              |              | COMMUNITY SERVICES              |               |                    |                      |
| 318,227     | 131,130     | 133,055      | 133,055      | Personnel                       | 0             | 0                  | 0                    |
| 268,790     | 400,000     | 202,500      | 202,500      | Contractual Services            | 550,000       | 0                  | 0                    |
| 14,361      | 112,051     | 14,269       | 14,269       | Materials & Supplies            | 0             | 0                  | 0                    |
| 601,379     | 643,181     | 349,824      | 349,824      |                                 | 550,000       | 0                  | 0                    |
|             |             |              |              | COUNTY ASSETS                   |               |                    |                      |
| 0           | 0           | 0            | 0            | Contractual Services            | 300,000       | 0                  | 0                    |
| 0           | 0           | 0            | 0            |                                 | 300,000       | 0                  | 0                    |
|             |             |              |              | CONTINGENCY                     |               |                    |                      |
| 0           | 0           | 512,500      | 512,500      | CONTINGENCY                     | 525,311       | 0                  | 0                    |
| 0           | 0           | 512,500      | 512,500      |                                 | 525,311       | 0                  | 0                    |
|             |             |              |              |                                 |               | vanana multoo uo/k | udget . Eineneiel Cu |

|                               | FUND 1519: VIDEO LOTTERY FUND |              |              |                                   |               |               |              |  |  |  |  |  |
|-------------------------------|-------------------------------|--------------|--------------|-----------------------------------|---------------|---------------|--------------|--|--|--|--|--|
| FY17 ACTUAL                   | FY18 ACTUAL                   | FY19 ADOPTED | FY19 REVISED | EXPENDITURES BY DEPARTMENT        | FY20 PROPOSED | FY20 APPROVED | FY20 ADOPTED |  |  |  |  |  |
| •                             | UNAPPROPRIATED BALANCE        |              |              |                                   |               |               |              |  |  |  |  |  |
| 1,028,314                     | 1,419,092                     | 0            | 0            | UNAPPROPRIATED BALANCE            | 0             | 0             | 0            |  |  |  |  |  |
| 1,028,314                     | 1,419,092                     | 0            | 0            |                                   | 0             | 0             | 0            |  |  |  |  |  |
| 6,982,170                     | 6,124,816                     | 6,104,483    | 6,104,483    | FUND TOTAL                        | 6,205,234     | 0             | 0            |  |  |  |  |  |
| FUND 1519: VIDEO LOTTERY FUND |                               |              |              |                                   |               |               |              |  |  |  |  |  |
| FY17 ACTUAL                   | FY18 ACTUAL                   | FY19 ADOPTED | FY19 REVISED | REVENUE DETAIL                    | FY20 PROPOSED | FY20 APPROVED | FY20 ADOPTED |  |  |  |  |  |
|                               | •                             | •            | •            | OVERALL COUNTY                    |               | •             | •            |  |  |  |  |  |
| 1,587,842                     | 1,028,314                     | 979,483      | 979,483      | 50000 - Beginning Working Capital | 952,109       | 0             |              |  |  |  |  |  |
| 5,392,905                     | 5,088,610                     | 5,125,000    | 5,125,000    | 50115 - Lottery Revenues          | 5,253,125     | 0             |              |  |  |  |  |  |
| 1,424                         | 7,892                         | 0            | 0            | 50270 - Interest Earnings         | C             | 0             |              |  |  |  |  |  |
| 6,982,170                     | 6,124,816                     | 6,104,483    | 6,104,483    |                                   | 6,205,234     | 0             | (            |  |  |  |  |  |
|                               |                               |              |              | COMMUNITY SERVICES                |               |               |              |  |  |  |  |  |
| 0                             | 0                             | 0            | 0            | 50000 - Beginning Working Capital | 0             | 0             |              |  |  |  |  |  |
| 0                             | 0                             | 0            | 0            |                                   | C             | 0             |              |  |  |  |  |  |
| 6,982,170                     | 6,124,816                     | 6,104,483    | 6,104,483    | FUND TOTAL                        | 6,205,234     | . 0           |              |  |  |  |  |  |

# **FUND 1521: SUPPORTIVE HOUSING FUND**

|             |             |              |              | 321. 3011 OKTIVE 110031140 1 OND        |               |               |              |
|-------------|-------------|--------------|--------------|---|---------------|---------------|--------------|
| FY17 ACTUAL | FY18 ACTUAL | FY19 ADOPTED | FY19 REVISED | REVENUE BY CATEGORY AND CLASS           | FY20 PROPOSED | FY20 APPROVED | FY20 ADOPTED |
| •           | •           | •            |              | INTERGOVERNMENTAL                       |               | •             |              |
| 0           | 0           | 750,000      | 750,000      | Local Sources                           | 750,000       | 0             | 0            |
| 0           | 0           | 750,000      | 750,000      |   | 750,000       | 0             | 0            |
|             | _           |              |              |   | _             |               | _            |
| 0           | 0           | 5,000,000    |              | TOTAL FINANCING SOURCES                 | 0             | 0             | 0            |
| 0           | 0           | 5,750,000    | 5,750,000    | FUND TOTAL                              | 750,000       | 0             | 0            |
|             |             |              | FUND 1       | 521: SUPPORTIVE HOUSING FUND            |               |               |              |
| FY17 ACTUAL | FY18 ACTUAL | FY19 ADOPTED | FY19 REVISED | EXPENDITURES BY DEPARTMENT              | FY20 PROPOSED | FY20 APPROVED | FY20 ADOPTED |
| •           | '           |              | ,            | NONDEPARTMENTAL                         | '             |               |              |
| 0           | 0           | 542,196      | 4,542,196    | Contractual Services                    | 540,000       | 0             | 0            |
| 0           | 0           | 207,804      | 207,804      | Materials & Supplies                    | 210,000       | 0             | 0            |
| 0           | 0           | 750,000      | 4,750,000    |   | 750,000       | 0             | 0            |
|             |             |              |              | CONTINGENCY                             |               |               |              |
| 0           | 0           | 5,000,000    | 1,000,000    | CONTINGENCY                             | 0             | 0             | 0            |
| 0           | 0           | 5,000,000    | 1,000,000    |   | 0             | 0             | 0            |
| 0           | 0           | 5,750,000    | 5,750,000    | FUND TOTAL                              | 750,000       | 0             | 0            |
|             |             |              | FUND :       | 1521: SUPPORTIVE HOUSING FUND           |               |               |              |
| FY17 ACTUAL | FY18 ACTUAL | FY19 ADOPTED | FY19 REVISED | REVENUE DETAIL                          | FY20 PROPOSED | FY20 APPROVED | FY20 ADOPTED |
| <u> </u>    |             |              |              | NONDEPARTMENTAL                         |               | •             |              |
| 0           | 0           | 750,000      | 750,000      | 50200 - Intergovernmental, Direct Other | 0             | 0             | С            |
| 0           | 0           | 750,000      | 750,000      |   | 0             | 0             | C            |
|             |             |              |              | OVERALL COUNTY                          |               |               |              |
| 0           | 0           | 0            | 0            | 50200 - Intergovernmental, Direct Other | 750,000       | 0             | (            |
| 0           | 0           | 5,000,000    | 5,000,000    | 50320 - Cash Transfers In               | 0             | 0             | C            |
| 0           | 0           | 5,000,000    | 5,000,000    |   | 750,000       | 0             | O            |
| 0           | 0           | 5,750,000    | 5,750,000    | FUND TOTAL                              | 750,000       | 0             | 0            |

# **FUND 2002: CAPITAL DEBT RETIREMENT FUND**

| 1,684,003     707,487     5,762,715     5,762,715 TOTAL BEGINNING WORKING CAPITAL     6,005,326     0       298,664     299,627     298,895     298,895 Federal Sources     298,895     0       298,664     299,627     298,895     298,895     298,895     0       SERVICE CHARGES       0     15     0     0     0     0     0       0     15     0     0     0     0     0       7,832     -2,173     20,000     20,000 TOTAL INTEREST     20,000     0       OTHER       303,739     1,194,011     1,200,000     1,200,000 Fines/Forfeitures     1,230,100     0       15,815,343     18,041,253     27,063,430     27,063,430     28,063,430     30,856,471     0       0     8,068,986     786,209     786,209 TOTAL FINANCING SOURCES     0     0       18,109,581     28,309,206     35,131,249     FUND TOTAL     37,180,692     0       FUND 2002: CAPITAL DEBT RETIREMENT FUND  |             |             |              | FUND 200     | 12. CAPITAL DEBT RETIREIVIENT FUND |               |               |              |
|--|-------------|-------------|--------------|--------------|------------------------------------|---------------|---------------|--------------|
| ### PAPPINGENTAL   1.00   1.0  | FY17 ACTUAL | FY18 ACTUAL | FY19 ADOPTED | FY19 REVISED | REVENUE BY CATEGORY AND CLASS      | FY20 PROPOSED | FY20 APPROVED | FY20 ADOPTED |
| ### PAPPINGENTAL   1.00   1.0  | 1.684.003   | 707.487     | 5.762.715    | 5.762.715    | TOTAL BEGINNING WORKING CAPITAL    | 6.005.326     | 0             | 0            |
| 298,664   299,627   298,895   298,895   SERVICE CHARGES   O   O  | _,,,,       | 767,167     | 0,1 02,1 20  | 0,: 0=,: =0  |                                    | 3,000,000     |               | _            |
| SERVICE CHARGES   0  | 298,664     | 299,627     | 298,895      | 298,895      | Federal Sources                    | 298,895       | 0             | 0            |
| 0  | 298,664     | 299,627     | 298,895      | 298,895      |                                    | 298,895       | 0             | 0            |
| 0 15 0 0 0 0 0 0 0 0 0 0 0 0 0 0 0 0 0 0   |             |             |              |              | SERVICE CHARGES                    |               |               |              |
| 7,832         -2,173         20,000         20,000         TOTAL INTEREST         20,000         0           303,739         1,194,011         1,200,000         1,200,000         Fines/Forfeitures         1,230,100         0           15,815,343         18,041,253         27,063,430         27,063,430         Service Reimbursements         29,626,371         0           16,119,082         19,235,264         28,263,430         28,263,430         28,263,430         30,856,471         0           0         8,068,986         786,209         786,209         TOTAL FINANCING SOURCES         0         0           18,109,581         28,309,206         35,131,249         35,131,249         FUND TOTAL         37,180,692         0           FY17 ACTUAL         FY18 ACTUAL         FY19 ROPPTE         FY19 REVISED         EXPENDITURES BY DEPARTMENT         FY20 PROPOSED         FY20 APPROVED         FY20 ADOPTE           FY17 ACTUAL         FY18 ACTUAL         FY19 ROPPTE         FY19 REVISED         EXPENDITURES BY DEPARTMENT         FY20 PROPOSED         FY20 APPROVED         FY20 ADOPTE           1,000         1,000         3,000         3,000         Contractual Services         3,000         0         0         17,401,094         22,737,319  | 0           | 15          | 0            | 0            | Services Charges                   | 0             | 0             | 0            |
| 1,194,011   1,200,000   1,2    | 0           | 15          | 0            | 0            |                                    | 0             | 0             | 0            |
| 1,194,011   1,200,000   1,20   | 7,832       | -2,173      | 20,000       | 20,000       | TOTAL INTEREST                     | 20,000        | 0             | 0            |
| 15,815,343   |             |             |              |              | OTHER                              |               |               |              |
| 16,119,082 19,235,264 28,263,430 28,263,430 786,209 TOTAL FINANCING SOURCES 0 0 0 18,109,581 28,309,206 35,131,249 35,131,249 FUND TOTAL 37,180,692 0 FY20 APPROVED FV10 ZOUZ: CAPITAL DEBT RETIREMENT FUND  FY17 ACTUAL FY18 ACTUAL FY19 ADOPTED FY19 REVISED EXPENDITURES BY DEPARTMENT FUND  TOROGRAM STANDARD STA | 303,739     | 1,194,011   | 1,200,000    | 1,200,000    | Fines/Forfeitures                  | 1,230,100     | 0             | 0            |
| 18,109,581   28,309,206   35,131,249   35,131,249   FUND TOTAL FINANCING SOURCES   0   0   0   0   0   0   0   0   0   | 15,815,343  | 18,041,253  | 27,063,430   | 27,063,430   | Service Reimbursements             | 29,626,371    | 0             | 0            |
| 18,109,581   28,309,206   35,131,249   35,131,249   FUND TOTAL   37,180,692   0   1   1   1   1   1   1   1   1   1  | 16,119,082  | 19,235,264  | 28,263,430   | 28,263,430   |                                    | 30,856,471    | 0             | 0            |
| FUND 2002: CAPITAL DEBT RETIREMENT FUND   FY19 ACTUAL   FY19 ADOPTED   FY19 REVISED   EXPENDITURES BY DEPARTMENT   FY20 PROPOSED   FY20 APPROVED   FY20 ADOPTED   FY20 APPROVED   FY20 ADOPTED   FY20 ADOPTED   FY20 APPROVED   FY2   | 0           | 8,068,986   | 786,209      | 786,209      | TOTAL FINANCING SOURCES            | 0             | 0             | 0            |
| FY17 ACTUAL         FY18 ACTUAL         FY19 ADOPTED         FY19 REVISED         EXPENDITURES BY DEPARTMENT         FY20 PROPOSED         FY20 APPROVED         FY20 ADOPTED           NONDEPARTMENTAL           1,000         1,000         3,000         3,000         0 contractual Services         3,000           | 18,109,581  | 28,309,206  | 35,131,249   | 35,131,249   | FUND TOTAL                         | 37,180,692    | 0             | 0            |
| NONDEPARTMENTAL   1,000   1,000   3,000   3,000   3,000   Contractual Services   3,000   0   17,401,094   22,737,319   31,115,185   31,115,185   Debt Service   32,304,766   0   17,402,094   22,738,319   31,118,185   31,118,185   31,118,185   32,307,766   0   CASH TRANSFERS TO   |             |             |              | FUND 200     | 2: CAPITAL DEBT RETIREMENT FUND    |               |               |              |
| 1,000       1,000       3,000       3,000       Contractual Services       3,000       0         17,401,094       22,737,319       31,115,185       31,115,185       Debt Service       32,304,766       0         CASH TRANSFERS TO         0       0       0       2,826,830       Downtown Courthouse Capital Fund       0       0       0         0       0       2,826,830       Downtown Courthouse Capital Fund       0       0       0         UNAPPROPRIATED BALANCE         707,487       5,570,887       1,186,234       1,186,234       UNAPPROPRIATED BALANCE       4,872,926       0         707,487       5,570,887       1,186,234       1,186,234       UNAPPROPRIATED BALANCE       4,872,926       0  | FY17 ACTUAL | FY18 ACTUAL | FY19 ADOPTED | FY19 REVISED | EXPENDITURES BY DEPARTMENT         | FY20 PROPOSED | FY20 APPROVED | FY20 ADOPTED |
| 17,401,094       22,737,319       31,115,185       31,115,185       Debt Service       32,304,766       0         17,402,094       22,738,319       31,118,185       31,118,185       31,118,185       32,307,766       0         CASH TRANSFERS TO         0       0       0       2,826,830       Downtown Courthouse Capital Fund       0       0       0         UNAPPROPRIATED BALANCE         707,487       5,570,887       1,186,234       1,186,234       UNAPPROPRIATED BALANCE       4,872,926       0         707,487       5,570,887       1,186,234       1,186,234       1,186,234       4,872,926       0   | •           |             | •            |              | NONDEPARTMENTAL                    |               |               |              |
| 17,402,094       22,738,319       31,118,185       31,118,185       31,118,185       31,118,185       32,307,766       0         CASH TRANSFERS TO         0       0       2,826,830       Downtown Courthouse Capital Fund       0       0       0         UNAPPROPRIATED BALANCE         707,487       5,570,887       1,186,234       1,186,234       UNAPPROPRIATED BALANCE       4,872,926       0         707,487       5,570,887       1,186,234       1,186,234       1,186,234       0       4,872,926       0  | 1,000       | 1,000       | 3,000        | 3,000        | Contractual Services               | 3,000         | 0             | 0            |
| CASH TRANSFERS TO         0       0       2,826,830       Downtown Courthouse Capital Fund       0       0       0         UNAPPROPRIATED BALANCE         707,487       5,570,887       1,186,234       1,186,234       UNAPPROPRIATED BALANCE       4,872,926       0         707,487       5,570,887       1,186,234       1,186,234       UNAPPROPRIATED BALANCE       4,872,926       0  | 17,401,094  | 22,737,319  | 31,115,185   | 31,115,185   | Debt Service                       | 32,304,766    | 0             | 0            |
| 0       0       2,826,830       2,826,830       Downtown Courthouse Capital Fund       0       0       0         UNAPPROPRIATED BALANCE         707,487       5,570,887       1,186,234       1,186,234       UNAPPROPRIATED BALANCE       4,872,926       0         707,487       5,570,887       1,186,234       1,186,234       UNAPPROPRIATED BALANCE       4,872,926       0  | 17,402,094  | 22,738,319  | 31,118,185   | 31,118,185   |                                    | 32,307,766    | 0             | 0            |
| 0       0       2,826,830       2,826,830       0       0         UNAPPROPRIATED BALANCE         707,487       5,570,887       1,186,234       1,186,234       UNAPPROPRIATED BALANCE       4,872,926       0         707,487       5,570,887       1,186,234       1,186,234       0       4,872,926       0  |             |             |              |              | CASH TRANSFERS TO                  |               |               |              |
| UNAPPROPRIATED BALANCE           707,487         5,570,887         1,186,234         1,186,234         UNAPPROPRIATED BALANCE         4,872,926         0           707,487         5,570,887         1,186,234         1,186,234         1,186,234         0  | 0           | 0           | 2,826,830    | 2,826,830    | Downtown Courthouse Capital Fund   | 0             | 0             | 0            |
| 707,487 5,570,887 1,186,234 1,186,234 UNAPPROPRIATED BALANCE 4,872,926 0 707,487 5,570,887 1,186,234 1,186,234 4,872,926 0   | 0           | 0           | 2,826,830    | 2,826,830    |                                    | 0             | 0             | 0            |
| 707,487 5,570,887 1,186,234 1,186,234 4,872,926 0  |             |             |              |              | UNAPPROPRIATED BALANCE             |               |               |              |
|  | 707,487     | 5,570,887   | 1,186,234    | 1,186,234    | UNAPPROPRIATED BALANCE             | 4,872,926     | 0             | 0            |
| 18,109,581 28,309,206 35,131,249 35,131,249 FUND TOTAL 37,180,692 0  | 707,487     | 5,570,887   | 1,186,234    | 1,186,234    |                                    | 4,872,926     | 0             | 0            |
|  | 18,109,581  | 28,309,206  | 35,131,249   | 35,131,249   | FUND TOTAL                         | 37,180,692    | 0             | 0            |

|             | FUND 2002: CAPITAL DEBT RETIREMENT FUND |              |              |   |               |               |              |  |  |  |  |
|-------------|---|--------------|--------------|---|---------------|---------------|--------------|--|--|--|--|
| FY17 ACTUAL | FY18 ACTUAL                             | FY19 ADOPTED | FY19 REVISED | REVENUE DETAIL                            | FY20 PROPOSED | FY20 APPROVED | FY20 ADOPTED |  |  |  |  |
|             |   |              |              | NONDEPARTMENTAL                           |               |               |              |  |  |  |  |
| 0           | 0                                       | 5,762,715    | 5,762,715    | 50000 - Beginning Working Capital         | 0             | 0             | 0            |  |  |  |  |
| 298,664     | 299,627                                 | 298,895      | 298,895      | 50170 - Intergovernmental, Direct Federal | 298,895       | 0             | 0            |  |  |  |  |
| 0           | 15                                      | 0            | 0            | 50235 - Charges for Services              | 0             | 0             | 0            |  |  |  |  |
| 334         | 482                                     | 20,000       | 20,000       | 50270 - Interest Earnings                 | 0             | 0             | 0            |  |  |  |  |
| 303,739     | 1,194,011                               | 1,200,000    | 1,200,000    | 50280 - Fines and Forfeitures             | 1,230,100     | 0             | 0            |  |  |  |  |
| 15,815,343  | 18,041,253                              | 27,063,430   | 27,063,430   | 50310 - Internal Service Reimbursement    | 29,626,371    | 0             | 0            |  |  |  |  |
| 0           | 8,068,986                               | 786,209      | 786,209      | 50320 - Cash Transfers In                 | 0             | 0             | 0            |  |  |  |  |
| 16,418,080  | 27,604,373                              | 35,131,249   | 35,131,249   |   | 31,155,366    | 0             | 0            |  |  |  |  |
|             |   |              |              | OVERALL COUNTY                            |               |               |              |  |  |  |  |
| 1,684,003   | 707,487                                 | 0            | 0            | 50000 - Beginning Working Capital         | 6,005,326     | 0             | 0            |  |  |  |  |
| 7,498       | -2,654                                  | 0            | 0            | 50270 - Interest Earnings                 | 20,000        | 0             | 0            |  |  |  |  |
| 0           | 0                                       | 0            | 0            | 50280 - Fines and Forfeitures             | 0             | 0             | 0            |  |  |  |  |
| 1,691,501   | 704,833                                 | 0            | 0            |   | 6,025,326     | 0             | 0            |  |  |  |  |
| 18,109,581  | 28,309,206                              | 35,131,249   | 35,131,249   | FUND TOTAL                                | 37,180,692    | 0             | 0            |  |  |  |  |

## **FUND 2003: GENERAL OBLIGATION BOND SINKING FUND**

|             |             | 1            |               |   | <del> </del>  |               |              |
|-------------|-------------|--------------|---------------|---|---------------|---------------|--------------|
| FY17 ACTUAL | FY18 ACTUAL | FY19 ADOPTED | FY19 REVISED  | REVENUE BY CATEGORY AND CLASS             | FY20 PROPOSED | FY20 APPROVED | FY20 ADOPTED |
| 6 026 997   | 133,358     | 0            | 0             | TOTAL BEGINNING WORKING CAPITAL           | 0             | 0             | 0            |
| 6,036,887   | 155,556     | U            |               | TAXES                                     | U             | U             | Ū            |
| 22,433      | 0           | 0            |               | Penalty & Interest                        | 0             | 0             | 0            |
| 85,226      | 0           | 0            |               | Prior Year Taxes                          | 0             | 0             | 0            |
| 107,658     | 0           | 0            | 0             |   | 0             | 0             | 0            |
| 11,913      | 0           | 0            | 0             | TOTAL INTEREST                            | 0             | 0             | 0            |
| 6,156,458   | 133,358     | 0            | 0             | FUND TOTAL                                | 0             | 0             | 0            |
|             |             |              | FUND 2003: GE | NERAL OBLIGATION BOND SINKING FUND        |               |               |              |
| FY17 ACTUAL | FY18 ACTUAL | FY19 ADOPTED | FY19 REVISED  | EXPENDITURES BY DEPARTMENT                | FY20 PROPOSED | FY20 APPROVED | FY20 ADOPTED |
|             |             | Į.           |               | NONDEPARTMENTAL                           |               | Į.            |              |
| 6,023,100   | 0           | 0            | 0             | Debt Service                              | 0             | 0             | 0            |
| 6,023,100   | 0           | 0            | 0             |   | 0             | 0             | 0            |
|             |             |              |               | CASH TRANSFERS TO                         |               |               |              |
| 0           | 0           | 0            | 0             | Cash Transfers Out                        | 0             | 0             | 0            |
| 0           | 133,358     | 0            | 0             | General Fund                              | 0             | 0             | 0            |
| 0           | 133,358     | 0            | 0             |   | 0             | 0             | 0            |
|             |             |              |               | UNAPPROPRIATED BALANCE                    |               |               |              |
| 133,358     | 0           | 0            | 0             | UNAPPROPRIATED BALANCE                    | 0             | 0             | 0            |
| 133,358     | 0           | 0            | 0             |   | 0             | 0             | 0            |
| 6,156,458   | 133,358     | 0            | 0             | FUND TOTAL                                | 0             | 0             | 0            |
|             |             |              | FUND 2003: G  | ENERAL OBLIGATION BOND SINKING FUND       |               |               |              |
| FY17 ACTUAL | FY18 ACTUAL | FY19 ADOPTED | FY19 REVISED  | REVENUE DETAIL                            | FY20 PROPOSED | FY20 APPROVED | FY20 ADOPTED |
|             | •           |              | •             | NONDEPARTMENTAL                           | -             |               | •            |
| 85,226      | 0           | С            | C             | 50101 - Property Taxes, Prior Year Levies | (             | 0             | C            |
| 22,433      | 0           | C            | o c           | 50103 - Property Taxes, Interest          |               | o c           | o c          |
| 101         |             | С            | C             | 50270 - Interest Earnings                 | (             | ) c           | ) C          |
| 107,760     | 0           | O            | 0             | )   | C             | 0             | 0            |
|             |             |              |               | OVERALL COUNTY                            |               |               |              |
| 6,036,887   | 1           | C            |               | 50000 - Beginning Working Capital         | (             |               | (            |
| 11,812      |             |              | •             | 50270 - Interest Earnings                 |               |               |              |
| 6,048,699   | 133,358     | O            | 0             | )   | C             | 0             |              |
| 6,156,458   | 133,358     | O            | 0             | FUND TOTAL                                | C             | ) 0           | 0            |

## **FUND 2004: PERS BOND SINKING FUND**

|             |             |              |              | EGO TI TERO DOND GIRKING TOND          |               |               |              |
|-------------|-------------|--------------|--------------|--|---------------|---------------|--------------|
| FY17 ACTUAL | FY18 ACTUAL | FY19 ADOPTED | FY19 REVISED | REVENUE BY CATEGORY AND CLASS          | FY20 PROPOSED | FY20 APPROVED | FY20 ADOPTED |
| 85,752,149  | 69,706,365  | 46,724,318   | 46,724,318   | TOTAL BEGINNING WORKING CAPITAL        | 27,660,530    | 0             | 0            |
| 819,897     | 1,204,657   | 467,244      | 467,244      | TOTAL INTEREST                         | 553,211       | 0             | 0            |
|             |             |              |              | OTHER                                  |               |               |              |
| 29,477,836  | 23,519,239  | 27,700,931   | 27,700,931   | Service Reimbursements                 | 25,257,070    | 0             | 0            |
| 29,477,836  | 23,519,239  | 27,700,931   | 27,700,931   |  | 25,257,070    | 0             | 0            |
| 0           | 0           | 0            | 0            | TOTAL FINANCING SOURCES                | 10,054,826    | 0             | 0            |
| 116,049,882 | 94,430,262  | 74,892,493   | 74,892,493   | FUND TOTAL                             | 63,525,637    | 0             | 0            |
|             |             |              | FUND 2       | 2004: PERS BOND SINKING FUND           |               |               |              |
| FY17 ACTUAL | FY18 ACTUAL | FY19 ADOPTED | FY19 REVISED | EXPENDITURES BY DEPARTMENT             | FY20 PROPOSED | FY20 APPROVED | FY20 ADOPTED |
|             |             |              |              | NONDEPARTMENTAL                        |               | •             |              |
| 0           | -39         | 0            | 0            | Personnel                              | 0             | 0             | 0            |
| 25,000,450  | 25,001,450  | 25,010,450   | 25,010,450   | Contractual Services                   | 25,461,450    | 0             | 0            |
| 21,343,067  | 22,566,081  | 23,849,460   | 23,849,460   | Debt Service                           | 25,195,000    | 0             | 0            |
| 46,343,517  | 47,567,492  | 48,859,910   | 48,859,910   |  | 50,656,450    | 0             | 0            |
|             |             |              |              | UNAPPROPRIATED BALANCE                 |               |               |              |
| 69,706,365  | 46,862,770  | 26,032,583   | 26,032,583   | UNAPPROPRIATED BALANCE                 | 12,869,187    | 0             | 0            |
| 69,706,365  | 46,862,770  | 26,032,583   | 26,032,583   |  | 12,869,187    | 0             | 0            |
| 116,049,882 | 94,430,262  | 74,892,493   | 74,892,493   | FUND TOTAL                             | 63,525,637    | 0             | 0            |
|             |             |              | FUND         | 2004: PERS BOND SINKING FUND           |               |               |              |
| FY17 ACTUAL | FY18 ACTUAL | FY19 ADOPTED | FY19 REVISED | REVENUE DETAIL                         | FY20 PROPOSED | FY20 APPROVED | FY20 ADOPTED |
|             |             |              |              | NONDEPARTMENTAL                        |               | •             |              |
| 29,477,836  | 23,519,239  | 27,700,931   | . 27,700,931 | 50310 - Internal Service Reimbursement | 25,257,070    |               |              |
| 29,477,836  | 23,519,239  | 27,700,931   | . 27,700,931 |  | 25,257,070    | ) (           | ) (          |
|             |             |              |              | OVERALL COUNTY                         |               |               |              |
| 85,752,149  | 69,706,365  | 46,724,318   | 46,724,318   | 50000 - Beginning Working Capital      | 27,660,530    |               |              |
| 819,897     |             |              | 1            | 50270 - Interest Earnings              | 553,211       | 1             |              |
| 0           | 0           | 0            | ) c          | 50320 - Cash Transfers In              | 10,054,826    | 5 0           |              |
| 86,572,046  | 70,911,022  | 47,191,562   | 47,191,562   |  | 38,268,567    | 7 (           | ) (          |
| 116,049,882 | 94,430,262  | 74,892,493   | 74,892,493   | FUND TOTAL                             | 63,525,637    | 7 (           | ο σ          |

# **FUND 2500: DOWNTOWN COURTHOUSE CAPITAL FUND**

| FY17 ACTUAL | FY18 ACTUAL | FY19 ADOPTED | FY19 REVISED | REVENUE BY CATEGORY AND CLASS                      | FY20 PROPOSED | FY20 APPROVED | FY20 ADOPTED |
|-------------|-------------|--------------|--------------|--|---------------|---------------|--------------|
| 33,414,664  | 24,855,815  | 90,892,883   | 90,892,883   | TOTAL BEGINNING WORKING CAPITAL  INTERGOVERNMENTAL | 68,000,000    | 0             | 0            |
| 7,459,862   | 17,925,000  | 92,600,000   | 92,600,000   | State Sources                                      | 37,842,337    | 0             | 0            |
| 7,459,862   | 17,925,000  | 92,600,000   | 92,600,000   |  | 37,842,337    | 0             | 0            |
|             |             |              |              | SERVICE CHARGES                                    |               |               |              |
| 5,500       | 4,871       | 0            | 0            | Facilities Management                              | 0             | 0             | 0            |
| 290,129     | 0           | 0            | 0            | IG Charges for Services                            | 5,125,000     | 0             | 0            |
| 295,629     | 4,871       | 0            | 0            |  | 5,125,000     | 0             | 0            |
|             |             |              |              |  |               |               |              |
| 265,632     | 1,024,799   | 0            | 0            | TOTAL INTEREST                                     | 0             | 0             | 0            |
|             |             |              |              | OTHER  |               |               |              |
| 0           | 0           | 0            |              | Fines/Forfeitures                                  | 0             | 0             | 0            |
| 31,967      | 0           | 400,000      |              | Miscellaneous                                      | 775,000       | 0             | 0            |
| 19,814      | 0           | 0            |              | Sales  | 0             | 0             | 0            |
| 51,781      | 0           | 400,000      | 400,000      |  | 775,000       | 0             | 0            |
|             |             |              |              |  |               |               |              |
| 19,900,000  | 108,418,196 | 29,324,743   |              | TOTAL FINANCING SOURCES                            | 0             | 0             | 0            |
| 61,387,568  | 152,228,681 | 213,217,626  | 213,217,626  | FUND TOTAL   | 111,742,337   | 0             | 0            |
|             |             |              | FUND 2500: D | OWNTOWN COURTHOUSE CAPITAL FUND                    |               |               |              |
| FY17 ACTUAL | FY18 ACTUAL | FY19 ADOPTED | FY19 REVISED | EXPENDITURES BY DEPARTMENT                         | FY20 PROPOSED | FY20 APPROVED | FY20 ADOPTED |
| •           | •           | •            |              | COUNTY MANAGEMENT                                  |               |               |              |
| 0           | 6,356       | 77,576       | 77,576       | Personnel  | 55,441        | 0             | 0            |
| 0           | 0           | 3,800        | 3,800        | Materials & Supplies                               | 3,800         | 0             | 0            |
| 0           | 6,356       | 81,376       | 81,376       |  | 59,241        | 0             | 0            |
|             |             |              |              | COUNTY ASSETS                                      |               |               |              |
| 456,877     | 518,605     | 69,608       | 69,608       | Personnel  | 177,051       | 0             | 0            |
| 25,637,253  | 63,993,419  | 213,063,012  | 213,063,012  | Contractual Services                               | 111,498,571   | 0             | 0            |
| 211,027     | 257,132     | 3,630        | 3,630        | Materials & Supplies                               | 7,474         | 0             | 0            |
| 9,143,648   | -44         | 0            | 0            | Capital Outlay                                     | 0             | 0             | 0            |
| 1,082,948   | 0           | 0            | 0            | Debt Service                                       | 0             | 0             | 0            |
| 36,531,753  | 64,769,113  | 213,136,250  | 213,136,250  |  | 111,683,096   | 0             | 0            |
|             |             |              |              | UNAPPROPRIATED BALANCE                             |               |               |              |
| 24,855,815  | 87,453,213  | 0            | 0            | UNAPPROPRIATED BALANCE                             | 0             | 0             | 0            |
| 24,855,815  | 87,453,213  | 0            | 0            |  | 0             | 0             | 0            |
| 61,387,568  | 152,228,681 | 213,217,626  | 213,217,626  | FUND TOTAL   | 111,742,337   | 0             | 0            |

|             | FUND 2500: DOWNTOWN COURTHOUSE CAPITAL FUND |              |              |   |               |               |              |  |  |  |  |  |
|-------------|---|--------------|--------------|---|---------------|---------------|--------------|--|--|--|--|--|
| FY17 ACTUAL | FY18 ACTUAL                                 | FY19 ADOPTED | FY19 REVISED | REVENUE DETAIL                                  | FY20 PROPOSED | FY20 APPROVED | FY20 ADOPTED |  |  |  |  |  |
| •           | OVERALL COUNTY                              |              |              |   |               |               |              |  |  |  |  |  |
| 33,414,664  | 24,855,815                                  | 0            | 0            | 50000 - Beginning Working Capital               | 0             | 0             | 0            |  |  |  |  |  |
| 265,632     | 1,024,799                                   | 0            | 0            | 50270 - Interest Earnings                       | 0             | 0             | 0            |  |  |  |  |  |
| 33,680,296  | 25,880,614                                  | 0            | 0            |   | 0             | 0             | 0            |  |  |  |  |  |
|             |   |              |              | COUNTY ASSETS                                   |               |               |              |  |  |  |  |  |
| 0           | 0   | 90,892,883   | 90,892,883   | 50000 - Beginning Working Capital               | 68,000,000    | 0             | 0            |  |  |  |  |  |
| 7,459,862   | 17,925,000                                  | 92,600,000   | 92,600,000   | 50180 - Intergovernmental, Direct State         | 37,842,337    | 0             | 0            |  |  |  |  |  |
| 0           | 0   | 400,000      | 400,000      | 50215 - CAP-Other Prog                          | 400,000       | 0             | 0            |  |  |  |  |  |
| 290,129     | 0   | 0            | 0            | 50236 - Charges for Services, Intergovernmental | 5,125,000     | 0             | 0            |  |  |  |  |  |
| 5,500       | 4,871                                       | 0            | 0            | 50240 - Property and Space Rentals              | 0             | 0             | 0            |  |  |  |  |  |
| 19,814      | 0   | 0            | 0            | 50250 - Sales to the Public                     | 0             | 0             | 0            |  |  |  |  |  |
| 0           | 0   | 0            | 0            | 50280 - Fines and Forfeitures                   | 0             | 0             | 0            |  |  |  |  |  |
| 19,900,000  | 18,000,000                                  | 16,826,830   | 16,826,830   | 50320 - Cash Transfers In                       | 0             | 0             | 0            |  |  |  |  |  |
| 0           | 83,185,000                                  | 12,497,913   | 12,497,913   | 50330 - Proceeds from New Debt Issuance         | 0             | 0             | 0            |  |  |  |  |  |
| 0           | 7,233,196                                   | 0            | 0            | 50335 - Premium on LT Debt                      | 0             | 0             | 0            |  |  |  |  |  |
| 31,967      | 0   | 0            | 0            | 50360 - Miscellaneous Revenue                   | 375,000       | 0             | 0            |  |  |  |  |  |
| 27,707,272  | 126,348,067                                 | 213,217,626  | 213,217,626  |   | 111,742,337   | 0             | 0            |  |  |  |  |  |
| 61,387,568  | 152,228,681                                 | 213,217,626  | 213,217,626  | FUND TOTAL                                      | 111,742,337   | 0             | 0            |  |  |  |  |  |

## **FUND 2503: ASSET REPLACEMENT REVOLVING FUND**

| FY17 ACTUAL | FY18 ACTUAL | FY19 ADOPTED | FY19 REVISED | REVENUE BY CATEGORY AND CLASS                                      | FY20 PROPOSED    | FY20 APPROVED | FY20 ADOPTED |
|-------------|-------------|--------------|--------------|--|------------------|---------------|--------------|
| 411,759     | 75,001      | 111,102      | 111,102      | TOTAL BEGINNING WORKING CAPITAL                                    | 120,471          | 0             | 0            |
| 3,241       | 1,121       | 9,037        | 9,037        | TOTAL INTEREST  OTHER  | 7,200            | 0             | 0            |
| 0           | 0           | 0            | 0            | Service Reimbursements   | 0                | 0             | 0            |
| 0           | 0           | 0            | 0            |  | 0                | 0             | 0            |
| 35,000      | 35,351      | 0            | 0            | TOTAL FINANCING SOURCES  | 0                | 0             | 0            |
| 450,001     | 111,472     | 120,139      | 120,139      | FUND TOTAL   | 127,671          | 0             | 0            |
|             |             |              | FUND 2503:   | ASSET REPLACEMENT REVOLVING FUND                                   |                  |               |              |
| FY17 ACTUAL | FY18 ACTUAL | FY19 ADOPTED | FY19 REVISED | EXPENDITURES BY DEPARTMENT   | FY20 PROPOSED    | FY20 APPROVED | FY20 ADOPTED |
|             |             |              |              | COUNTY ASSETS  |                  | •             |              |
| 0           | 0           | 120,139      | 120,139      | Capital Outlay   | 127,671          | 0             | 0            |
| 0           | 0           | 120,139      | 120,139      |  | 127,671          | 0             | 0            |
|             |             |              |              | CASH TRANSFERS TO  |                  |               |              |
| 375,000     | 0           | 0            | 0            | External Loans Remittances   | 0                | 0             | 0            |
| 375,000     | 0           | 0            | 0            |  | 0                | 0             | 0            |
|             |             |              |              | UNAPPROPRIATED BALANCE   |                  |               |              |
| 75,001      | 111,472     | 0            | 0            | UNAPPROPRIATED BALANCE   | 0                | 0             | 0            |
| 75,001      | 111,472     | 0            | 0            |  | 0                | 0             | 0            |
| 450,001     | 111,472     | 120,139      | 120,139      | FUND TOTAL   | 127,671          | 0             | 0            |
|             |             |              | FUND 2503    | : ASSET REPLACEMENT REVOLVING FUND                                 |                  |               |              |
| FY17 ACTUAL | FY18 ACTUAL | FY19 ADOPTED | FY19 REVISED | REVENUE DETAIL   | FY20 PROPOSED    | FY20 APPROVED | FY20 ADOPTED |
|             | •           | •            | •            | OVERALL COUNTY   | •                | •             | •            |
| 411,759     | 75,001      | 0            |              | 0 50000 - Beginning Working Capital                                | 0                | 0             | 0            |
| 2,890       | 1,121       | 0            |              | 0 50270 - Interest Earnings  | 0                | 0             | 0            |
| 0           | 0           | 0            |              | 0 50328 - External Loans Proceeds                                  | 0                | 0             | 0            |
| 0           | l           |              | •            | 0 50370 - Dept Indirect Rev  | 0                | 0             | 0            |
| 414,650     | 76,121      | 0            | )            | O COUNTY ASSETS  | 0                | 0             | 0            |
|             | I ^         | 144 403      | 111 10       |  | 420.474          | 1 ^           | I ^          |
| 351         |             | 1            | 1            | 2 50000 - Beginning Working Capital<br>7 50270 - Interest Earnings | 120,471<br>7,200 | 1             | 1            |
| 331         | ı           | I 3,037      | I 3,03       | / Jozzo - Iliterest Larrings                                       | I ,,200          | 'I            | 0            |

|             | FUND 2503: ASSET REPLACEMENT REVOLVING FUND |              |              |                           |               |               |              |  |  |  |
|-------------|---|--------------|--------------|---------------------------|---------------|---------------|--------------|--|--|--|
| FY17 ACTUAL | FY18 ACTUAL                                 | FY19 ADOPTED | FY19 REVISED | REVENUE DETAIL            | FY20 PROPOSED | FY20 APPROVED | FY20 ADOPTED |  |  |  |
| 35,000      | 35,351                                      | 0            | 0            | 50320 - Cash Transfers In | 0             | 0             | 0            |  |  |  |
| 35,351      | 35,351                                      | 120,139      | 120,139      |                           | 127,671       | 0             | 0            |  |  |  |
| 450,001     | 111,472                                     | 120,139      | 120,139      | FUND TOTAL                | 127,671       | 0             | 0            |  |  |  |

# **FUND 2504: FINANCED PROJECTS FUND**

| FY17 ACTUAL | FY18 ACTUAL | FY19 ADOPTED | FY19 REVISED | REVENUE BY CATEGORY AND CLASS       | FY20 PROPOSED | FY20 APPROVED | FY20 ADOPTED |
|-------------|-------------|--------------|--------------|-------------------------------------|---------------|---------------|--------------|
| 4 242 726   | 4 025 540   | 2 042 250    | 2 042 250    | TOTAL DECIMANNO WORKING CARITAL     | 4 200 200     |               |              |
| 4,313,736   | 4,026,618   | 2,043,268    | 2,043,268    | TOTAL BEGINNING WORKING CAPITAL     | 1,386,360     | 0             | 0            |
| 35,061      | 48,666      | 0            | 0            | TOTAL INTEREST                      | 0             | 0             | 0            |
| 4,348,798   | 4,075,284   | 2,043,268    | 2,043,268    | FUND TOTAL                          | 1,386,360     | 0             | 0            |
|             |             |              | FUND         | 2504: FINANCED PROJECTS FUND        |               |               |              |
| FY17 ACTUAL | FY18 ACTUAL | FY19 ADOPTED | FY19 REVISED | EXPENDITURES BY DEPARTMENT          | FY20 PROPOSED | FY20 APPROVED | FY20 ADOPTED |
|             | •           | •            |              | COUNTY MANAGEMENT                   | -             | ,             |              |
| 150,315     | 0           | 220,531      | 220,531      | Personnel                           | 0             | 0             | 0            |
| 157,238     | 1,335,069   | 1,822,737    | 1,822,737    | Contractual Services                | 1,386,360     | 0             | 0            |
| 14,627      | 336,423     | 0            | 0            | Materials & Supplies                | 0             | 0             | 0            |
| 322,179     | 1,671,492   | 2,043,268    | 2,043,268    |                                     | 1,386,360     | 0             | 0            |
|             |             |              |              | COUNTY ASSETS                       |               |               |              |
| 0           | 0           | 0            | 0            | Materials & Supplies                | 0             | 0             | 0            |
| 0           | 0           | 0            | 0            |                                     | 0             | 0             | 0            |
|             |             |              |              | UNAPPROPRIATED BALANCE              |               |               |              |
| 4,026,618   | 2,403,792   | 0            | 0            | UNAPPROPRIATED BALANCE              | 0             | 0             | 0            |
| 4,026,618   | 2,403,792   | 0            | 0            |                                     | 0             | 0             | 0            |
| 4,348,798   | 4,075,284   | 2,043,268    | 2,043,268    | FUND TOTAL                          | 1,386,360     | 0             | 0            |
|             |             |              | FUNI         | 2504: FINANCED PROJECTS FUND        |               |               |              |
| FY17 ACTUAL | FY18 ACTUAL | FY19 ADOPTED | FY19 REVISED | REVENUE DETAIL                      | FY20 PROPOSED | FY20 APPROVED | FY20 ADOPTED |
|             |             | •            | •            | OVERALL COUNTY                      |               | •             | •            |
| 563,017     | 0           | 0            |              | 0 50000 - Beginning Working Capital | (             | 0             |              |
| 35,061      | 48,666      | 0            |              | 0 50270 - Interest Earnings         |               | 0             |              |
| 598,078     | 48,666      | 0            |              | 0                                   | (             | 0             | )            |
|             |             |              |              | COUNTY MANAGEMENT                   |               |               |              |
| 3,750,719   | 4,026,618   | 2,043,268    | 2,043,26     | 8 50000 - Beginning Working Capital | 1,386,360     | 0             |              |
| 3,750,719   | 4,026,618   | 2,043,268    | 2,043,26     | 8                                   | 1,386,360     | 0             | )            |
| 4,348,798   | 4,075,284   | 2,043,268    | 2,043,26     | 8 FUND TOTAL                        | 1,386,360     | 0             | (            |

#### **FUND 2506: LIBRARY CAPITAL CONSTRUCTION FUND**

| FY17 ACTUAL | FY18 ACTUAL | FY19 ADOPTED | FY19 REVISED                          | REVENUE BY CATEGORY AND CLASS            | FY20 PROPOSED | FY20 APPROVED | FY20 ADOPTED |
|-------------|-------------|--------------|---------------------------------------|--|---------------|---------------|--------------|
| I           | I           | 1            |                                       |  |               | I             |              |
| 2,262,269   | 2,466,733   | 2,580,315    | 2,580,315                             | TOTAL BEGINNING WORKING CAPITAL          | 2,700,000     | 0             | 0            |
| 20.447      | 24.070      | •            | 0                                     | TOTAL INTEREST                           | •             | •             | 0            |
| 20,447      | 34,078      | 0            |                                       | TOTAL INTEREST                           | 0             | 0             | 0            |
| 1,238,163   | 1,356,275   | 1,457,122    |                                       | OTHER Service Reimbursements             | 2,632,881     | 0             | 0            |
| 1,238,163   | 1,356,275   | 1,457,122    | 1,457,122                             | Service relitionisements                 | 2,632,881     | <u>o</u>      | 0            |
|             |             |              |                                       | ELIND TOTAL                              |               | 0             | 0            |
| 3,520,879   | 3,857,086   | 4,037,437    | 4,037,437                             | FUND TOTAL                               | 5,332,881     |               |              |
|             |             |              | FUND 2506: L                          | IBRARY CAPITAL CONSTRUCTION FUND         |               |               |              |
| FY17 ACTUAL | FY18 ACTUAL | FY19 ADOPTED | FY19 REVISED                          | EXPENDITURES BY DEPARTMENT               | FY20 PROPOSED | FY20 APPROVED | FY20 ADOPTED |
| •           | •           | •            |                                       | COUNTY ASSETS                            |               | •             |              |
| 160,111     | 278,576     | 0            | 0                                     | Personnel                                | 0             | 0             | 0            |
| 399,889     | 473,943     | 4,037,437    | 4,037,437                             | Contractual Services                     | 5,332,881     | 0             | 0            |
| 486,103     | 335,328     | 0            | 0                                     | Materials & Supplies                     | 0             | 0             | 0            |
| 8,042       | 8,518       | 0            | 0                                     | Capital Outlay                           | 0             | 0             | 0            |
| 1,054,146   | 1,096,365   | 4,037,437    | 4,037,437                             |  | 5,332,881     | 0             | 0            |
|             |             |              |                                       | UNAPPROPRIATED BALANCE                   |               |               |              |
| 2,466,733   | 2,760,722   | 0            | 0                                     | UNAPPROPRIATED BALANCE                   | 0             | 0             | 0            |
| 2,466,733   | 2,760,722   | 0            | 0                                     |  | 0             | 0             | 0            |
| 3,520,879   | 3,857,086   | 4,037,437    | 4,037,437                             | FUND TOTAL                               | 5,332,881     | 0             | 0            |
|             |             |              | FUND 2506:                            | LIBRARY CAPITAL CONSTRUCTION FUND        |               |               |              |
| FY17 ACTUAL | FY18 ACTUAL | FY19 ADOPTED | FY19 REVISED                          | REVENUE DETAIL                           | FY20 PROPOSED | FY20 APPROVED | FY20 ADOPTED |
|             |             |              | <b>.</b>                              | OVERALL COUNTY                           |               | 1             |              |
| 20,447      | 34,078      | 0            | 0                                     | 50270 - Interest Earnings                |               | 0             | C            |
| 20,447      | 34,078      | •            |                                       | ·  | ·             | ) 0           | •            |
|             |             |              |                                       | COUNTY ASSETS                            |               |               |              |
| 2,262,269   | 2,466,733   | 2,580,315    | 2.580.315                             | 50000 - Beginning Working Capital        | 2,700,000     | 0             |              |
| 1,238,163   | 1,356,275   |              |                                       | 2 50310 - Internal Service Reimbursement | 2,632,881     | 1             |              |
| 3,500,432   | 3,823,008   |              | · · · · · · · · · · · · · · · · · · · |  | 5,332,881     |               |              |
| 3,520,879   | 3,857,086   | 4,037,437    | 4,037,437                             | FUND TOTAL                               | 5,332,881     | . 0           | O            |
|             |             |              |                                       |  |               |               |              |

#### **FUND 2507: CAPITAL IMPROVEMENT FUND**

|             |                |                | 10112        | 3071 6711 11712 11711 116 7 2 1712 171 1 6 17 2 |                  |               |              |
|-------------|----------------|----------------|--------------|---|------------------|---------------|--------------|
| FY17 ACTUAL | FY18 ACTUAL    | FY19 ADOPTED   | FY19 REVISED | REVENUE BY CATEGORY AND CLASS                   | FY20 PROPOSED    | FY20 APPROVED | FY20 ADOPTED |
| 7,116,624   | 6,022,793      | 19 140 407     | 10 140 407   | TOTAL BEGINNING WORKING CAPITAL                 | 24 592 521       | 0             | 0            |
| 7,110,024   | 0,022,793      | 18,149,407     | 10,149,407   |   | 24,583,521       | U             |              |
| 127 201     | 145.001        | 1 220 020      | 1 220 020    | SERVICE CHARGES                                 | 220,000          | 0             | 0            |
| 137,381     | 145,991<br>0   | 1,239,038<br>0 |              | IG Charges for Services                         | 229,000<br>4,799 | 0             | 0            |
| 127 201     |                |                |              | Services Charges                                |                  | <b>0</b>      | 0            |
| 137,381     | 145,991        | 1,239,038      | 1,239,038    |   | 233,799          | U             | ·            |
| 51,944      | 169,178        | 30,000         | 30,000       | TOTAL INTEREST                                  | 0                | 0             | C            |
| 31,344      | 103,178        | 30,000         | 30,000       | OTHER   | Ū                | Ū             | •            |
| 0.800       | F 726          | ٥              | 0            | Dividends/Refunds                               |                  | 0             |              |
| 9,800       | 5,726<br>1,144 | 0              |              | Miscellaneous                                   | 0                | 0             | 0            |
| 3,993,054   | 4,902,105      | 4,897,681      |              | Service Reimbursements                          | 4,898,969        | 0             | 0            |
|             |                |                |              | Service reinibursements                         |                  | <u> </u>      | 0            |
| 4,002,853   | 4,908,975      | 4,897,681      | 4,897,681    |   | 4,898,969        | U             | U            |
| 7,400,088   | 9,548,255      | 2,273,092      | 2 273 092    | TOTAL FINANCING SOURCES                         | 313,973          | 0             | 0            |
| 18,708,891  | 20,795,193     | 26,589,218     |              | FUND TOTAL                                      | 30,030,262       | 0             | 0            |
|             |                |                |              | 507: CAPITAL IMPROVEMENT FUND                   | , ,              |               |              |
|             |                |                |              |   |                  |               |              |
| FY17 ACTUAL | FY18 ACTUAL    | FY19 ADOPTED   | FY19 REVISED | EXPENDITURES BY DEPARTMENT                      | FY20 PROPOSED    | FY20 APPROVED | FY20 ADOPTED |
|             |                |                |              | COUNTY ASSETS                                   |                  |               |              |
| 590,788     | 642,733        | 694,999        | 695,000      | Personnel                                       | 669,433          | 0             | 0            |
| 2,928,470   | 1,714,178      | 21,928,369     | 22,070,237   | Contractual Services                            | 29,055,347       | 0             | 0            |
| 2,111,742   | 1,475,061      | 3,965,850      | 3,823,981    | Materials & Supplies                            | 305,482          | 0             | 0            |
| 4,663,974   | 166,020        | 0              | 0            | Capital Outlay                                  | 0                | 0             | 0            |
| 357         | 1,238          | 0              | 0            | Debt Service                                    | 0                | 0             | 0            |
| 10,295,332  | 3,999,231      | 26,589,218     | 26,589,218   |   | 30,030,262       | 0             | 0            |
|             |                |                |              | CASH TRANSFERS TO                               |                  |               |              |
| 0           | 0              | 0              | 0            | Cash Transfers Out                              | 0                | 0             | 0            |
| 2,390,766   | 0              | 0              | 0            | Hansen Building Replacement Fund                | 0                | 0             | 0            |
| 2,390,766   | 0              | 0              | 0            |   | 0                | 0             | 0            |
|             |                |                |              | UNAPPROPRIATED BALANCE                          |                  |               |              |
| 6,022,793   | 16,795,962     | 0              | 0            | UNAPPROPRIATED BALANCE                          | 0                | 0             | 0            |
| 6,022,793   | 16,795,962     | 0              | 0            | •   | 0                | 0             | 0            |
| 18,708,891  | 20,795,193     | 26,589,218     | 26,589,218   | FUND TOTAL                                      | 30,030,262       | 0             | 0            |
|             |                |                |              |   |                  |               |              |

|             | FUND 2507: CAPITAL IMPROVEMENT FUND |              |              |   |               |               |              |  |  |  |  |  |  |
|-------------|-------------------------------------|--------------|--------------|---|---------------|---------------|--------------|--|--|--|--|--|--|
| FY17 ACTUAL | FY18 ACTUAL                         | FY19 ADOPTED | FY19 REVISED | REVENUE DETAIL                                  | FY20 PROPOSED | FY20 APPROVED | FY20 ADOPTED |  |  |  |  |  |  |
| •           | OVERALL COUNTY                      |              |              |   |               |               |              |  |  |  |  |  |  |
| 51,944      | 169,178                             | 0            | 0            | 50270 - Interest Earnings                       | 0             | 0             | (            |  |  |  |  |  |  |
| 51,944      | 169,178                             | 0            | 0            |   | 0             | 0             | (            |  |  |  |  |  |  |
|             |                                     |              |              | COUNTY ASSETS                                   |               |               |              |  |  |  |  |  |  |
| 7,116,624   | 6,022,793                           | 18,149,407   | 18,149,407   | 50000 - Beginning Working Capital               | 24,583,521    | 0             | (            |  |  |  |  |  |  |
| 0           | 0                                   | 0            | 0            | 50215 - CAP-Other Prog                          | 0             | 0             | (            |  |  |  |  |  |  |
| 0           | 0                                   | 0            | 0            | 50235 - Charges for Services                    | 4,799         | 0             | (            |  |  |  |  |  |  |
| 137,381     | 145,991                             | 1,239,038    | 1,239,038    | 50236 - Charges for Services, Intergovernmental | 229,000       | 0             | (            |  |  |  |  |  |  |
| 0           | 0                                   | 30,000       | 30,000       | 50270 - Interest Earnings                       | 0             | 0             | (            |  |  |  |  |  |  |
| 9,800       | 5,726                               | 0            | 0            | 50290 - Dividends & Rebates                     | 0             | 0             | (            |  |  |  |  |  |  |
| 3,993,054   | 4,902,105                           | 4,897,681    | 4,897,681    | 50310 - Internal Service Reimbursement          | 4,898,969     | 0             | (            |  |  |  |  |  |  |
| 7,400,088   | 4,018,674                           | 2,273,092    | 2,273,092    | 50320 - Cash Transfers In                       | 313,973       | 0             | (            |  |  |  |  |  |  |
| 0           | 4,965,000                           | 0            | 0            | 50330 - Proceeds from New Debt Issuance         | 0             | 0             | C            |  |  |  |  |  |  |
| 0           | 564,581                             | 0            | 0            | 50335 - Premium on LT Debt                      | 0             | 0             | C            |  |  |  |  |  |  |
| 0           | 1,144                               | 0            | 0            | 50360 - Miscellaneous Revenue                   | 0             | 0             | (            |  |  |  |  |  |  |
| 18,656,947  | 20,626,015                          | 26,589,218   | 26,589,218   |   | 30,030,262    | 0             | (            |  |  |  |  |  |  |
| 18,708,891  | 20,795,193                          | 26,589,218   | 26,589,218   | FUND TOTAL                                      | 30,030,262    | 0             | C            |  |  |  |  |  |  |

#### **FUND 2508: INFORMATION TECHNOLOGY CAPITAL FUND**

| FY17 ACTUAL | FY18 ACTUAL | FY19 ADOPTED | FY19 REVISED  | REVENUE BY CATEGORY AND CLASS      | FY20 PROPOSED | FY20 APPROVED | FY20 ADOPTED |
|-------------|-------------|--------------|---------------|------------------------------------|---------------|---------------|--------------|
|             | 3,450,125   | 2,437,021    | 2 427 021     | TOTAL BEGINNING WORKING CAPITAL    | 2,373,765     | 0             | 0            |
| 0           | 3,430,123   | 2,437,021    | 2,437,021     | SERVICE CHARGES                    | 2,373,763     | Ū             | U            |
| 0           | 0           | 0            | 0             | Facilities Management              | 0             | 0             | 0            |
| 0           | 0           | 0            | 0             | -                                  | 0             | 0             | 0            |
|             |             |              |               |                                    |               |               |              |
| 33,370      | 33,048      | 0            | 0             | TOTAL INTEREST                     | 0             | 0             | 0            |
|             |             |              |               | OTHER                              |               |               |              |
| 30          | 0           | 0            | 0             | Miscellaneous                      | 0             | 0             | 0            |
| 30          | 0           | 0            | 0             |                                    | 0             | 0             | 0            |
| 6,775,319   | 300,000     | 300,000      | 200 000       | TOTAL FINANCING SOURCES            | 3,468,020     | 0             | 0            |
| 6,808,719   |             |              |               |                                    |               | 0             | 0            |
| 0,808,713   | 3,783,174   | 2,737,021    |               | FUND TOTAL                         | 5,841,785     |               |              |
|             |             | _            | FUND 2508: IN | FORMATION TECHNOLOGY CAPITAL FUND  |               |               |              |
| FY17 ACTUAL | FY18 ACTUAL | FY19 ADOPTED | FY19 REVISED  | EXPENDITURES BY DEPARTMENT         | FY20 PROPOSED | FY20 APPROVED | FY20 ADOPTED |
|             | -           | _            |               | COUNTY ASSETS                      |               | -             |              |
| 585,207     | 12,820      | 178,128      | 178,128       | Personnel                          | 194,896       | 0             | 0            |
| 1,325,652   | 333,000     | 2,366,195    | 2,366,195     | Contractual Services               | 5,646,889     | 0             | 0            |
| 1,212,807   | 616,387     | 0            |               | Materials & Supplies               | 0             | 0             | 0            |
| 234,928     | 113,107     | 0            | 0             | Capital Outlay                     | 0             | 0             | 0            |
| 3,358,594   | 1,075,314   | 2,544,323    | 2,544,323     |                                    | 5,841,785     | 0             | 0            |
|             |             |              |               | CONTINGENCY                        |               |               |              |
| 0           | 0           | 192,698      | 192,698       | CONTINGENCY                        | 0             | 0             | 0            |
| 0           | 0           | 192,698      | 192,698       |                                    | 0             | 0             | 0            |
|             |             |              |               | UNAPPROPRIATED BALANCE             |               |               |              |
| 3,450,125   | 2,707,860   | 0            | 0             | UNAPPROPRIATED BALANCE             | 0             | 0             | 0            |
| 3,450,125   | 2,707,860   | 0            | 0             |                                    | 0             | 0             | 0            |
| 6,808,719   | 3,783,174   | 2,737,021    | 2,737,021     | FUND TOTAL                         | 5,841,785     | 0             | 0            |
|             |             |              | FUND 2508: II | NFORMATION TECHNOLOGY CAPITAL FUND |               |               |              |
| FY17 ACTUAL | FY18 ACTUAL | FY19 ADOPTED | FY19 REVISED  | REVENUE DETAIL                     | FY20 PROPOSED | FY20 APPROVED | FY20 ADOPTED |
|             | 1           | 1            |               | OVERALL COUNTY                     |               | 1             | 1            |
| 33,370      | 41,746      | 0            |               | 0 50270 - Interest Earnings        | 0             | 0             | 0            |
| 33,370      | 41,746      | 0            | )             | 0                                  | 0             | 0             | 0            |

|             | FUND 2508: INFORMATION TECHNOLOGY CAPITAL FUND |              |              |                                    |               |               |              |  |  |  |  |
|-------------|--|--------------|--------------|------------------------------------|---------------|---------------|--------------|--|--|--|--|
| FY17 ACTUAL | FY18 ACTUAL                                    | FY19 ADOPTED | FY19 REVISED | REVENUE DETAIL                     | FY20 PROPOSED | FY20 APPROVED | FY20 ADOPTED |  |  |  |  |
| •           | COUNTY ASSETS                                  |              |              |                                    |               |               |              |  |  |  |  |
| 0           | 3,450,125                                      | 2,437,021    | 2,437,021    | 50000 - Beginning Working Capital  | 2,373,765     | 0             | C            |  |  |  |  |
| 0           | 0  | 0            | 0            | 50240 - Property and Space Rentals | 0             | 0             | 0            |  |  |  |  |
| 0           | -8,697   | 0            | 0            | 50270 - Interest Earnings          | 0             | 0             | 0            |  |  |  |  |
| 6,775,319   | 300,000  | 300,000      | 300,000      | 50320 - Cash Transfers In          | 3,468,020     | 0             | 0            |  |  |  |  |
| 30          | 0  | 0            | 0            | 50360 - Miscellaneous Revenue      | 0             | 0             | 0            |  |  |  |  |
| 6,775,349   | 3,741,428                                      | 2,737,021    | 2,737,021    |                                    | 5,841,785     | 0             | 0            |  |  |  |  |
| 6,808,719   | 3,783,174                                      | 2,737,021    | 2,737,021    | FUND TOTAL                         | 5,841,785     | 0             | 0            |  |  |  |  |

#### **FUND 2509: ASSET PRESERVATION FUND**

| İ   | i   | i   |  |  |   | i                               |                       |
|---|---|---|--|--|---|---------------------------------|-----------------------|
| FY17 ACTUAL   | FY18 ACTUAL   | FY19 ADOPTED  | FY19 REVISED   | REVENUE BY CATEGORY AND CLASS  | FY20 PROPOSED   | FY20 APPROVED                   | FY20 ADOPTED          |
| 10,715,866  | 9,506,785   | 8,363,343   | 8,363,343  | TOTAL BEGINNING WORKING CAPITAL  | 11,800,000  | 0                               | 0                     |
|   |   |   |  | SERVICE CHARGES  |   |                                 |                       |
| 0   | 0   | 16  | 16   | IG Charges for Services  | 0   | 0                               | 0                     |
| 0   | 0   | 0   | 0  | Services Charges   | 170   | 0                               | 0                     |
| 0   | 0   | 16  | 16   |  | 170   | 0                               | 0                     |
| 91,095  | 130,359   | 30,000  | 30,000   | TOTAL INTEREST   | 0   | 0                               | 0                     |
|   |   |   |  | OTHER  |   |                                 |                       |
| 0   | 97,965  | 0   | 0  | Dividends/Refunds  | 0   | 0                               | 0                     |
| 1,000   | 0   | 0   | 0  | Miscellaneous  | 0   | 0                               | 0                     |
| 3,754,057   | 4,184,218   | 4,615,884   | 4,615,884  | Service Reimbursements   | 5,649,692   | 0                               | 0                     |
| 3,755,057   | 4,282,183   | 4,615,884   | 4,615,884  |  | 5,649,692   | 0                               | 0                     |
| 260,604   | 231,757   | 244,504   | 244.504  | TOTAL FINANCING SOURCES  | 193,838   | 0                               | 0                     |
| 14,822,622  | 14,151,085  | 13,253,747  | ·  | FUND TOTAL   | 17,643,700  | 0                               | 0                     |
| ,- ,-   | , - ,   |   |  |  | ,,,,,,,   |                                 |                       |
|   |   | [   |  | 2509: ASSET PRESERVATION FUND  |   | I                               |                       |
| FY17 ACTUAL   | FY18 ACTUAL   | FY19 ADOPTED  | FY19 REVISED   | EXPENDITURES BY DEPARTMENT   | FY20 PROPOSED   | FY20 APPROVED                   | FY20 ADOPTED          |
|   |   |   |  | COUNTY ASSETS  |   |                                 |                       |
|   |   |   |  | T  |   |                                 |                       |
| 650,792   | 837,793   | 686,116   | ,  | Personnel  | 778,823   | 0                               | 0                     |
| 1,680,767   | 2,201,995   | 12,475,522  | 12,475,521   | Personnel<br>Contractual Services  | 16,559,395  | 0                               | 0                     |
| 1,680,767<br>2,533,803  | 2,201,995<br>1,461,169  | 12,475,522<br>92,109  | 12,475,521<br>92,109   | Personnel<br>Contractual Services<br>Materials & Supplies  | 16,559,395<br>305,482                                       | 0                               | 0                     |
| 1,680,767<br>2,533,803<br>450,475   | 2,201,995<br>1,461,169<br>10,550  | 12,475,522<br>92,109<br>0   | 12,475,521<br>92,109<br>0  | Personnel Contractual Services Materials & Supplies Capital Outlay   | 16,559,395<br>305,482<br>0                                  | 0<br>0<br>0                     | 0<br>0<br>0           |
| 1,680,767<br>2,533,803  | 2,201,995<br>1,461,169  | 12,475,522<br>92,109  | 12,475,521<br>92,109   | Personnel Contractual Services Materials & Supplies Capital Outlay   | 16,559,395<br>305,482                                       | 0                               | 0                     |
| 1,680,767<br>2,533,803<br>450,475<br><b>5,315,837</b>   | 2,201,995<br>1,461,169<br>10,550<br><b>4,511,506</b>  | 12,475,522<br>92,109<br>0<br>13,253,747   | 12,475,521<br>92,109<br>0<br>13,253,747                            | Personnel Contractual Services Materials & Supplies Capital Outlay UNAPPROPRIATED BALANCE  | 16,559,395<br>305,482<br>0<br>17,643,700                    | 0<br>0<br>0                     | 0<br>0<br>0<br>0      |
| 1,680,767<br>2,533,803<br>450,475<br><b>5,315,837</b><br>9,506,785  | 2,201,995<br>1,461,169<br>10,550<br><b>4,511,506</b><br>9,639,578                                   | 12,475,522<br>92,109<br>0<br><b>13,253,747</b>                                  | 12,475,521<br>92,109<br>0<br><b>13,253,747</b>                     | Personnel Contractual Services Materials & Supplies Capital Outlay  UNAPPROPRIATED BALANCE UNAPPROPRIATED BALANCE  | 16,559,395<br>305,482<br>0<br>17,643,700                    | 0<br>0<br>0<br>0                | 0<br>0<br>0           |
| 1,680,767<br>2,533,803<br>450,475<br><b>5,315,837</b>   | 2,201,995<br>1,461,169<br>10,550<br><b>4,511,506</b>  | 12,475,522<br>92,109<br>0<br>13,253,747   | 12,475,521<br>92,109<br>0<br>13,253,747                            | Personnel Contractual Services Materials & Supplies Capital Outlay  UNAPPROPRIATED BALANCE UNAPPROPRIATED BALANCE  | 16,559,395<br>305,482<br>0<br>17,643,700                    | 0<br>0<br>0                     | 0<br>0<br>0<br>0      |
| 1,680,767<br>2,533,803<br>450,475<br><b>5,315,837</b><br>9,506,785  | 2,201,995<br>1,461,169<br>10,550<br><b>4,511,506</b><br>9,639,578                                   | 12,475,522<br>92,109<br>0<br><b>13,253,747</b>                                  | 12,475,521<br>92,109<br>0<br>13,253,747                            | Personnel Contractual Services Materials & Supplies Capital Outlay  UNAPPROPRIATED BALANCE UNAPPROPRIATED BALANCE  | 16,559,395<br>305,482<br>0<br>17,643,700                    | 0<br>0<br>0<br>0                | 0<br>0<br>0<br>0      |
| 1,680,767<br>2,533,803<br>450,475<br><b>5,315,837</b><br>9,506,785<br><b>9,506,785</b>                      | 2,201,995<br>1,461,169<br>10,550<br><b>4,511,506</b><br>9,639,578<br><b>9,639,578</b>               | 12,475,522<br>92,109<br>0<br>13,253,747   | 12,475,521<br>92,109<br>0<br>13,253,747<br>0<br>13,253,747         | Personnel Contractual Services Materials & Supplies Capital Outlay  UNAPPROPRIATED BALANCE UNAPPROPRIATED BALANCE  | 16,559,395<br>305,482<br>0<br>17,643,700                    | 0<br>0<br>0<br>0                | 0<br>0<br>0<br>0      |
| 1,680,767<br>2,533,803<br>450,475<br><b>5,315,837</b><br>9,506,785<br><b>9,506,785</b>                      | 2,201,995<br>1,461,169<br>10,550<br><b>4,511,506</b><br>9,639,578<br><b>9,639,578</b>               | 12,475,522<br>92,109<br>0<br>13,253,747   | 12,475,521<br>92,109<br>0<br>13,253,747<br>0<br>0                  | Personnel Contractual Services Materials & Supplies Capital Outlay  UNAPPROPRIATED BALANCE UNAPPROPRIATED BALANCE  FUND TOTAL  | 16,559,395<br>305,482<br>0<br>17,643,700                    | 0<br>0<br>0<br>0                | 0<br>0<br>0<br>0      |
| 1,680,767<br>2,533,803<br>450,475<br><b>5,315,837</b><br>9,506,785<br><b>9,506,785</b><br><b>14,822,622</b> | 2,201,995<br>1,461,169<br>10,550<br><b>4,511,506</b><br>9,639,578<br><b>9,639,578</b><br>14,151,085 | 12,475,522<br>92,109<br>0<br>13,253,747<br>0<br>0<br>13,253,747                 | 12,475,521<br>92,109<br>0<br>13,253,747<br>0<br>13,253,747<br>FUND | Personnel Contractual Services Materials & Supplies Capital Outlay  UNAPPROPRIATED BALANCE UNAPPROPRIATED BALANCE  FUND TOTAL 2509: ASSET PRESERVATION FUND                  | 16,559,395<br>305,482<br>0<br>17,643,700<br>0<br>17,643,700 | 0<br>0<br>0                     | 0<br>0<br>0<br>0      |
| 1,680,767<br>2,533,803<br>450,475<br><b>5,315,837</b><br>9,506,785<br><b>9,506,785</b><br><b>14,822,622</b> | 2,201,995<br>1,461,169<br>10,550<br><b>4,511,506</b><br>9,639,578<br>9,639,578<br>14,151,085        | 12,475,522<br>92,109<br>0<br>13,253,747<br>0<br>0<br>13,253,747<br>FY19 ADOPTED | 12,475,521 92,109 0 13,253,747 0 13,253,747 FUNE FY19 REVISED      | Personnel Contractual Services Materials & Supplies Capital Outlay  UNAPPROPRIATED BALANCE UNAPPROPRIATED BALANCE  FUND TOTAL  2509: ASSET PRESERVATION FUND  REVENUE DETAIL | 16,559,395<br>305,482<br>0<br>17,643,700<br>0<br>17,643,700 | 0<br>0<br>0<br>0<br>0<br>0<br>0 | 0<br>0<br>0<br>0<br>0 |

|             | FUND 2509: ASSET PRESERVATION FUND |              |              |   |               |               |              |  |  |  |  |  |
|-------------|------------------------------------|--------------|--------------|---|---------------|---------------|--------------|--|--|--|--|--|
| FY17 ACTUAL | FY18 ACTUAL                        | FY19 ADOPTED | FY19 REVISED | REVENUE DETAIL                                  | FY20 PROPOSED | FY20 APPROVED | FY20 ADOPTED |  |  |  |  |  |
| •           | COUNTY ASSETS                      |              |              |   |               |               |              |  |  |  |  |  |
| 10,715,866  | 9,506,785                          | 8,363,343    | 8,363,343    | 50000 - Beginning Working Capital               | 11,800,000    | 0             | 0            |  |  |  |  |  |
| 0           | 0                                  | 0            | 0            | 50235 - Charges for Services                    | 170           | 0             | C            |  |  |  |  |  |
| 0           | 0                                  | 16           | 16           | 50236 - Charges for Services, Intergovernmental | 0             | 0             | C            |  |  |  |  |  |
| 0           | 0                                  | 30,000       | 30,000       | 50270 - Interest Earnings                       | 0             | 0             | C            |  |  |  |  |  |
| 0           | 97,965                             | 0            | 0            | 50290 - Dividends & Rebates                     | 0             | 0             | C            |  |  |  |  |  |
| 3,754,057   | 4,184,218                          | 4,615,884    | 4,615,884    | 50310 - Internal Service Reimbursement          | 5,649,692     | 0             | C            |  |  |  |  |  |
| 260,604     | 231,757                            | 244,504      | 244,504      | 50320 - Cash Transfers In                       | 193,838       | 0             | C            |  |  |  |  |  |
| 1,000       | 0                                  | 0            | 0            | 50350 - Write Off Revenue                       | 0             | 0             | 0            |  |  |  |  |  |
| 14,731,527  | 14,020,726                         | 13,253,747   | 13,253,747   |   | 17,643,700    | 0             | C            |  |  |  |  |  |
| 14,822,622  | 14,151,085                         | 13,253,747   | 13,253,747   | FUND TOTAL                                      | 17,643,700    | 0             | 0            |  |  |  |  |  |

#### **FUND 2510: HEALTH HEADQUARTERS CAPITAL FUND**

|             |             |              | 10110 20101  | HEALTH HEADQUARTERS CAPITAL FUND |               |               |              |
|-------------|-------------|--------------|--------------|----------------------------------|---------------|---------------|--------------|
| FY17 ACTUAL | FY18 ACTUAL | FY19 ADOPTED | FY19 REVISED | REVENUE BY CATEGORY AND CLASS    | FY20 PROPOSED | FY20 APPROVED | FY20 ADOPTED |
| 11,337,494  | 15,957,859  | 22,303,676   | 22,303,676   | TOTAL BEGINNING WORKING CAPITAL  | 7,500,000     | 0             | 0            |
| 123,214     | 435,408     | 0            | 0            | TOTAL INTEREST                   | 0             | 0             | 0            |
|             |             |              |              | OTHER                            |               |               |              |
| 0           | 35,284      | 0            | 0            | Dividends/Refunds                | 0             | 0             | 0            |
| 16,948,460  | 0           | 9,500,000    | 9,500,000    | Miscellaneous                    | 0             | 0             | 0            |
| 16,948,460  | 35,284      | 9,500,000    | 9,500,000    |                                  | 0             | 0             | 0            |
| 0           | 50,694,563  | 0            | 0            | TOTAL FINANCING SOURCES          | 0             | 0             | 0            |
| 28,409,169  | 67,123,115  | 31,803,676   | 31,803,676   | FUND TOTAL                       | 7,500,000     | 0             | 0            |
|             |             |              | FUND 2510:   | HEALTH HEADQUARTERS CAPITAL FUND |               |               |              |
| FY17 ACTUAL | FY18 ACTUAL | FY19 ADOPTED | FY19 REVISED | EXPENDITURES BY DEPARTMENT       | FY20 PROPOSED | FY20 APPROVED | FY20 ADOPTED |
| •           |             | •            |              | COUNTY MANAGEMENT                |               |               | ,            |
| 0           | 7,953       | 24,497       | 24,497       | Personnel                        | 0             | 0             | 0            |
| 0           | 0           | 1,200        | 1,200        | Materials & Supplies             | 0             | 0             | 0            |
| 0           | 7,953       | 25,697       | 25,697       |                                  | 0             | 0             | 0            |
|             |             |              |              | COUNTY ASSETS                    |               |               |              |
| 286,687     | 365,643     | 72,167       | 72,167       | Personnel                        | 0             | 0             | 0            |
| 12,094,565  | 41,098,754  | 31,584,541   | 31,584,541   | Contractual Services             | 7,500,000     | 0             | 0            |
| 62,015      | 84,637      | 0            | 0            | Materials & Supplies             | 0             | 0             | 0            |
| 8,042       | 54,690      | 0            | 0            | Capital Outlay                   | 0             | 0             | 0            |
| 12,451,310  | 41,603,724  | 31,656,708   | 31,656,708   |                                  | 7,500,000     | 0             | 0            |
|             |             |              |              | CONTINGENCY                      |               |               |              |
| 0           | 0           | 121,271      | 121,271      | CONTINGENCY                      | 0             | 0             | 0            |
| 0           | 0           | 121,271      | 121,271      |                                  | 0             | 0             | 0            |
|             |             |              |              | UNAPPROPRIATED BALANCE           |               |               |              |
| 15,957,859  | 25,511,437  | 0            | 0            | UNAPPROPRIATED BALANCE           | 0             | 0             | 0            |
| 15,957,859  | 25,511,437  | 0            | 0            |                                  | 0             | 0             | 0            |
| 28,409,169  | 67,123,115  | 31,803,676   | 31,803,676   | FUND TOTAL                       | 7,500,000     | 0             | 0            |

|             | FUND 2510: HEALTH HEADQUARTERS CAPITAL FUND |              |              |   |               |               |              |  |  |  |  |  |
|-------------|---|--------------|--------------|---|---------------|---------------|--------------|--|--|--|--|--|
| FY17 ACTUAL | FY18 ACTUAL                                 | FY19 ADOPTED | FY19 REVISED | REVENUE DETAIL                          | FY20 PROPOSED | FY20 APPROVED | FY20 ADOPTED |  |  |  |  |  |
|             | COUNTY ASSETS                               |              |              |   |               |               |              |  |  |  |  |  |
| 11,337,494  | 15,957,859                                  | 22,303,676   | 22,303,676   | 50000 - Beginning Working Capital       | 7,500,000     | 0             | (            |  |  |  |  |  |
| 16,948,460  | 0   | 9,500,000    | 9,500,000    | 50215 - CAP-Other Prog                  | 0             | 0             | (            |  |  |  |  |  |
| 123,214     | 435,408                                     | 0            | 0            | 50270 - Interest Earnings               | 0             | 0             | (            |  |  |  |  |  |
| 0           | 35,284                                      | 0            | 0            | 50290 - Dividends & Rebates             | 0             | 0             | (            |  |  |  |  |  |
| 0           | 7,000,000                                   | 0            | 0            | 50320 - Cash Transfers In               | 0             | 0             | (            |  |  |  |  |  |
| 0           | 39,225,000                                  | 0            | 0            | 50330 - Proceeds from New Debt Issuance | 0             | 0             | (            |  |  |  |  |  |
| 0           | 4,469,563                                   | 0            | 0            | 50335 - Premium on LT Debt              | 0             | 0             | (            |  |  |  |  |  |
| 28,409,169  | 67,123,115                                  | 31,803,676   | 31,803,676   |   | 7,500,000     | 0             | (            |  |  |  |  |  |
| 28,409,169  | 67,123,115                                  | 31,803,676   | 31,803,676   | FUND TOTAL                              | 7,500,000     | 0             | C            |  |  |  |  |  |

#### **FUND 2511: SELLWOOD BRIDGE REPLACEMENT FUND**

| 18,632,756   |             |             |              | 10140 2311.  | SELEWOOD BRIDGE REI LACEIVIERT TORD |               |               |              |
|--|-------------|-------------|--------------|--------------|-------------------------------------|---------------|---------------|--------------|
| 131,086  | FY17 ACTUAL | FY18 ACTUAL | FY19 ADOPTED | FY19 REVISED | REVENUE BY CATEGORY AND CLASS       | FY20 PROPOSED | FY20 APPROVED | FY20 ADOPTED |
| 131,086  | 10 622 756  | 14 402 200  | 12 112 021   | 12 112 021   | TOTAL PECININING WORKING CARITAL    | 0 277 562     | 0             | 0            |
| 131,086  | 18,032,730  | 14,402,333  | 13,112,621   | 13,112,621   |                                     | 9,277,302     | Ü             | ·            |
| 10,552,663   3,660,879   0   0   1   10,683,749   3,657,879   0   0   10,683,749   3,657,879   0   0   0   11,906,372   9,000,000   9,000,000   Ucenses   11,650,000   12,082,709   11,906,372   9,000,000   9,000,000   Ucenses   11,650,000   11,650,000   12,082,709   11,906,372   9,000,000   9,000,000   SERVICE CHARGES   11,650,000   SERVICE CHARGES   126   354   0   0   Services Charges   0   0   0   0   0   0   0   0   0   | 131 086     | n           | 0            | 0            |                                     | 0             | 0             | (            |
| 1,683,749   3,657,879   0   0   0   State Sources   0   0  |             | _           | · ·          |              |                                     |               | 0             | (            |
| 12,082,709   11,906,372   9,000,000   9,000,000   Licenses   11,650,000     12,082,709   11,906,372   9,000,000   9,000,000   Licenses   11,650,000     12,082,709   11,906,372   9,000,000   9,000,000   SERVICE CHARGES     126  |             |             | 0            |              |                                     | 0             | 0             | C            |
| 12,082,709   11,906,372   9,000,000   9,000,000   Licenses   11,650,000     12,082,709   11,906,372   9,000,000   9,000,000   11,650,000     126   | 10,683,749  | 3,657,879   | 0            | 0            | ·                                   | 0             | 0             | (            |
| 11,906,372   9,000,000   9,000,000   SERVICE CHARGES   11,650,000     126  |             |             |              |              | LICENSES & PERMITS                  |               |               |              |
| 126  | 12,082,709  | 11,906,372  | 9,000,000    | 9,000,000    | Licenses                            | 11,650,000    | 0             | (            |
| 126  | 12,082,709  | 11,906,372  | 9,000,000    | 9,000,000    |                                     | 11,650,000    | 0             | (            |
| 113,477  |             |             |              |              | SERVICE CHARGES                     |               |               |              |
| 113,477  | 126         | 354         | 0            | 0            | Services Charges                    | 0             | 0             | (            |
| 22,027   | 126         | 354         | 0            | 0            |                                     | 0             | 0             | (            |
| 22,027   | 113,477     | 196,341     | 100,000      | 100,000      | TOTAL INTEREST                      | 75,000        | 0             | (            |
| 1 0 0 0 0 0 Sales 0 0 0 0 0 Sales 0 0 0 0 0 0 0 0 0 0 0 0 0 0 0 0 0 0 0  |             |             |              |              | OTHER                               |               |               |              |
| 0   606,416   0   0   0   Sales   0   0   0   C   C   C   C   C   C   C  | 22,027      | 1,562       | 0            | 0            | Dividends/Refunds                   | 0             | 0             | (            |
| 22,028   | 1           | 0           | 0            | 0            | Miscellaneous                       | 0             | 0             | (            |
| A1,534,846   30,771,323   22,212,821   22,212,821   FUND TOTAL   21,002,562  | 0           | 606,416     | 0            | 0            | Sales                               | 0             | 0             | (            |
| FUND 2511: SELLWOOD BRIDGE REPLACEMENT FUND   FY20 PROPOSED   FY20 APPROVED  | 22,028      | 607,978     | 0            | 0            |                                     | 0             | 0             | (            |
| FY17 ACTUAL   FY18 ACTUAL   FY19 ADOPTED   FY19 REVISED   EXPENDITURES BY DEPARTMENT   FY20 PROPOSED   FY20 APPROVED   | 41,534,846  | 30,771,323  | 22,212,821   | 22,212,821   | FUND TOTAL                          | 21,002,562    | 0             | (            |
| COMMUNITY SERVICES   GOMMUNITY SERVICES   GOMUNITY SERVICES   GOMMUNITY              |             |              | FUND 2511: S | SELLWOOD BRIDGE REPLACEMENT FUND    |               |               |              |
| 960,834 336,672 0 0 0 Personnel 0 0 Contractual Services 499,000 Materials & Supplies 9,546,650 11,629,530 2,982,813 7,591,421 7,591,421 Capital Outlay 10,956,912 27,132,447 16,617,309 18,712,821 18,712,821 21,002,562 CASH TRANSFERS TO  0 0 0 3,500,000 3,500,000 Burnside Bridge Fund 0 UNAPPROPRIATED BALANCE 14,402,399 14,154,013 0 0 UNAPPROPRIATED BALANCE 0 14,402,399 14,154,013 0 0 0 0 0 0 0 0 0 0 0 0 0 0 0 0 0 0  | FY17 ACTUAL | FY18 ACTUAL | FY19 ADOPTED | FY19 REVISED | EXPENDITURES BY DEPARTMENT          | FY20 PROPOSED | FY20 APPROVED | FY20 ADOPTED |
| 4,240,814       3,347,475       1,500,000       1,500,000       Contractual Services       499,000         10,301,270       9,950,349       9,621,400       9,621,400       Materials & Supplies       9,546,650         11,629,530       2,982,813       7,591,421       7,591,421       Capital Outlay       10,956,912         CASH TRANSFERS TO         CASH TRANSFERS TO         0       0       3,500,000       Burnside Bridge Fund       0         UNAPPROPRIATED BALANCE         14,402,399       14,154,013       0       0       UNAPPROPRIATED BALANCE       0         14,402,399       14,154,013       0       0       UNAPPROPRIATED BALANCE       0  |             | -           |              |              | COMMUNITY SERVICES                  |               |               |              |
| 10,301,270       9,950,349       9,621,400       9,621,400       Materials & Supplies       9,546,650         11,629,530       2,982,813       7,591,421       7,591,421       Capital Outlay       10,956,912         CASH TRANSFERS TO         0       0       3,500,000       Burnside Bridge Fund       0         0       0       3,500,000       0         UNAPPROPRIATED BALANCE         14,402,399       14,154,013       0       0         14,402,399       14,154,013       0       0   | 960,834     | 336,672     | 0            | 0            | Personnel                           | 0             | 0             | (            |
| 11,629,530       2,982,813       7,591,421       7,591,421       Capital Outlay       10,956,912         27,132,447       16,617,309       18,712,821       18,712,821       21,002,562         CASH TRANSFERS TO         0       0       3,500,000       Burnside Bridge Fund       0         0       0       3,500,000       0         UNAPPROPRIATED BALANCE         14,402,399       14,154,013       0       0         14,402,399       14,154,013       0       0  |             |             | 1,500,000    |              |                                     |               | 0             | (            |
| 27,132,447 16,617,309 18,712,821 18,712,821 21,002,562  CASH TRANSFERS TO  0 0 3,500,000 3,500,000 Burnside Bridge Fund 0  0 0 3,500,000 0  UNAPPROPRIATED BALANCE  14,402,399 14,154,013 0 0 UNAPPROPRIATED BALANCE 0  14,402,399 14,154,013 0 0 0  |             |             |              |              | 1                                   |               | 0             | (            |
| CASH TRANSFERS TO           0         0         3,500,000         Burnside Bridge Fund         0           UNAPPROPRIATED BALANCE           14,402,399         14,154,013         0         0         UNAPPROPRIATED BALANCE         0           14,402,399         14,154,013         0         0         0         0   |             |             |              |              |                                     |               | 0             | (            |
| 0       0       3,500,000       Burnside Bridge Fund       0         0       0       3,500,000       0         UNAPPROPRIATED BALANCE         14,402,399       14,154,013       0       0         14,402,399       14,154,013       0       0  | 27,132,447  | 16,617,309  | 18,712,821   | 18,712,821   |                                     | 21,002,562    | 0             | C            |
| 0     0     3,500,000     3,500,000     0       UNAPPROPRIATED BALANCE       14,402,399     14,154,013     0     0     UNAPPROPRIATED BALANCE     0       14,402,399     14,154,013     0     0     0  |             |             |              |              | CASH TRANSFERS TO                   |               |               |              |
| UNAPPROPRIATED BALANCE           14,402,399         14,154,013         0         0         UNAPPROPRIATED BALANCE         0           14,402,399         14,154,013         0         0         0  | 0           | 0           | 3,500,000    | 3,500,000    | Burnside Bridge Fund                | 0             | 0             | C            |
| 14,402,399       14,154,013       0       0       UNAPPROPRIATED BALANCE       0         14,402,399       14,154,013       0       0       0   | 0           | 0           | 3,500,000    | 3,500,000    |                                     | 0             | 0             | C            |
| 14,402,399 14,154,013 0 0  |             |             |              |              | UNAPPROPRIATED BALANCE              |               |               |              |
|  | 14,402,399  | 14,154,013  | 0            | 0            | UNAPPROPRIATED BALANCE              | 0             | 0             | C            |
| 41,534,846 30,771,323 22,212,821 22,212,821 FUND TOTAL 21,002,562  | 14,402,399  | 14,154,013  | 0            | 0            |                                     | 0             | 0             | (            |
|  | 41,534,846  | 30,771,323  | 22,212,821   | 22,212,821   | FUND TOTAL                          | 21,002,562    | 0             | 0            |

|             |                    |              | FUND 2511: 9 | SELLWOOD BRIDGE REPLACEMENT FUND                 |               |               |              |  |  |  |  |
|-------------|--------------------|--------------|--------------|--|---------------|---------------|--------------|--|--|--|--|
| FY17 ACTUAL | FY18 ACTUAL        | FY19 ADOPTED | FY19 REVISED | REVENUE DETAIL                                   | FY20 PROPOSED | FY20 APPROVED | FY20 ADOPTED |  |  |  |  |
|             | COMMUNITY SERVICES |              |              |  |               |               |              |  |  |  |  |
| 18,632,756  | 14,402,399         | 13,112,821   | 13,112,821   | 50000 - Beginning Working Capital                | 9,277,562     | 0             | 0            |  |  |  |  |
| 0           | -3,000             | 0            | 0            | 50180 - Intergovernmental, Direct State          | 0             | 0             | 0            |  |  |  |  |
| 131,086     | 0                  | 0            | 0            | 50190 - Intergovernmental, Federal through State | 0             | 0             | 0            |  |  |  |  |
| 10,552,663  | 3,660,879          | 0            | 0            | 50200 - Intergovernmental, Direct Other          | 0             | 0             | 0            |  |  |  |  |
| 12,082,709  | 11,906,372         | 9,000,000    | 9,000,000    | 50220 - Licenses & Fees                          | 11,650,000    | 0             | 0            |  |  |  |  |
| 126         | 354                | 0            | 0            | 50235 - Charges for Services                     | 0             | 0             | 0            |  |  |  |  |
| 0           | 606,416            | 0            | 0            | 50250 - Sales to the Public                      | 0             | 0             | 0            |  |  |  |  |
| 113,477     | 196,341            | 100,000      | 100,000      | 50270 - Interest Earnings                        | 75,000        | 0             | 0            |  |  |  |  |
| 22,027      | 1,562              | 0            | 0            | 50290 - Dividends & Rebates                      | 0             | 0             | 0            |  |  |  |  |
| 0           | 0                  | 0            | 0            | 50340 - Proceeds from Capital Asset Sales        | 0             | 0             | 0            |  |  |  |  |
| 1           | 0                  | 0            | 0            | 50350 - Write Off Revenue                        | 0             | 0             | 0            |  |  |  |  |
| 41,534,846  | 30,771,323         | 22,212,821   | 22,212,821   |  | 21,002,562    | 0             | 0            |  |  |  |  |
| 41,534,846  | 30,771,323         | 22,212,821   | 22,212,821   | FUND TOTAL                                       | 21,002,562    | 0             | 0            |  |  |  |  |

#### **FUND 2512: HANSEN BUILDING REPLACEMENT FUND**

| FY17 ACTUAL | FY18 ACTUAL | FY19 ADOPTED | FY19 REVISED | REVENUE BY CATEGORY AND CLASS     | FY20 PROPOSED | FY20 APPROVED | FY20 ADOPTED |
|-------------|-------------|--------------|--------------|-----------------------------------|---------------|---------------|--------------|
| 0           | 4,114,887   | 4,166,405    | 4,166,405    | TOTAL BEGINNING WORKING CAPITAL   | 4,255,896     | 0             | 0            |
| 24,182      | 53,810      | 0            | 0            | TOTAL INTEREST                    | 0             | 0             | 0            |
| 5,390,766   | 0           | 0            | 0            | TOTAL FINANCING SOURCES           | 0             | 0             | 0            |
| 5,414,948   | 4,168,697   | 4,166,405    | 4,166,405    | FUND TOTAL                        | 4,255,896     | 0             | 0            |
|             |             |              | FUND 2512: H | IANSEN BUILDING REPLACEMENT FUND  |               |               |              |
| FY17 ACTUAL | FY18 ACTUAL | FY19 ADOPTED | FY19 REVISED | EXPENDITURES BY DEPARTMENT        | FY20 PROPOSED | FY20 APPROVED | FY20 ADOPTED |
| ļ.          |             |              |              | COUNTY ASSETS                     |               | <u>!</u>      | ,            |
| 54,894      | 116         | 4,166,405    | 4,166,405    | Contractual Services              | 4,255,896     | 0             | 0            |
| 1,245,167   | 0           | 0            | 0            | Capital Outlay                    | 0             | 0             | 0            |
| 1,300,061   | 116         | 4,166,405    | 4,166,405    |                                   | 4,255,896     | 0             | 0            |
|             |             |              |              | UNAPPROPRIATED BALANCE            |               |               |              |
| 4,114,887   | 4,168,581   | 0            | 0            | UNAPPROPRIATED BALANCE            | 0             | 0             | 0            |
| 4,114,887   | 4,168,581   | 0            | 0            |                                   | 0             | 0             | 0            |
| 5,414,948   | 4,168,697   | 4,166,405    | 4,166,405    | FUND TOTAL                        | 4,255,896     | 0             | 0            |
|             |             |              | FUND 2512:   | HANSEN BUILDING REPLACEMENT FUND  |               |               |              |
| FY17 ACTUAL | FY18 ACTUAL | FY19 ADOPTED | FY19 REVISED | REVENUE DETAIL                    | FY20 PROPOSED | FY20 APPROVED | FY20 ADOPTED |
|             | •           |              |              | COUNTY ASSETS                     |               | •             | !            |
| C           | 4,114,887   | 4,166,405    | 4,166,405    | 50000 - Beginning Working Capital | 4,255,896     | 0             | 0            |
| 24,182      | 53,810      | 0            | C            | 50270 - Interest Earnings         | 0             | 0             | 0            |
| 5,390,766   | 0           | 0            | C            | 50320 - Cash Transfers In         | 0             | 0             | 0            |
| 5,414,948   | 4,168,697   | 4,166,405    | 4,166,405    | i                                 | 4,255,896     | 0             | 0            |
| 5,414,948   | 4,168,697   | 4,166,405    | 4,166,405    | FUND TOTAL                        | 4,255,896     | . 0           | 0            |

#### **FUND 2513: ERP PROJECT FUND**

| FY17 ACTUAL      | FY18 ACTUAL   | FY19 ADOPTED   | FY19 REVISED   | REVENUE BY CATEGORY AND CLASS  | FY20 PROPOSED  | FY20 APPROVED    | FY20 ADOPTED            |
|------------------|---|--|--|--|--|------------------|-------------------------|
| 0                | 0   | 19,849,934   | 24,499,934   | TOTAL BEGINNING WORKING CAPITAL  SERVICE CHARGES   | 6,500,000  | 0                | 0                       |
| 0                | 3,450   | 0  | 0  | Facilities Management  | 0  | 0                | 0                       |
| 0                | 3,450   | 0  | 0  | -  | 0  | 0                | 0                       |
|                  |   |  |  |  | _  |                  |                         |
| 0                | 236,826   | 0  | 0  | TOTAL INTEREST   | 0  | 0                | 0                       |
|                  |   |  |  | OTHER  |  |                  |                         |
| 0                | 317   | 0  | 0  | Miscellaneous  | 0  | 0                | 0                       |
| 0                | 317   | 0  | 0  |  | 0  | 0                | 0                       |
| 0                | 41,182,748  | 0  | 0  | TOTAL FINANCING SOURCES  | 0  | 0                | 0                       |
| 0                | 41,423,341  | 19,849,934   | 24,499,934   | FUND TOTAL   | 6,500,000  | 0                | 0                       |
|                  |   |  |  |  |  |                  |                         |
|                  |   |  | FU   | JND 2513: ERP PROJECT FUND   |  |                  |                         |
| FY17 ACTUAL      | FY18 ACTUAL   | FY19 ADOPTED   | FV19 REVISED   | JND 2513: ERP PROJECT FUND  EXPENDITURES BY DEPARTMENT   | FY20 PROPOSED  | FY20 APPROVED    | FY20 ADOPTED            |
| FY17 ACTUAL      | FY18 ACTUAL   | FY19 ADOPTED   |  |  | FY20 PROPOSED  | FY20 APPROVED    | FY20 ADOPTED            |
| FY17 ACTUAL      | FY18 ACTUAL   | <b>FY19 ADOPTED</b> 1,019,188  | FY19 REVISED   | EXPENDITURES BY DEPARTMENT   | FY20 PROPOSED  | FY20 APPROVED 0  | FY20 ADOPTED            |
|                  |   |  | <b>FY19 REVISED</b> 1,019,188  | EXPENDITURES BY DEPARTMENT COUNTY MANAGEMENT   |  |                  | <b>FY20 ADOPTED</b> 0 0 |
| 0                |   | 1,019,188  | <b>FY19 REVISED</b> 1,019,188 57,500   | EXPENDITURES BY DEPARTMENT  COUNTY MANAGEMENT  Personnel   | 0  | 0                | 0                       |
| 0                |   | 1,019,188<br>57,500  | <b>FY19 REVISED</b> 1,019,188 57,500   | EXPENDITURES BY DEPARTMENT  COUNTY MANAGEMENT  Personnel  Contractual Services  Materials & Supplies   | 0 0  | 0                | 0                       |
| 0 0              | 0 0   | 1,019,188<br>57,500<br>75,380  | 1,019,188<br>57,500<br>75,380  | EXPENDITURES BY DEPARTMENT  COUNTY MANAGEMENT  Personnel  Contractual Services  Materials & Supplies   | 0 0  | 0 0              | 0 0 0                   |
| 0 0              | 0 0   | 1,019,188<br>57,500<br>75,380  | 1,019,188<br>57,500<br>75,380<br>1,152,068   | EXPENDITURES BY DEPARTMENT  COUNTY MANAGEMENT  Personnel  Contractual Services  Materials & Supplies   | 0 0  | 0 0              | 0 0 0                   |
| 0<br>0<br>0<br>0 | 0<br>0<br>0<br>0  | 1,019,188<br>57,500<br>75,380<br><b>1,152,068</b>  | 1,019,188<br>57,500<br>75,380<br>1,152,068   | EXPENDITURES BY DEPARTMENT  COUNTY MANAGEMENT  Personnel  Contractual Services  Materials & Supplies  COUNTY ASSETS  | 0<br>0<br>0<br>0   | 0<br>0<br>0      | 0<br>0<br>0<br>0        |
| 0<br>0<br>0<br>0 | 0<br>0<br>0<br><b>0</b><br>3,544,365                            | 1,019,188<br>57,500<br>75,380<br><b>1,152,068</b><br>592,914   | 1,019,188<br>57,500<br>75,380<br>1,152,068<br>592,914<br>22,626,678                          | Personnel COUNTY MANAGEMENT Personnel Contractual Services Materials & Supplies  COUNTY ASSETS Personnel   | 0<br>0<br>0<br>0<br><b>0</b><br>418,260                          | 0<br>0<br>0<br>0 | 0<br>0<br>0<br>0        |
| 0<br>0<br>0<br>0 | 0<br>0<br>0<br>0<br>0<br>3,544,365<br>11,602,634                | 1,019,188<br>57,500<br>75,380<br><b>1,152,068</b><br>592,914<br>17,976,678                                 | 1,019,188<br>57,500<br>75,380<br>1,152,068<br>592,914<br>22,626,678                          | COUNTY MANAGEMENT  Personnel Contractual Services Materials & Supplies  COUNTY ASSETS  Personnel Contractual Services Materials & Supplies   | 0<br>0<br>0<br>0<br>0<br>418,260<br>5,946,155                    | 0<br>0<br>0<br>0 | 0<br>0<br>0             |
| 0<br>0<br>0<br>0 | 0<br>0<br>0<br><b>0</b><br>3,544,365<br>11,602,634<br>2,332,168 | 1,019,188<br>57,500<br>75,380<br><b>1,152,068</b><br>592,914<br>17,976,678<br>128,274                      | 1,019,188<br>57,500<br>75,380<br><b>1,152,068</b><br>592,914<br>22,626,678<br>128,274        | COUNTY MANAGEMENT  Personnel Contractual Services Materials & Supplies  COUNTY ASSETS  Personnel Contractual Services Materials & Supplies   | 0<br>0<br>0<br>0<br>418,260<br>5,946,155<br>135,585              | 0<br>0<br>0<br>0 | 0<br>0<br>0<br><b>0</b> |
| 0<br>0<br>0<br>0 | 0<br>0<br>0<br><b>0</b><br>3,544,365<br>11,602,634<br>2,332,168 | 1,019,188<br>57,500<br>75,380<br><b>1,152,068</b><br>592,914<br>17,976,678<br>128,274                      | 1,019,188<br>57,500<br>75,380<br>1,152,068<br>592,914<br>22,626,678<br>128,274<br>23,347,866 | EXPENDITURES BY DEPARTMENT  COUNTY MANAGEMENT  Personnel Contractual Services Materials & Supplies  COUNTY ASSETS  Personnel Contractual Services Materials & Supplies   | 0<br>0<br>0<br>0<br>418,260<br>5,946,155<br>135,585              | 0<br>0<br>0<br>0 | 0<br>0<br>0<br>0        |
| 0<br>0<br>0<br>0 | 3,544,365<br>11,602,634<br>2,332,168<br>17,479,167              | 1,019,188<br>57,500<br>75,380<br><b>1,152,068</b><br>592,914<br>17,976,678<br>128,274<br><b>18,697,866</b> | 1,019,188<br>57,500<br>75,380<br>1,152,068<br>592,914<br>22,626,678<br>128,274<br>23,347,866 | EXPENDITURES BY DEPARTMENT  COUNTY MANAGEMENT  Personnel Contractual Services Materials & Supplies  COUNTY ASSETS  Personnel Contractual Services Materials & Supplies  UNAPPROPRIATED BALANCE  UNAPPROPRIATED BALANCE | 0<br>0<br>0<br>0<br>418,260<br>5,946,155<br>135,585<br>6,500,000 | 0<br>0<br>0<br>0 | 0<br>0<br>0<br>0        |

|             | FUND 2513: ERP PROJECT FUND |              |              |   |               |               |              |  |  |  |  |  |  |
|-------------|-----------------------------|--------------|--------------|---|---------------|---------------|--------------|--|--|--|--|--|--|
| FY17 ACTUAL | FY18 ACTUAL                 | FY19 ADOPTED | FY19 REVISED | REVENUE DETAIL                          | FY20 PROPOSED | FY20 APPROVED | FY20 ADOPTED |  |  |  |  |  |  |
|             | COUNTY ASSETS               |              |              |   |               |               |              |  |  |  |  |  |  |
| 0           | 0                           | 19,849,934   | 24,499,934   | 50000 - Beginning Working Capital       | 6,500,000     | 0             | 0            |  |  |  |  |  |  |
| 0           | 3,450                       | 0            | 0            | 50240 - Property and Space Rentals      | 0             | 0             | 0            |  |  |  |  |  |  |
| 0           | 236,826                     | 0            | 0            | 50270 - Interest Earnings               | 0             | 0             | 0            |  |  |  |  |  |  |
| 0           | 36,735,000                  | 0            | 0            | 50330 - Proceeds from New Debt Issuance | 0             | 0             | 0            |  |  |  |  |  |  |
| 0           | 4,447,748                   | 0            | 0            | 50335 - Premium on LT Debt              | 0             | 0             | 0            |  |  |  |  |  |  |
| 0           | 317                         | 0            | 0            | 50360 - Miscellaneous Revenue           | 0             | 0             | 0            |  |  |  |  |  |  |
| 0           | 41,423,341                  | 19,849,934   | 24,499,934   |   | 6,500,000     | 0             | 0            |  |  |  |  |  |  |
| 0           | 41,423,341                  | 19,849,934   | 24,499,934   | FUND TOTAL                              | 6,500,000     | 0             | 0            |  |  |  |  |  |  |

#### **FUND 2515: BURNSIDE BRIDGE FUND**

|             | I           |              |              |   |               | T             |              |
|-------------|-------------|--------------|--------------|---|---------------|---------------|--------------|
| FY17 ACTUAL | FY18 ACTUAL | FY19 ADOPTED | FY19 REVISED | REVENUE BY CATEGORY AND CLASS             | FY20 PROPOSED | FY20 APPROVED | FY20 ADOPTED |
| _           |             | _            | _            |   |               |               |              |
| 0           | 0           | 0            | 0            | TOTAL BEGINNING WORKING CAPITAL           | 238,900       | 0             | 0            |
| .1          | .1          |              |              | LICENSES & PERMITS                        | .1            |               |              |
| 0           | 0           | 2,500,000    | 2,500,000    |   | 0             | 0             | 0]           |
| 0           | 0           | 2,500,000    | 2,500,000    |   | 0             | 0             | 0            |
| 0           | 0           | 3,500,000    | 3,500,000    | TOTAL FINANCING SOURCES                   | 16,508,779    | 0             | 0            |
| 0           | 0           | 6,000,000    | 6,000,000    | FUND TOTAL                                | 16,747,679    | 0             | 0            |
|             |             |              | FUND         | 2515: BURNSIDE BRIDGE FUND                |               |               |              |
| FY17 ACTUAL | FY18 ACTUAL | FY19 ADOPTED | FY19 REVISED | EXPENDITURES BY DEPARTMENT                | FY20 PROPOSED | FY20 APPROVED | FY20 ADOPTED |
| •           | •           | •            |              | COMMUNITY SERVICES                        | •             | •             |              |
| 0           | 0           | 0            | 0            | Personnel                                 | 39,450        | 0             | 0            |
| 0           | 0           | 6,000,000    | 6,000,000    | Contractual Services                      | 9,600,000     | 0             | 0            |
| 0           | 0           | 0            | 0            | Materials & Supplies                      | 2,248,524     | 0             | 0            |
| 0           | 0           | 0            | 0            | Debt Service                              | 16,200        | 0             | 0            |
| 0           | 0           | 6,000,000    | 6,000,000    |   | 11,904,174    | 0             | 0            |
|             |             |              |              | CASH TRANSFERS TO                         |               |               |              |
| 0           | 0           | 0            | 0            | Internal Loans Remittances                | 3,000,000     | 0             | 0            |
| 0           | 0           | 0            | 0            |   | 3,000,000     | 0             | 0            |
|             |             |              |              | UNAPPROPRIATED BALANCE                    |               |               |              |
| 0           | 0           | 0            | 0            | UNAPPROPRIATED BALANCE                    | 1,843,505     | 0             | 0            |
| 0           | 0           | 0            | 0            |   | 1,843,505     | 0             | 0            |
| 0           | 0           | 6,000,000    | 6,000,000    | FUND TOTAL                                | 16,747,679    | 0             | 0            |
|             |             |              | FUN          | ID 2515: BURNSIDE BRIDGE FUND             |               |               |              |
| FY17 ACTUAL | FY18 ACTUAL | FY19 ADOPTED | FY19 REVISED | REVENUE DETAIL                            | FY20 PROPOSED | FY20 APPROVED | FY20 ADOPTED |
|             | •           | •            | •            | COMMUNITY SERVICES                        |               | •             | •            |
| 0           | 0           | 0            |              | 50000 - Beginning Working Capital         | 238,900       | 0             | (            |
| 0           | 0           | 2,500,000    | 2,500,00     | 0 50220 - Licenses & Fees                 | 0             | 0             | C            |
| 0           | 0           | 3,500,000    | 3,500,00     | 0 50320 - Cash Transfers In               | 508,779       | 0             | C            |
| 0           | 0           | 0            |              | 0 50330 - Proceeds from New Debt Issuance | 16,000,000    | 0             | (            |
| 0           | 0           | 6,000,000    | 6,000,00     | 0   | 16,747,679    | 0             | C            |
| 0           | 0           | 6,000,000    | 6,000,00     | 0 FUND TOTAL                              | 16,747,679    | 0             | O            |

#### **FUND 3002: BEHAVIORAL HEALTH MANAGED CARE FUND**

| FY17 ACTUAL | FY18 ACTUAL | FY19 ADOPTED | FY19 REVISED  | REVENUE BY CATEGORY AND CLASS     | FY20 PROPOSED | FY20 APPROVED | FY20 ADOPTED |
|-------------|-------------|--------------|---------------|-----------------------------------|---------------|---------------|--------------|
| 2,700,072   | 5,041,894   | 0            | 0             | TOTAL BEGINNING WORKING CAPITAL   | 0             | 0             | 0            |
|             | , ,         |              |               | INTERGOVERNMENTAL                 |               |               |              |
| 34,766,533  | 37,165,510  | 48,644,194   | 48,644,194    | Federal & State Sources           | 41,649,542    | 0             | 0            |
| 34,766,533  | 37,165,510  | 48,644,194   | 48,644,194    |                                   | 41,649,542    | 0             | 0            |
|             |             |              |               | SERVICE CHARGES                   |               |               |              |
| 0           | 3,584       | 0            | 0             | IG Charges for Services           | 0             | 0             | 0            |
| 0           | 3,584       | 0            | 0             |                                   | 0             | 0             | 0            |
| 35,779      | 100,834     | 0            | 0             | TOTAL INTEREST                    | 0             | 0             | 0            |
|             | ,           |              |               | OTHER                             |               |               |              |
| 733,736     | 37,494      | 0            | 0             | Miscellaneous                     | 0             | 0             | 0            |
| 733,736     | 37,494      | 0            | 0             |                                   | 0             | 0             | 0            |
| 38,236,121  | 42,349,316  | 48,644,194   | 48,644,194    | FUND TOTAL                        | 41,649,542    | 0             | 0            |
|             |             |              | FUND 3002: BE | HAVIORAL HEALTH MANAGED CARE FUND |               |               |              |
| FY17 ACTUAL | FY18 ACTUAL | FY19 ADOPTED | FY19 REVISED  | EXPENDITURES BY DEPARTMENT        | FY20 PROPOSED | FY20 APPROVED | FY20 ADOPTED |
| •           |             |              |               | COUNTY HUMAN SERVICES             |               |               |              |
| 0           | 0           | 0            | 0             | Materials & Supplies              | 0             | 0             | 0            |
| 0           | 0           | 0            | 0             |                                   | 0             | 0             | 0            |
|             |             |              |               | HEALTH DEPARTMENT                 |               |               |              |
| 8,813,434   | 9,994,266   | 13,411,451   | 13,425,678    | Personnel                         | 14,934,395    | 0             | 0            |
| 21,319,029  | 20,392,359  | 30,985,641   | 30,969,620    | Contractual Services              | 21,921,421    | 0             | 0            |
| 3,061,762   | 2,755,929   | 4,247,102    | 4,248,896     | Materials & Supplies              | 4,793,726     | 0             | 0            |
| 33,194,226  | 33,142,554  | 48,644,194   | 48,644,194    |                                   | 41,649,542    | 0             | 0            |
|             |             |              |               | UNAPPROPRIATED BALANCE            |               |               |              |
| 5,041,894   | 9,206,762   | 0            | 0             | UNAPPROPRIATED BALANCE            | 0             | 0             | 0            |
| 5,041,894   | 9,206,762   | 0            | 0             |                                   | 0             | 0             | 0            |
| 38,236,121  | 42,349,316  | 48,644,194   | 48,644,194    | FUND TOTAL                        | 41,649,542    | 0             | 0            |

|   | FUND 3002: BEHAVIORAL HEALTH MANAGED CARE FUND |              |              |  |               |               |              |  |  |  |  |  |
|---|--|--------------|--------------|--|---------------|---------------|--------------|--|--|--|--|--|
| FY17 ACTUAL   | FY18 ACTUAL                                    | FY19 ADOPTED | FY19 REVISED | REVENUE DETAIL                                   | FY20 PROPOSED | FY20 APPROVED | FY20 ADOPTED |  |  |  |  |  |
| HEALTH DEPARTMENT   |  |              |              |  |               |               |              |  |  |  |  |  |
| 2,700,072 5,006,115 0 0 50000 - Beginning Working Capital 0 0 |  |              |              |  |               |               |              |  |  |  |  |  |
| 34,766,533  | 37,165,510                                     | 48,644,194   | 48,644,194   | 50195 - Intergovernmental, Federal through Other | 41,649,542    | 0             |              |  |  |  |  |  |
| 0   | 3,584  | 0            | 0            | 50236 - Charges for Services, Intergovernmental  | 0             | 0             |              |  |  |  |  |  |
| 21,380  | -3,391   | 0            | 0            | 50350 - Write Off Revenue                        | 0             | 0             |              |  |  |  |  |  |
| 712,356   | 40,885   | 0            | 0            | 50360 - Miscellaneous Revenue                    | 0             | 0             | (            |  |  |  |  |  |
| 38,200,341  | 42,212,703                                     | 48,644,194   | 48,644,194   |  | 41,649,542    | 0             |              |  |  |  |  |  |
|   |  |              |              | OVERALL COUNTY                                   |               |               |              |  |  |  |  |  |
| 0   | 35,779   | 0            | 0            | 50000 - Beginning Working Capital                | 0             | 0             |              |  |  |  |  |  |
| 35,779  | 100,834  | 0            | 0            | 50270 - Interest Earnings                        | 0             | 0             | (            |  |  |  |  |  |
| 35,779  | 136,613  | 0            | 0            |  | 0             | 0             |              |  |  |  |  |  |
| 38,236,121  | 42,349,316                                     | 48,644,194   | 48,644,194   | FUND TOTAL                                       | 41,649,542    | 0             | (            |  |  |  |  |  |

#### **FUND 3500: RISK MANAGEMENT FUND**

| F)/47 ACTUAL F)/40 ACTUAL                               |                   |              |  |                    |               |              |
|---|-------------------|--------------|--|--------------------|---------------|--------------|
| FY17 ACTUAL FY18 ACTUAL                                 | FY19 ADOPTED      | FY19 REVISED | REVENUE BY CATEGORY AND CLASS  | FY20 PROPOSED      | FY20 APPROVED | FY20 ADOPTED |
|   |                   |              |  |                    |               |              |
| 54,895,830 67,706,640                                   | 59,250,000        | 59,250,000   | TOTAL BEGINNING WORKING CAPITAL  | 71,433,000         | 0             | 0            |
|   |                   |              | INTERGOVERNMENTAL  |                    |               |              |
| 6,086 8,195   | 0                 | _            | Local Sources  | 0                  | 0             | 0            |
| 70 2,713  | 0                 | 0            | State Sources  | 0                  | 0             | 0            |
| 6,156 10,907  | 0                 | 0            |  | 0                  | 0             | 0            |
|   |                   |              | LICENSES & PERMITS   |                    |               |              |
| 2,451 4,819   | 0                 | 0            | Licenses   | 0                  | 0             | 0            |
| 2,451 4,819   | 0                 | 0            |  | 0                  | 0             | 0            |
|   |                   |              | SERVICE CHARGES  |                    |               |              |
| 40,963 45,985   | 0                 | 0            | Facilities Management  | 0                  | 0             | 0            |
| 0 0   | 0                 | 0            | IG Charges for Services  | 0                  | 0             | 0            |
| 18,197 12,880   | 20,400            | 20,400       | Services Charges   | 20,400             | 0             | 0            |
| 59,160 58,865   | 20,400            | 20,400       |  | 20,400             | 0             | 0            |
|   |                   |              |  |                    |               |              |
| 539,510 936,082   | 963,061           | 963,061      | TOTAL INTEREST   | 1,574,200          | 0             | 0            |
|   |                   |              | OTHER  |                    |               |              |
| 585,092 920,984   | 625,000           | 625,000      | Dividends/Refunds  | 625,000            | 0             | 0            |
| 28,808 58,972   | 0                 | 0            | Fines/Forfeitures  | 0                  | 0             | 0            |
| 23,484 51,594   | 1,025,000         | 1,025,000    | Miscellaneous  | 0                  | 0             | 0            |
| 9,221,232 9,767,568                                     | 10,990,680        | 10,990,680   | Other Miscellaneous  | 10,990,680         | 0             | 0            |
| 101,905,684 104,113,951                                 | 115,061,737       | 115,211,469  | Service Reimbursements   | 117,019,276        | 0             | 0            |
| 111,764,301 114,913,069                                 | 127,702,417       | 127,852,149  |  | 128,634,956        | 0             | 0            |
|   |                   |              |  |                    |               |              |
| 0 1,516,200   | 0                 | 0            | TOTAL FINANCING SOURCES  | 3,000,000          | 0             | 0            |
| 167,267,408 185,146,582                                 | 187,935,878       | 188,085,610  | FUND TOTAL   | 204,662,556        | 0             | 0            |
|   |                   | FUND         | 3500: RISK MANAGEMENT FUND   |                    |               |              |
| FY17 ACTUAL FY18 ACTUAL                                 | FY19 ADOPTED      | FY19 REVISED | EXPENDITURES BY DEPARTMENT   | FY20 PROPOSED      | FY20 APPROVED | FY20 ADOPTED |
| 1   |                   |              | NONDEPARTMENTAL  |                    |               |              |
| 4 225 700   | 4,962,671         | 4,971.726    | Personnel  | 5,327,780          | 0             | 0            |
| 4,235,788  4,411,633                                    | , ,-              | , , -        | I and the second | 1 ' ' ' ' ' '      | - I           | _            |
| 4,235,788 4,411,633<br>29,184 23,059                    | 35,000            | 35,000       | Contractual Services   | 272,401            | 0             | 0            |
| 4,235,788 4,411,633<br>29,184 23,059<br>646,927 704,067 | 35,000<br>854,029 | ,            | Contractual Services Materials & Supplies  | 272,401<br>902,349 | 0             | 0            |

|             | FUND 3500: RISK MANAGEMENT FUND |              |              |  |               |               |              |  |  |  |  |  |
|-------------|---------------------------------|--------------|--------------|--|---------------|---------------|--------------|--|--|--|--|--|
| FY17 ACTUAL | FY18 ACTUAL                     | FY19 ADOPTED | FY19 REVISED | EXPENDITURES BY DEPARTMENT                                 | FY20 PROPOSED | FY20 APPROVED | FY20 ADOPTED |  |  |  |  |  |
| •           |                                 |              |              | COUNTY MANAGEMENT  |               |               |              |  |  |  |  |  |
| 4,346,748   | 4,319,956                       | 4,421,069    | 4,421,069    | Personnel  | 4,590,360     | 0             | 0            |  |  |  |  |  |
| 1,999,173   | 1,960,685                       | 2,017,610    | 2,023,610    | Contractual Services                                       | 2,010,246     | 0             | 0            |  |  |  |  |  |
| 99,817,475  | 103,479,528                     | 114,407,438  | 114,551,170  | Materials & Supplies                                       | 120,126,420   | 0             | 0            |  |  |  |  |  |
| 106,163,395 | 109,760,169                     | 120,846,117  | 120,995,849  |  | 126,727,026   | 0             | 0            |  |  |  |  |  |
|             |                                 |              |              | CASH TRANSFERS TO  |               |               |              |  |  |  |  |  |
| 0           | 1,500,000                       | 0            | 0            | Internal Loans Remittances                                 | 0             | 0             | 0            |  |  |  |  |  |
| 0           | 0                               | 1,025,000    | 1,025,000    | Willamette River Bridge Fund                               | 0             | 0             | 0            |  |  |  |  |  |
| 0           | 1,500,000                       | 1,025,000    | 1,025,000    |  | 0             | 0             | 0            |  |  |  |  |  |
|             |                                 |              |              | CONTINGENCY  |               |               |              |  |  |  |  |  |
| 0           | 0                               | 3,213,061    | 3,213,061    | CONTINGENCY  | 10,715,000    | 0             | 0            |  |  |  |  |  |
| 0           | 0                               | 3,213,061    | 3,213,061    |  | 10,715,000    | 0             | 0            |  |  |  |  |  |
|             |                                 |              |              | UNAPPROPRIATED BALANCE                                     |               |               |              |  |  |  |  |  |
| 56,192,114  | 68,747,653                      | 57,000,000   | 57,000,000   | UNAPPROPRIATED BALANCE                                     | 60,718,000    | 0             | 0            |  |  |  |  |  |
| 56,192,114  | 68,747,653                      | 57,000,000   | 57,000,000   |  | 60,718,000    | 0             | 0            |  |  |  |  |  |
| 167,267,408 | 185,146,582                     | 187,935,878  | 188,085,610  | FUND TOTAL   | 204,662,556   | 0             | 0            |  |  |  |  |  |
|             |                                 |              | FUNI         | 3500: RISK MANAGEMENT FUND                                 |               |               |              |  |  |  |  |  |
| FY17 ACTUAL | FY18 ACTUAL                     | FY19 ADOPTED | FY19 REVISED | REVENUE DETAIL   | FY20 PROPOSED | FY20 APPROVED | FY20 ADOPTED |  |  |  |  |  |
|             | •                               | •            | •            | NONDEPARTMENTAL  | _             | •             |              |  |  |  |  |  |
| 70          | 2,713                           | C            |              | 50180 - Intergovernmental, Direct State                    | (             | ) c           | 0            |  |  |  |  |  |
| 6,086       | 8,195                           | c            |              | 50200 - Intergovernmental, Direct Other                    |               | ) c           | 0            |  |  |  |  |  |
| 1,901       | 4,169                           | o c          |              | 50220 - Licenses & Fees                                    |               | ) (           | 0            |  |  |  |  |  |
| 1,242       | C                               | o c          |              | 50235 - Charges for Services                               |               | ) <b> </b>    | 0            |  |  |  |  |  |
| 3           | 419                             |              |              | 50280 - Fines and Forfeitures                              |               | ) c           | 0            |  |  |  |  |  |
| 4,933,275   | 5,075,265                       | 5,851,700    | 5,851,700    | 50322 - Internal Service Reimbursement, County<br>Attorney | 6,502,530     | C             | 0            |  |  |  |  |  |
| 226         | C                               | 0            |              | 50350 - Write Off Revenue                                  |               | ) (           | ) o          |  |  |  |  |  |
| 0           | 12                              | 2 .          |              | 50360 - Miscellaneous Revenue                              | (             | ) (           | 0            |  |  |  |  |  |
| 4,942,803   | 5,090,773                       | 5,851,700    | 5,851,700    | 0  | 6,502,530     | ) 0           | 0            |  |  |  |  |  |
|             |                                 |              |              | OVERALL COUNTY   |               |               |              |  |  |  |  |  |
| 54,895,830  | 67,706,640                      | 59,250,000   | 59,250,000   | 0 50000 - Beginning Working Capital                        | 71,433,000    | C             | 0            |  |  |  |  |  |
| 539,510     | 936,082                         | 963,061      | 1            | 1 50270 - Interest Earnings                                | 1,574,200     | o c           | 0            |  |  |  |  |  |
| 0           | C                               | 0            |              | 50320 - Cash Transfers In                                  |               | o c           | 0            |  |  |  |  |  |
| 0           | 1,500,000                       | 1            |              | 0 50325 - Internal Loans Proceeds                          | 3,000,000     | o c           | 0            |  |  |  |  |  |
| 0           | 1                               | 1,025,000    | 1 025 00     | 50360 - Miscellaneous Revenue                              | 1 (           | o <b>l</b> c  | 0 0          |  |  |  |  |  |
| 55,435,340  |                                 | •            | •            |  | 76,007,200    | <u> </u>      | 1            |  |  |  |  |  |

| FUND 3500: RISK MANAGEMENT FUND |             |              |              |   |               |               |              |  |  |  |  |
|---------------------------------|-------------|--------------|--------------|---|---------------|---------------|--------------|--|--|--|--|
| Y17 ACTUAL                      | FY18 ACTUAL | FY19 ADOPTED | FY19 REVISED | REVENUE DETAIL  | FY20 PROPOSED | FY20 APPROVED | FY20 ADOPTED |  |  |  |  |
| ļ.                              |             |              |              | COUNTY MANAGEMENT   |               |               |              |  |  |  |  |
| 550                             | 650         | 0            | 0            | 50220 - Licenses & Fees   | 0             | 0             |              |  |  |  |  |
| 16,955                          | 12,880      | 20,400       | 20,400       | 50235 - Charges for Services  | 20,400        | 0             |              |  |  |  |  |
| 0                               | 0           | 0            | 0            | 50236 - Charges for Services, Intergovernmental                           | 0             | 0             |              |  |  |  |  |
| 40,963                          | 45,985      | 0            | 0            | 50240 - Property and Space Rentals  | 0             | 0             |              |  |  |  |  |
| 28,805                          | 58,553      | 0            | 0            | 50280 - Fines and Forfeitures   | 0             | 0             |              |  |  |  |  |
| 585,092                         | 920,984     | 625,000      | 625,000      | 50290 - Dividends & Rebates   | 625,000       | 0             |              |  |  |  |  |
| 4,064,922                       | 4,469,746   | 5,828,832    | 5,828,832    | 50291 - Retiree & COBRA Health Premiums                                   | 5,828,832     | 0             |              |  |  |  |  |
| 5,156,310                       | 5,297,822   | 5,161,848    | 5,161,848    | 50292 - Employee Benefit Contribution                                     | 5,161,848     | 0             |              |  |  |  |  |
| 2,340                           | 1,755       | 225,975      | 225,975      | 50310 - Internal Service Reimbursement                                    | 319,924       | 0             |              |  |  |  |  |
| 3,230,904                       | 3,342,628   | 3,841,799    | 3,841,799    | 50311 - Internal Service Reimbursement, General Insurance Liability       | 4,307,784     | 0             |              |  |  |  |  |
| 4,553,043                       | 3,768,089   | 3,293,099    | 3,293,099    | 50312 - Internal Service Reimbursement, Workers'<br>Compensation Internal | 3,329,818     | 0             |              |  |  |  |  |
| 7,114,868                       | 7,363,256   | 7,079,497    | 7,079,497    | 50313 - Internal Service Reimbursement, Retiree & COBRA Health Insurance  | 7,079,497     | 0             |              |  |  |  |  |
| 52,061                          | 102,591     | 0            | 0            | 50314 - Internal Service Reimbursement, Employee<br>Assistance Program    | 0             | 0             |              |  |  |  |  |
| 904,393                         | 929,415     | 969,886      | 969,886      | 50315 - Internal Service Reimbursement,<br>Unemployment Insurance         | 969,886       | 0             |              |  |  |  |  |
| 75,876,934                      | 78,041,392  | 86,578,677   | 86,728,409   | 50316 - Internal Service Reimbursement, Medical & Dental                  | 87,272,967    | 0             |              |  |  |  |  |
| 510,720                         | 477,245     | 766,090      | 766,090      | 50317 - Internal Service Reimbursement, Life Insurance                    | 0             | 0             |              |  |  |  |  |
| 1,201,853                       | 1,024,833   | 2,124,972    | 2,124,972    | 50318 - Internal Service Reimbursement, Employer-<br>paid Disability      | 2,891,062     | 0             |              |  |  |  |  |
| О                               | 16,200      | 0            | 0            | 50320 - Cash Transfers In   | 0             | 0             |              |  |  |  |  |
| 3,525,293                       | 3,987,482   | 4,330,042    | 4,330,042    | 50321 - Internal Service Reimbursement, Benefits<br>Administration        | 4,345,808     | 0             |              |  |  |  |  |
| О                               | 0           | 0            | 0            | 50340 - Proceeds from Capital Asset Sales                                 | 0             | 0             |              |  |  |  |  |
| 21,484                          | o           | 0            | 0            | 50350 - Write Off Revenue   | 0             | 0             |              |  |  |  |  |
| 1,774                           | 51,582      | 0            | 0            | 50360 - Miscellaneous Revenue   | 0             | 0             |              |  |  |  |  |
| o                               | 0           | 0            | 0            | 95104 - Settle All Revenue  | 0             | 0             |              |  |  |  |  |
| 106,889,265                     | 109,913,087 | 120,846,117  | 120,995,849  |   | 122,152,826   | 0             |              |  |  |  |  |
| 167,267,408                     | 185,146,582 | 187,935,878  | 188.085.610  | FUND TOTAL  | 204,662,556   | 0             |              |  |  |  |  |

#### **FUND 3501: FLEET MANAGEMENT FUND**

|             |             |              | 10112        | 3301.11 EEE1 1017 (107 (GE101E111 1 G11B |               |               |              |
|-------------|-------------|--------------|--------------|--|---------------|---------------|--------------|
| FY17 ACTUAL | FY18 ACTUAL | FY19 ADOPTED | FY19 REVISED | REVENUE BY CATEGORY AND CLASS            | FY20 PROPOSED | FY20 APPROVED | FY20 ADOPTED |
| 4,555,381   | 5,847,668   | 842,978      | 842.978      | TOTAL BEGINNING WORKING CAPITAL          | 1,084,932     | 0             | 0            |
| 4,333,301   | 3,047,000   | 042,370      | 042,570      | SERVICE CHARGES                          | 1,004,332     | Ü             | ·            |
| 1,225       | 1,671       | 15,000       | 15 000       | IG Charges for Services                  | 0             | 0             | 0            |
| 1,225       | 1,671       | 15,000       | 15,000       | To sharpes to see these                  | 0             | 0             | 0            |
|             |             |              |              |  |               |               |              |
| 39,373      | 36,701      | 26,000       | 26,000       | TOTAL INTEREST                           | 16,000        | 0             | O            |
|             |             |              |              | OTHER                                    |               |               |              |
| 18,588      | 41,719      | 35,000       | 35,000       | Dividends/Refunds                        | 0             | 0             | 0            |
| 1,417       | -1,789      | 0            | 0            | Fines/Forfeitures                        | 0             | 0             | 0            |
| 115,385     | 88,101      | 0            | 0            | Miscellaneous                            | 0             | 0             | 0            |
| 31,797      | 4,291       | 0            | 0            | Sales                                    | 0             | 0             | 0            |
| 6,451,497   | 4,874,266   | 5,240,404    | 5,240,404    | Service Reimbursements                   | 5,792,944     | 0             | 0            |
| 6,618,684   | 5,006,589   | 5,275,404    | 5,275,404    |  | 5,792,944     | 0             | 0            |
| 11,214,664  | 10,892,629  | 6,159,382    | 6,159,382    | FUND TOTAL                               | 6,893,876     | 0             | 0            |
|             |             |              | FUND         | 3501: FLEET MANAGEMENT FUND              |               |               |              |
| FY17 ACTUAL | FY18 ACTUAL | FY19 ADOPTED | FY19 REVISED | EXPENDITURES BY DEPARTMENT               | FY20 PROPOSED | FY20 APPROVED | FY20 ADOPTED |
| •           | •           | •            |              | COUNTY ASSETS                            |               | •             |              |
| 1,077,475   | 1,188,091   | 1,369,161    | 1,369,161    | Personnel                                | 1,523,206     | 0             | 0            |
| 443,228     | 403,120     | 402,000      | 402,020      | Contractual Services                     | 402,400       | 0             | 0            |
| 2,921,879   | 3,000,498   | 3,575,259    | 3,575,239    | Materials & Supplies                     | 3,985,891     | 0             | 0            |
| 993,739     | 257,089     | 350,140      | 350,140      | Capital Outlay                           | 582,379       | 0             | 0            |
| 5,436,322   | 4,848,798   | 5,696,560    | 5,696,560    |  | 6,493,876     | 0             | 0            |
|             |             |              |              | CASH TRANSFERS TO                        |               |               |              |
| 0           | 4,768,000   | 462,822      | 462,822      | Fleet Asset Replacement Fund             | 0             | 0             | 0            |
| 0           | 250,000     | 0            |              | Road Fund                                | 0             | 0             | 0            |
| 0           | 5,018,000   | 462,822      | 462,822      |  | 0             | 0             | 0            |
|             |             |              |              | CONTINGENCY                              |               |               |              |
| 0           | 0           | 0            | 0            | CONTINGENCY                              | 400,000       | 0             | 0            |
| 0           | 0           | 0            | 0            |  | 400,000       | 0             | 0            |
|             |             |              |              | UNAPPROPRIATED BALANCE                   |               |               |              |
| 5,778,342   | 1,025,831   | 0            | 0            | UNAPPROPRIATED BALANCE                   | 0             | 0             | 0            |
| 5,778,342   | 1,025,831   | 0            | 0            |  | 0             | 0             | 0            |
| 11,214,664  | 10,892,629  | 6,159,382    | 6,159,382    | FUND TOTAL                               | 6,893,876     | 0             | 0            |
|             |             |              |              |  |               |               |              |

|             | FUND 3501: FLEET MANAGEMENT FUND |              |              |   |               |               |              |  |  |  |  |  |  |
|-------------|----------------------------------|--------------|--------------|---|---------------|---------------|--------------|--|--|--|--|--|--|
| FY17 ACTUAL | FY18 ACTUAL                      | FY19 ADOPTED | FY19 REVISED | REVENUE DETAIL                                  | FY20 PROPOSED | FY20 APPROVED | FY20 ADOPTED |  |  |  |  |  |  |
| '           | OVERALL COUNTY                   |              |              |   |               |               |              |  |  |  |  |  |  |
| 0           | 5,550,148                        | 0            | 0            | 50000 - Beginning Working Capital               | 0             | 0             | 0            |  |  |  |  |  |  |
| 39,373      | 0                                | 0            | 0            | 50270 - Interest Earnings                       | 0             | 0             | C            |  |  |  |  |  |  |
| 39,373      | 5,550,148                        | 0            | 0            |   | 0             | 0             | O            |  |  |  |  |  |  |
|             | COUNTY ASSETS                    |              |              |   |               |               |              |  |  |  |  |  |  |
| 4,555,381   | 297,520                          | 842,978      | 842,978      | 50000 - Beginning Working Capital               | 1,084,932     | 0             | 0            |  |  |  |  |  |  |
| 1,225       | 1,671                            | 15,000       | 15,000       | 50236 - Charges for Services, Intergovernmental | 0             | 0             | 0            |  |  |  |  |  |  |
| 31,797      | 4,291                            | 0            | 0            | 50250 - Sales to the Public                     | 0             | 0             | 0            |  |  |  |  |  |  |
| 0           | 36,701                           | 26,000       | 26,000       | 50270 - Interest Earnings                       | 16,000        | 0             | 0            |  |  |  |  |  |  |
| 1,417       | -1,789                           | 0            | 0            | 50280 - Fines and Forfeitures                   | 0             | 0             | 0            |  |  |  |  |  |  |
| 18,588      | 41,719                           | 35,000       | 35,000       | 50290 - Dividends & Rebates                     | 0             | 0             | 0            |  |  |  |  |  |  |
| 6,451,497   | 4,874,266                        | 5,240,404    | 5,240,404    | 50310 - Internal Service Reimbursement          | 5,792,944     | 0             | 0            |  |  |  |  |  |  |
| 114,150     | 88,100                           | 0            | 0            | 50340 - Proceeds from Capital Asset Sales       | 0             | 0             | 0            |  |  |  |  |  |  |
| 1,235       | 0                                | 0            | 0            | 50350 - Write Off Revenue                       | 0             | 0             | 0            |  |  |  |  |  |  |
| 0           | 1                                | 0            | 0            | 50360 - Miscellaneous Revenue                   | 0             | 0             | 0            |  |  |  |  |  |  |
| 11,175,291  | 5,342,481                        | 6,159,382    | 6,159,382    |   | 6,893,876     | 0             | 0            |  |  |  |  |  |  |
| 11,214,664  | 10,892,629                       | 6,159,382    | 6,159,382    | FUND TOTAL                                      | 6,893,876     | 0             | 0            |  |  |  |  |  |  |

#### **FUND 3502: FLEET ASSET REPLACEMENT FUND**

|   | FY17 ACTUAL | FY18 ACTUAL | FY19 ADOPTED | FY19 REVISED | REVENUE BY CATEGORY AND CLASS               | FY20 PROPOSED | FY20 APPROVED | FY20 ADOPTED |
|---|-------------|-------------|--------------|--------------|---|---------------|---------------|--------------|
|   | 0           | 0           | 4,333,045    | 4,333,045    | TOTAL BEGINNING WORKING CAPITAL             | 6,279,480     | 0             | 0            |
|   | 0           | 35,918      | 25,000       | 25,000       | TOTAL INTEREST  OTHER                       | 85,000        | 0             | 0            |
| Г | 0           | 0           | 0            | 0            | Miscellaneous                               | 0             | 0             | 0            |
|   | 0           | 1,653,422   | 2,513,636    | _            | Service Reimbursements                      | 2,654,445     | 0             | 0            |
| _ | 0           | 1,653,422   | 2,513,636    | 2,513,636    |   | 2,654,445     | 0             | 0            |
|   |             |             | , ,          | , ,          |   | , ,           |               |              |
|   | 0           | 4,768,000   | 462,822      | 462,822      | TOTAL FINANCING SOURCES                     | 0             | 0             | 0            |
|   | 0           | 6,457,340   | 7,334,503    | 7,334,503    | FUND TOTAL                                  | 9,018,925     | 0             | 0            |
|   |             |             |              | FUND 350     | 2: FLEET ASSET REPLACEMENT FUND             |               |               |              |
|   | FY17 ACTUAL | FY18 ACTUAL | FY19 ADOPTED | FY19 REVISED | EXPENDITURES BY DEPARTMENT                  | FY20 PROPOSED | FY20 APPROVED | FY20 ADOPTED |
| _ |             |             |              |              | COUNTY ASSETS                               |               |               |              |
|   | 0           | 6,359       | 0            | 0            | Contractual Services                        | 10,000        | 0             | 0            |
|   | 0           | 0           | 0            | 0            | Materials & Supplies                        | 6,576         | 0             | 0            |
|   | 0           | 1,845,165   | 7,334,503    | 7,334,503    | Capital Outlay                              | 9,002,349     | 0             | 0            |
|   | 0           | 1,851,524   | 7,334,503    | 7,334,503    |   | 9,018,925     | 0             | 0            |
|   |             |             |              |              | UNAPPROPRIATED BALANCE                      |               |               |              |
|   | 0           | 4,605,816   | 0            | 0            | UNAPPROPRIATED BALANCE                      | 0             | 0             | 0            |
|   | 0           | 4,605,816   | 0            | 0            |   | 0             | 0             | 0            |
|   | 0           | 6,457,340   | 7,334,503    | 7,334,503    | FUND TOTAL                                  | 9,018,925     | 0             | 0            |
|   |             |             |              | FUND 35      | 002: FLEET ASSET REPLACEMENT FUND           |               |               |              |
|   | FY17 ACTUAL | FY18 ACTUAL | FY19 ADOPTED | FY19 REVISED | REVENUE DETAIL                              | FY20 PROPOSED | FY20 APPROVED | FY20 ADOPTED |
|   |             |             |              |              | OVERALL COUNTY                              |               |               | . ,          |
|   | 0           | 35,918      | C            |              | 0 50270 - Interest Earnings                 | 0             | 0             | 0            |
|   | 0           | 35,918      | 3 0          | )            | 0   | 0             | 0             | 0            |
|   |             |             |              |              | COUNTY ASSETS                               |               |               |              |
|   | 0           | 0           | 4,333,045    | 4,333,04     | 5 50000 - Beginning Working Capital         | 6,279,480     | 0             | 0            |
|   | 0           | 0           | 25,000       | 1            | 0 50270 - Interest Earnings                 | 85,000        | 1             | 0            |
|   | 0           | 1,653,422   | 2,513,636    |              | 6 50310 - Internal Service Reimbursement    | 2,654,445     | 0             | 0            |
|   | 0           | 4,768,000   | 462,822      | 1            | 2 50320 - Cash Transfers In                 | 0             | o o           | 0            |
|   | 0           | L           |              |              | 0 50340 - Proceeds from Capital Asset Sales | 0             | 0             | 0            |
|   | 0           | 6,421,422   | 7,334,503    | 7,334,50     | 3   | 9,018,925     | 0             | 0            |
|   | 0           | 6,457,340   | 7,334,503    | 7,334,50     | 3 FUND TOTAL                                | 9,018,925     | o             | 0            |
|   |             |             |              |              |   |               |               |              |

#### **FUND 3503: INFORMATION TECHNOLOGY FUND**

| FY17 ACTUAL | FY18 ACTUAL | FY19 ADOPTED | FY19 REVISED | REVENUE BY CATEGORY AND CLASS   | FY20 PROPOSED | FY20 APPROVED | FY20 ADOPTED |
|-------------|-------------|--------------|--------------|---------------------------------|---------------|---------------|--------------|
|             |             |              |              |                                 |               |               |              |
| 7,669,251   | 4,093,071   | 1,878,031    | 1,878,031    | TOTAL BEGINNING WORKING CAPITAL | 7,500,360     | 0             | 0            |
|             |             |              |              | LICENSES & PERMITS              |               |               |              |
| 74          | 0           | 0            | 0            | Licenses                        | 0             | 0             | 0            |
| 74          | 0           | 0            | 0            |                                 | 0             | 0             | 0            |
|             |             |              |              | SERVICE CHARGES                 |               |               |              |
| 0           | 18,000      | 0            |              | IG Charges for Services         | 0             | 0             | 0            |
| 191,180     | 270,884     | 167,715      |              | Services Charges                | 216,465       | 0             | 0            |
| 191,180     | 288,884     | 167,715      | 167,715      |                                 | 216,465       | 0             | 0            |
| 34,892      | 85,576      | 0            | 0            | TOTAL INTEREST                  | 0             | 0             | 0            |
|             |             |              |              | OTHER                           |               |               |              |
| 2,500       | 0           | 0            | 0            | Dividends/Refunds               | 0             | 0             | 0            |
| 141,008     | 0           | 0            | 0            | Fines/Forfeitures               | 0             | 0             | 0            |
| 43,242      | 3,703       | 0            | 0            | Miscellaneous                   | 0             | 0             | 0            |
| 0           | 1,726       | 0            | 0            | Nongovernmental Grants          | 0             | 0             | 0            |
| 4,422       | 25,460      | 0            | 0            | Sales                           | 0             | 0             | 0            |
| 42,926,112  | 53,605,792  | 56,758,034   | 56,778,034   | Service Reimbursements          | 60,971,370    | 0             | 0            |
| 43,117,284  | 53,636,681  | 56,758,034   | 56,778,034   |                                 | 60,971,370    | 0             | 0            |
| 0           | 1,500,000   | 0            | 0            | TOTAL FINANCING SOURCES         | 0             | 0             | 0            |
| 51,012,681  | 59,604,212  | 58,803,780   | 58,823,780   | FUND TOTAL                      | 68,688,195    | 0             | 0            |
|             |             |              | FUND 350     | 3: INFORMATION TECHNOLOGY FUND  |               |               |              |
| FY17 ACTUAL | FY18 ACTUAL | FY19 ADOPTED | FY19 REVISED | EXPENDITURES BY DEPARTMENT      | FY20 PROPOSED | FY20 APPROVED | FY20 ADOPTED |
|             |             |              |              | COUNTY ASSETS                   |               |               |              |
| 23,491,543  | 24,747,579  | 28,950,202   | 28,903,032   | Personnel                       | 31,447,534    | 0             | 0            |
| 2,735,780   | 3,067,525   | 1,911,000    | 1,958,182    | Contractual Services            | 1,786,257     | 0             | 0            |
| 16,396,315  | 19,974,270  | 26,038,561   | 25,552,336   | Materials & Supplies            | 28,473,287    | 0             | 0            |
| 468,131     | 739,820     | 1,553,403    | 2,059,616    | Capital Outlay                  | 5,513,097     | 0             | 0            |
| 0           | 21,750      | 0            | 0            | Debt Service                    | 0             | 0             | 0            |
| 43,091,768  | 48,550,945  | 58,453,166   | 58,473,166   |                                 | 67,220,175    | 0             | 0            |
|             |             |              |              | CASH TRANSFERS TO               |               |               |              |
| 0           | 0           | 0            | 0            | Cash Transfers Out              | 0             | 0             | 0            |
| 0           | 1,500,000   | 0            | 0            | Internal Loans Remittances      | 0             | 0             | 0            |
| 5,295,863   | 0           | 0            | 0            | IT Capital Fund                 | 1,468,020     | 0             | 0            |
| 5,295,863   | 1,500,000   | 0            | 0            |                                 | 1,468,020     | 0             | 0            |

|             | FUND 3503: INFORMATION TECHNOLOGY FUND |              |              |   |               |               |              |  |  |  |
|-------------|--|--------------|--------------|---|---------------|---------------|--------------|--|--|--|
| FY17 ACTUAL | FY18 ACTUAL                            | FY19 ADOPTED | FY19 REVISED | EXPENDITURES BY DEPARTMENT                      | FY20 PROPOSED | FY20 APPROVED | FY20 ADOPTED |  |  |  |
| CONTINGENCY |  |              |              |   |               |               |              |  |  |  |
| 0           | 0                                      | 350,614      | 350,614      | CONTINGENCY                                     | 0             | 0             | 0            |  |  |  |
| 0           | 0                                      | 350,614      | 350,614      |   | 0             | 0             | 0            |  |  |  |
|             | UNAPPROPRIATED BALANCE                 |              |              |   |               |               |              |  |  |  |
| 2,625,051   | 9,553,267                              | 0            | 0            | UNAPPROPRIATED BALANCE                          | 0             | 0             | 0            |  |  |  |
| 2,625,051   | 9,553,267                              | 0            | 0            |   | 0             | 0             | 0            |  |  |  |
| 51,012,681  | 59,604,212                             | 58,803,780   | 58,823,780   | FUND TOTAL                                      | 68,688,195    | 0             | 0            |  |  |  |
|             | FUND 3503: INFORMATION TECHNOLOGY FUND |              |              |   |               |               |              |  |  |  |
| FY17 ACTUAL | FY18 ACTUAL                            | FY19 ADOPTED | FY19 REVISED | REVENUE DETAIL                                  | FY20 PROPOSED | FY20 APPROVED | FY20 ADOPTED |  |  |  |
|             |  |              |              | OVERALL COUNTY                                  |               | !             |              |  |  |  |
| 5,898,147   | 2,061,446                              | 0            | (            | 50000 - Beginning Working Capital               | 0             | 0             |              |  |  |  |
| 34,892      | 85,576                                 | 0            | (            | 50270 - Interest Earnings                       | 0             | 0             | (            |  |  |  |
| 5,933,039   | 2,147,022                              | 0            | C            | )   | 0             | 0             |              |  |  |  |
|             |  |              |              | COUNTY ASSETS                                   |               |               |              |  |  |  |
| 1,771,104   | 2,031,624                              | 1,878,031    | 1,878,031    | 50000 - Beginning Working Capital               | 7,500,360     | 0             |              |  |  |  |
| 74          | 0                                      | 0            | (            | 50220 - Licenses & Fees                         | 0             | 0             |              |  |  |  |
| 191,180     | 270,884                                | 167,715      | 167,715      | 50235 - Charges for Services                    | 216,465       | 0             |              |  |  |  |
| 0           | 18,000                                 | 0            | (            | 50236 - Charges for Services, Intergovernmental | 0             | 0             |              |  |  |  |
| 4,422       | 25,460                                 | 0            | (            | 50250 - Sales to the Public                     | 0             | 0             |              |  |  |  |
| 141,008     | 0                                      | 0            | (            | 50280 - Fines and Forfeitures                   | 0             | 0             |              |  |  |  |
| 2,500       | 0                                      | 0            | (            | 50290 - Dividends & Rebates                     | 0             | 0             |              |  |  |  |
| 0           | 1,726                                  | 0            | (            | 50302 - Donations, Unrestricted, Operating      | 0             | 0             |              |  |  |  |
| 42,926,112  | 53,605,792                             | 56,758,034   | 56,778,034   | 50310 - Internal Service Reimbursement          | 60,971,370    | 0             |              |  |  |  |
| 0           | 1,500,000                              | 0            | (            | 50325 - Internal Loans Proceeds                 | 0             | 0             |              |  |  |  |
| 38,806      | 0                                      | 0            | (            | 50340 - Proceeds from Capital Asset Sales       | 0             | 0             |              |  |  |  |
| 1,333       | 1,165                                  | 0            | (            | 50350 - Write Off Revenue                       | 0             | 0             |              |  |  |  |
| 3,103       | 2,538                                  | 0            | (            | 50360 - Miscellaneous Revenue                   | 0             | 0             |              |  |  |  |
| 45,079,643  | 57,457,189                             | 58,803,780   | 58,823,780   |   | 68,688,195    | 0             | (            |  |  |  |
| 51,012,681  | 59,604,212                             | 58,803,780   | 58,823,780   | FUND TOTAL                                      | 68,688,195    | 0             | O            |  |  |  |

#### **FUND 3504: MAIL DISTRIBUTION FUND**

| FY17 ACTUAL | FY18 ACTUAL                       | FY19 ADOPTED | FY19 REVISED | REVENUE BY CATEGORY AND CLASS     | FY20 PROPOSED | FY20 APPROVED | FY20 ADOPTED |  |
|-------------|-----------------------------------|--------------|--------------|-----------------------------------|---------------|---------------|--------------|--|
| FIIT ACTUAL | FITS ACTUAL                       | FILE ADOFTED | F113 KEVISED | REVENUE BY CATEGORY AND CLASS     | FIZOFROFOSED  | FIZU AFFROVED | FIZU ADOFIED |  |
|             |                                   |              |              |                                   |               | _             | _            |  |
| 824,346     | 1,034,813                         | 716,430      | 716,430      | TOTAL BEGINNING WORKING CAPITAL   | 1,087,116     | 0             | 0            |  |
|             |                                   |              |              | SERVICE CHARGES                   |               |               |              |  |
| 73,218      | 0                                 | 0            |              | IG Charges for Services           | 0             | 0             | 0            |  |
| 73,218      | 0                                 | 0            | 0            |                                   | 0             | 0             | 0            |  |
|             |                                   |              |              |                                   |               |               |              |  |
| 6,649       | 10,727                            | 7,300        | 7,300        | TOTAL INTEREST                    | 6,500         | 0             | 0            |  |
|             |                                   |              |              | OTHER                             | , ,           |               |              |  |
| 41          | 150                               | 0            |              | Miscellaneous                     | 0             | 0             | 0            |  |
| 1,546       | 828                               | 1,000        | 1,000        |                                   | 1,000         | 0             | 0            |  |
| 2,633,039   | 2,545,005                         | 2,876,545    |              | Service Reimbursements            | 3,360,936     | 0             | 0            |  |
| 2,634,626   | 2,545,983                         | 2,877,545    | 2,877,545    |                                   | 3,361,936     | 0             | 0            |  |
| 3,538,839   | 3,591,523                         | 3,601,275    | 3,601,275    | FUND TOTAL                        | 4,455,552     | 0             | 0            |  |
|             | FUND 3504: MAIL DISTRIBUTION FUND |              |              |                                   |               |               |              |  |
| FY17 ACTUAL | FY18 ACTUAL                       | FY19 ADOPTED | FY19 REVISED | EXPENDITURES BY DEPARTMENT        | FY20 PROPOSED | FY20 APPROVED | FY20 ADOPTED |  |
|             |                                   | I            |              | COUNTY ASSETS                     |               |               |              |  |
| 1,010,206   | 1,070,487                         | 1,257,822    | 1,258,391    | Personnel                         | 1,353,052     | 0             | 0            |  |
| 18,153      | 26,317                            | 27,579       |              | Contractual Services              | 1,019,732     | 0             | 0            |  |
| 1,511,563   | 1,618,003                         | 1,847,454    |              | Materials & Supplies              | 1,420,790     | 0             | 0            |  |
| 0           | 0                                 | 468,420      |              | Capital Outlay                    | 461,978       | 0             | 0            |  |
| 2,539,921   | 2,714,807                         | 3,601,275    | 3,601,275    |                                   | 4,255,552     | 0             | 0            |  |
|             |                                   |              |              | CONTINGENCY                       |               |               |              |  |
| 0           | 0                                 | 0            | 0            | CONTINGENCY                       | 200,000       | 0             | 0            |  |
| 0           | 0                                 | 0            | 0            |                                   | 200,000       | 0             | 0            |  |
|             |                                   |              |              | UNAPPROPRIATED BALANCE            |               |               |              |  |
| 998,918     | 876,716                           | 0            | 0            | UNAPPROPRIATED BALANCE            | 0             | 0             | 0            |  |
| 998,918     | 876,716                           | 0            | 0            |                                   | 0             | 0             | 0            |  |
| 3,538,839   | 3,591,523                         | 3,601,275    | 3,601,275    | FUND TOTAL                        | 4,455,552     | 0             | 0            |  |
|             | FUND 3504: MAIL DISTRIBUTION FUND |              |              |                                   |               |               |              |  |
| FY17 ACTUAL | FY18 ACTUAL                       | FY19 ADOPTED | FY19 REVISED | REVENUE DETAIL                    | FY20 PROPOSED | FY20 APPROVED | FY20 ADOPTED |  |
|             | ı                                 | 1            |              | OVERALL COUNTY                    |               | 1             | <u> </u>     |  |
| 824,346     | 35,896                            | 0            | )            | 50000 - Beginning Working Capital |               | 0             | 0            |  |
| 6,649       | 1                                 |              | 1            | 0 50270 - Interest Earnings       |               |               | 1            |  |
| 830,995     | 35,896                            | . 0          |              | 0                                 |               | 0             | 0            |  |

| FUND 3504: MAIL DISTRIBUTION FUND |               |              |              |   |               |               |              |  |  |
|-----------------------------------|---------------|--------------|--------------|---|---------------|---------------|--------------|--|--|
| FY17 ACTUAL                       | FY18 ACTUAL   | FY19 ADOPTED | FY19 REVISED | REVENUE DETAIL                                  | FY20 PROPOSED | FY20 APPROVED | FY20 ADOPTED |  |  |
| •                                 | COUNTY ASSETS |              |              |   |               |               |              |  |  |
| 0                                 | 998,918       | 716,430      | 716,430      | 50000 - Beginning Working Capital               | 1,087,116     | 0             | C            |  |  |
| 73,218                            | 0             | 0            | 0            | 50236 - Charges for Services, Intergovernmental | 0             | 0             | (            |  |  |
| 1,546                             | 828           | 1,000        | 1,000        | 50250 - Sales to the Public                     | 1,000         | 0             | (            |  |  |
| 0                                 | 10,727        | 7,300        | 7,300        | 50270 - Interest Earnings                       | 6,500         | 0             | C            |  |  |
| 2,633,039                         | 2,545,005     | 2,876,545    | 2,876,545    | 50310 - Internal Service Reimbursement          | 3,360,936     | 0             | C            |  |  |
| 41                                | 0             | 0            | 0            | 50350 - Write Off Revenue                       | 0             | 0             | C            |  |  |
| 0                                 | 150           | 0            | 0            | 50360 - Miscellaneous Revenue                   | 0             | 0             | 0            |  |  |
| 2,707,844                         | 3,555,628     | 3,601,275    | 3,601,275    |   | 4,455,552     | 0             | 0            |  |  |
| 3,538,839                         | 3,591,523     | 3,601,275    | 3,601,275    | FUND TOTAL                                      | 4,455,552     | 0             | 0            |  |  |

#### **FUND 3505: FACILITIES MANAGEMENT FUND**

|                 |               |              |              | US. FACILITIES IMANAGEMENT FOND | -             |               |              |  |
|-----------------|---------------|--------------|--------------|---------------------------------|---------------|---------------|--------------|--|
| FY17 ACTUAL     | FY18 ACTUAL   | FY19 ADOPTED | FY19 REVISED | REVENUE BY CATEGORY AND CLASS   | FY20 PROPOSED | FY20 APPROVED | FY20 ADOPTED |  |
|                 |               |              |              |                                 |               | _             | _            |  |
| 298,533         | 3,257,048     | 1,876,050    | 1,876,050    | TOTAL BEGINNING WORKING CAPITAL | 3,600,000     | 0             | 0            |  |
|                 |               |              |              | LICENSES & PERMITS              |               |               |              |  |
| 28,940          | -20,996       | 0            |              | Licenses                        | 0             |               |              |  |
| 28,940          | -20,996       | 0            | 0            |                                 | 0             | 0             | 0            |  |
| SERVICE CHARGES |               |              |              |                                 |               |               |              |  |
| 1,075,061       | 1,218,825     | 1,174,618    |              | Facilities Management           | 1,200,290     | 0             | 0            |  |
| 892,180         | 1,062,276     | 897,109      | 897,109      | IG Charges for Services         | 949,103       | 0             | 0            |  |
| 23,582          | 7,657         | 0            | 0            | Services Charges                | 7,593         | 0             | 0            |  |
| 1,990,824       | 2,288,758     | 2,071,727    | 2,071,727    |                                 | 2,156,986     | 0             | 0            |  |
| 2 127           | E2 260        | 0            | 0            | TOTAL INTEREST                  | 0             | 0             | O            |  |
| 2,137           | 53,369        | U            | Ū            | OTHER                           | Ū             | Ū             | ·            |  |
| 8,256           | 13,393        | 0            | n            | Dividends/Refunds               | 0             | 0             | 0            |  |
| 2,506           | 60,882        | 3,068,000    |              | Miscellaneous                   | 50,000        | 0             | 0            |  |
| 630             | 0             | 0            |              | Nongovernmental Grants          | 0             | 0             | 0            |  |
| -1,541          | -58,183       | 0            |              | Other Miscellaneous             |               | 0             | 0            |  |
| 0               | 56            | 0            |              | Sales                           |               | 0             | 0            |  |
| 34,549,932      | 36,579,164    | 49,313,821   |              | Service Reimbursements          | 62,297,806    | 0             | 0            |  |
| 34,559,783      | 36,595,313    | 52,381,821   | 52,381,821   |                                 | 62,347,806    | 0             | 0            |  |
|                 |               |              |              |                                 |               |               |              |  |
| 697,250         | 200,000       | 287,215      | 287,215      | TOTAL FINANCING SOURCES         | 185,000       | 0             | 0            |  |
| 37,577,466      | 42,373,492    | 56,616,813   | 56,616,813   | FUND TOTAL                      | 68,289,792    | 0             | 0            |  |
|                 |               |              | FUND 35      | 05: FACILITIES MANAGEMENT FUND  |               |               |              |  |
| FY17 ACTUAL     | FY18 ACTUAL   | FY19 ADOPTED | FY19 REVISED | EXPENDITURES BY DEPARTMENT      | FY20 PROPOSED | FY20 APPROVED | FY20 ADOPTED |  |
| •               |               |              |              | COUNTY MANAGEMENT               |               |               |              |  |
| 0               | 0             | 0            | 0            | Materials & Supplies            | 0             | 0             | 0            |  |
| 0               | 0             | 0            | 0            |                                 | 0             | 0             | 0            |  |
|                 | COUNTY ASSETS |              |              |                                 |               |               |              |  |
| 10,291,405      | 10,559,183    | 13,805,495   | 13,805,495   | Personnel                       | 14,863,083    | 0             | 0            |  |
| 10,593,731      | 10,178,092    | 7,632,124    | 7,632,124    | Contractual Services            | 8,054,489     | 0             | 0            |  |
| 13,618,890      | 16,247,482    | 31,323,370   | 31,323,370   | Materials & Supplies            | 44,534,991    | 0             | 0            |  |
| 10,124          | 201,268       | 0            | 0            | Capital Outlay                  | 0             | 0             | 0            |  |
| 477,566         | 326,168       | 3,324,956    | 3,324,956    | Debt Service                    | 0             | 0             | 0            |  |
| 34,991,716      | 37,512,193    | 56,085,945   | 56,085,945   |                                 | 67,452,563    | 0             | 0            |  |

| FUND 3505: FACILITIES MANAGEMENT FUND |             |              |              |                                   |               |               |              |  |
|---------------------------------------|-------------|--------------|--------------|-----------------------------------|---------------|---------------|--------------|--|
| FY17 ACTUAL                           | FY18 ACTUAL | FY19 ADOPTED | FY19 REVISED | EXPENDITURES BY DEPARTMENT        | FY20 PROPOSED | FY20 APPROVED | FY20 ADOPTED |  |
| CASH TRANSFERS TO                     |             |              |              |                                   |               |               |              |  |
| 0                                     | 231,757     | 244,504      | 244,504      | Asset Preservation Fund           | 193,838       | 0             | 0            |  |
| 260,604                               | 0           | 0            | 0            | Asset Replacement Revolving Fund  | 0             | 0             | 0            |  |
| 550,088                               | 199,519     | 286,364      | 286,364      | Capital Improvement Fund          | 313,973       | 0             | 0            |  |
| 0                                     | 0           | 0            | 0            | Cash Transfers Out                | 0             | 0             | 0            |  |
| 810,692                               | 431,276     | 530,868      | 530,868      |                                   | 507,811       | 0             | 0            |  |
| CONTINGENCY                           |             |              |              |                                   |               |               |              |  |
| 0                                     | 0           | 0            | 0            | CONTINGENCY                       | 329,418       | 0             | 0            |  |
| 0                                     | 0           | 0            | 0            |                                   | 329,418       | 0             | 0            |  |
|                                       |             |              |              | UNAPPROPRIATED BALANCE            |               |               |              |  |
| 1,775,058                             | 4,430,024   | 0            | 0            | UNAPPROPRIATED BALANCE            | 0             | 0             | 0            |  |
| 1,775,058                             | 4,430,024   | 0            | 0            |                                   | 0             | 0             | 0            |  |
| 37,577,466                            | 42,373,492  | 56,616,813   | 56,616,813   | FUND TOTAL                        | 68,289,792    | 0             | 0            |  |
| FUND 3505: FACILITIES MANAGEMENT FUND |             |              |              |                                   |               |               |              |  |
| FY17 ACTUAL                           | FY18 ACTUAL | FY19 ADOPTED | FY19 REVISED | REVENUE DETAIL                    | FY20 PROPOSED | FY20 APPROVED | FY20 ADOPTED |  |
|                                       |             | •            | •            | OVERALL COUNTY                    |               | •             | •            |  |
| 298,533                               | 3,257,048   | 0            |              | 50000 - Beginning Working Capital | 329,418       | 0             |              |  |
| 2,137                                 | 53,369      | 0            |              | 50270 - Interest Earnings         | 0             | 0             |              |  |
| 300,670                               | 3,310,417   | 0            |              | 0                                 | 329,418       | 0             |              |  |

|             | FUND 3505: FACILITIES MANAGEMENT FUND |              |              |   |               |               |              |  |  |
|-------------|---------------------------------------|--------------|--------------|---|---------------|---------------|--------------|--|--|
| FY17 ACTUAL | FY18 ACTUAL                           | FY19 ADOPTED | FY19 REVISED | REVENUE DETAIL  | FY20 PROPOSED | FY20 APPROVED | FY20 ADOPTED |  |  |
| '           | COUNTY ASSETS                         |              |              |   |               |               |              |  |  |
| 0           | 0                                     | 1,876,050    | 1,876,050    | 50000 - Beginning Working Capital   | 3,270,582     | 0             | 0            |  |  |
| 28,940      | -20,996                               | 0            | 0            | 50220 - Licenses & Fees   | 0             | 0             | 0            |  |  |
| 23,582      | 7,657                                 | 0            | 0            | 50235 - Charges for Services  | 7,593         | 0             | 0            |  |  |
| 892,180     | 1,062,276                             | 897,109      | 897,109      | 50236 - Charges for Services, Intergovernmental   | 949,103       | 0             | 0            |  |  |
| 1,075,061   | 1,218,825                             | 1,174,618    | 1,174,618    | 50240 - Property and Space Rentals  | 1,200,290     | 0             | 0            |  |  |
| 0           | 56                                    | 0            | 0            | 50250 - Sales to the Public   | 0             | 0             | 0            |  |  |
| 8,256       | 13,393                                | 0            | 0            | 50290 - Dividends & Rebates   | 0             | 0             | 0            |  |  |
| 630         | 0                                     | 0            | 0            | 50302 - Donations, Unrestricted, Operating  | 0             | 0             | 0            |  |  |
| 0           | 0                                     | 0            | 0            | 50307 - Internal Service Reimbursement, Facilities<br>Service Requests - Personnel            | 1,946,817     | 0             | 0            |  |  |
| 0           | 0                                     | 0            | 0            | 50308 - Internal Service Reimbursement, Enhanced<br>Building Services                         | 3,188,702     | 0             | 0            |  |  |
| 0           | 0                                     | 0            | 0            | 50309 - Internal Service Reimbursement, Facilities<br>Service Requests - Materials & Services | 10,353,181    | 0             | 0            |  |  |
| 34,549,932  | 36,579,164                            | 49,313,821   | 49,313,821   | 50310 - Internal Service Reimbursement  | 46,809,106    | 0             | 0            |  |  |
| 697,250     | 200,000                               | 287,215      | 287,215      | 50320 - Cash Transfers In   | 185,000       | 0             | 0            |  |  |
| 2,500       | 56,178                                | 3,068,000    | 3,068,000    | 50350 - Write Off Revenue   | 0             | 0             | 0            |  |  |
| 7           | 4,704                                 | 0            | 0            | 50360 - Miscellaneous Revenue   | 50,000        | 0             | 0            |  |  |
| -1,541      | -58,183                               | 0            | 0            | 95104 - Settle All Revenue  | 0             | 0             | 0            |  |  |
| 37,276,796  | 39,063,076                            | 56,616,813   | 56,616,813   |   | 67,960,374    | 0             | 0            |  |  |
| 37,577,466  | 42,373,492                            | 56,616,813   | 56,616,813   | FUND TOTAL  | 68,289,792    | 0             | 0            |  |  |

### Capital Budget

Below is a list of program offers, and their budgets, dedicated in-part or entirely to capital projects for each of the three capital groups: Transportation, Facilities, and Information Technology (IT). The Adopted budget will include individual project budgets.

### **Transportation**

**Transportation Capital (91018A):** \$50,854,689 across the Road (1501), Bicycle Path Construction (1503), Willamette River Bridge (1509), Sellwood Bridge Replacement (2511), and Burnside Bridge Fund (2515) for projects to maintain and enhance County-owned bridges, roads, and bicycle and pedestrian pathways.

#### **Facilities**

Facilities Capital Improvement Program (78205): \$18,404,497 across the Capital Improvement Fund (2507) and the Asset Replacement Revolving Fund (2503) primarily for projects in high need Tier II and Tier III buildings.

**Facilities Capital Asset Preservation Program (78206):** \$16,514,395 in the Asset Preservation Fund (2509) for projects to maintain Tier I buildings which are designated for long-term retention.

**Facilities Downtown Courthouse (78212):** \$111,683,096 in the Downtown Courthouse Capital Fund (2500) for construction of a new courthouse.

**Library Construction Fund (78213):** \$5,332,881 in the Library Capital Construction Fund (2506) for projects in Library District buildings.

Health Headquarters Construction (78214): \$7,500,000 in the Health Headquarters Capital Fund (2510) to finish up with the new headquarters and clinic facility. A project construction audit will be completed in FY 2020.

Multnomah County Sheriff's Office (MCSO) Facilities Relocation and Reconfiguration (78218): \$4,255,896 in the Hansen Building Replacement Fund (2512) for development and execution of a strategy to house the Sheriff's Office.

Department of Community Justice (DCJ) East County Facility (78220): \$6,000,000 in the CIP Fund 2507 to renovate a three building development property located on a 2.46 acre site at 1245-1415 SE 122nd Ave in Portland. It will also be used by the Joint Office of Homeless Services.

Multnomah County Detention Center (MCDC) Detention Electronics (78221): \$3,400,000 in the CIP Fund 2507 to upgrade the intercom and video surveillance systems at the Multnomah County Detention Center.

### fy2020 proposed budget

### Facilities (cont.)

MCSO River Patrol Boathouses Capital Improvements (78227): \$1,033,521 in the CIP Fund 2507 for repairs to the Multnomah County Sheriff's Office (MCSO) River Patrol boathouses and related facilities.

MCDC Cell Lighting and Window Covers (78228): \$300,000 in the CIP Fund 2507 to replace of wall-mounted cell lights and complete the cell window cover project to prevent suicides.

### Information Technology (IT)

**IT Innovation & Investment Projects (78301):** \$1,154,479 in the IT Capital Fund 2508 for IT capital projects currently in progress as well as funding for replacement of high risk software applications.

**DART Assessment & Taxation System Upgrade (72035):** \$1,386,360 in the Financed Projects Fund (2504) to complete the new Assessment & Taxation system.

**Cybersecurity (78318):** \$468,020 in the IT Capital Fund 2508 to improve IT security by adding second layer authentication, providing network access control and implementing privileged access and identity management.

**CRIMES Replacement (78319):** \$1,219,286 in the IT Capital Fund 2508 to replace a case management system used by the District Attorney's Office.

**IT ERP Program (78320):** \$6,500,000 in the ERP Project Fund 2513 to implement additional features, stabilize systems, business processes and support structures, decommission legacy systems and archive data. The ERP system went live on January 1, 2019.

Corporate Broadband Network Infrastructure Replacement (78321): \$1,000,000 in the Information Technology Capital Fund 2508 for the design phase of a new broadband infrastructure replacement solution. This is funded by the General Fund.

**Electronic Medical Records Corrections Health Juvenile Detention (78322):** \$1,000,000 in the Information Technology Capital Fund 2508 to replace paper medical records at the Juvenile Justice Center with an electronic medical records system. This is funded by the General Fund.

Capital Project Management Software (78323): \$1,000,000 in the Information Technology Capital Fund 2508 to integrate Facilities capital management software with the ERP system.

# Financial and Budget Policies

## fy2020 **proposed** budget

## **Table of Contents**

| Goals   | 3  |
|---|----|
| Financial Forecasts for the General Fund                      | 3  |
| Tax Revenues  | 4  |
| Federal/State Grant and Foundation Revenues                   | 7  |
| Recovery of Indirect Costs                                    | 8  |
| Use of One-Time-Only Resources                                | 9  |
| User Fees, Sales, and Service Charges                         | 10 |
| Budgeted General Fund Reserves                                | 11 |
| General Fund Contingency                                      | 13 |
| Capital Asset and Transportation Planning Policies            |    |
| Capital Improvement Plan - Facilities and Property Management |    |
| Best Use or Disposition of Surplus Property Policy            | 16 |
| Transportation Financing                                      | 16 |
| Information Technology Capital Projects Financing             | 17 |
| Insurance Coverage for Large Capital Projects                 | 17 |
| Long-Term Liabilities   | 18 |
| Other Fund Balances   | 21 |
| Internal Service Funds  |    |
| Investments Banking, Services and Cash Management             | 24 |
| Short-term and Long-term Debt Financings                      | 25 |
| Interfund Loans   |    |

| <b>Financial</b> | and | <b>Budget</b> | <b>Policies</b> |
|------------------|-----|---------------|-----------------|
|                  |     |               |                 |

fy2020 **proposed** budget

(this page intentionally left blank)

### Goals

The goals of the County's financial policies are:

- 1. To preserve capital through prudent budgeting and financial management.
- 2. To achieve the most productive use of County funds that meets the goals of the Board of County Commissioners.
- 3. To achieve a stable balance between the County's ongoing financial commitments and the continuing revenues available to the County.
- 4. To leverage local dollars with Federal and State funding/grants.
- 5. To support accountability to the citizens of Multnomah County.

It is the intention of the Multnomah County Board of Commissioners to comply with all federal and statutory requirements, Generally Accepted Accounting Principles (GAAP), and Governmental Accounting Standards Board (GASB) directives (see Multnomah County's Ordinance No. 1101).

# Financial Forecasts for the General Fund

Policy Statement

Governments at all levels should forecast major revenues and expenditures. The forecast should extend at least three to five years beyond the budget period and be regularly monitored and updated. It should be clearly stated and available to participants in the budget process, as should its underlying assumptions and methodology. The forecast should also be referenced in the final budget document. To improve future forecasting, the variances between previous forecasts and actual amounts should be analyzed. The variance analysis should identify all factors that influence revenue collections, expenditure levels, and forecast assumptions.

The Board of County Commissioners recognizes the importance of developing a combined revenue and expenditure forecast. The Budget Office will prepare a five-year financial forecast for the General Fund to assess the long-term financial implications of current, as well as proposed, policies and programs. The forecast will detail assumptions regarding both short-term and long-term financial issues facing the county. Those assumptions will guide the development of appropriate financial strategies to achieve the goals outlined above. The forecast will be referenced on the County's website and incorporated in the annual budget document. The General Fund revenue and expenditure forecast will:

- 1. Provide an understanding of available funding;
- 2. Evaluate financial risk;
- 3. Assess the likelihood that services can be sustained;
- 4. Assess the level at which capital investment can be made;
- 5. Identify future commitments and resource demands;
- 6. Identify the key variables that might change the level of revenue; and
- 7. Identify one-time-only resources and recommend appropriate uses.

Status

The County is in compliance with this policy.

## Tax Revenues

State statutes and the County Code provide Multnomah County with the ability to raise revenue through taxation. The County currently uses the following taxes:

- 1. Property Taxes are governed by state statute and the Oregon Constitution and are levied for the following purposes:
  - a "Permanent Rate" is available for general uses, that is set at \$4.34 per \$1,000 of assessed value.
- 2. Business Income Tax is set at 1.45% of net business income generated in Multnomah County. This tax is authorized by County Code, Chapter 12.
- 3. Motor Vehicle Rental Tax is set at 17% of the value of rental fees. The first 14.5% is available for general uses. The remaining 2.5% supports the Oregon Convention Center under an agreement with the Metropolitan Service District. This tax is authorized by County Code, Chapter 11.
- 4. Transient Lodging Tax is set at 11.5% of the room rent charged by hotel operators. Nearly all of the County proceeds from this tax are used to support the Oregon Convention Center and other tourist amenities under an agreement with the Metropolitan Service District. This tax is authorized by County Code, Chapter 11.
- 5. Motor Vehicle Fuel Tax is set at 3 cents per gallon of gasoline (or diesel) sold in Multnomah County. The proceeds of this tax are restricted to transportation programs. This revenue is shared by Multnomah County and the cities of Portland, Gresham, Troutdale, and Fairview. This tax is authorized by County Code, Chapter 11.

The Board recognizes that taxation is necessary to provide public services to the citizens of the county. When considering changes to the County's tax structure, the Board will consider:

- The ability of taxpayers to pay the taxes;
- The impact of taxes imposed by the County on other local governments;
- The effect of taxes on the county economy;
- The administrative and collection costs of the taxes; and
- The ease with which the taxes can be understood by taxpayers.

State statutes allow the County to levy "local option" taxes that are not allowed to exceed five years. It is the intent of the Board to use this short-term revenue source to fund priority service programs only after all other sources of revenue have been analyzed and have been determined not to be feasible.

All decisions to levy taxes are made in an atmosphere of intense public and internal debate, particularly with regard to the progressivity of the tax, its administrative cost, its impact on the regional economy, its effect on other

#### **Policy Statement**

# Financial and Budget Policies

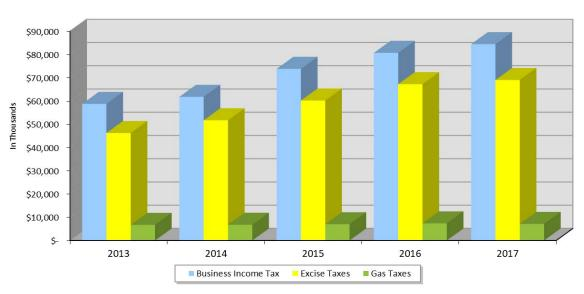
# fy2020 proposed budget

# Status

local governments, and the degree to which the tax might be acceptable to the public.

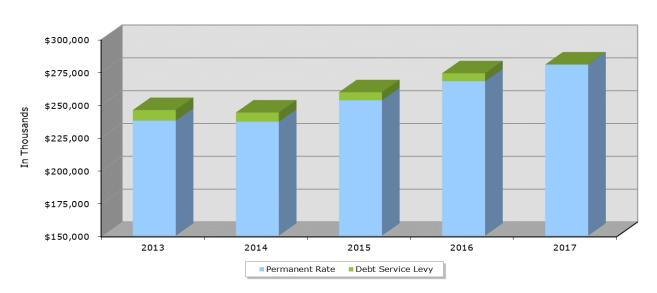
The County's tax revenues represent about 42% of the total Governmental Fund Type revenues (General and Special Revenue Funds). The following graphs depict actual tax revenue by source (\$ in thousands). No new taxes are proposed in the FY 2019 budget.

### Other Tax Revenue By Source



| Other Tax Revenue               | 2013      | 2014      | 2015      | 2016      | 2017      |
|---------------------------------|-----------|-----------|-----------|-----------|-----------|
| Business Income Tax             | \$58,750  | \$61,800  | \$73,825  | \$80,710  | \$84,450  |
| Excise Taxes                    | 46,227    | 51,703    | 60,199    | 67,238    | 69,037    |
| Gas Taxes                       | 6,707     | 6,753     | 6,993     | 7,356     | 7,126     |
| <b>Total Other Tax Revenues</b> | \$111,684 | \$120,256 | \$141,017 | \$155,304 | \$160,613 |

### **Property Tax Revenue**



| Property Tax Revenue        | 2013      | 2014      | 2015      | 2016      | 2017      |
|-----------------------------|-----------|-----------|-----------|-----------|-----------|
| Permanent Rate              | \$237,587 | \$236,802 | \$253,126 | \$267,597 | \$280,241 |
| Debt Service Levy           | 8,085     | 6,998     | 6,116     | 6,075     | 108       |
| <b>Total Property Taxes</b> | \$245,672 | \$243,800 | \$259,242 | \$273,672 | \$280,349 |

# Federal/State Grant and Foundation Revenues

**Policy Statement** 

Grants and foundation funds are used, and provide significant leverage, to support an array of County services. All of these revenues are restricted to a specific purpose, such as health and social services or public safety. Reimbursements made to the County as a result of leveraging outside resources are considered to be unrestricted General Fund revenue unless the spending is specifically detailed by Grantor or Foundation.

The Board understands that grants and private sources present opportunities and risks. They allow the County to provide basic or enhanced levels of service and to cover gaps in services, but they may also commit the County to serving larger or different groups of clients which would put pressure on County generated revenues if the grant were withdrawn. When applying for a grant, the Board will consider:

- 1. Whether the funds are aligned with the County's mission and goals.
- 2. Opportunities for leveraging other funds to continue the program.
- 3. The amount of locally generated revenue required to supplement the revenue source.
- 4. Whether the revenue will cover the full cost of the proposed program, or whether the County is expected to provide program support and administrative overhead. It is the intent of the County to recover all costs related to grant and foundation revenues.
- 5. The degree of stability of the funding source.
- 6. Whether decline or withdrawal of the revenue creates an expectation that the County will continue the program.
- 7. How County programs can maximize revenue support from state or federal sources.
- 8. Whether the funds are used for pilot or model programs and will result in a more efficient and/or effective way of doing business.

Departments will provide the Board with a notice of intent (NOI) before applying for grant funding (see Administrative Procedure BCC-1). The Board requires the resources to be used in accordance with any stipulated restrictions and prior to using unrestricted revenues including General Fund appropriations for the same program or purpose. Money (or goods) donated to the County for a specific program or purpose are considered to be restricted resources and not subject to this policy.

Federal grants will be governed by a written Grant Management Manual. The Manual will cover all the items addressed in the Uniform Administrative Guidelines (Chapters I and II, Part 200 Uniform Guidance, Cost Principles and Audit Requirements for Federal Awards). The Manual will be ratified annually by the Board and will include any applicable updates resulting from changes in federal standards.

The County is in compliance with this policy.

Status

# Recovery of Indirect Costs

**Policy Statement** 

Status

The Federal government recognizes identifiable overhead costs are incurred in providing services to support grants and contracts. Therefore, the Office of Management and Budget (OMB) establishes principles and standards to provide a uniform approach for determining costs and to promote effective program delivery, efficiency and better relationships between governmental units and the Federal government. The County's indirect cost allocation plan is prepared annually in accordance with Chapters I and II, part 200 in the Uniform Administrative Requirements, Cost Principles and Audit Requirements for Federal Awards as published in the Federal Register on December 26, 2013, or commonly referred to as "Uniform Grant Guidance".

It is the policy of the Board to recover from dedicated revenue sources the full cost of programs supported by those sources.

The exception to the above policy occurs when the grantor agency does not allow the grantee to charge indirect costs or allows only a fixed amount or a maximum indirect cost rate. The Board will have the final authority to accept a grant that does not allow the recovery of all or part of indirect costs. In that event, the General Fund will absorb any indirect cost attributable to the program.

If a grantor agency only allows a fixed amount or a maximum percentage indirect cost rate, departments are required to first fully recover the central indirect cost rate prior to recovering the department indirect cost rate.

The County updates the plan annually and the Chief Financial Officer certifies the accuracy of its indirect cost rate proposal and cost allocation plan. For further information, see the Finance Cost Allocation Plans website at https://multco.us/finance/cost-allocation-plans.

# Use of One-Time-Only Resources

**Policy Statement** 

Unrestricted one-time-only resources present organizations with temptations that are hard to resist. In the short run it appears more beneficial to allocate such resources to the highest priority public service that would otherwise be unfunded than to restrict them to costs associated with one-time needs and those that will not recur in following years. However, the result of this practice is to expand operational levels and public expectations beyond the capacity of the organization to generate continuing funding. This inevitably produces shortfalls and crises. Sustaining an ongoing program level by deferring necessary expenditures or by incurring future obligations also inevitably produces shortfalls and crises.

It is the policy of the Board that the County will fund ongoing programs with ongoing revenues, and to restrict the allocation of one-time revenues to nonrecurring expenditures.

Examples of one time revenues include:

- Proceeds on the sale of capital assets
- Business Income Taxes collected in excess of budgeted revenues
- General Fund ending fund balance in excess of budgeted balance

As the ending balance in the General Fund is typically the largest sources of one-time-only resources, it is the policy of the Board that departments may not propose to carryover appropriations from one year to the next.

When the County budgets unrestricted one-time-only resources, the Board will first set these funds aside for reserves. If reserve requirements have been met, one-time only resources can be allocated to projects or programs that will not require future financial commitments. The Board will consider the following when allocating these one-time-only resources:

- 1. After fully funding reserves as established by policy, 50% of any remaining one-time only resources will be allocated to the capitalization, or recapitalization, of major County facilities projects.
- 2. One-time only spending proposals for projects or pilot programs, particularly investments that may result in innovative ideas or technology, long-term efficiencies or savings that do not require ongoing support.
- 3. Bridge or gap financing for exiting programs for a finite period of time.

During budget deliberations, the Budget Director is responsible for providing a list of sources and uses of one-time-only funds and informing the Chair and the Board on the recommended use of the funds received. With this information, the Board is able to appropriate and direct one-time-only resources to infrequent and unique expenditures in an effort to achieve compliance with this policy.

Status

# User Fees, Sales, and Service Charges

Policy Statement

Status

State and local governments use charges and fees to fund the provision of goods and services. Charges are voluntary payments that are used to finance traditional governmental services. A fee is imposed as a result of a public need to regulate activities, typically related to health, safety or other protective purposes. Fees result in the purchase of a privilege or authorization and are applied to such activities as restaurant inspections, building permits and marriage licenses.

User fees are generally intended to cover all the costs or an agreed upon portion of the costs for providing services. Inflation or increased service delivery can erode the established user fees if the cost of service increases faster than revenue from fee increases.

It is the general policy of the Board that user fees and service charges be established at a level to recover 100% of the costs to provide services. Exceptions to this policy will be made depending on the benefit to the user of the service, the ability of the user to pay for the service, the benefit to County citizens, and the type of service provided.

User fees and service charges collected by County agencies will be periodically reviewed. Based on this review, the Chair will make recommendations to the Board regarding proposed changes to fee or service charge schedules. Revenues generated from sales (and commissions on sales) of goods and services sold in County-owned or leased facilities are to be credited to the County's General Fund unless:

- 1. They are generated for inmate welfare commissary operations;
- 2. They are generated in Library facilities used for Library operations;
- 3. They are generated by internal service providers and offset rates charged to departments;
- 4. The Board grants an exception.

The Budget Office provides an annual comprehensive review of fees and charges (more information can be found at https://multco.us/budget/master-fee-schedule). Departments are generally responsible for ongoing review of fees and charges associated with their operations during the year

# Budgeted General Fund Reserves

Using all available ongoing revenue each year to pay for ongoing programs can result in fluctuations in program levels as revenues vary from one year to the next. Adding programs in one year (based on positive short term receipts) can cause the same or other programs to be cut in the next year if costs outpace revenues. This has a detrimental effect on service delivery over time, reducing efficiency and causing budgetary and political problems that can be avoided if program decisions are made in the context of the County's long-term financial capacity. The County's General Fund is weighted toward a handful of revenues that make up approximately 90% of total resources. Because the revenue stream is not very diverse, and the major source of General Fund revenue is limited by the State Constitution, it is critical that the County maintain an appropriate level of reserves.

It is a goal of the County to build a more diverse revenue stream. Further, the County may want an additional reserve in order to offset the volatility of or lack of diversity in the revenue stream.

Maintaining an appropriate reserve helps the County maintain its favorable bond rating, which is currently Aaa from Moody's Investors Service for both the County's General Obligation bonds and Full Faith and Credit Bonds. Moody's generally established benchmark for the General Fund Balance or reserve is a dollar amount equal to at least 10% of actual General Fund revenues.

Moody's general guidelines for issuing bond ratings presume that an entity has a sufficiently diverse revenue stream to enable it to sustain adversity of any one of the revenue sources. In addition, the guidelines presume that the entity is not facing future liabilities it will be unable to meet or that it has adopted and followed a plan to address significant known liabilities.

The Board understands that to avoid financial instability, continuing requirements should be insulated from temporary fluctuations in revenues.

It is the goal of the Board to fund and maintain a General Fund budgeted reserve, designated as unappropriated fund balance and funded at approximately 10% of the "corporate" revenues of the General Fund and the Special Revenue Video Lottery Fund. Corporate revenues are defined as revenues that are available for general use and over which the Board has complete discretion.

Corporate revenues include Property Tax, Business Income Tax, Motor Vehicle Rental Tax, State Revenue Sharing (Cigarette, Liquor, Video Lottery, and Amusement Device Taxes), and Interest Earnings. These revenue sources account for approximately 90% of total General Fund resources excluding Beginning Working Capital.

# **Policy Statement**

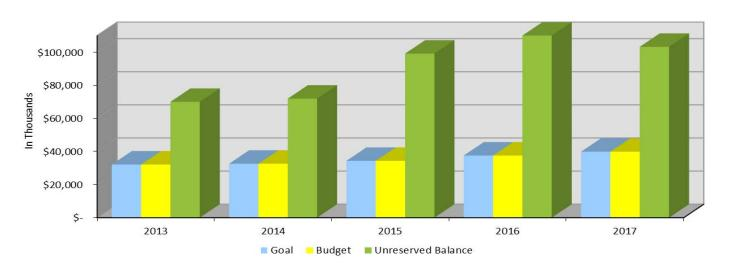
The budgeted reserve account in the General Fund is to be used when overall revenue growth\* falls below the rate of annual revenue change achieved during the prior ten years. In years when basic revenue growth falls below long-term average growth, the Board will reduce the unappropriated fund balance to continue high priority services that could not otherwise be funded by current revenues. If the reserve account is so used, to maintain fiscal integrity, a reserve restoration plan will be included in the adopted budget following the fiscal year in which the reserve fell below the 10% level.

The FY 2019 reserves are budgeted at \$43.4 million based on current forecasts.

The following graph shows the reserve goal, budget and actual unreserved fund balance (\$ in thousands). The budgeted reserves do not include funds budgeted in contingency.

## Status

### Unreserved Fund Balance (Budgetary Basis)



| General Fund Reserves | 2013     | 2014     | 2015     | 2016      | 2017      |
|-----------------------|----------|----------|----------|-----------|-----------|
| Goal                  | \$32,100 | \$32,600 | \$34,322 | \$37,529  | \$39,855  |
| Budget                | 32,100   | 32,600   | 34,322   | 37,529    | 39,855    |
| Unreserved Balance    | \$69,956 | \$71,894 | \$99,087 | \$110,389 | \$103,188 |

<sup>\*&</sup>quot;Growth" is defined as total increase in fiscal year compared to the amount of prior fiscal year, adjusted for changes in collection method, accrual method, or legislation defining the rate or terms under which the revenue is to be collected.

# General Fund Contingency

**Policy Statement** 

General Fund contingency transfers have a significant effect on the annual budget process by reducing the amount of ending fund balance that is carried over to the subsequent fiscal year as beginning working capital. Contingency transfers should be reviewed in the context of other budget decisions so that high priority programs and projects are not jeopardized.

The Board understands that in order to avoid financial instability, continuing obligations cannot increase faster than continuing revenues. It is the policy of the Board to establish an emergency contingency account in the General Fund, as authorized by ORS 294.352, each fiscal year during the budget process. The account will be funded at a level consistent with actual use of transfers from contingency during the prior ten years.

To maintain financial stability, the following guidelines should be used by the Board in considering requests for transfers from the General Fund Contingency Account:

- 1. One-time-only allocations.
- 2. Contingency funding limited to the following:
  - Emergency situations which, if left unattended, will jeopardize the health and safety of the community.
  - Unanticipated expenditures necessary to keep a public commitment or fulfill a legislative or contractual mandate, or which have been demonstrated to result in significant administrative or programmatic efficiencies that cannot be covered by existing appropriations.
- 3. The Board may, when it adopts the budget for a fiscal year, specify programs it wishes to review during the year and increase the Contingency account to provide funding to support those programs if it chooses. Contingency funding of such programs complies with this policy.

The Budget Director is responsible for informing the Board if contingency requests submitted for Board approval meet the criteria of this policy. In addition, each year the Budget Director will provide an annual report to the Board detailing the prior fiscal year's contingency actions. This report will include the total dollar amount of contingency requests, dollar amount approved, and dollar amount that did not meet the criteria of this policy.

Status

Capital
Asset and
Transportation
Planning
Policies

Capital
Improvement
Plan - Facilities
and Property
Management

Capital financial management policies demonstrate to the credit rating industry and prospective investors (bond buyers) the County's commitment to sound financial management. Adherence to adopted policies ensures the integrity of the planning process and leads to maintaining or improving bond ratings and lowering the cost of capital.

It is the policy of the Board that the County will attempt to meet its capital maintenance, replacement or acquisition requirements on a pay-as-you-go basis. If the dollar amount of the capital requirement cannot be met on a pay-as-you-go basis, if it is financially beneficial to issue bonds or other debt instruments, and if the project has been determined to benefit future citizens, the County will evaluate the feasibility of issuing a long term debt financing instrument.

As of close of FY17, Multnomah County owned 80 buildings with a historical cost of approximately \$451 million, and an estimated replacement cost of \$1.4 billion (including soft costs; excluding land acquisition). Structural and systems replacement in the County's capital plan is largely a non-discretionary activity. That is, the question is not whether such expenditures are necessary but in what year to schedule the expenditure on particular projects. Deferral of capital improvements and maintenance creates an unacceptable unfunded liability and contributes to further deterioration of properties. It is the goal of the Board to fund the County's capital needs at approximately 2% of the cost of County Tier 1 and Tier II buildings, equivalent to depreciating the facilities over a 50-year period. Only "fire-life-safety" and urgent capital projects will be considered for Tier III buildings, to avoid further investment in these facilities until they are disposed of.

The Facilities and Property Management Division shall maintain an inventory of the capital needs in all owned County facilities. An evaluation process and rating system shall be implemented and managed by Facilities and Property Management to assist in determining which projects to propose for funding each year.

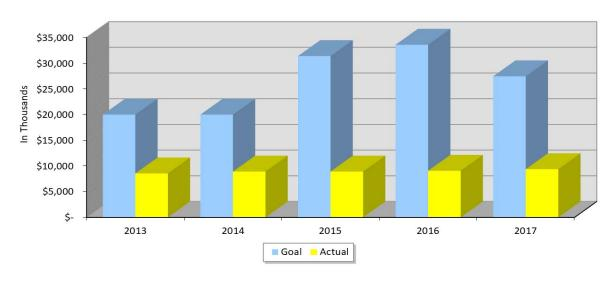
Any remaining balance of the Fund shall be maintained as a long-term reserve. During the annual budget development process the Director of the Facilities and Property Management (FPM) division is directed to update the five-year Capital Improvement Plan (CIP). The Plan shall provide for and prioritize maintenance projects, anticipated major improvements to County capital assets and any additional replacement of capital assets. The Plan shall include major construction to be undertaken by the County, regardless of funding source. The Plan will be reviewed and updated annually, and submitted to the Board of County Commissioners as part of the annual budget (see Five Year Capital Improvement Plan).

### Status

The five year CIP is updated and presented to the Board annually. The County is not in compliance with the policy goal to fund capital needs at a rate of 2% of the replacement cost of buildings, but has increased fees charged to tenants in County owned buildings in an effort to reach the goal over time.

The following graph depicts the annual infrastructure spending goal and actual expenditures (\$ in thousands). The goal refers to a level of ongoing expenditures.

### Infrastructure Expenditures



|        | 2013     | 2014     | 2015     | 2016     | 2017     |
|--------|----------|----------|----------|----------|----------|
| Goal   | \$20,000 | \$20,000 | \$31,400 | \$33,600 | \$27,459 |
| Actual | \$8,554  | \$8,918  | \$8,917  | \$9,070  | \$9,377  |

Best Use or Disposition of Surplus Property Policy

Transportation Financing

Status

The Board will make the final determination on the best use or disposition of the property identified. When deciding on the best use or disposition of surplus property, the Board will consider that the proceeds from the sale of unrestricted property may be allocated in the following prioritized manner:

- 1. Credited to the Asset Preservation Fund to provide reserves to meet future capital needs in Tier I facilities.
- Credited to the Capital Improvement Fund to provide resources for future capital projects, deferred maintenance, or capital acquisition/ construction.
- 3. Retire outstanding debt related to the disposed of or surplus property.
- 4. Used to increase General Fund reserves to achieve full funding according to these policies.

In addition property may be traded for other properties or may be leased to other agencies in order to provide services or carry out the mission of the County.

Multnomah County owns, operates and maintains approximately 300 miles of urban and rural roads and 30 bridge structures, six of which are Willamette River bridges (Sauvie Island, Broadway, Burnside, Morrison, Hawthorne and Sellwood). Ongoing maintenance and improvements to the transportation infrastructure are necessary for economic growth, to alleviate existing transportation problems, and to maintain the livability of the region.

It is the policy of the Board to support statewide and regional funding for transportation-related needs. If state and regional funding is inadequate, the County works with jurisdictions within its boundaries to address the transportation funding needs of local governments.

Multnomah County's Transportation Capital Improvement Plan and Program (CIPP) biennial update for 2014 to 2018 was presented to the Board of County Commissioners on May 2015 (presented annually through the budget process). The purpose of the CIPP is to ensure limited public funds are invested in transportation projects providing the greatest public benefit. The CIPP is fully updated every five years and reviewed biennially. The update to the plan identified numerous road, fish passage culvert, and bridge capital projects along with associated seismic upgrades. Substantial investment is required to meet these needs.

The Chair and Board continue to raise the awareness of the challenges faced by the County due to the shortfall of transportation revenue. The Board's acceptance of the CIPP forms the basis for the selection and funding of road and bridge projects. They are working with the Regional, State and Federal partners to address transportation funding issues. More information can be found at https://multco.us/transportation-planning/plans-and-documents.

# Financial and Budget Policies

# fy2020 proposed budget

Information Technology Capital Projects Financing

Multnomah County owns, operates, and maintains a significant investment in information technology (IT) equipment, software, and infrastructure. Maintaining and upgrading IT infrastructure is increasingly a non-discretionary activity, as County operations grow ever more reliant on information technology to deliver services efficiently.

The Board recognizes that adequate capital equipment replacement and upgrade funding is essential to avoid costly repair, replacement, or failure of major IT capital assets. During the annual budget development process the Director of the Department of County Assets is directed to update a five-year IT Asset Replacement Plan. The Plan shall provide for and prioritize major software projects, anticipated major improvements to County IT assets and infrastructure, and identify any additional replacement of IT assets. The plan and associated funding mechanisms shall be reviewed by the County Technology Council and approved annually by the Board of County Commissioners during the annual budget process.

Status

The Chief Information Officer will report to the board on the status of the projects during the annual budget process.

Insurance Coverage for Large Capital Projects In planning for large capital construction projects the County will consider and evaluate all options for providing insurance coverage on the project. Projects that are estimated to cost more than \$50 million may be insured through an Owner Controlled Insurance Program (OCIP). In those cases, the County will conduct an analysis of insurance options in advance of contract negotiations in order to determine whether an OCIP would be beneficial to the project.

# Long-Term Liabilities

**Policy Statement** 

Status

Governments are required to account for and report on long-term and other liabilities per Governmental Accounting Standards Board (GASB) pronouncements. Long-term liabilities reflect future obligations that have been incurred as a result of required or contractually obligated payments. The County recognizes the need to account for unfunded long-term liabilities and to develop a plan to manage them prudently.

Multnomah County has two long-term liabilities related to the cost of personnel. There are additional long-term liabilities associated with the County's self-insurance programs for liability and worker's compensation.

The County participates in the Public Employees Retirement System (PERS), a cost-sharing, multiple-employer defined benefit pension plan administered by the PERS Pension board. PERS provides retirement, disability, and death benefits to plan members and their beneficiaries. State statutes (ORS 238 and 238A) authorize the State to establish and amend all plan provisions. The PERS contribution requirements of the County are established and may be amended by the State. It is the policy and practice of the County to pay PERS obligations on an annual, pay-as-you-go basis. The rates assessed by the PERS Board also include an actuarial estimate of the amount required to provide for any unfunded liability that may exist.

The County also has incurred a liability associated with contractually obligated retiree healthcare benefits. This liability, commonly known as Other Post Employment Benefits (OPEB) is the sole responsibility of the County.

### **PERS Long Term Liability**

As of December 31, 2016, the County's unfunded PERS liability is approximately \$660 million. If it is determined that the County could realize a present value savings from pre-funding the liability, the Chief Financial Officer may recommend the sale of Pension Obligation Bonds (POBs).

In FY 2017 the County established the first of three planned side accounts with Oregon PERS. These funds are invested by PERS and earn the same rate of return as the overall PERS portfolio. Creation of a side account allows the County to more effectively mitigate anticipated increases in PERS rates. Reserves which are restricted for this purpose, will be used to establish this side account. In FY 2019, the County will have invested a total of \$75 million in PERS side accounts.

### **OPEB Long Term Liability**

As of January 1, 2017, the County's unfunded OPEB liability is approximately \$117 million. The County set a goal to achieve a funding level of 30% of the OPEB liability by the end of FY 2019. The Chief Financial Officer developed recommendations for funding the liability beyond FY 2018 and presented those for the Board's consideration. Funding to meet the OPEB, liability insurance, and worker's compensation liabilities is held in the form of reserves in the Risk Management Fund. The reserves are allocated, and reported to the state, by the Chief Financial Officer based on actuarial analysis. Reserves in the fund are considered set asides for the exclusive use of meeting these liabilities. As of June 30, 2017, actuarial liabilities are fully funded at 38%.

The County receives actuarial valuations for PERS and OPEB liabilities every two years. In connection with the County's OPEB actuarial valuations, the CFO and the County's actuaries will present the actuarial valuation on OPEB liabilities to the Board along with the CAFR presentation. The CFO may recommend OPEB funding structures to the Board based on the actuarial valuations and the County's Risk Management Fund. This will allow the Board to be better informed when considering funding options such as establishing a trust fund for the County's OPEB obligations. The County's next actuarial valuation will be as of January 1, 2018.

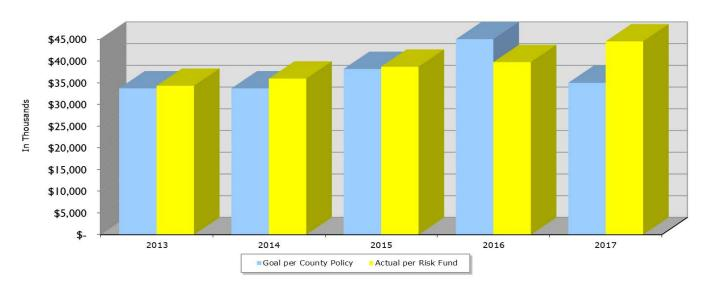
The following is the June 30, 2017 funding level of each liability (\$ in thousands):

| Liability<br>Description | Total<br>Liability | Amount<br>Funded | Percent<br>Funded | Added per Risk<br>Fund Statement |
|--------------------------|--------------------|------------------|-------------------|----------------------------------|
| Self Insurance (1)       | \$11,089           | \$11,700         | 106%              | \$11,695,804                     |
| Post Retirement (2)      | 116,510            | 44,496           | 38%               | 44,496,309                       |
|                          |                    |                  |                   | \$56,192,113                     |

<sup>(1)</sup> GASB requires self-insurance claims be recorded as a liability in the financial statements.

<sup>(2)</sup> GASB requires employer paid benefits extended to retirees be disclosed in the financial statements. Liability reflects the most recent unfunded actuarial accrued liability amount per Mercer actuarial report.

### Other Post-Employment Benefits Liability Funding



|        | 2013     | 2014     | 2015     | 2016     | 2017     |
|--------|----------|----------|----------|----------|----------|
| Goal   | \$33,678 | \$33,678 | \$38,156 | \$45,787 | \$34,953 |
| Actual | \$34,275 | \$35,925 | \$38,663 | \$39,726 | \$44,496 |

# Other Fund Balances

Policy Statement

Balances also exist in funds other than the General Fund. These fund balances are held for a variety of purposes. For example, balances in capital project funds may represent the unspent portion of projects approved by the Board in a prior year's budget. Balances may exist in debt service funds to ensure compliance with bond covenants. Other fund balances account for reserves that are held for asset replacement.

The Government Accounting Standards Board (GASB) has developed a statement – known as GASB 54 – that clarifies how fund balances are accounted for financial reporting purposes. The standard aims to enhance the usefulness of fund balance information by providing clearer fund balance classifications that can be more consistently applied.

It is the policy of the County to adhere to the GASB 54 guidelines and the following fund balance classifications that have been established.

- Restricted for resources constrained on use by externally imposed creditors (such as through debt covenants), grantors, contributors, or laws or regulations of other governments or constraints imposed by law through constitutional provisions or enabling legislation.
- Committed for resources constrained on use authorized by the Board
  of County Commissioners via resolution or ordinance. For the purposes
  of the GASB statement, resolutions and ordinances are considered to be
  equally binding. Resources will be committed prior to June 30th and the
  amount may be determined at a subsequent date.
- Assigned for resources reported in the governmental funds outside
  of the General fund that are not otherwise restricted or committed.
   Assigned balances represent the residual balance in funds other than the
  General Fund and are approved as part of the annual budget process.
- Unassigned for fund balances not reported in any other category.
   Unassigned fund balances will only be reported in funds other than the General Fund. An unassigned fund balance occurs when restrictions and commitments of resources are greater than the fund balance in total.

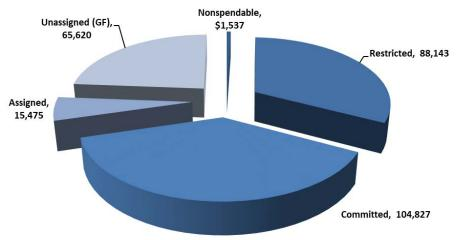
Accounting for resources in these categories is reported on the Combining Balance Sheet for each governmental fund type in the County's Comprehensive Annual Financial Report (CAFR).

The table and chart on the next page provide the balances in the Governmental Funds as of June 30, 2017. The County is in compliance with this policy.

Status

| Governmental Funds  | Balances on June 30, 2017 |
|---------------------|---------------------------|
| Nonspendable        | \$1,537                   |
| Restricted          | 88,143                    |
| Committed           | 104,827                   |
| Assigned            | 15,475                    |
| Unassigned (GF)     | 65,620                    |
| Total fund balances | \$275,602                 |

# Governmental Fund Balances Reported at June 30, 2017 (amounts reported in thousands)



# Internal Service Funds

**Policy Statement** 

Status

The purpose of establishing internal service funds is to identify and allocate costs related to the provision of specific goods and services within the County.

Internal Service funds will be used to account for business operations and charge for goods or services provided to other departments or agencies on a cost-reimbursement basis. Periodically the rates charged will be compared to other public or private sector operations to ensure that pricing is competitive. The internal service fund charges will include asset replacement charges (depreciation) to ensure that adequate funds will be available to purchase replacement assets.

The charges may include a contingency or reserve amount not to exceed 10% of operating expenditures as recommended in the Auditor's 2011 Financial Condition Report (https://multco.us/file/18858/download) to ensure that service reimbursements charged to other departments are maintained at a relatively constant level. Rates will be trued up on an annual basis, thereby eliminating excess reserves.

The County is in compliance with this policy.

# Investments Banking, Services and Cash Management

**Policy Statement** 

Multnomah County maintains an active investment program. In accordance with ORS 294.135, investment transactions are governed by a written investment policy, which specifies objectives, diversification goals, limitations, and reporting requirements. The investment policy sets guidelines for diversification that are more stringent than those allowed by State statute, reflecting the County's strategic preference for a conservative investment approach. The investment policy is ratified annually by the Board of County Commissioners and includes any applicable updates resulting from changes in state statutes (ORS 294 and 295).

In addition, the County uses an independent Investment Advisory Board to review the County's policy and investment performance and contracts with an investment advisor to provide non-discretionary advisor services. The investment advisor assists in developing investment strategies, assists in the execution of trades, prepares monthly and quarterly investment portfolio performance reports, and monitors portfolio compliance to applicable rules and regulations. The current policy can be found at the following link: https://multco.us/finance/investments.

Banking services shall be solicited at least every five years on a competitive basis. The Chief Financial Officer (or their designee) is authorized to act as the County's "Custodial Officer" responsible for performing the treasury functions of the County under state statute and the County's Home Rule Charter.

Treasury regularly analyzes and monitors the County's cash flow. Cash balances are reported in the monthly Investment Report prepared by Treasury. Historically, the County's low point for cash occurs prior to the time that Property Tax revenue is received in November. If necessary, and when there is a financial benefit to the County, the Chief Financial Officer may recommend the issuance of short-term, Tax and Revenue Anticipation Notes (TRAN). It is the policy of the County to issue TRANs only when there is a favorable interest rate environment or when internal sources will not cover the projected cash flow shortfall.

Status

The County is in compliance with this policy.

Shortterm and Long-term Debt Financings

**Policy Statement** 

The County is authorized to issue debt under state statute (ORS, 287A) which establishes limits on the amount of debt that may be issued. In addition to the legal debt limits the County has imposed an internal limit on the issuance of debt that is expressed as a percentage of budgeted General Fund revenues.

The County's Debt Management Manual sets guidelines to comply with applicable State statutes, County imposed debt limitations, and Internal Revenue Service requirements. The Manual covers all aspects of debt financing from selecting the method of sale through bond closeout. The Debt Management Manual is reviewed annually by the Chief Financial Officer and, as requested, by the Municipal Debt Advisory Commission within the State Treasurer's Office.

It has been the County's policy to issue debt for public projects that provide long-term benefit to County residents. Under no circumstances will the County fund ongoing operations with the proceeds of long-term debt.

When issuing debt, the County will follow the Government Finance Officers Association recommended practice of selecting and managing the method of sale. As noted above, debt issuance is limited by state statute. The limit on voter approved, General Obligation Bonds is 2% of the real market value assessed within the County. The limit on all other debt instruments is 1% of the real market value assessed within the County. However, the County further limits non voter- approved debt supported by the County General Fund to an annual debt payment amount that will not exceed 5% of General Fund budgeted revenues. Likewise, debt that is supported by other funds will be limited to 5% of the total revenues of the supporting fund unless dedicated revenue sources are pledged for repayment of debt service. Annual debt service payments should never exceed the minimum level of General Fund reserves, (10% of annual General Fund revenues), providing the County with the ability to meet annual debt payment obligations in the case of severe budgetary challenges. The statutory and General Fund debt limitations are highlighted in the table below.

| Limitation            | Basis for Limit  | Value of Limit  | Debt Capacity |
|-----------------------|------------------|-----------------|---------------|
| Statutory - GO Bonds  | 2% of RMV        | 158,551,847,377 | 3,171,036,948 |
| Statutory - All Other | 1% of RMV        | 158,551,847,377 | 1,290,826,474 |
| County Policy         | 5% of GF Revenue | n/a             | 25,268,000    |

# Financial and Budget Policies

# fy2020 proposed budget

The different types of financings the County may use to fund its major capital acquisitions or improvements are:

- General Obligation Bonds (requires voter approval)
- Full Faith and Credit Obligations
- Revenue Bonds
- Capital Lease-Purchases
- Leases

Where debt is issued to finance capital projects, the term should be limited to the economic life of the financed asset. In general it is the Board's policy that debt issuances not exceed 20 years. However, when market conditions warrant or when a specific asset would have a longer useful life, the Chief Financial Officer may recommend a longer term of issuance.

The Chief Financial Officer regularly reviews and analyzes opportunities to refinance debt. It is the policy of the Board to enter into refinance agreements when net present value savings exceed 3% of the outstanding principal balance. Over the past several years, the County has taken an aggressive approach to debt management. All of the current debt issues that could be refinanced have been.

A schedule of the County's outstanding debt obligations as of July 1, 2018 can be found in Volume One of the FY 2019 budget in the Summaries tab.

Status

# Interfund Loans

**Policy Statement** 

An interfund loan is defined as a transfer between funds or fund types within the County for an approved amount and a definite plan of repayment in a specified period of time. Interfund loans are subject to ORS 294.468 and are designed to provide financing resources to address cash flow needs in County operations or capital financing plans. Interfund loans are either operating or capital and shall meet the requirements noted below:

- An Operating Interfund Loan is a loan made for the purpose of paying operating expenses.
- A Capital Interfund Loan is a loan made for the purpose of financing the design, acquisition, construction, installation, or improvement of real or personal property and not for the purpose of paying operating expenses.

Interfund loan requests must be reviewed and approved by the County's Chief Financial Officer and Budget Director prior to a request for authorization from the Board of County Commissioners. Interfund loans must be authorized by a Board Resolution, stating the fund from which the loan is made, to the fund needing the loan, the purpose and intent for which the loan is made, the principal amount of the loan, the interest rate at which the loan shall be repaid (if applicable), and a schedule for repayment of principal and interest. In addition, interfund loans:

- 1. Shall not be made from reserve funds, debt service funds, or any other funds restricted by law, constitutional provisions, bond covenants, grantor requirements, Board resolutions or ordinances, unless the restrictions on these funds allow for the purpose of the interfund loan.
- 2. Shall not be used to fund ongoing operations unless specifically approved by Board resolution.
- Shall be granted only after it has been demonstrated that reasonable consideration was given to other potential resources available to the fund and when the loan is required to meet a pressing need or to take advantage of a special opportunity.
- 4. Shall not exceed 10 years for any capital interfund loan; shall not extend beyond the end of the next fiscal year for an operating interfund loan.
- 5. May be made only if there is a likely expectation that the fund receiving the loan will have the ability to repay it. If not, the use of an interfund transfer should be considered if appropriate.
- 6. May be repaid in advance without any additional accrual of interest (if applicable) or any other penalties.
- 7. Must be made in compliance with all other statutory requirements and limitations of ORS 294.468.

No County fund shall carry a deficit cash balance for more than four months during any 12 month period without written authorization of the CFO. Absent authorization, department responsible for a fund shall be required to initiate a request for an interfund loan to be presented to the Board.

The County is in compliance with this policy.

Status

Although the goal of the County's budget is to provide information that is concise and understandable, the complexities of public finance and Oregon State Budget law can be confusing for those not familiar with the budget process. The Glossary of Terms contains many of the key words and terms used in the County's budget to help the reader. Following the Glossary of Terms is a list of acronyms commonly used by Multnomah County.

### -A-

**Accrual Basis.** Method of accounting in which revenue is recorded when measurable and earned, and expenses are recognized when a good or a service is used.

**Adopted Budget.** Financial plan adopted by the Board of County Commissioners for the fiscal year that forms the basis for appropriations.

**Ad Valorem Tax.** A property tax computed as a percentage of the value of taxable property. Based on the Assessed Value.

**Advance Refunding.** Advance refunding means selling new bonds, all or part of which are to be used to pay an outstanding bond one year or more after the advance refunding bond is issued and before any right to call or otherwise retire the old bond issue arises.

**Appropriation.** Authorization for spending a specific amount of money for a specific purpose during a fiscal year. The appropriation can be changed during the year by board transfer, grants or the supplemental budget.

**Approved Budget.** The budget that has been approved by the Board of County Commissioners.

**Assessed Value.** The value set on real and personal taxable property as a basis for levying taxes. It is the lesser of the property's maximum assessed value (the value that grows by 3%) or real market value.

**Assessment Date.** January 1. The date on which the real market value of property is set.

**Audit.** The review and appraisal of the County's accounts and fiscal affairs conducted by an accountant. A report is issued by the auditor expressing an opinion about the financial statements and compliance with requirements.

### -B-

Balanced Budget. Oregon Administrative Rule requires jurisdictions within Oregon to propose and adopt balanced budgets. According to the State of Oregon, the definition of a balanced budget is an estimate of expenditures and resources whereby total resources in a fund equal the total expenditures and requirements for that fund, and the total of all resources equal the total of all expenditures and all requirements for all funds of the jurisdiction.

**Basis of Accounting**. The time various financial transactions are recorded (e.g., cash basis, the modified accrual basis or accrual basis).

**Beginning Working Capital.** An accounting term used to describe financial resources that are available in the current fiscal year because they were not expended in the previous fiscal year.

**Board of Commissioners**. As set forth in the Multnomah County Home Rule Charter, the Board of County Commissioners consists of four members, elected by district and a chair elected countywide for a four year term, who are devoted full-time to County's business.

**Bond.** A written promise to pay a specified sum of money (called the face value or principal amount), at a specified date or dates in the future, called the maturity date(s), together with periodic interest at a specific rate. Bonds issued by state governments or municipalities are generally exempt from tax.

**Bonded Debt** ("local improvement"). Borrowed monies for a capital construction project, approved by voters to be repaid by a tax levy.

**Budget.** Basis of the legal authorization for the expenditure of funds. A written plan of financial operation for estimating expenditures for one year, and the proposed means of financing the estimated expenditures. Must include a balanced statement of actual revenues and expenditures during each of the last two years, estimated revenues and expenditures for the current and upcoming year.

**Budget Committee**. Fiscal planning board of a local government, consisting of the five Commissioners, which authorizes the maximum for the tax levy.

**Budget Cycles**. The various developmental stages: REQUESTED (prepared by departments), the PROPOSED (prepared by County Chair), APPROVED (adjusted by the Board) and ADOPTED (adjusted/approved by the Board).

**Budget Director's Message.** Written explanation of the budget and the local government's financial priorities.

**Budget Officer (Director).** Person designated to assemble budget material and information and to physically prepare the proposed budget.

**Budget Period/Fiscal Year.** A 12-month period from July 1 through June 30 to which the annual operating budget applies.

**-C**-

Capital Expenditures/Capital Outlay. Expenditures on items or projects that have a useful life of three or more years, for which the initial costs exceed \$5,000. Examples include machinery, land, furniture, equipment, and building and infrastructure (roads and bridges) projects.

**Capital Project.** Any major repair, renovation or replacement of a current fixed asset that extends the useful operational life by at least five years or expands the capacity of an existing facility. Also includes construction of a new asset with a useful operational life of at least five years including roads, bridges, parks, marinas, and buildings.

**Capital Projects Fund.** A fund used to account for resources, such as bond sale proceeds, to be used for major capital purchase or construction projects. May be used for one or more projects.

**Cash Basis.** System of accounting under which revenues are accounted for only when received in cash, and expenditures are accounted for only when paid.

Categories of Measure 5 Limitation. The three categories in which taxes on property are placed before the constitutional limits can be tested: Education, General Government, Excluded from Limitation.

**Certificates of Participation.** Financing in which an individual buys a share of the lease revenues of an agreement made by a municipal or governmental entity, rather than the bond being secured by those revenues. This form of financing can be used by the municipal or government entity to circumvent restrictions that might exist on the amount of debt they might be able to take on.

**Classification**. A group of personnel positions which are enough alike in duties, authority, and responsibilities to require the same qualifications and the same pay for all positions in the group.

**Compression Loss.** The difference between property taxes actually imposed in a given year and property taxes that would have been imposed if Measure 5 limits did not exist. See Measure 5.

**Constraint.** Used in budgeting, a limitation set on the amount of General (or other funds) that may be used

by a program or department in a given fiscal year. Multnomah County sets a *constraint* on the amount of General Fund for which that departments may plan.

**Contingency.** An estimate in an operating fund for unforeseen spending that may become necessary.

**Contracted Services.** Expense of services rendered under contract by personnel who are not on the payroll of the jurisdiction, including all related expenses covered by the contract.

**Current Assets.** Assets available to finance current operations or to pay current liabilities.

**Current Liabilities**. Liabilities due within one year.

Current Year. The fiscal year in progress.

### -D-

**Debt Service Fund**. A fund established to account for payment of general long-term debt principal and interest.

**Discretionary Revenue**. Revenue not dedicated or restricted for a specific purpose. Local governments can spend these funds on any activity.

**Double Majority**. A term that refers to an election where at least 50 percent of the registered voters eligible to vote in the election cast a ballot and more than 50 percent voting approve the question.

### -E-

Efficiency Measure (Productivity). Efficiency measurement is a method for examining how effectively a program is performing its activities. This is an indicator that measures the cost of resources (e.g., in dollars, FTE, employee hours, time, etc.) per unit of output (e.g., per repair, per case, etc.).

**Employee Benefits.** Amounts paid on behalf of employees, excluding gross salary. These are fringe benefit payments not paid directly to employees, but are part of total compensation. Examples include health and life insurance, social security taxes, workers' compensation, and unemployment insurance.

**Encumbrance**. An obligation chargeable to an appropriation and for which part of the appropriation is reserved.

**Enterprise Fund**. A fund established to account for operations that are financed and operated in a manner similar to private business enterprises.

**Expenditures**. Total amount incurred if accounts are kept on an accrual or cash basis.

## -F-

**Fiduciary Fund**. A fund used to account for resources held for the benefit of parties outside the County.

**Financial Forecast**. A report prepared by the budget office that provides annual estimates of the revenues and expenditures for several years. The forecast uses both short and long-term forecasts to plan for the General Fund.

**Fiscal Year.** A 12-month period from July 1 through June 30 to which the annual operating budget applies.

**FTE**. Full Time Equivalent. The equivalent of one employee working full-time for one year.

**Full Faith and Credit.** A pledge of the general taxing power of a government for the payment of a debt obligation. See General Obligation Bonds.

**Fund.** A fiscal and accounting entity with self-balancing accounts to record cash and other financial resources, related liabilities, balances and changes, all segregated for specific, regulated activities and objectives. Fund types include: general, special revenue, debt service, capital projects, special

assessment, enterprise, internal service, trust and agency, and reserve.

**Fund Balance**. The excess of assets of a fund over its liabilities and reserves during a fiscal year. Also called Beginning Working Capital (BWC).

### -G-

**GASB.** Governmental Accounting Standards Board (GASB), which establishes and improves standards of state and local governmental accounting and external financial reporting.

**General Fund**. A fund used to account for most fiscal activities except for those activities requiring to be accounted for in another fund. Consists of discretionary and dedicated revenues.

**General Ledger**. A financial accounting system for recording and reporting actual expense and revenue activity.

General Obligation Bond. A common type of municipal bond backed by the credit and taxing power of the issuing jurisdiction rather than the revenue from a specific project. General obligation bonds are secured by the government's pledge to use legally available resources, including tax revenues, to repay bond holders. No assets are used as collateral.

**Grant**. Donation or contribution of cash or other assets to government from a third party, to be used or spent for a specified purpose, activity, or facility.

### -H-

**Home Rule Charter**. Voter-approved charter amendment that grants Multnomah County the authority to make its own laws.

### -1-

**Indirect Charges**. Administrative costs incurred by centralized activities and charged back to funds. Administrative costs include general administration, human resources, legal services, payroll and finance.

**Input Indicator.** Reports amount of resources such as financial, personnel, material that are devoted to a program. Financial and personnel data are the most common input measures.

**Interfund Loans**. Loans made by one fund to another. Loans must be repaid by the end of the ensuing year.

### -L-

**Levy.** Amount or rate of ad valorem tax certified by a local government for the support of governmental activities.

**Liabilities.** Debt or other legal obligation arising from transactions in the past that must be liquidated, renewed, or refunded at a future date, not including encumbrances.

**Line-item Budget**. The traditional form of budgeting where proposed expenditures are based on individual objects of expense within a department or division.

**Local Government.** Any city, county, port, school district, community college, public or quasi-public corporation commission operated by a separate board or commission; a municipality.

**Local Option Tax.** Voter approved temporary taxing authority that is in addition to the taxes generated by the permanent tax rate. Local option taxes can be for general operations, a specific purpose, or capital projects. They are limited to five years unless they are for a capital project, then they are limited to the useful life of the project or 10 years, whichever is less.

### -M-

**Mandates**. Activities required to be performed by local government. Requirements are legislated by state and federal government.

Maximum Assessed Value (MAV). The maximum taxable value limitation placed on real or personal property by the constitution. It can increase a maximum of three percent each year. The three percent limit may be exceeded if there are qualifying improvements made to the property, such as a major addition or new construction.

Measure 5 Constitutional Limits. In 1990, Oregon voters passed Measure 5 which established the maximum amount of tax on property that can be collected from an individual property in each category of limitation. (Art. XI, sect.11b, Or Const.). Property taxes dedicated for schools were capped at \$15.00 per \$1,000 of assessed value, and gradually lowered to \$5. Property taxes for other purposes were capped at \$10 per \$1,000.

Measure 50. In 1997, Oregon voters passed Measure 50, a revision of Measure 47 passed the prior year. These measures fundamentally changed the Oregon property tax system. Each jurisdiction was assigned a permanent tax rate limit. In addition, the assessed value of each property was reduced to FY 1998 and future increases in assessed value were capped. See Assessed Value and Permanent Tax Rate.

Modified Accrual Basis. A method of accounting where revenues and other financial resource increments, such as bond proceeds, are recognized when they become susceptible to accrual, that is, when they become both measurable and available (collectible) to finance expenditures for the current period.

**-O**-

**OAR.** Oregon Administrative Rule. Written to clarify Oregon law. Has the authority of law.

**Object Classification.** A grouping of expenditures, such as personal services, materials and services, capital outlay, debt services, and other types of requirements.

**Obligations**. The amounts of orders placed, contracts and subgrants awarded, goods and services received, and similar transactions during a given period that will require payment during the same or a future period.

Operating Rate. The rate determined by dividing the local government's operating tax amount by the estimated assessed value of the local government. This rate is needed when a local government wants to impose less tax than its permanent rate will raise.

**Ordinance.** A formal legislative enactment by the governing board of a municipality.

**Organizational Unit.** Any administrative subdivision of the local government, especially one charged with carrying on one or more specific functions, such as a department, office or division.

**ORS.** Oregon Revised Statute. Oregon laws established by the legislature.

**Outcome Measure (Results).** Designed to report the results of the service. It can often be described as a short-term (e.g., successful treatment completion), intermediate term (e.g., success by 3 or 6 months), or long-term outcome (e.g., 1 year or more). There should be a logical connection from outputs to meaningful outcomes, with activities supporting the results in a sequential fashion.

**Output Measure.** The most common type of indicator found in most performance measurement systems, reporting the number of units produced or services provided by the program. It describes the activities that a program has completed, but not necessarily their results. Data are typically reported as numbers and not percentages.

-P-

**Payroll Expenses**. Health and accident insurance premiums, Social Security, retirement contributions, workers' compensation and unemployment taxes are examples.

**Performance Management.** Using performance measurement information to help set performance goals, allocate and prioritize resources, inform managers to either confirm or change current policy or program direction to meet those goals, and report on the success of meeting those goals.

**Performance Measurement.** The process of developing meaningful, objective indicators that can be systematically tracked to assess progress made in achieving predetermined goals. Only after the development of meaningful measures and matched with regular review and use is an organization able to move to performance management.

Permanent Rate Limit. The maximum rate of ad valorem property taxes that a local government can impose. Taxes generated from the permanent rate limit can be used for any purpose. No action of the local government can increase a permanent rate limit.

**Program Budget**. A budget based on programs of work or projects.

**Program Evaluation**. Systematic collection of information about activities, characteristics and outcomes of programs to make judgments about the program, improve program effectiveness and/or informed decisions about future programming. The application of scientific research methods to estimate how much observed results, intended or not, are caused by program activities.

**Program Offer.** A proposal from a department(s) that is submitted to County Commissioners. The offer states the services to be provided, the performance expectations, and the cost.

**Property Taxes**. Ad valorem tax certified to the County Assessor by a local government unit.

**Proposed Budget**. The financial and operating plan prepared by the County Chair. It is submitted to the public for review and the Board of County Commissioners for approval.

-Q-

**Questica.** An internet-based program offer input template for use with the Multnomah County Budgeting Process.

**Quality Measure.** Reflects effectiveness in meeting customer expectations. Measures include reliability, accuracy, courtesy, competence, responsiveness, and completeness associated with the product or service. Customer satisfaction reflects the degree to which the customer's expectations of a service are met/exceeded. Lack of quality can also be measured.

-R-

Real Market Value (RMV). Amount of cash which could reasonably be expected by an informed buyer acting without compulsion, in an "arms-length" transaction during the taxing period for the property.

**Receipts**. Cash received unless otherwise qualified.

**Requirement.** Sum of all appropriated and unappropriated items in a fund. Total requirements must always equal total resources in a fund.

**Reserve Fund**. Established to accumulate money for a specific purpose, such as purchase of new equipment.

**Reserves.** General reserves are the unappropriated ending fund balance maintained at an equivalent of 10% of the corporate revenues (see Financial Policies). These are the resources maintained to ensure the future financial stability of the County.

**Resolution**. A formal order of a governing body; lower legal status than an ordinance.

**Resource**. Estimated beginning funds on hand plus anticipated receipts. See Revenues.

**Revenues**. Money received or anticipated by a local government from either tax or non-tax sources.

-S-

**SB 1145.** In 1995, the legislature passed Senate Bill 1145, which transferred management of offenders sentenced for 12 months or less to the counties, effective January 1, 1997.

**SB 400.** In 2007, the legislature passed Senate Bill 400, which made safety and staffing a mandatory subject of bargaining for public safety employees.

**Serial Levy**. A voter approved tax levy for a specific purpose, over a specific time no greater than five years, and for a specified maximum amount.

**Special Revenue Fund**. A fund used to account for the proceeds of specific revenue sources (other than special assessments, expendable trusts, or major capital projects) that are legally restricted to expenditure for specific purposes.

**Supplemental Budget.** A financial plan prepared after the regular budget has been adopted to meet unexpected needs or to spend revenues not anticipated when the regular budget was adopted.

-T-

**Target Allocation.** Limitation set on the amount of General (or other) funds that may be used by a program or department in a given fiscal year.

**Tax**. Any charge imposed by a governmental unit upon a business, property or upon a property owner.

**Tax Levy**. Total amount of taxes imposed by a local government unit.

**Tax on Property**. Tax, fee, charge or assessment imposed by a government unit upon property or upon a property owner as a direct consequence of ownership except charges and assessment for local improvements.

**Tax Rate**. The amount of tax stated in terms of a unit of tax for each \$1,000 of assessed valuation of taxable property.

**Tax Roll**. The official list showing the amount of taxes levied against each property.

**Transfers**. Amounts distributed from one fund to finance activities in another fund. Shown as an expenditure in the originating fund and a revenue in the receiving fund.

**Trust Fund**. A fund used to account for fiscal activities of assets held in trust by a government.

-U-

Unappropriated Ending Fund Balance. Amount set aside in the budget to be used as a cash carryover to the next fiscal year or period budget. It provides the local government with cash until tax money is received from the county treasurer in November. This amount cannot be transferred by resolution or used through a supplemental budget, unless necessitated by a qualifying emergency.

Unappropriated Reserves. The unappropriated ending balance is called a "requirement", not an expenditure. The law specifically requires the unappropriated ending fund balance to become a budget resource in the next fiscal year (cash balance). During a current year, unappropriated funds are not available under *any* circumstance.

**Unincorporated Area.** The areas of the County outside city boundaries.

HR

ITAX

**Human Resources** 

Multnomah County Temporary Personal Income Tax (2003-2005)

# **Acronyms**

| AA    | Affirmative Action                       | IGA   | Intergovernmental Agreement               |
|-------|--|-------|---|
| ACA   | Affordable Care Act                      | ISR's | Internal Service Rates                    |
| ADA   | Americans with Disabilities Act          | JOHS  | Joint Office of Homeless Services         |
| AOC   | Association of Oregon Counties           | LIB   | Library                                   |
| ARRA  | American Recovery & Reinvestment Act     | LID   | Local Improvement District                |
| BCC   | Board of County Commissioners            | LPSCC | Local Public Safety Coordinating          |
| BIT   | Business Income Tax                      |       | Council                                   |
| BWC   | Beginning Working Capital                | M&S   | Materials and Supplies                    |
| CAFR  | Comprehensive Annual Financial Report    | MCDC  |   |
| CAP   | Climate Action Plan                      | MCIJ  | Multnomah County Inverness Jail           |
| CATC  | Crisis Assessment and Treatment Center   | MCSO  | Multnomah County Sheriff's Office         |
| CBAC  | Community Budget Advisory Committee      |       | Minority/Women-Owned Emerging             |
| CCFC  | Commission on Children Families and      |       | Small Business                            |
|       | Communities                              | METRO | Portland Metropolitan Regional Government |
| CCO   | Coordinated Care Organization            |       | Mental Health & Addictions Services       |
| CDC   | Center for Disease Control               | MVRT  | Motor Vehicle Rental Tax                  |
| CFO   | Chief Financial Officer                  | NACo  | National Association of Counties          |
| CIC   | Community Involvement Committee          | NOI   | Notice of Intent                          |
| CIP   | Capital Improvement Plan                 | NOND  | Nondepartmental                           |
| COLA  | Cost of Living Allowance                 | OAR   | Oregon Administrative Rules               |
| COO   | Chief Operating Officer                  | OHP   | Oregon Health Plan                        |
| CPI   | Consumer Price Index                     | OHS   | Oregon Historical Society                 |
| CPI-W | Consumer Price Index for Urban           | OPEB  | Other Post Employment Benefits            |
|       | Wage Earners and Clerical Workers        | OPSRP | Oregon Public Services Retirement         |
| CRC   | Charter Review Commission                |       | Plan (successor to PERS)                  |
| DA    | District Attorney                        | ORS   | Oregon Revised Statutes                   |
| DCA   | Department of County Assets              | OTO   | One-Time-Only                             |
| DCHS  | Department of County Human Services      | PDC   | Portland Development Commission           |
| DCJ   | Department of Community Justice          | PERS  | Public Employees Retirement System        |
| DCM   | Department of County Management          |       | (succeeded by OPSRP)                      |
| DCS   | Department of Community Services         | RACC  | Regional Arts and Culture Council         |
| EIS   | Environmental Impact Statement           | SUN   | Schools Uniting Neighborhoods             |
| FTE   | Full-Time Equivalent Employees           | TAN   | Tax Anticipation Note                     |
| FY    | Fiscal Year                              | TIF   | Tax Increment Financing                   |
| GAAP  | Generally Accepted Accounting Principles | TSCC  | Tax Supervising and Conservation          |
| GASB  | Governmental Accounting Standards        |       | Commission                                |
|       | Board                                    | UGB   | Urban Growth Boundary                     |
| GFOA  | Government Finance Officer's Association | UR    | Urban Renewal                             |
| GO    | General Obligation Bond                  |       |   |
| HD    | Health Department                        |       |   |
|       |  |       |   |

