


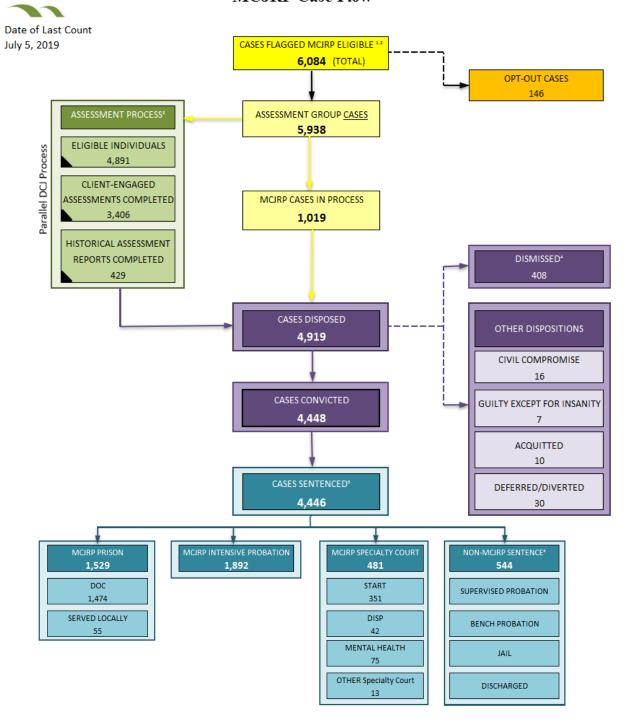
MULTNOMAH COUNTY JUSTICE REINVESTMENT PROGRAM

HB3194 DATA WORKGROUP

PROCESS MEASURES FROM JULY 2014 THROUGH JUNE 30, 2019



MCJRP Case Flow



- 1. The majority of MCJRP Eligible cases commence following an arrest (80%); other MCJRP Eligible cases are initiated at arraignment on indictment warrants (20%).
- 2. MCIRP cases in process includes cases involved in pre-adjuciation hearings as well as 383 cases with Active Warrants (Either for FTAs or on Warrants on Indictments).
- 3. One assessment per individual; individuals may have mulitiple MCJRP cases. Does not include individuals whose cases were dismissed post-arraignment.

This symbol denotes numbers that represent people, not cases.

- 4. Includes all cases dismissed post-arraignment. The majority of cases in the "Dismissed" category are the result of cases that were dismissed as part of a plea agreement in the global resolution of multiple cases. Other dismissed cases were initially diverted and later dismissed, were cases with juvenile defendants that were dismissed in favor of a juvenile case resolution, or were cases that were dismissed without prejedice and will likely be reinstated in the future. All subsequent numbers in this report include only those cases that have been convicted and sentenced.
- 5. Sentenced cases are grouped into categories according to the judicial order at <u>initial</u> sentence when the case is convicted. These numbers represent **outcomes for the 1st** sentence only.
- 6. Future reports will include further distribution breakdowns for these Non-MCJRP sentence categories.

SOURCES: Multnomah County Department of Community Justice, District Attorney's Office, and the Multnomah Circuit Court of the Oregon Judicial Department.



Population Demographics MCJRP Program

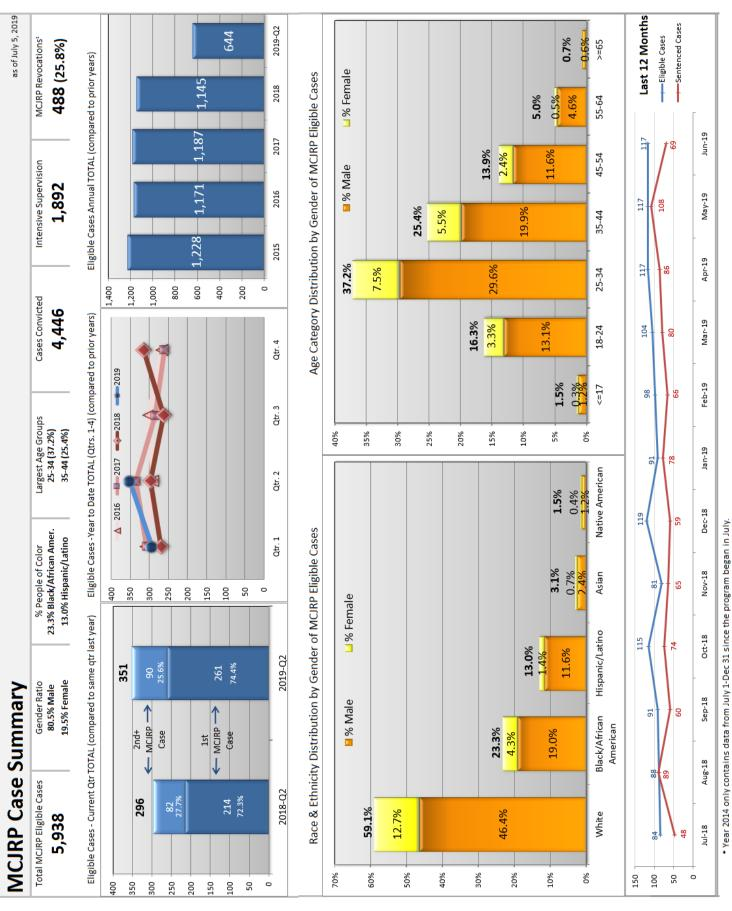
	Cases	×	* People *	le *	Cases	es		
N = 5,046 Defendants ¹	Assessment Group	t Group	Assessment Group	t Group	Opted Out	Out	2013 AC Survey 2	Survey 2
	#	%	#	%	#	%	#	%
GENDER								
Female	1,158	19.50%	1,008	20.42%	26	17.81%	383,196	20.60%
Male	4,780	80.50%	3,928	79.58%	120	82.19%	374,175	49.40%
RACE								
Black/African American	1,384	23.31%	1,119	22.67%	42	28.77%	41,861	5.53%
Asian	182	3.07%	142	2.88%	3	2.05%	52,070	6.88%
Native American	92	1.55%	74	1.50%	1	%89.0	6,482	%98.0
White	3,508	29.08%	2,925	59.26%	91	62.33%	591,097	78.05%
Other		0.00%		0.00%		0.00%	65,861	8.70%
HISPANIC ETHNICITY								
Hispanic/Latino	277	13.00%	929	13.70%	6	6.16%	83,465	11.02%
Not Hispanic	5,166	82.00%	4,260	86.30%	137	93.84%	673,906	88.98%
AGE 3								
Younger than 18 yoa	89	1.50%	98	1.74%	1	%89.0	152,034	20.07%
18 - 24 yoa	970	16.34%	821	16.63%	26	17.81%	68,429	9.04%
25 - 34 yoa	2,207	37.17%	1,802	36.51%	49	33.56%	140,427	18.54%
35 - 44 yoa	1,506	25.36%	1,240	25.12%	40	27.40%	119,246	15.74%
45 - 54 yoa	828	13.94%	710	14.38%	20	13.70%	689'66	13.16%
55 - 64 yoa	299	5.04%	243	4.92%	7	4.79%	92,681	12.24%
Over 65 yoa	39	%99'0	34	%69.0	3	2.05%	84,865	11.21%
TOTAL	5,938	%9'.26	4,936	97.1%	146	2.4%	757,371	100.0%

Person/Case Connection		Number of People	Number of Cases	Cumulative Total of Cases
Number of People with 1 case	4,144	4,144	1	4,144
Number of People with 2 or more cases	792	634	2	5,412
		118	3	5,766
		31	4	5,890
		9	5	5,920
		co	9	5,938

^{1.} Some defendants may have multiple cases. The 5,046 defendants includes those who opted out of MCIRP. There are 4,936 unique individuals in the Assessment Group and 110 unique Opt-Outs.
2. Multnomah County Demographics (2013 American Community Survey 1-Year Estimates)

SOURCE: Multnomah Circuit Court of the Oregon Judicial Department.

^{3.} Age At MCIRP Eligibility. Coincides with DA case issuance and Court case filed date.



Page | 4

1. Revocations are from MCJRP Intensive Supervision cases only.

