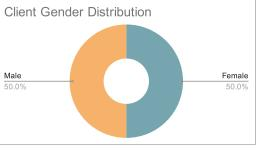
Cases Closed by Social Worker between 8/1/2019 to 7/20/2020

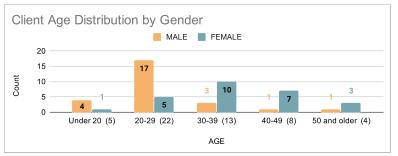
TOTAL PEOPLE

52

Clients by GENDER	Count (People)	Percent
Female	26	50.0%
Male	26	50.0%
TOTAL PEOPLE	52	

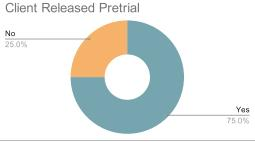
Clients by AGE	MALE	FEMALE
Under 20 (5)	4	1
20-29 (22)	17	5
30-39 (13)	3	10
40-49 (8)	1	7
50 and older (4)	1	3
TOTAL PEOPLE	26	26

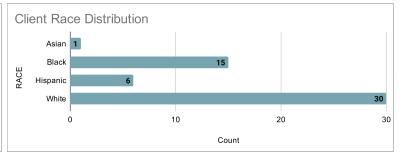




Clients by RACE	Count (People)	Percent
Asian	1	1.9%
Black	15	28.8%
Hispanic	6	11.5%
White	30	57.7%
TOTAL PEOPLE	52	

Client RELEASED PRETRIAL	Count (People)	Percent
Yes	39	75.0%
No	13	25.0%
TOTAL PEOPLE	52	





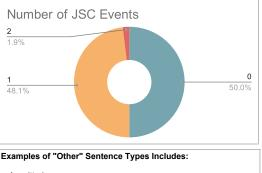
NUMBER OF JSC EVENTS*		Count (People)	Percent	
	0	26		50.0%
	1	25		48.1%
	2	1		1.9%
TOTAL DEODL	_	52		

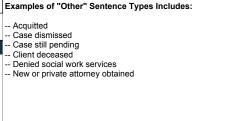
* Counts depict only those JSCs attended by social worker

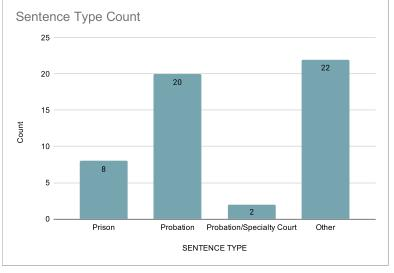
Client SENTENCE TYPE	Count (People)	Percent	
Prison	8		15.4%
Probation	20		38.5%
Probation/Specialty Court	2		3.8%
Other	22		42.3%
TOTAL PEOPLE	52	•	

Client LS/CMI RISK LEVEL	Count (People)	Percent
Low	4	7.7%
Medium	9	17.3%
High	16	30.8%
Very High	14	26.9%
Unknown	9	17.3%

TOTAL PEOPLE 52







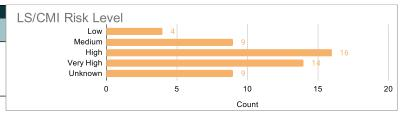
7/23/2020

Cases Closed by Social Worker between 8/1/2019 to 7/20/2020

TOTAL PEOPLE

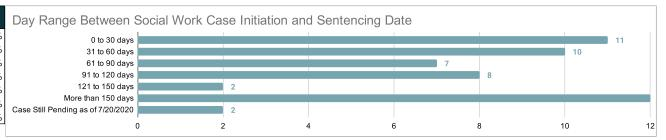
52

Client LS/CMI RISK LEVEL by Client SE	Client LS/CMI RISK LEVEL by Client SENTENCE TYPE								
Count (People)	Low	Medium	High	Very High	Unknown	TOTAL PEOPLE			
Prison	1	1	3	2	1	8			
Probation	1	5	7	5	2	20			
Probation plus Specialty Court	0	0	0	2	0	2			
Other	2	3	6	5	6	22			
TOTAL PEOPLE	4	9	16	14	9	52			

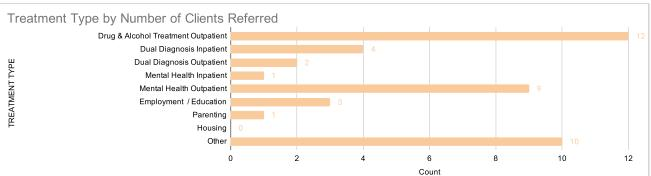


Client LS/CMI RISK LEVEL by ACEs Score												
Score	0	1	2	3	4	5	6	7	8	9	10	Unknown
Low	0	2	0	0	0	0	1	0	0	0	0	1
Medium	0	3	0	1	0	1	1	1	0	0	0	2
High	0	0	2	1	1	2	1	2	1	0	0	6
Very High	0	0	0	1	0	1	2	1	1	0	3	5
Did Not Complete	0	0	0	0	0	0	0	0	0	0	0	0
Unknown	0	0	1	1	3	0	1	0	0	0	1	1
TOTAL PEOPLE	0	5	3	4	4	4	6	4	2	0	4	15

DAY RANGE BETWINITIATION AND SE		Count (People)	Percent	
0 to 30 days		11		21.2%
31 to 60 days	days 10		19.2%	
61 to 90 days		7		13.5%
91 to 120 days		8		15.4%
121 to 150 days		2		3.8%
More than 150 days		12		23.1%
Case Still Pending a	s of 7/20/2020	2		3.8%
	TOTAL PEOPLE	52		



Client TREATMENT TYPE	Count (People)*	Percent**
Referred to Treatment	40	76.9%
Drug & Alcohol Treatment Inpatient	8	15.4%
Drug & Alcohol Treatment Outpatient	12	23.1%
Dual Diagnosis Inpatient	4	7.7%
Dual Diagnosis Outpatient	2	3.8%
Mental Health Inpatient	1	1.9%
Mental Health Outpatient	9	17.3%
Employment / Education	3	5.8%
Parenting	1	1.9%
Housing	0	0.0%
Other	10	19.2%
NOT Referred to Treatment	12	23.1%



7/23/2020 2

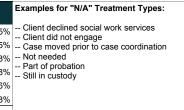
^{*}Count includes people referred to more than one type of treatment

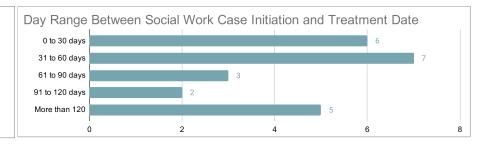
^{**}Percent of all 40 referrals to treatment, by treatment type

Cases Closed by Social Worker between 8/1/2019 to 7/20/2020

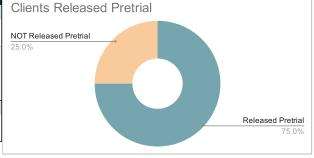
TOTAL PEOPLE

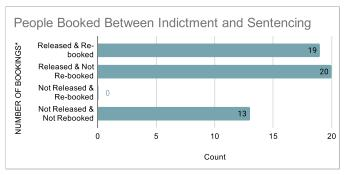
DAY RANGE BETWEEN CASE			E
INITIATION AND TREATMENT	Count (People)	Percent	
0 to 30 days	6	11.5%	
31 to 60 days	7	13.5%	
61 to 90 days	3	5.8%	
91 to 120 days	2	3.8%	
More than 120 days	5	9.6%	
No Data	29	55.8%	
TOTAL PEOPLE	52		





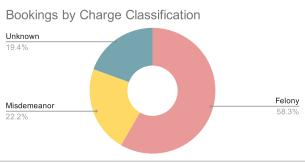
Clients RELEASED PRETRIAL	Count (People)	Percent
Released Pretrial	39	75.0%
Not Re-Booked btw Indict. & Sent.	20	51.3%
Re-Booked btw Indict. & Sent.	19	48.7%
1 booking*	9	
2 bookings*	4	
3 bookings*	5	
4 bookings*	1	
NOT Released Pretrial	13	25.0%
Not Re-Booked btw Indict. & Sent.	13	100.0%
Re-Booked btw Indict. & Sent.	0	0.0%
TOTAL PEOPLE RE-BOOKED**	19	

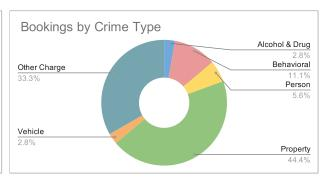




^{**}Includes four people with NO sentencing data; date of data extract (7/22/2020) used as date proxy.

RE-BOOKINGS by Prim Bkg Chg	Count (Bookings)	Percent
Felony	21	58.3%
Misdemeanor	8	22.2%
Unknown	7	19.4%
Alcohol & Drug	1	2.8%
Behavioral	4	11.1%
Person	2	5.6%
Property	16	44.4%
Vehicle	1	2.8%
Other Charge	12	33.3%
TOTAL COUNT OF RE-BOOKINGS	36	
TOTAL PEOPLE RE-BOOKED*	19	





7/23/2020 3

^{*}Includes all booking types (original; warrant; detainer; etc)

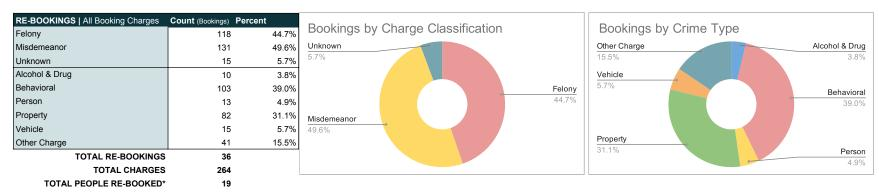
^{*}Includes four people with NO sentencing data; date of data extract (7/22/2020) used as date proxy.

Cases Closed by Social Worker between 8/1/2019 to 7/20/2020

TOTAL PEOPLE

52

Number of RE-BOOKINGS by Primary Booking Charge Felony and Misdemeanor Only												
Booking Type		Felony Misdemeanor										
	Alcohol & Drug	Behavioral	Person	Property	Vehicle	Other	Alcohol & Drug	Behavioral	Person	Property	Vehicle	Other
Original Booking	1	1	0	3	0	0	0	0	0	3	0	0
Warrant Booking	0	0	0	8	0	2	0	3	0	0	0	0
Other Booking Type	0	0	2	1	0	3	0	0	0	1	1	0



^{*}Includes four people with NO sentencing data; date of data extract (7/22/2020) used as date proxy.

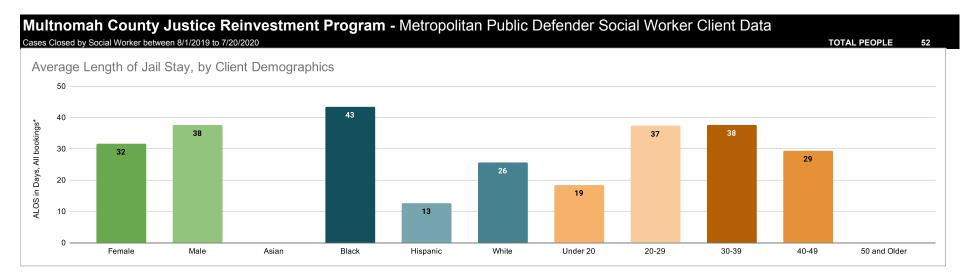
Number of BOOKINGS by All Booking Charges Felony and Misdemeanor Only												
Booking Type	e Felony							Misdemeanor				
	Alcohol & Drug	Behavioral	Person	Property	Vehicle	Other	Alcohol & Drug	Behavioral	Person	Property	Vehicle	Other
Original Booking	5	1	0	10	0	5	0	4	2	11	2	0
Warrant Booking	5	10	0	32	0	18	0	77	1	8	6	0
Other Booking Type	0	8	7	12	0	5	0	3	3	9	5	0

AVERAGE LENGTH OF JAIL STAY by	Gen	der		R	ace				Age			OVERALL**
CLIENT DEMOGRAPHICS	Female	Male	Asian	Black	Hispanic	White	Under 20	20-29	30-39	40-49	50 and Older	OVERALL
ALOS in Days, All bookings*	32	38		43	13	26	19	37	38	29		34
Count of Re-Bookings	20	16	0	19	3	14	4	12	13	7	0	36
Count of People (w/Re-Bookings)	9	10	0	9	2	8	2	9	7	2	0	20
Count of People (ALL)	26	26	1	15	6	30	5	22	13	8	4	52

^{*}Number of bookings between indictment date for initial MCJRP-related offense and date of sentencing for that offense

7/23/2020

^{**}Overall Count of People (with re-bookings) includes one individual who moved between age groups between different re-bookings



0 days

1st RE-BOOKING Post-Indictment Date	Count (People) Perce	ent	Cum. Percent
0 days	1	8.3%	8.3%
1 to 15 days	1	8.3%	16.7%
16 to 30 days	2	16.7%	33.3%
31 to 60 days	5	41.7%	75.0%
61 to 90 days	2	16.7%	91.7%
91 to 120 days	2	16.7%	108.3%
More than 120 days	6	50.0%	158.3%
TOTAL PEOPLE*	12	, and the second	

1st BOOKING Within Indictment 1 to 15 days 16 to 30 days 31 to 60 days 61 to 90 days 91 to 120 days More than 120 2

Count (People)

Number of Days First Booking After Indictment Occurred

7/23/2020 5